



NHM PIP

2024-26

Programme Implementation Plan

Odisha

Mission Directorate
National Health Mission
Department of Health & Family Welfare
Govt. of Odisha

Contents

SI No	FMR	Component	Page No
1		Letter of Approval and Terms & Conditions of NHM PIP 2024-26	
2		Component Wise Budget Abstract 2024-26	
3		District/ Institution Wise Budget Approval 2024-26	
4		Key Deliverables for the State of Odisha under NHM 2024-26	
5		Conditionalities Framework 2024-26	
6	RCH.1	Maternal Health	1-35
7	RCH.2	PC & PNDT Act	36-43
8	RCH.3	Child Health	44-73
9	RCH.4	Immunization	74-82
10	RCH.5	Adolescent Health	83-88
11	RCH.6	Family Planning	89-101
12	RCH.7	Nutrition	102-115
13	RCH.8	National Iodine Deficiency Disorders Control Programme (NIDDCP)	116-117
14	NDCP.1	Integrated Disease Surveillance Programme (IDSP)	118-121
15	NDCP.2	National Vector Borne Disease Control Programme (NVBDCP)	122-165
16	NDCP.3	National Leprosy Eradication Programme (NLEP)	166-176
17	NDCP.4	National Tuberculosis Elimination Programme (NTEP)	177-204
18	NDCP.5	National Viral Hepatitis Control Programme (NVHCP)	205-210
19	NDCP.6	National Rabies Control Programme (NRCP)	211-215
20	NDCP.7	Programme for Prevention and Control of Leptospirosis (PPCL)	216-217
21	NDCP.8	State specific Initiatives and Innovations	218-219
22	NCD.1	National Program for Control of Blindness and Vision Impairment (NPCB+VI)	220-230
23	NCD.2	National Mental Health Program (NMHP)	231-238
24	NCD.3	National Programme for Health Care for the Elderly (NPHCE)	239-246
25	NCD.4	National Tobacco Control Programme (NTCP)	247-255

SI No	FMR	Component	Page No
26	NCD.5	National Programme for Prevention and Control of Diabetes, Cardiovascular Disease and Stroke (NPCDCS)	256-272
27	NCD.6	Pradhan Mantri National Dialysis Programme (PMNDP)	273-276
28	NCD.7	National Program for Climate Change and Human Health (NPCCHH)	277-281
29	NCD.8	National Oral health programme (NOHP)	282-284
30	NCD.9	National Programme on palliative care (NPPC)	285-287
31	NCD.10	National Programme for Prevention and Control of Fluorosis (NPPCF)	288-289
32	NCD.11	National Programme for Prevention and Control of Deafness (NPPCD)	290-292
33	HSS(U)	National Urban Health Mission	293-357
34	HSS.1	Comprehensive Primary Healthcare (CPHC)	358-374
35	HSS.2	Blood Services & Disorders	375-380
36	HSS.3	Community Engagement	381-398
37	HSS.4	Public Health Institutions as per IPHS norms	399-487
38	HSS.5	Referral Transport	488-490
39	HSS.6	Quality Assurance	491-503
40	HSS.7	Other Initiatives to improve access	504-517
41	HSS.8	Inventory Management	518-519
42	HSS.9	HRH	520-554
43	HSS.10	Enhancing HR	555-563
44	HSS.11	Technical Assistance	564-587
45	HSS.12	IT interventions and Systems	588-592
46	HSS.13	Innovation	593-595
47	HSS.14	Untied Grants	596-597
48	HSS.15	Prevention, Control & Management of Snake bite	598-599



Mission Directorate
National Health Mission, Odisha
Department of Health & Family Welfare,
Government of Odisha

Letter No: OSH&FWS/ 3581 /2024

Date: 15/03/2024

From

Dr. Brundha D, IAS
Mission Director, NHM, Odisha

To

All Directors
Health & FW Department, Govt. of Odisha

Sub: Approval of NHM State / District / City Program Implementation Plan (PIP) for the Financial Year (FY) 2024-25 & FY 2025-26 - Reg.

Madam / Sir,

The Program Implementation Plan (PIP) provides the budgetary approvals under the National Health Mission (NHM) & guides the State/ Districts/ Cities in implementing approved PIP activities for the FY 2024-25 and FY 2025-26. The next two years will be critical towards the achievement of the National Health Policy targets and will enable the journey towards the Sustainable Development Goals (SDGs).

While implementing the plans, the State/ Districts/ Cities should proceed with a clear-sighted vision towards the **key deliverables & key conditionalities**. Stringent review of the processes and immediate outputs should be done to ensure favourable outcomes. The activities should be well-regulated and adequately paced throughout the two-year period, in coordination with the proposed fund-release structure. The activities shall be implemented following the **Terms & Conditions** attached herewith as Annexure-1. The funds will be released quarterly in four tranches, and the opportunity for a course- corrective supplementary PIP will not be available more than once.

The component wise approved budgets for the State are given below:

NHM PIP	Budget Approved (in Lakhs)	
Pool wise summary	FY 2024-25	FY 2025-26
RCH Flexible Pool (including RI, IPPI, NIDDCP)	43,347.84	43,017.00
NDCP Flexible Pool (RNTCP, NVHCP, NVBDCP, NLEP, IDSP, NRCP, PPCL)	19,747.36	16,411.86
NCD Flexible Pool (NPCB&VI, NMHP, NPHCE, NTCP, NP-NCD, PMNDP, NPPCCHH)	12,931.96	12,849.23
NUHM Flexible Pool	8682.03	7853.81
Health System Strengthening (HSS) under NRHM	1,96,257.70	2,04,962.61
Total	2,80,966.89	2,85,094.51
Infrastructure Maintenance (IM)	25,024.00	25,024.00
Immunization Kind Grants	9,584.40	10,063.62
Grand Total Amount approved including IM & kind grants	3,15,575.29	3,20,182.13

Furhter, the abstract of State/ District/ City wise approved Budget is attached herewith at Annexure-2 for information & necessary action.




Mission Directorate
National Health Mission, Odisha
Department of Health & Family Welfare,
Government of Odisha

A rigorous monitoring system with mechanisms to handhold the peripheral health functionaries would go a long way in improving the scope and quality of health services provided. I look forward to work with you all and achieve the set targets under Key Deliverables (Annexure-3) and Key conditionalities (Annexure-4) set by GoI for our State within the given timeframe.

Enclosure: Soft Copy of NHM PIP for FY 2024-26 to be shared via email.

Yours faithfully,


Mission Director,
NHM, Odisha.

Memo No. 3582

Date. 15/03/24

Copy submitted to the Commissioner –cum– Secretary to Govt., Health & FW Department, Odisha for favour of kind information.


Mission Director,
NHM, Odisha

Memo No. 3583

Date. 15/03/24

Copy forwarded to all Programme Officers and Consultants of Directorates / Officials & Consultants of SPMU for information and necessary action.


Mission Director,
NHM, Odisha

Memo No. 3584

Date. 15/03/24

Copy forwarded to State Representatives of all Development Partners for information and necessary action.


Mission Director,
NHM, Odisha



Mission Directorate
National Health Mission, Odisha
Department of Health & Family Welfare,
Government of Odisha

Annexure – 1

NHM PIP 2024-26: Terms & Conditions

• **Financial Modalities:**

- All unspent balance available under NHM with the State as on 1st April 2024, has become a part of the Resource Envelope of FY 2024-25. Similarly, all the unspent balance available as on 1st April 2025, would become a part of the Resource Envelope for FY 2025-26. If required, a mid-term review at the end of FY 2024-25 would be carried out, either at the request of the Ministry or the State/ District concerned, to provide course correction in case of shifting of priorities.
- The State/ Districts must ensure that there is no duplication or overlap between various sources of funds including the recently approved FC-XV Health Grants support and PM-ABHIM for the similar activities.
- Any reallocation to be conducted by State is to be approved by the Executive Committee and the Governing body of the State Health Society. Maximum budget available for States to reallocate fund is 10% of the total approved budget for that program/activity. **Districts are not allowed to undertake any reallocation of NHM funds.** State must intimate FMG, MoHFW regarding reallocation of fund on quarterly basis along with the 'Financial Management Reports' in the following format:

FMR	Budget Head	Total amount approved in FY 2024-25/ 2025-26	Fund allocated from Budget Head/ FMR	Fund allocated to Budget Head/ FMR	Quantity & unit cost approved in PIP for undertaking the activity	Number of quantities increased	Remarks

○ **JSSK, JSY, NPY and other entitlement scheme**

- The State/ Districts must provide all the entitlement schemes mandatorily. No beneficiary should be denied any entitlement because of any limitations of approved amount for such entitled bases schemes. Wherever required, the State must suitably increase the provision in such FMR. The ceiling of 10% shall not be applicable in such cases.
- The State/ Districts to ensure that JSY and NPY payments are made through Direct Benefit Transfer (DBT) mechanism through 'Aadhaar' enabled payment system or through NEFT under Core Banking Solution.
- The State / Districts must ensure due diligence in expenditure and observe, in letter and spirit, all rules, regulations, and procedures to maintain financial discipline and integrity particularly with regard to procurement; competitive bidding must be ensured, and only need-based procurement should take place as per ROP approvals.
- The unit cost/ rate wherever approved for all activities including procurement, printing, etc. are only indicative for the purpose of estimation. However, actuals are subject to transparent and open bidding process as per the relevant and extant purchase rules and up to the limit of unit cost approved.

[Signature]
15/8/2024



Mission Directorate
National Health Mission, Odisha
Department of Health & Family Welfare,
Government of Odisha

- As per the Mission Steering Group (MSG) meeting decision, only up to 9% of the total Annual State Work Plan for that year could be budgeted for program management and M&E. The States/ Districts will have to ensure that overall expenditure under programme management and M&E do not exceed the limit of 9% as mandated by MSG.
- The accounts of State/ Districts / Grantee institution/ Organization shall be open to inspection by the sanctioning authority and audit by the Comptroller & Auditor General of India under the provisions of CAG (DPC) Act 1971 and internal audit by Principal Accounts Officer of the Ministry of Health & Family Welfare.
- **Conditionalities for Fund release:**
 - **Release of First tranche of funds:**
 - State/ Districts should not have more than 25% of the total release (Central+State Share) as unspent amount.
 - State/ Districts should have completed all the tasks related to SNA and implementing Agencies mapping.
 - State/ Districts should have deposited all the previous central share and corresponding State share in the SNA
 - Interest earned on NRHM and NUHM for central share must be remitted to the consolidated funds of India.
 - **Release of Subsequent tranche of funds:**
 - State must have spent at least 75% of the total release (Central +State Share).
 - State should have deposited all the previous central share and corresponding State share in the SNA
 - Interest earned on NRHM and NUHM for central share in previous quarters have been remitted to the consolidated funds of India.
 - Statutory audit report needs to be submitted by the states/UTs for release beyond 75% of central allocation
- **Human Resource (HR):**
 - NHM aims to strengthen health systems by supplementing and hence it should **not be used to substitute regular HRH**.
 - The remuneration proposed in the PIP is indicative and given for the purpose of estimation. However, the actual remuneration shall be paid to the Staff as per the exclusive communication from HR Cell (SPMU) with due approval of Mission Director, NHM.
- **Infrastructure:**
 - The approval for new infrastructure is subject to the condition that the State/ Districts will use energy efficient lighting and other appliances.
 - The States/ Districts should submit Non-Duplication Certificate in prescribed format.
 - The States/ Districts should review quarterly performance of physical & financial progress of each project and share the progress report with State /MoHFW.
 - Third party monitoring of civil works and certification of their completion through reputed institutions may be introduced to ensure quality. Also, Information on all ongoing works should be displayed on the NHM website and PMS portal.

[Signature]
15/8/2024



Mission Directorate
National Health Mission, Odisha
Department of Health & Family Welfare,
Government of Odisha

- **Equipment:** The State/ Districts should submit Non-Duplication Certificate in prescribed format.
- **IT Solutions:** All IT solutions being implemented by the State/ Districts must be EHR compliant. In cases where there is Central Software and the State is not using it, the State/ Districts must provide APIs of its State Software for accessing/viewing data necessary for monitoring.
- The activity approvals under NHM for FY 2024-25 and FY 2025-26 are to be reflected in NHM-PMS portal. State/ Districts to ensure that the valid data entries are made in the portal and it will be analysed for progress under NHM along with key deliverables.
- **Statutory Meetings:** The State to ensure regular meetings of State and District Health Missions/ Societies. The performance of SHS/DHS along with financials and audit report must be tabled in Governing Body meetings as well as State Health Mission and District Health Mission meetings.
- **Mandatory Disclosures:** The State / Districts must ensure mandatory disclosures on the State NHM website of all publicly relevant information as per previous directions of CIC and letters from MoHFW.
- **Resources Envelope and approvals:** **Approvals over and above the Resource Envelope** is accorded with the condition that there would be no increase in Resource Envelope and the State / Districts will have to prioritize and undertake the approved activities under existing RE.
- **Implementation Framework:**
 - All approvals are subject to the Framework for Implementation of NHM and Guidelines issued from time to time and the observations made in this document.
 - The major outputs agreed by the State in the form of **key deliverables** have been placed at **Annexure-2**. The Districts/ Cities have to ensure full compliance to the target assigned for each indicator.
 - The **Conditionalities Framework** for FY **2024-25** and FY **2025-26** is attached herewith as **Annexure-3**. It is to be noted that Full Immunization Coverage (FIC)% will be treated as the screening criteria and Conditionalities would be assessed for only those State which will achieve 85% Full Immunization Coverage. The Districts/ Cities have to give priority focus to achieve conditionalities set by GoI, in order to earn incentives.

Abstract Budget for FY 2024-25 and FY 2025-26 : Odisha

Pool	FMR	Component	Budget Approval (Rs. In Lakhs)		Grand Total 2024-26 (Rs. In Lakhs)
			FY 2024-25	FY 2025-26	
RCH Flexible Pool	RCH.1	Maternal Health	20818.32	21047.14	41865.46
	RCH.2	PC & PNDT Act	109.35	109.35	218.70
	RCH.3	Child Health	8805.44	7784.40	16589.85
	RCH.4	Immunization	3244.62	3176.60	6421.22
	RCH.5	Adolescent Health	2291.57	3183.56	5475.14
	RCH.6	Family Planning	5016.97	4843.32	9860.29
	RCH.7	Nutrition	2999.89	2811.95	5811.84
	RCH.8	National Iodine Deficiency Disorders Control Programme (NIDDCP)	61.67	60.67	122.35
	RCH Sub Total (Rs. In Lakhs)		43347.84	43017.00	86364.84
NDCP Flexi Pool	NDCP.1	Integrated Disease Surveillance Programme (IDSP)	189.70	194.08	383.78
	NDCP.2	National Vector Borne Disease Control Programme (NVBDCP)	6911.11	3990.09	10901.21
	NDCP.3	National Leprosy Eradication Programme (NLEP)	761.22	704.32	1465.54
	NDCP.4	National Tuberculosis Elimination Programme (NTEP)	9753.24	9285.51	19038.75
	NDCP.5	National Viral Hepatitis Control Programme (NVHCP)	636.39	741.33	1377.72
	NDCP.6	National Rabies Control Programme (NRCP)	1315.07	1315.13	2630.19
	NDCP.7	Programme for Prevention and Control of Leptospirosis (PPCL)	1.64	2.39	4.03
	NDCP.8	State specific Initiatives and Innovations	179.00	179.00	358.00
	NDCP Sub Total (Rs. In Lakhs)		19747.36	16411.86	36159.22
NCD Flexi Pool	NCD.1	National Program for Control of Blindness and Vision Impairment (NPCB+VI)	2232.36	2189.50	4421.85
	NCD.2	National Mental Health Program (NMHP)	386.87	375.74	762.61
	NCD.3	National Programme for Health Care for the Elderly (NPHCE)	1506.62	919.92	2426.53
	NCD.4	National Tobacco Control Programme (NTCP)	423.20	483.99	907.19
	NCD.5	National Programme for Prevention and Control of Diabetes, Cardiovascular Disease and Stroke (NPCDCS)	5251.05	5604.42	10855.47
	NCD.6	Pradhan Mantri National Dialysis Programme (PMNDP)	2459.19	2588.59	5047.78
	NCD.7	National Program for Climate Change and Human Health (NPCCHH)	281.50	314.60	596.10
	NCD.8	National Oral health programme (NOHP)	166.63	168.23	334.86
	NCD.9	National Programme on palliative care (NPPC)	177.60	177.60	355.20
	NCD.10	National Programme for Prevention and Control of Fluorosis (NPPCF)	9.00	9.00	18.00
	NCD.11	National Programme for Prevention and Control of Deafness (NPPCD)	37.95	17.65	55.60

Pool	FMR	Component	Budget Approval (Rs. In Lakhs)		Grand Total 2024-26 (Rs. In Lakhs)
			FY 2024-25	FY 2025-26	
	NCD.12	National programme for Prevention and Management of Burn & Injuries			0.00
	NCD.13	State specific Programme Interventions			0.00
	NCD Sub Total (Rs. In Lakhs)		12931.96	12849.23	25781.20
Health System Strengthening (HSS) -		National Urban Health Mission	8682.03	7853.81	16535.84
Health System Strengthening (HSS) Rural	HSS.1	Comprehensive Primary Healthcare (CPHC)	15060.19	15217.63	30277.82
	HSS.2	Blood Services & Disorders	5131.31	6062.26	11193.57
	HSS.3	Community Engagement	21586.35	21351.92	42938.27
	HSS.4	Public Health Institutions as per IPHS norms	38021.55	34204.07	72225.62
	HSS.5	Referral Transport	9376.43	9378.45	18754.88
	HSS.6	Quality Assurance	5490.12	5300.94	10791.07
	HSS.7	Other Initiatives to improve access	11703.67	13077.51	24781.18
	HSS.8	Inventory Management	3254.24	2283.68	5537.92
	HSS.9	HRH	73870.76	85618.53	159489.28
	HSS.10	Enhancing HR	1935.65	1620.33	3555.97
	HSS.11	Technical Assistance	4847.45	4960.27	9807.73
	HSS.12	IT interventions and Systems	379.54	375.34	754.87
	HSS.13	Innovation	285.75	193.00	478.75
	HSS.14	Untied Grants	5293.60	5293.60	10587.20
	HSS.15	Prevention,Control & Management of Snake bite	21.09	25.09	46.18
HSS Sub Total (Rs. In Lakhs)			196257.70	204962.61	401220.31
GRAND TOTAL 2024-26 (Rs. In Lakhs)			280966.90	285094.51	566061.41

Pool	FMR Code	Programme / Theme	S.No.	Scheme/ Activity	Approval for 2024-26							
					Diagnostics (Consumables, PPP, Sample Transport)	Capacity building incl. training	ASHA incentives	Others including operating costs(OOC)	IEC & Printing	Planning & M&E	Surveillance, Research, Review, Evaluation (SRRE)	Total Amount Approved 2024-26
RCH Flexible Pool (including RI, IPPI, NIDDCP)	RCH.1	Maternal Health	1	Village Health & Nutrition Day (VHND)	0.00	0.00	2274.56	1561.00	11.24	0.00	0.00	3846.80
			2	Pregnancy Registration and Ante-Natal Checkups	0.00	0.00	3239.35	0.00	219.67	0.00	0.00	3459.03
			3	Janani Suraksha Yojana (JSY)	0.00	0.00	5556.40	0.00	0.00	0.00	0.00	18832.19
			4	Janani Shishu Suraksha Karyakram (JSSK) (excluding transport)	1397.92	0.00	0.00	829.92	0.00	0.00	0.00	4245.24
			5	Janani Shishu Suraksha Karyakram (JSSK) - transport	0.00	0.00	0.00	4716.52	0.00	0.00	0.00	4716.52
			6	Pradhan Mantri Surakshit Matritva Abhiyan (PMSMA)	0.00	0.00	639.04	311.64	0.00	0.00	0.00	950.69
			7	Surakshit Matritva Aashwasan (SUMAN)	0.00	125.07	5.94	38.59	0.00	0.00	0.00	169.60
			8	Midwifery	0.00	832.67	0.00	0.00	0.00	0.00	0.00	832.67
			9	Maternal Death Review	0.00	0.00	2.77	0.00	0.58	0.00	25.13	28.48
			10	Comprehensive Abortion Care	0.00	75.08	46.97	0.00	27.63	0.00	0.00	197.80
			11	MCH wings	0.00	0.00	0.00	0.00	0.00	0.00	0.00	0.00
			12	FRUs	0.00	113.42	0.00	0.00	0.00	0.00	0.00	113.42
			13	HDU/ICU - Maternal Health	0.00	0.00	0.00	0.00	0.00	0.00	0.00	0.00
			14	Labour Rooms (LDR + NBCCs)	287.09	831.70	0.00	19.44	117.20	0.00	0.00	1255.42
			15	LaQshya	0.00	0.00	0.00	591.45	0.00	0.00	0.00	591.45
			16	Implementation of RCH Portal/ANMOL/MCTS	0.00	0.00	0.00	885.69	0.00	0.00	0.00	885.69
			17	Other MH Components	973.30	15.79	152.15	0.00	315.69	0.00	0.00	1737.04
			18	State specific Initiatives and Innovations	0.00	3.44	0.00	0.00	0.00	0.00	0.00	3.44
				Sub Total RCH-1 (Maternal Health)	2658.31	1997.16	11917.19	8954.24	692.01	0.00	25.13	41865.46
	RCH.2	PC & PNDDT Act	19	PC & PNDDT Act	0.00	14.00	0.00	4.60	100.06	7.40	0.00	126.06
			20	Gender Based Violence & Medico Legal Care For Survivors Victims of Sexual Violence	0.00	12.60	0.00	0.00	40.00	0.00	0.00	92.64
				Sub Total RCH-2 (PC & PNDDT Act)	0.00	26.60	0.00	4.60	140.06	7.40	0.00	218.70
	RCH.3	Child Health	21	Rashtriya Bal Swasthya Karyakram (RBSK)	0.00	43.19	115.20	4814.36	169.32	0.00	0.00	5218.86
			22	RBSK at Facility Level including District Early Intervention Centers (DEIC)	0.00	0.00	0.00	1880.24	25.60	0.00	0.00	2083.71
			23	Community Based Care - HBNC & HBYC	0.00	40.44	4798.98	0.00	129.97	0.00	0.00	5469.30
			24	Facility Based New born Care	0.00	358.35	0.00	1042.60	126.21	9.14	0.00	1575.45
			25	Child Death Review	0.00	4.33	11.67	0.00	7.11	0.00	113.09	136.20
			26	SAANS	0.00	0.00	0.00	0.00	4.30	0.00	0.00	4.30
			27	Paediatric Care	0.00	860.81	0.00	2.00	165.80	0.00	0.00	1028.61
			28	Janani Shishu Suraksha Karyakram (JSSK) (excluding transport)	0.00	0.00	0.00	0.00	0.00	0.00	0.00	0.00
			29	Janani Shishu Suraksha Karyakram (JSSK) - transport	0.00	0.00	0.00	599.87	0.00	0.00	0.00	599.87
30			Other Child Health Components	0.00	10.92	0.00	12.32	302.96	0.00	0.00	326.20	
31			State specific Initiatives and Innovations	0.00	0.00	132.34	15.00	0.00	0.00	0.00	147.34	


Pool	FMR Code	Programme / Theme	S.No.	Scheme/ Activity	Approval for 2024-26						
					DBT	Infrastructure - Civil works (I&C)		Equipment (Including Furniture, Excluding Computers)	Drugs and supplies		
						Old / ongoing work	New Work		Central supplies (Kind grants) (To be provided by the PDs)	Budget for Procurement done by States	Total
RCH Flexible Pool (including RI, IPPI, NIDDCP)				Sub Total RCH-3 (Child Health)	0.00	0.00	0.00	293.82	0.00	499.90	0.00
	RCH.4	Immunization	32	Immunization including Mission Indradhanush	0.00	0.00	0.00	0.00	0.00	0.00	0.00
			33	Pulse polio Campaign							
			34	eVIN Operational Cost	0.00	0.00	0.00	0.00	0.00	0.00	0.00
				Sub Total RCH-4 (Immunization)	0.00	0.00	0.00	0.00	0.00	0.00	0.00
	RCH.5	Adolescent Health	35	Adolescent Friendly Health Clinics	0.00	0.00	0.00	0.00	0.00	0.00	0.00
			36	Weekly Iron Folic Supplement (WIFS)	0.00	0.00	0.00	0.00	0.00	791.72	0.00
			37	Menstrual Hygiene Scheme (MHS)	0.00	0.00	0.00	0.00	0.00	1404.76	0.00
			38	Peer Educator Programme	0.00	0.00	0.00	0.00	0.00	0.00	0.00
			39	School Health And Wellness Program under Ayushman Bharat	0.00	0.00	0.00	0.00	0.00	0.00	0.00
			40	Other Adolescent Health Components	0.00	0.00	0.00	0.00	0.00	0.00	0.00
			41	State specific Initiatives and Innovations	0.00	0.00	0.00	0.00	0.00	0.00	0.00
				Sub Total RCH-5 (Adolescent Health)	0.00	0.00	0.00	0.00	0.00	2196.49	0.00
	RCH.6	Family Planning	42	Sterilization - Female	3808.00	0.00	0.00	370.00	0.00	0.00	0.00
			43	Sterilization - Male	105.84	0.00	0.00	1.00	0.00	0.00	0.00
			44	IUCD Insertion (PPIUCD and PAIUCD)	641.70	0.00	0.00	0.00	0.00	0.00	0.00
			45	ANTARA	200.00	0.00	0.00	0.00	0.00	0.00	0.00
			46	MPV(Mission Parivar Vikas)	0.00	0.00	0.00	0.00	0.00	0.00	0.00
			47	Family Planning Indemnity Scheme	90.00	0.00	0.00	0.00	0.00	0.00	0.00
			48	FPLMIS	0.00	0.00	0.00	0.00	0.00	0.00	0.00
			49	World Population Day and Vasectomy fortnight	0.00	0.00	0.00	0.00	0.00	0.00	0.00
			50	Other Family Planning Components	0.00	0.00	0.00	0.00	0.00	0.00	0.00
			51	State specific Initiatives and Innovations	0.00	0.00	0.00	0.00	0.00	1000.00	0.00
						Sub Total RCH-6 (Family Planning)	4845.54	0.00	0.00	371.00	0.00
	RCH.7	Nutrition	52	Anaemia Mukht Bharat	0.00	0.00	0.00	0.00	0.00	2259.78	0.00
			53	National Deworming Day	0.00	0.00	0.00	0.00	0.00	858.19	0.00
			54	Nutritional Rehabilitation Centers (NRC)	0.00	0.00	0.00	0.00	0.00	0.00	0.00
			55	Vitamin A Supplementation	0.00	0.00	0.00	0.00	0.00	85.62	0.00
			56	Mother's Absolute Affection (MAA)	0.00	0.00	0.00	0.00	0.00	0.00	0.00
			57	Lactation Management Centers	0.00	0.00	0.00	0.00	0.00	0.00	0.00
			58	Intensified Diarrhoea Control Fortnight	0.00	0.00	0.00	0.00	0.00	0.00	0.00
			59	Eat Right Campaign	0.00	0.00	0.00	0.00	0.00	0.00	0.00
			60	Other Nutrition Components	0.00	0.00	0.00	0.00	0.00	0.00	0.00
				State specific Initiatives and Innovations	0.00	0.00	0.00	0.00	0.00	0.00	
				Sub Total RCH-7 (Nutrition)	0.00	0.00	0.00	0.00	0.00	3203.59	0.00
	RCH.8	National Iodine Deficiency Disorders Control Programme (NIDDCP)	62	Implementation of NIDDCP	0.00	0.00	0.00	0.00	0.00	0.00	0.00
RCH Sub Total				18121.33	0.00	0.00	704.42	0.00	9246.05	0.00	

Pool	FMR Code	Programme / Theme	S.No.	Scheme/ Activity	Approval for 2024-26							
					Diagnostics (Consumables, PPP, Sample Transport)	Capacity building incl. training	ASHA incentives	Others including operating costs(OOC)	IEC & Printing	Planning & M&E	Surveillance, Research, Review, Evaluation (SRRE)	Total Amount Approved 2024-26
RCH Flexible Pool (including RI, IPPI, NIDDCP)				Sub Total RCH-3 (Child Health)	0.00	1318.03	5058.19	8366.39	931.28	9.14	113.09	16589.85
	RCH.4	Immunization	32	Immunization including Mission Indradhanush	96.77	255.28	3117.13	1589.53	221.74	305.45	0.00	5585.90
			33	Pulse polio Campaign								623.86
			34	eVIN Operational Cost	0.00	43.50	0.00	167.96	0.00	0.00	0.00	211.46
				Sub Total RCH-4 (Immunization)	96.77	298.78	3117.13	2381.35	221.74	305.45	0.00	6421.22
	RCH.5	Adolescent Health	35	Adolescent Friendly Health Clinics	0.00	65.90	0.00	217.88	0.00	0.00	0.00	283.78
			36	Weekly Iron Folic Supplement (WIFS)	0.00	0.00	0.00	0.00	0.00	0.00	0.00	791.72
			37	Menstrual Hygiene Scheme (MHS)	0.00	0.00	0.00	0.00	60.83	0.00	0.00	1465.59
			38	Peer Educator Programme	0.00	0.00	130.02	2230.32	136.27	0.00	0.00	2496.61
			39	School Health And Wellness Program under Ayushman Bharat	0.00	297.00	0.00	140.43	0.00	0.00	0.00	437.43
			40	Other Adolescent Health Components	0.00	0.00	0.00	0.00	0.00	0.00	0.00	0.00
			41	State specific Initiatives and Innovations	0.00	0.00	0.00	0.00	0.00	0.00	0.00	0.00
				Sub Total RCH-5 (Adolescent Health)	0.00	362.90	130.02	2588.63	197.10	0.00	0.00	5475.14
	RCH.6	Family Planning	42	Sterilization - Female	0.00	11.18	0.00	352.40	0.60	0.00	0.00	4542.18
			43	Sterilization - Male	0.00	0.69	0.00	4.50	0.00	0.00	0.00	112.03
			44	IUCD Insertion (PPIUCD and PAIUCD)	0.00	16.10	317.10	0.00	7.40	0.00	0.00	982.30
			45	ANTARA	0.00	2.50	200.00	0.00	50.00	0.00	0.00	452.50
			46	MPV(Mission Parivar Vikas)	0.00	0.00	0.00	0.00	0.00	0.00	0.00	0.00
			47	Family Planning Indemnity Scheme	0.00	0.00	0.00	0.00	0.00	0.00	0.00	90.00
			48	FPLMIS	0.00	264.53	0.00	0.00	0.00	0.00	0.00	264.53
			49	World Population Day and Vasectomy fortnight	0.00	0.00	0.00	0.00	333.89	0.00	0.00	333.89
			50	Other Family Planning Components	0.00	0.00	1122.25	123.16	82.18	0.00	0.00	1327.59
			51	State specific Initiatives and Innovations	0.00	0.00	400.00	355.26	0.00	0.00	0.00	1755.26
				Sub Total RCH-6 (Family Planning)	0.00	295.00	2039.35	835.32	474.07	0.00	0.00	9860.29
	RCH.7	Nutrition	52	Anaemia Mukht Bharat	0.00	46.79	0.00	0.00	0.00	0.00	0.00	2306.57
			53	National Deworming Day	0.00	318.36	159.97	0.00	164.56	0.00	0.00	1501.08
			54	Nutritional Rehabilitation Centers (NRC)	0.00	5.84	53.90	1491.60	0.00	10.50	0.00	1561.84
			55	Vitamin A Supplementation	0.00	0.00	0.00	0.00	50.00	0.00	0.00	135.62
			56	Mother's Absolute Affection (MAA)	0.00	13.36	0.00	0.00	34.00	0.00	0.00	47.36
			57	Lactation Management Centers	0.00	3.90	0.00	172.04	0.00	0.00	0.00	175.94
			58	Intensified Diarrhoea Control Fortnight	0.00	0.00	69.63	0.00	12.60	0.00	0.00	82.23
			59	Eat Right Campaign	0.00	0.00	0.00	0.00	0.00	0.00	0.00	0.00
			60	Other Nutrition Components	0.00	0.00	0.00	0.00	0.00	0.00	0.00	0.00
			61	State specific Initiatives and Innovations	0.00	0.00	0.00	1.20	0.00	0.00	0.00	1.20
				Sub Total RCH-7 (Nutrition)	0.00	388.25	283.50	1664.84	261.16	10.50	0.00	5811.84
	RCH.8	National Iodine Deficiency Disorders Control Programme (NIDDCP)	62	Implementation of NIDDCP	0.00	0.00	97.35	11.00	14.00	0.00	0.00	122.35
	RCH Sub Total				2755.08	4686.72	22642.73	24806.37	2931.42	332.49	138.22	86364.84

Pool	FMR Code	Programme / Theme	S.No.	Scheme/ Activity	Approval for 2024-26						
					DBT	Infrastructure - Civil works (I&C)		Equipment (Including Furniture, Excluding Computers)	Drugs and supplies		
						Old / ongoing work	New Work		Central supplies (Kind grants) (To be provided by the PDs)	Budget for Procurement done by States	Total
NDCP Flexi Pool	NDCP.1	Integrated Disease Surveillance Programme (IDSP)	63	Implementation of IDSP	0.00	0.00	0.00	0.00	0.00	0.00	0.00
	NDCP.2	National Vector Borne Disease Control	64	Malaria	0.00	0.00	13.40	24.00	0.00	424.25	0.00
			65	Kala-azar	0.00	0.00	0.00	0.00	0.00	0.00	0.00
			66	AES/JE	0.00	0.00	0.00	0.00	0.00	38.88	0.00
			67	Dengue & Chikungunya	0.00	0.00	0.00	0.00	0.00	339.50	0.00
			68	Lymphatic Filariasis	0.00	0.00	0.00	0.00	0.00	0.00	0.00
				Sub Total NDCP.2 (NVBDCP)	0.00	0.00	13.40	24.00	0.00	802.62	0.00
	NDCP.3	National Leprosy Eradication Programme	69	Case detection and Management	0.00	0.00	0.00	8.69	0.00	29.86	0.00
			70	DPMR Services: Reconstructive surgeries	20.25	0.00	0.00	206.60	0.00	0.00	0.00
			71	District Awards	0.00	0.00	0.00	0.00	0.00	0.00	0.00
			72	Other NLEP Components	0.00	0.00	0.00	0.00	0.00	0.00	0.00
				Sub Total NDCP.3 (NLEP)	20.25	0.00	0.00	215.29	0.00	29.86	0.00
	NDCP.4	National Tuberculosis Elimination Programme (NTEP)	73	Drug Sensitive TB (DSTB)	1029.60	0.00	0.00	33.80	0.00	632.72	0.00
			74	Nikshay Poshan Yojana	3552.90	0.00	0.00	0.00	0.00	0.00	0.00
			75	PPP	360.00	0.00	0.00	0.00	0.00	0.00	0.00
			76	Latent TB Infection (LTBI)	0.00	0.00	0.00	0.00	0.00	160.00	0.00
			77	Drug Resistant TB(DRTB)	65.00	0.00	0.00	44.16	0.00	40.00	0.00
			78	TB Harega Desh Jeetega Campaign	0.00	0.00	0.00	0.00	0.00	0.00	0.00
			79	State specific Initiatives and Innovations	0.00	0.00	0.00	0.00	0.00	0.00	0.00
				Sub Total NDCP.4 (NTEP)	5007.50	0.00	0.00	77.96	0.00	832.72	0.00
	NDCP.5	National Viral Hepatitis Control	80	Prevention	0.00	0.00	0.00	0.00	0.00	0.00	116.39
			81	Screening and Testing through facilities	0.00	0.00	0.00	0.00	0.00	0.00	0.00
			82	Screening and Testing through NGOs	0.00	0.00	0.00	0.00	0.00	0.00	0.00
			83	Treatment	0.00	0.00	0.00	0.00	0.00	0.00	131.23
				Sub Total NDCP.5 (NVHCP)	0.00	0.00	0.00	0.00	0.00	0.00	247.62
	NDCP.6	National Rabies Control Programme (NRCP)	84	Implementation of NRCP	0.00	0.00	0.00	0.00	0.00	0.00	2534.60
	NDCP.7	Programme for Prevention and Control of Leptospirosis (PPCL)	85	Implementation of PPCL	0.00	0.00	0.00	0.00	0.00	0.00	0.00


 15/8/2024

Pool	FMR Code	Programme / Theme	S.No.	Scheme/ Activity	Approval for 2024-26							
					Diagnostics (Consumables, PPP, Sample Transport)	Capacity building incl. training	ASHA incentives	Others including operating costs(OOC)	IEC & Printing	Planning & M&E	Surveillance, Research, Review, Evaluation (SRRE)	Total Amount Approved 2024-26
NDCP Flexi Pool	NDCP.1	Integrated Disease Surveillance Programme (IDSP)	63	Implementation of IDSP	0.00	104.38	0.00	25.00	0.00	254.40	0.00	383.78
	NDCP.2	National Vector Borne Disease Control	64	Malaria	2527.01	193.60	2081.86	98.70	246.95	0.00	0.00	5609.76
			65	Kala-azar	0.00	0.00	0.00	0.00	0.00	0.00	0.00	0.00
			66	AES/JE	0.00	34.00	5.61	113.22	13.20	0.00	0.00	204.91
			67	Dengue & Chikungunya	6.28	6.90	899.82	168.84	186.89	0.00	88.00	1696.23
			68	Lymphatic Filariasis	0.00	524.45	1032.40	1484.04	221.03	0.00	128.38	3390.31
				Sub Total NDCP.2 (NVBDCP)	2533.29	758.95	4019.69	1864.80	668.07	0.00	216.38	10901.21
	NDCP.3	National Leprosy Eradication Programme	69	Case detection and Management	0.00	51.84	540.36	186.91	25.72	0.00	0.00	843.38
			70	DPMR Services: Reconstructive surgeries	0.00	0.00	0.75	7.40	0.00	0.00	0.00	235.00
			71	District Awards	0.00	0.00	0.00	0.00	0.00	0.00	0.00	0.00
			72	Other NLEP Components	0.00	45.30	0.00	113.47	92.69	135.70	0.00	387.16
				Sub Total NDCP.3 (NLEP)	0.00	97.14	541.11	307.78	118.41	135.70	0.00	1465.54
	NDCP.4	National Tuberculosis Elimination Programme (NTEP)	73	Drug Sensitive TB (DSTB)	628.08	663.22	433.00	1069.87	63.88	0.00	124.56	4678.72
			74	Nikshay Poshan Yojana	0.00	0.00	57.00	0.00	0.00	0.00	0.00	3609.90
			75	PPP	0.00	0.00	0.00	489.30	0.00	0.00	0.00	849.30
			76	Latent TB Infection (LTBI)	3136.20	0.00	352.86	271.12	0.00	0.00	0.00	3920.18
			77	Drug Resistant TB(DRTB)	4262.93	56.27	0.00	5.00	0.00	0.00	0.00	4473.36
			78	TB Harega Desh Jeetega Campaign	0.00	0.00	0.00	484.39	397.42	0.00	0.00	881.81
			79	State specific Initiatives and Innovations	0.00	0.00	0.00	625.47	0.00	0.00	0.00	625.47
				Sub Total NDCP.4 (NTEP)	8027.20	719.49	842.86	2945.16	461.30	0.00	124.56	19038.75
	NDCP.5	National Viral Hepatitis Control	80	Prevention	0.00	0.00	0.00	76.44	27.80	0.00	0.00	220.63
			81	Screening and Testing through facilities	924.56	20.51	0.00	8.00	1.00	0.00	0.00	954.06
			82	Screening and Testing through NGOs	0.00	0.00	0.00	0.00	0.00	0.00	0.00	0.00
			83	Treatment	0.00	5.00	0.00	66.80	0.00	0.00	0.00	203.03
				Sub Total NDCP.5 (NVHCP)	924.56	25.51	0.00	151.24	28.80	0.00	0.00	1377.72
	NDCP.6	National Rabies Control Programme (NRCP)	84	Implementation of NRCP	0.00	41.25	0.00	22.40	29.94	2.00	0.00	2630.19
	NDCP.7	Programme for Prevention and Control of Leptospirosis (PPCL)	85	Implementation of PPCL	0.00	4.03	0.00	0.00	0.00	0.00	0.00	4.03


 15/8/2024

Pool	FMR Code	Programme / Theme	S.No.	Scheme/ Activity	Approval for 2024-26						
					DBT	Infrastructure - Civil works (I&C)		Equipment (Including Furniture, Excluding Computers)	Drugs and supplies		
						Old / ongoing work	New Work		Central supplies (Kind grants) (To be provided by the PDs)	Budget for Procurement done by States	Total
NDCP Flexi Pool	NDCP.8	State specific Initiatives and Innovations	86	Implementation of State specific Initiatives and Innovations	0.00	0.00	0.00	0.00	0.00	0.00	0.00
	NDCP Sub Total				5027.75	0.00	13.40	317.25	0.00	1665.20	2782.22
NCD Flexi Pool	NCD.1	National Program for Control of Blindness and Vision Impairment (NPCB+VI)	87	Cataract Surgeries through facilities	0.00	0.00	0.00	0.00	0.00	349.00	0.00
			88	Cataract Surgeries through NGOs	0.00	0.00	0.00	0.00	0.00	0.00	0.00
			89	Other Ophthalmic Interventions through facilities	0.00	0.00	0.00	0.00	0.00	120.00	0.00
			90	Other Ophthalmic Interventions through NGOs	0.00	0.00	0.00	0.00	0.00	0.00	0.00
			91	Mobile Ophthalmic Units	0.00	0.00	0.00	0.00	0.00	0.00	0.00
			92	Collection of eye balls by eye banks and eye donation centres	0.00	0.00	0.00	0.00	0.00	0.00	0.00
			93	Free spectacles to school children	0.00	0.00	0.00	525.00	0.00	0.00	0.00
			94	Free spectacles to others	0.00	0.00	0.00	700.00	0.00	0.00	0.00
			95	Grant in Aid for the health institutions, Eye Bank, NGO, Private Practitioners	0.00	0.00	0.00	44.86	0.00	0.00	0.00
			96	Other NPCB+VI components	0.00	0.00	0.00	0.00	0.00	0.00	0.00
	NCD.2	National Mental	97	Implementation of District Mental Health Plan	0.00	0.00	0.00	10.50	0.00	404.00	0.00
			98	State specific Initiatives and Innovations	0.00	0.00	0.00	0.00	0.00	0.00	0.00
	NCD.3	National Programme for Health Care for the Elderly	99	Geriatric Care at DH	0.00	0.00	0.00	272.00	0.00	0.00	0.00
			100	Geriatric Care at CHC/SDH	0.00	0.00	0.00	0.00	0.00	0.00	0.00
			101	Geriatric Care at PHC/ SHC	0.00	0.00	0.00	895.20	0.00	0.00	0.00
			102	Community Based Intervention	0.00	0.00	0.00	0.00	0.00	0.00	0.00
			103	State specific Initiatives and Innovations	0.00	0.00	0.00	897.00	0.00	0.00	0.00
	NCD.4	National Tobacco Control	104	Implementation of COTPA - 2003	0.00	0.00	0.00	0.00	0.00	0.00	0.00
			105	Implementation of ToEFI guideline	0.00	0.00	0.00	0.00	0.00	0.00	0.00
			106	Tobacco Cessation	0.00	0.00	0.00	0.00	0.00	128.00	0.00
	NCD.5	National Programme for Prevention and Control of Diabetes, Cardiovascular	107	NCD Clinics at DH	0.00	0.00	0.00	0.00	0.00	450.00	0.00
			108	NCD Clinics at CHC/SDH	0.00	0.00	0.00	0.00	0.00	828.00	0.00
			109	Cardiac Care Unit (CCU/ICU) including STEMI	0.00	0.00	0.00	0.00	0.00	100.00	0.00
			110	Other NPCDCS Components	0.00	0.00	0.00	223.18	0.00	1360.00	0.00
			111	State specific Initiatives and Innovations	0.00	0.00	0.00	0.00	0.00	0.00	0.00
	NCD.6	Pradhan Mantri National Dialysis	112	Haemodialysis Services	0.00	0.00	0.00	0.00	0.00	386.21	0.00
			113	Peritoneal Dialysis Services	0.00	0.00	0.00	0.00	0.00	0.00	0.00


15/8/2024

Pool	FMR Code	Programme / Theme	S.No.	Scheme/ Activity	Approval for 2024-26							
					Diagnostics (Consumables, PPP, Sample Transport)	Capacity building incl. training	ASHA incentives	Others including operating costs(OOC)	IEC & Printing	Planning & M&E	Surveillance, Research, Review, Evaluation (SRRE)	Total Amount Approved 2024-26
NDCP Flexi Pool	NDCP.8	State specific Initiatives and Innovations	86	Implementation of State specific Initiatives and Innovations	0.00	0.00	0.00	0.00	358.00	0.00	0.00	358.00
	NDCP Sub Total				11485.05	1750.76	5403.66	5316.38	1664.52	392.10	340.94	36159.22
NCD Flexi Pool	NCD.1	National Program for Control of Blindness and Vision Impairment (NPCB+VI)	87	Cataract Surgeries through facilities	0.00	0.00	0.00	0.00	0.00	0.00	0.00	349.00
			88	Cataract Surgeries through NGOs	0.00	0.00	0.00	1908.00	0.00	0.00	0.00	1908.00
			89	Other Ophthalmic Interventions through facilities	0.00	0.00	0.00	0.00	40.00	0.00	0.00	160.00
			90	Other Ophthalmic Interventions through NGOs	0.00	0.00	0.00	223.00	0.00	0.00	0.00	223.00
			91	Mobile Ophthalmic Units	0.00	0.00	0.00	396.00	0.00	0.00	0.00	396.00
			92	Collection of eye balls by eye banks and eye donation centres	0.00	0.00	0.00	70.00	0.00	0.00	0.00	70.00
			93	Free spectacles to school children	0.00	0.00	0.00	0.00	0.00	0.00	0.00	525.00
			94	Free spectacles to others	0.00	0.00	0.00	0.00	0.00	0.00	0.00	700.00
			95	Grant in Aid for the health institutions, Eye Bank, NGO, Private Practitioners	0.00	0.00	0.00	0.00	0.00	0.00	0.00	44.86
			96	Other NPCB+VI components	0.00	4.00	0.00	2.00	39.99	0.00	0.00	45.99
	NCD.2	National Mental	97	Implementation of District Mental Health Plan	0.00	100.95	63.06	83.40	100.70	0.00	0.00	762.61
			98	State specific Initiatives and Innovations	0.00	0.00	0.00	0.00	0.00	0.00	0.00	0.00
	NCD.3	National Programme for Health Care for the Elderly	99	Geriatric Care at DH	0.00	83.84	0.00	0.00	17.60	0.00	0.00	373.44
			100	Geriatric Care at CHC/SDH	0.00	0.00	0.00	140.90	0.00	0.00	0.00	140.90
			101	Geriatric Care at PHC/ SHC	0.00	0.00	0.00	0.00	0.00	0.00	0.00	895.20
			102	Community Based Intervention	0.00	0.00	0.00	0.00	119.99	0.00	0.00	119.99
			103	State specific Initiatives and Innovations	0.00	0.00	0.00	0.00	0.00	0.00	0.00	897.00
	NCD.4	National Tobacco Control	104	Implementation of COTPA - 2003	0.00	26.04	0.00	578.60	15.07	0.00	0.00	619.71
			105	Implementation of ToEFI guideline	0.00	0.00	0.00	0.00	0.00	0.00	0.00	0.00
			106	Tobacco Cessation	0.00	61.28	0.00	0.00	98.20	0.00	0.00	287.48
	NCD.5	National Programme for Prevention and Control of Diabetes, Cardiovascular	107	NCD Clinics at DH	51.20	0.00	0.00	0.00	0.00	0.00	0.00	501.20
			108	NCD Clinics at CHC/SDH	0.00	0.00	0.00	99.36	0.00	0.00	0.00	927.36
			109	Cardiac Care Unit (CCU/ICU) including STEMI	878.76	0.00	0.00	0.00	0.00	0.00	0.00	978.76
			110	Other NPCDCS Components	0.00	252.44	0.00	43.98	1374.87	254.16	0.00	3508.62
			111	State specific Initiatives and Innovations	0.00	0.00	0.00	4939.53	0.00	0.00	0.00	4939.53
	NCD.6	Pradhan Mantri National Dialysis	112	Haemodialysis Services	0.00	0.00	0.00	4290.29	41.28	0.00	0.00	4717.78
			113	Peritoneal Dialysis Services	0.00	0.00	0.00	330.00	0.00	0.00	0.00	330.00


 15/8/2024

Pool	FMR Code	Programme / Theme	S.No.	Scheme/ Activity	Approval for 2024-26							
					Diagnostics (Consumables, PPP, Sample Transport)	Capacity building incl. training	ASHA incentives	Others including operating costs(OOC)	IEC & Printing	Planning & M&E	Surveillance, Research, Review, Evaluation (SRRE)	Total Amount Approved 2024-26
NCD Flexi Pool	NCD.7	National Program for Climate Change and Human Health (NPCCHH)	114	Implementation of NPCCHH	0.00	9.20	0.00	555.30	30.00	0.00	1.60	596.10
	NCD.8	National Oral health programme (NOHP)	115	Implementation at DH	128.00	0.00	0.00	0.00	0.00	0.00	0.00	128.00
			116	Implementation at CHC/SDH	165.60	0.00	0.00	0.00	0.00	0.00	0.00	165.60
			117	Mobile Dental Units/Van	0.00	0.00	0.00	0.00	0.00	0.00	0.00	0.00
			118	State specific Initiatives and Innovations	0.00	12.08	0.00	0.00	29.18	0.00	0.00	41.26
	NCD.9	National Programme on palliative care (NPPC)	119	Implementation of NPPC	0.00	55.20	0.00	300.00	0.00	0.00	0.00	355.20
	NCD.10	National Programme for Prevention and Control of Fluorosis (NPPCF)	120	Implementation of NPPCF	0.00	0.00	0.00	0.00	18.00	0.00	0.00	18.00
	NCD.11	National Programme for	121	Screening of Deafness	0.00	0.00	0.00	0.00	0.00	0.00	0.00	24.80
			122	Management of Deafness	0.00	0.00	0.00	0.00	8.00	0.00	0.00	8.00
			123	State Specific Initiatives	0.00	22.80	0.00	0.00	0.00	0.00	0.00	22.80
	NCD.12	National programme for	124	Support for Burn Units								0.00
			125	Support for Emergency Trauma Care								0.00
	NCD.13	State specific Programme Interventions	126	Implementation of State specific Initiatives and Innovations								0.00
	NCD Sub Total				1223.56	627.82	63.06	13960.35	1932.89	254.16	1.60	25781.20
Health System Strengthening (HSS) - Urban	HSS(U). 1	Comprehensive Primary Healthcare (CPHC)	127	Development and operations of Health & Wellness Centers - Urban	0.00	23.20	0.00	0.00	0.00	0.00	0.00	23.20
			128	Wellness activities at HWCs- Urban	0.00	0.00	0.00	97.44	116.00	0.00	0.00	213.44
			129	Teleconsultation facilities at HWCs-Urban	0.00	0.00	0.00	23.20	0.00	0.00	0.00	23.20
			130	ASHA (including ASHA Certification and ASHA benefit package)	0.00	0.00	168.53	0.00	0.00	0.00	0.00	168.53

Pool	FMR Code	Programme / Theme	S.No.	Scheme/ Activity	Approval for 2024-26							
					Diagnostics (Consumables, PPP, Sample Transport)	Capacity building incl. training	ASHA incentives	Others including operating costs(OOC)	IEC & Printing	Planning & M&E	Surveillance, Research, Review, Evaluation (SRRE)	Total Amount Approved 2024-26
Health System Strengthening (HSS) - Urban	HSS(U). 2	Community Engagement	131	MAS	0.00	94.20	0.00	0.00	0.00	0.00	0.00	94.20
			132	JAS	0.00	6.96	0.00	0.00	0.00	0.00	0.00	6.96
			133	RKS	0.00	0.70	0.00	0.00	0.00	0.00	0.00	0.70
			134	Outreach activities	0.00	0.00	0.00	345.55	0.00	0.00	0.00	345.55
			135	Mapping of slums and vulnerable population	0.00	0.00	0.00	0.00	0.00	0.00	0.00	0.00
			136	Other Community Engagement Components	0.00	0.00	0.00	195.33	457.60	3.36	0.00	656.29
	HSS(U). 3	Public Health Institutions	137	Urban PHCs	0.00	25.03	0.00	247.68	0.00	0.00	0.00	1400.33
			138	Urban CHCs and Maternity Homes	8.40	0.00	0.00	16.80	0.00	0.00	0.00	25.20
	HSS(U). 4	Quality Assurance	139	Quality Assurance Implementation & Mera Aspataal	0.00	16.24	0.00	264.09	0.00	3.44	0.00	283.77
			140	Kayakalp	0.00	0.00	0.00	145.50	0.00	0.00	0.00	145.50
			141	Swacch Swasth Sarvatra	0.00	0.00	0.00	0.00	0.00	0.00	0.00	0.00
	HSS(U). 5	HRH	142	Remuneration for all NHM HR		0.00						9690.75
			143	Incentives(Allowance, Incentives, staff welfare fund)		0.00		0.00	0.00	0.00	0.00	0.00
			144	Incentives under CPHC		0.00		348.00	0.00	0.00	0.00	348.00
			145	Costs for HR Recruitment and Outsourcing		0.00		0.00	0.00	0.00	0.00	0.00
	HSS(U). 6	Technical Assistance	146	Planning and Program Management	0.00	0.00	0.00	25.48	0.00	162.51	0.00	187.98
	HSS(U). 7	Access	147	PPP	0.00	0.00	0.00	194.02	0.00	0.00	0.00	194.02
	HSS(U). 8	Innovation	148	State specific Programme Innovations and Interventions	0.00	0.00	0.00	0.00	0.00	1919.81	0.00	1919.81
	HSS(U). 9	Untied Grants	149	Untied Fund								808.40
	NUHM Sub Total				8.40	166.33	168.53	9900.58	573.60	4590.78	0.00	16535.84
Health System Strengthening (HSS) Rural	HSS.1	Comprehensive Primary Healthcare (CPHC)	150	Development and operations of Health & Wellness Centers - Rural	0.00	1523.28	8398.32	1444.54	69.98	141.00	0.00	15445.72
			151	Wellness activities at HWCs- Rural	0.00	0.00	0.00	4590.00	4537.00	0.00	0.00	9127.00
			152	Teleconsultation facilities at HWCs-Rural	0.00	0.00	0.00	5069.11	0.00	0.00	0.00	5069.11
			153	CHO Mentoring								635.99
	HSS.2	Blood Services & Disorders	154	Screening for Blood Disorders	4306.97	58.72	0.00	114.41	861.39	0.00	0.00	5341.50
			155	Support for Blood Transfusion	1237.17	0.00	0.00	4198.88	0.00	0.00	0.00	5436.05
			156	Blood Bank/BCSU/BSU/Thalassemia Day Care Centre	0.00	7.16	0.00	20.16	0.00	340.70	0.00	368.02
			157	Blood collection and Transport Vans	0.00	0.00	0.00	0.00	0.00	0.00	0.00	0.00
			158	Other Blood Services & Disorders Components	0.00	0.00	0.00	0.00	48.00	0.00	0.00	48.00
	HSS.3	Community Engagement	159	ASHA (including ASHA Certification and ASHA benefit package)	0.00	2981.55	25898.96	8119.64	491.14	775.39	0.00	38266.67
			160	VHSNC	0.00	591.98	0.00	131.88	275.59	0.00	0.00	999.44
			161	JAS	0.00	1185.08	0.00	0.00	42.10	3.00	0.00	1230.18
			162	RKS	0.00	0.00	0.00	0.00	0.00	0.00	0.00	0.00
			163	Other Community Engagements Components	0.00	0.00	0.00	0.00	2441.98	0.00	0.00	2441.98

Pool	FMR Code	Programme / Theme	S.No.	Scheme/ Activity	Approval for 2024-26							
					Diagnostics (Consumables, PPP, Sample Transport)	Capacity building incl. training	ASHA incentives	Others including operating costs(OOC)	IEC & Printing	Planning & M&E	Surveillance, Research, Review, Evaluation (SRRE)	Total Amount Approved 2024-26
Health System Strengthening (HSS) Rural	HSS.4	Public Health Institutions as per IPHS norms	164	District Hospitals	0.00	0.00	0.00	0.00	0.00	0.00	0.00	530.16
			165	Sub-District Hospitals	0.00	0.00	0.00	0.00	0.00	0.00	0.00	6288.00
			166	Community Health Centers	0.00	0.00	0.00	0.00	0.00	0.00	0.00	35633.75
			167	Primary Health Centers	0.00	0.00	0.00	0.00	0.00	0.00	0.00	4665.05
			168	Sub-Health Centers	0.00	0.00	0.00	0.00	0.00	0.00	0.00	23018.66
			169	Other Infrastructure/Civil works/expansion etc.	0.00	0.00	0.00	0.00	0.00	0.00	0.00	90.00
			170	Renovation/ Repair/ Upgradation of facilities for IPHS/ NQAS/ MUSQAN/ SUMAN Complaint	0.00	0.00	0.00	0.00	0.00	0.00	0.00	2000.00
	HSS.5	Referral Transport	171	Advance Life Saving Ambulances	0.00	0.00	0.00	3496.15	0.00	0.00	0.00	3496.15
			172	Basic Life Saving Ambulances	0.00	0.00	0.00	14804.93	0.00	0.00	0.00	14804.93
			173	Patient Transport Vehicle	0.00	0.00	0.00	0.00	82.82	0.00	0.00	82.82
			174	Other Ambulances	0.00	0.00	0.00	370.98	0.00	0.00	0.00	370.98
	HSS.6	Quality Assurance	175	Quality Assurance Implementation & Mera Aspataal	0.00	127.82	0.00	7263.32	0.00	0.00	0.00	7391.14
			176	Kayakalp	0.00	37.80	0.00	3252.13	0.00	0.00	0.00	3289.93
			177	Swacch Swasth Sarvatra	0.00	0.00	0.00	0.00	110.00	0.00	0.00	110.00
	HSS.7	Other Initiatives to improve access	178	Comprehensive Grievance Redressal Mechanism	0.00	0.00	0.00	2336.55	0.00	0.00	0.00	2336.55
			179	PPP	5250.54	33.05	0.00	0.00	0.00	18.68	46.00	5348.27
			180	Free Drugs Services Initiative	0.00	30.40	0.00	1550.34	0.00	0.00	0.00	1580.74
			181	Free Diagnostics Services Initiative	11306.36	0.00	0.00	0.00	0.00	0.00	0.00	11306.36
			182	Mobile Medical Units	0.00	0.00	0.00	259.79	0.00	0.00	0.00	259.79
			183	State specific Programme Interventions and Innovations	0.00	0.00	0.00	3949.47	0.00	0.00	0.00	3949.47
	HSS.8	Inventory management	184	Biomedical Equipment Management System and AERB	0.00	0.00	0.00	5537.92	0.00	0.00	0.00	5537.92
	HSS.9	HRH	185	Remuneration for all NHM HR								120790.63
			186	Incentives(Allowance, Incentives, staff welfare fund)	0.00	0.00	0.00	1018.73	0.00	0.00	0.00	1018.73
			187	Remuneration for CHOs								12199.68
			188	Incentives under CPHC	0.00	0.00	0.00	21480.24	0.00	0.00	0.00	21480.24
			189	Costs for HR Recruitment and Outsourcing	0.00	0.00	0.00	4000.00	0.00	0.00	0.00	4000.00
			190	Human Resource Information Systems (HRIS)	0.00	0.00	0.00	0.00	0.00	0.00	0.00	0.00
	HSS.10	Enhancing HR	191	DNB/CPS courses for Medical doctors	0.00	2648.98	0.00	0.00	0.00	0.00	0.00	2648.98
			192	Training Institutes and Skill Labs	0.00	0.00	0.00	846.99	0.00	0.00	0.00	906.99
	HSS.11	Technical Assistance	193	SHSRC/ ILC (Innovation & Learning Centre)	0.00	0.00	0.00	0.00	0.00	358.33	0.00	358.33
			194	Planning and Program Management	0.00	95.00	0.00	105.90	0.00	9248.50	0.00	9449.40
	HSS.12	IT intervention s and	195	Health Management Information System (HMIS)	0.00	503.61	0.00	34.12	89.83	63.56	0.00	691.12
			196	Implementation of DVDMS	0.00	63.75	0.00	0.00	0.00	0.00	0.00	63.75
			197	eSanjeevani (OPD+HWC)	0.00	0.00	0.00	0.00	0.00	0.00	0.00	0.00
	HSS.13	Innovation	198	State specific Programme Innovations and Interventions	0.00	0.00	0.00	478.75	0.00	0.00	0.00	478.75

Pool	FMR Code	Programme / Theme	S.No.	Scheme/ Activity	Approval for 2024-26						
					DBT	Infrastructure - Civil works (I&C)		Equipment (Including Furniture, Excluding Computers)	Drugs and supplies		
						Old / ongoing work	New Work		Central supplies (Kind grants) (To be provided by the PDs)	Budget for Procurement done by States	Total
	HSS.14	Untied Grants	199	Untied Fund							
	HSS.15	Prevention Control and Management of Snakebites	200	Prevention Control and Management of Snakebites	0.00	0.00	0.00	0.00	0.00	0.00	
	HSS Sub Total				0.00	21009.18	51216.44	3928.60	0.00	0.00	0.00
	GRAND TOTAL				23149.08	22136.80	51229.84	8542.81	0.00	15036.46	2782.22


 15/8/2024

Pool	FMR Code	Programme / Theme	S.No.	Scheme/ Activity	Approval for 2024-26							
					Diagnostics (Consumables, PPP, Sample Transport)	Capacity building incl. training	ASHA incentives	Others including operating costs(OOC)	IEC & Printing	Planning & M&E	Surveillance, Research, Review, Evaluation (SRRE)	Total Amount Approved 2024-26
	HSS.14	Untied Grants	199	Untied Fund								10587.20
	HSS.15	Prevention Control and Managemen t of Snakebites	200	Prevention Control and Management of Snakebites	0.00	46.18	0.00	0.00	0.00	0.00	0.00	46.18
	HSS Sub Total				22101.04	9934.35	34297.28	94474.93	9049.84	10949.16	46.00	401220.31
GRAND TOTAL					37573.14	17165.98	62575.25	148458.62	16152.27	16518.69	526.76	566061.41


15/8/2024

District/ Institution Wise Budget approval for FY 2024-25

Sl. No.	District	RCH Flexible Pool	NDCP Flexi Pool	NCD Flexi Pool	Health System Strengthening (HSS) - Urban	Health System Strengthening (HSS) Rural	GRAND TOTAL 2024-25 (Rs. In Lakhs)
1	Angul	836.72	280.16	339.33	181.62	4108.11	5745.94
2	Balasore	1467.18	412.38	410.54	210.67	6123.25	8624.02
3	Baragarh	1007.87	360.53	269.40	81.46	5509.07	7228.32
4	Bhadrak	990.24	196.92	255.57	177.80	4079.05	5699.58
5	Bolangir	1482.08	388.61	315.90	113.51	7189.43	9489.53
6	Boudh	419.94	97.01	132.32	11.39	2219.20	2879.85
7	Cuttack	1341.31	487.34	434.93	57.21	5589.30	7910.10
8	Deogarh	242.03	73.73	116.99	11.69	1837.33	2281.77
9	Dhenkanal	843.24	275.63	290.68	37.55	3525.26	4972.35
10	Gajapati	666.93	178.79	158.04	47.34	3471.00	4522.10
11	Ganjam	2302.24	951.28	524.63	18.97	8098.46	11895.59
12	Jagatsinghpur	595.91	148.94	251.12	179.62	4484.54	5660.13
13	Jajpur	989.73	385.61	317.94	169.76	4035.15	5898.18
14	Jharsuguda	424.09	159.99	180.83	276.57	2070.24	3111.72
15	Kalahandi	1317.37	368.28	313.31	63.16	6529.06	8591.19
16	Kandhamal	870.13	306.81	217.03	42.25	5379.97	6816.19
17	Kendrapara	774.17	179.03	277.80	182.99	4008.96	5422.95
18	Keonjhar	1511.12	520.18	394.18	252.81	6036.28	8714.58
19	Khurda	1279.38	373.02	411.77	97.82	4620.60	6782.59
20	Koraput	1856.21	368.77	312.78	284.81	6290.96	9113.53
21	Malkanagiri	786.19	242.30	194.46	56.59	4409.08	5688.62
22	Mayurbhanj	2441.13	877.76	476.29	197.44	11353.08	15345.71
23	Nawarangpur	1266.44	272.62	232.93	44.97	5500.08	7317.04
24	Nayagarh	595.27	226.48	252.59	11.05	3624.97	4710.35
25	Nuapada	579.64	148.30	162.13	0.69	2705.84	3596.60
26	Puri	895.69	239.39	291.09	268.66	5438.21	7133.04
27	Rayagada	1037.77	341.73	238.97	144.14	4765.33	6527.94
28	Sambalpur	880.52	333.07	245.39	0.35	5877.72	7337.04
29	Sonepur	480.53	144.89	151.06	11.69	3580.42	4368.60
30	Sundargarh	1401.65	683.35	357.93	173.27	6535.07	9151.27
31	Capital Hospital, BBSR	85.65	215.61	181.25	0.00	881.91	1364.42
32	RGH, Rourkella	53.86	5.72	107.69	0.00	452.37	619.63
33	SCB MCH, Cuttack	209.63	44.25	103.00	0.00	624.59	981.47
34	MKCG, MCH Berhampur	215.19	4.75	47.96	0.00	460.10	728.01
35	VIMSAR, MCH Burla	215.87	1.75	47.96	0.00	505.90	771.47

District/ Institution Wise Budget approval for FY 2024-25

Sl. No.	District	RCH Flexible Pool	NDCP Flexi Pool	NCD Flexi Pool	Health System Strengthening (HSS) - Urban	Health System Strengthening (HSS) Rural	GRAND TOTAL 2024-25 (Rs. In Lakhs)
36	SVPPGIP, Cuttack	59.77	0.00	0.00	0.00	134.17	193.95
37	Bhubaneswar CHS	21.70	2.79	19.32	1412.39	86.81	1543.02
38	Cuttack CHS	15.78	1.58	8.31	772.00	29.92	827.59
39	Sambalpur CHS	11.66	0.80	6.25	371.47	29.50	419.68
40	Berhampur CHS	10.66	0.75	6.25	424.84	29.50	472.00
41	Rourkella CHS	11.93	1.12	6.51	634.71	29.67	683.94
42	FM MCH, Balasore	8.91	0.25	3.00	0.00	45.18	57.34
43	BB MCH, Bolangir	8.58	0.25	0.60	0.00	36.26	45.69
44	SLN MCH, Koraput	41.10	0.25	2.00	0.00	155.06	198.41
45	PRM MCH, Mayurbhanj	22.44	0.25	0.30	0.00	75.46	98.45
46	SJ MCH, Puri	1.55	0.00	0.30	0.00	44.26	46.11
47	AHRCC, Cuttack	0.00	0.00	15.54	0.00	31.86	47.40
48	MHI, Cuttack	0.00	0.00	0.00	0.00	23.76	23.76
49	DD, MCH, Keonjhar	0.00	0.25	0.30	0.00	33.04	33.59
50	GMCH, Sundargarh	0.00	0.25	0.00	0.00	26.32	26.57
51	SCB Dental, Cuttack	0.00	0.00	0.00	0.00	23.76	23.76
52	MCH, Kalahandi	0.00	0.25	0.00	0.00	9.82	10.07
53	MCH Talcher, Angul	0.00	0.00	1.30	0.00	0.36	1.66
54	MCH Jajpur	0.00	0.00	0.30	0.00	9.82	10.12
55	MCH, Kandhamal	0.00	0.25	0.00	0.00	33.04	33.29
56	PGIMER, Capital Hospital, Bhubaneswar	0.00	0.00	0.60	0.00	23.76	24.36
57	AIIMS, Bhubaneswar	0.00	0.00	1.00	0.00	23.76	24.76
58	State	10770.83	9443.33	3844.31	1658.76	43402.72	69119.96
	Grand Total	43347.84	19747.36	12931.96	8682.03	196257.70	280966.90

District/ Institution Wise Budget approval for FY 2025-26

Sl. No.	District	RCH Flexible Pool	NDCP Flexi Pool	NCD Flexi Pool	Health System Strengthening (HSS) - Urban	Health System Strengthening (HSS) Rural	GRAND TOTAL 2025-26 (Rs. In Lakhs)	Total for FY 2024-26 (Rs. In Lakhs)
1	Angul	817.47	258.26	350.62	119.84	4366.92	5913.10	11659.04
2	Balasore	1452.30	393.77	401.02	199.59	6569.38	9016.06	17640.08
3	Baragarh	952.41	323.27	254.61	85.56	5320.51	6936.36	14164.68
4	Bhadrak	978.24	194.60	238.15	127.25	4328.92	5867.16	11566.73
5	Bolangir	1435.74	386.47	295.11	118.36	7041.36	9277.05	18766.58
6	Boudh	415.92	95.90	122.85	12.67	2236.54	2883.87	5763.72
7	Cuttack	1324.21	470.89	421.73	60.26	6098.37	8375.46	16285.55
8	Deogarh	237.61	76.74	110.52	13.25	1895.77	2333.89	4615.66
9	Dhenkanal	819.41	250.06	278.28	39.81	3813.78	5201.34	10173.69
10	Gajapati	656.77	184.26	146.53	49.50	3656.57	4693.62	9215.72
11	Ganjam	2289.23	882.63	523.78	20.19	8766.21	12482.04	24377.63
12	Jagatsinghpur	596.17	148.80	227.74	119.16	4445.09	5536.96	11197.08
13	Jajpur	978.24	340.35	287.06	105.90	4449.46	6161.01	12059.20
14	Jharsuguda	418.73	146.13	174.71	191.40	2171.77	3102.74	6214.46
15	Kalahandi	1262.09	362.65	295.36	67.20	6638.81	8626.11	17217.30
16	Kandhamal	828.71	315.79	204.93	43.64	5258.64	6651.71	13467.90
17	Kendrapara	756.97	178.48	261.20	121.90	4287.25	5605.80	11028.75
18	Keonjhar	1495.07	484.57	363.83	195.05	6534.40	9072.92	17787.50
19	Khurda	1270.82	362.28	386.68	86.68	5037.91	7144.37	13926.96
20	Koraput	1809.98	371.68	280.06	203.48	6652.87	9318.08	18431.60
21	Malkanagiri	781.66	246.09	181.20	58.90	4494.96	5762.80	11451.42
22	Mayurbhanj	2384.13	820.26	433.54	204.89	12139.90	15982.72	31328.43
23	Nawarangpur	1259.37	275.65	209.50	46.61	5715.39	7506.52	14823.56
24	Nayagarh	584.35	222.29	246.95	12.00	3895.97	4961.55	9671.91
25	Nuapada	572.45	146.73	153.13	0.69	2855.11	3728.11	7324.71
26	Puri	879.86	243.38	265.75	210.26	5736.07	7335.32	14468.36
27	Rayagada	1023.38	343.38	227.02	150.15	5010.07	6754.01	13281.95
28	Sambalpur	887.08	310.18	231.68	0.35	6241.13	7670.42	15007.45
29	Sonepur	436.03	128.89	143.45	12.83	3467.51	4188.71	8557.31
30	Sundargarh	1395.47	639.36	327.63	182.92	7404.88	9950.26	19101.53
31	Capital Hospital, BBSR	83.19	218.05	194.76	0.00	968.92	1464.93	2829.35
32	RGH, Rourkella	62.63	7.22	113.40	0.00	499.19	682.44	1302.07
33	SCB MCH, Cuttack	241.19	8.20	141.30	0.00	702.74	1093.43	2074.89
34	MKCG, MCH Berhampur	111.65	5.70	77.53	0.00	589.11	783.98	1511.98
35	VIMSAR, MCH Burla	151.79	1.50	60.86	0.00	582.07	796.22	1567.69

District/ Institution Wise Budget approval for FY 2025-26

Sl. No.	District	RCH Flexible Pool	NDCP Flexi Pool	NCD Flexi Pool	Health System Strengthening (HSS) - Urban	Health System Strengthening (HSS) Rural	GRAND TOTAL 2025-26 (Rs. In Lakhs)	Total for FY 2024-26 (Rs. In Lakhs)
36	SVPPGIP, Cuttack	49.51	0.00	0.00	0.00	196.29	245.80	439.75
37	Bhubaneswar CHS	22.06	1.11	18.12	1209.82	112.22	1363.33	2906.35
38	Cuttack CHS	16.04	0.61	7.91	660.45	40.81	725.82	1553.42
39	Sambalpur CHS	11.82	0.28	6.25	358.36	30.59	407.29	826.97
40	Berhampur CHS	10.82	0.23	6.25	443.70	30.59	491.59	963.59
41	Rourkella CHS	12.13	0.41	6.81	603.58	35.66	658.58	1342.52
42	FM MCH, Balasore	8.91	0.00	1.70	0.00	46.46	57.07	114.41
43	BB MCH, Bolangir	8.58	0.00	0.30	0.00	37.11	45.99	91.68
44	SLN MCH, Koraput	36.49	0.00	1.70	0.00	167.17	205.36	403.77
45	PRM MCH, Mayurbhanj	11.99	0.00	0.30	0.00	72.80	85.09	183.54
46	SJ MCH, Puri	1.55	0.00	0.30	0.00	45.23	47.08	93.19
47	AHRCC, Cuttack	0.00	0.00	0.30	0.00	32.25	32.55	79.96
48	MHI, Cuttack	0.00	0.00	46.40	0.00	23.76	70.16	93.92
49	DD, MCH, Keonjhar	0.00	0.00	0.30	0.00	40.11	40.41	73.99
50	GMCH, Sundargarh	0.00	0.00	0.00	0.00	40.11	40.11	66.68
51	SCB Dental, Cuttack	0.00	0.00	0.00	0.00	23.76	23.76	47.53
52	MCH, Kalahandi	0.00	0.00	0.00	0.00	36.10	36.10	46.17
53	MCH Talcher, Angul	0.00	0.00	0.30	0.00	35.01	35.31	36.97
54	MCH Jajpur	0.00	0.00	0.30	0.00	33.67	33.97	44.09
55	MCH, Kandhamal	0.00	0.00	0.00	0.00	33.48	33.48	66.77
56	PGIMER, Capital Hospital, Bhubaneswar	0.00	0.00	0.30	0.00	25.89	26.19	50.55
57	AIIMS, Bhubaneswar	0.00	0.00	0.00	0.00	23.76	23.76	48.53
58	State	11176.77	6564.75	4119.24	1717.62	43926.24	67504.63	136624.59
	Grand Total	43017.00	16411.86	12849.23	7853.81	204962.61	285094.51	566061.41

Key Deliverables for the State of Odisha under NHM 2024-26

1. RCH Flexi pool including Routine Immunization Programme, Pulse Polio Immunization Programme

SI No.	Indicator Type	Indicator Statement	Indicator	Unit	Target 2024-25	Target 2025-26	Source of data
RCH including Routine Immunization Programme, Pulse Polio Immunization Programme							
Maternal Health							
1	Output	ANC Coverage	Percentage of PW registered for ANC Numerator: Total number of PW registered for ANC Denominator: Total number of estimated pregnancies	Percentage	80	85	HMIS
2	Output	ANC registration in 1st trimester of pregnancy (within 12 weeks)	Percentage of PW registered for ANC in 1st trimester Numerator: Total number of PW registered in 1 st Trimester Denominator: Total number of PW registered for ANC	Percentage	95	95	HMIS
3	Output	Pregnant Women who received 4 or more ANC check-ups	% of PW received 4 or more ANC check-ups Numerator: Total number of PW received 4 or more ANC Denominator: Total number of PW registered for ANC	Percentage	92	94	HMIS
4	Output	Identification of HRP	% of high risk pregnancies identified Numerator: Total no. of PW identified as High Risk Pregnancy (HRP) Denominator: Total number of PW registered for ANC	Percentage	10	11	RCH Portal
5	Output	Management of HRP	% of HRP Managed Numerator: Total no. of High Risk Pregnancies (HRP) managed Denominator: Total number of High Risk Pregnancies identified	Percentage	100	100	RCH Portal
6	Output	Institutional Deliveries	% of institutional deliveries out of total ANC registration Numerator: Total number of institutional deliveries (public + private) Denominator: Total number of PW registered for ANC	Percentage	91	92	HMIS
7	Output	National Certification of LRs & OTs under LaQshya	% of nationally certified LRs and OTs under LaQshya against target Numerator: Total number of nationally certified LRs & OTs. Denominator: Total number of LaQshya identified LRs and OTs	Percentage			NHSRC Report
			LaQshya LR	Number	23	0	
			LaQshya OT	Number	23	0	
8	Output	Public Health facilities notified under SUMAN	Percentage of public health facilities notified under SUMAN against target	Percentage			State Report
			Suman facilities	Number	1000	1000	
9	Output	Maternal death review mechanism	% of maternal deaths reviewed against the reported maternal deaths. Numerator: Total no. of maternal deaths reviewed Denominator: Total no. of maternal deaths reported	Percentage	93	95	HMIS
10	Output	JSY Beneficiaries	Percentage of beneficiaries availed JSY benefits against RoP approval Numerator: Total no. of JSY beneficiaries paid JSY benefits Denominator: Total no. of beneficiaries approved in RoP	Percentage	100	100	State Report
11		NQAS certification of SUMAN notified facilities	Percentage of SUMAN notified facilities received NQAS/Part NQAS nationally certification against target	Number	100	200	NHSRC Report
Child Health (CH) and RBSK							
12	Output	SNCU successful discharge rate	SNCU successful discharge rate out of total admission(%) Numerator: No. of sick and small new-borns discharged successfully (Unsuccessful denotes Death, LAMA and referral) Denominator: Total no. of sicknew-borns admitted in SNCUs	Percentage	Sustain > 80%	Sustain > 80%	SNCU MIS Online Portal
13	Output	HR training in Newborn and Child Health	HR training in Newborn Health Percentage of Paediatrician / Medical Officers and Staff Nurses trained in FBNC and NBSU Training Package. Numerator: Total Number of Doctors (Paediatrician/MOs) and Staff Nurses trained in FBNC and NBSU training package. Denominator: Total Number of Doctors (Paediatrician / MOs) and Staff Nurses posted in SNCUs/NICUs and NBSUs.	Percentage	90%	90%	State Report

[Handwritten signature]
15/8/2024

SI No.	Indicator Type	Indicator Statement	Indicator	Unit	Target 2024-25	Target 2025-26	Source of data
14	Output	Child Death Reporting	Percentage of Child Death Reported against Estimated deaths Numerator: Total no. of Child deaths reported. Denominator: Estimated number of Child Deaths based on latest SRS report (34000)	Percentage	60% (18,229 Under 5 Deaths)	80% (24,305 Under 5 Deaths)	HMIS
15	Outcome	Stillbirth Rate	Still Birth Rate Numerator: Total no. of Stillbirth Reported Denominator: Total no. of Reported Deliveries	Rate	< 15 per 1000 births	< 12 per 1000 births	HMIS
16	Output	Home visits by ASHAs for New-borns	Percentage of newborns received complete schedule of home visits against total reported live births. Numerator: Total no. of new-borns received complete scheduled of home visits Denominator: Total no. of new-borns	Percentage	90% (D: 479898)	90% (D: 479898)	Quarterly HBNC Report
17	Output	Roll out of HBYC visits in all districts	Percentage of District Roll out HBYC visits against RoP approval with trained ASHAs Numerator: Total no. of districts implementing HBYC visits with trained ASHAs Denominator: Total no. districts approved in RoP for HBYC implementation	Percentage	100% (30 districts)	100% (30 districts)	Quarterly HBYC Report
18	Output	Paediatric HDU/ICU unit	Percentage of Districts with functional Paediatric HDU/ ICU unit out of total districts. Numerator: Total no. of districts with functional Paediatric HDU/ ICU unit Denominator: Total no. of districts with the approved Paediatric HDU/ ICU unit in RoP/ECRP.	Percentage	100% (4 PICUs + 29 PHDUs/ ICUs) - 27 Districts	100% (4 PICUs + 29 PHDUs/ ICUs) - 27 Districts	Quarterly State Report
19	Output	MusQan	Number of facilities national certified against total identified facilities under MusQan Numerator: Total number of health facilities nationally certified under MusQan initiative (at least two units per facility (SNCU/NBSU, Paediatric OPD, Paediatric Ward, Nutrition Rehabilitation Centre) Denominator: Total number of facilities identified under MusQan initiative.	Percentage	100 % 4 facilities	100 % 4 facilities	Quarterly State Report
20	Output	New-born Screening at Delivery points	Percentage of New- borns Screened at the time of birth out of total Live Births Numerator: Number of New- borns Screened at the time of birth Denominator: Total number of Live Birth Reported.	Percentage	90%	90%	Quarterly State Report
21	Output	Functional DEICs	Percentage of DEIC functional with Infrastructure, Essential Equipment and HR as per Guidelines against the RoP approval. Numerator: Number of DEICs functional with Infrastructure, Essential Equipment, HR and training as per Guidelines. Denominator: Total number of DEICs approved in RoP.	Percentage	100% 32 (DEIC)	100% 32 (DEIC)	Quarterly State Report
22	Output	RBSK MHTs	Percentage of Government & Government aided schools and Anganwadi Centre covered by RBSK MHTs Numerator: Number of Government & Government aided schools and Anganwadi Centre covered by RBSK MHTs as per RBSK Guideline. Denominator: Total number of Public Schools and Anganwadi Centre in the block Source: State Quarterly Report	Percentage	90% AWC - 133477 (2 visit) School - 49391	90% AWC - 133477 (2 visit) School - 49391	State Quarterly Report
23	Output	Screening of Children in Government & Government aided schools and Anganwadi Centre	Percentage of children screened by RBSK MHTs Numerator: Number of Children in Government & Government aided schools and Anganwadi Centre screened by RBSK MHTs as per RBSK Guideline. Denominator: Total number of Children in Government & Government aided schools and Anganwadi Centre	Percentage	90% 0-6 years (2 visit) 64 273057- 18 years (1 visit) 55 02689	90% 0-6 years (2 visit) 6427 3057- 18 years (1 visit) 5502 689	Quarterly State Report
24	Output	Secondary/ Territory management of Conditions specified under RBSK	Number of beneficiaries received Secondary/ Territory management against RoP approval (for surgical intervention specified under RBSK).	Nos.	1720	1720	Quarterly State Report

J. B. B.
15/8/2024

SI No.	Indicator Type	Indicator Statement	Indicator	Unit	Target 2024-25	Target 2025-26	Source of data
25		NBSU Function ality	Functional (including online reporting) Newborn Stabilization Units (NBSUs) against approval at CHC/FRU level. Numerator: Total Number of NBSU functional and reporting online. Denominator: Total Number of NBSU approved at CHC/FRUs.	Numb er	100 % (33 NBS Us)	100% (46 NBSUs)	FBNC online reporting
26		IMNCI/F-IMNCI trainings	Health Professional (Paediatricians/ MOs/ SNs/ANMs/ CHOs) Trained under Child Health Training (IMNCI/ F- IMNCI) against approval. Numerator: Total Number ofHealth Professional (Paediatricians/ MOs/ SNs/ANMs/ CHOs) Trained under Child Health Training (IMNCI/ F-IMNCI). Denominator: Total Number of Health Professional (Paediatricians/ MOs/ SNs/ANMs/ CHOs) approved For IMNCI/ F-IMNCI training.	Partici pants	90%	90%	Quarterly State Report
27.		ORS and Zinc Coverage	Under 5 Children received ORSand Zinc against Under 5 Children identified with Diarrhoea during the IDCF Campaign. Numerator: Total Number No.of Under 5 Children received ORS and Zinc. Denominator: Total Number of under 5 Children identified with Diarrhoea during the IDCF Campaign.	Percent age	100%	100%	IDCF campaign State Report
Immunization							
28	Output	Full immunization coverage	Percentage of Full Immunization Coverage (FIC) Numerator: Total number of children aged 9-11 months fully immunized with BCG+ Three doses of pentavalent + three doses of OPV + One dose of MRCV Denominator: Total No. of target children in 9-11 months'age group	Perce ntage	90%	92%	HMIS
29	Output	Coverage of birthdose Hepatitis B	Percentage of children receiving birth dose Hepatitis Bas against institutional deliveries Numerator: Total no. of infants immunized with birth dose of Hepatitis B. Denominator: Total no. of institutional deliveries	Perce ntage	100%	100%	HMIS
30	Output	Dropout % of children	Percentage drop out of children from Pentavalent 1 to Pentavalent 3 Numerator: Total no. of children immunized with Pentavalent 1 – Total no. of children immunized with Pentavalent 3 Denominator: Total no. of children immunized with Pentavalent 1	Percentage	0	0	HMIS
31	Output	Dropout % of children	Percentage drop out of children from Pentavalent 3 to MR 1 Numerator: Total no. of children immunized with Pentavalent 3 – Total no. of children immunized with MCV/MR 1 Denominator: Total no. of children immunized with Pentavalent 3	Percentage	0	0	HMIS
32		Dropout % of children	Percentage drop out of children from MR 1 to MR 2 Numerator: Total no. of children immunized with MR 1 –Total no. of children immunized with MR 2 Denominator: Total no. of children immunized with MR 1	Percentage	0	0	HMIS
33	Output	TT10 coverage	Percentage of children receiving Td10 Numerator: Total no. of children ≥ 10 years old immunized with Td10 Denominator: Total no. of children ≥ 10 years of age	Percentage	95%	95%	HMIS
34	Output	MR-2 Coverage >95%	MRCV2 coverage > 95% at state level Numerator: Total no. of children received MR 2 Denominator: Total no. of children due for MR 2		>95%	>95%	HMIS
35	Output	Utilization of U-WIN	No. of vaccinators using U-WIN for vaccination Numerator : Total no. vaccinators conducting immunization session using U- WIN Denominator: Total no. registered vaccinators on U-WIN		Benchmark > 90 %	Benchmark > 90 %	U-WIN
Nutrition							
36		Early Initiation of Breastfeeding	Percentage of newborn breastfeed within one-hour birth against total live birth. Numerator: Number of newborn breastfeed within one hour of birth. Denominator: Total live births registered in that period.	Percentage	97	97	HMIS

J. 2.2.6
15/8/2024

SI No.	Indicator Type	Indicator Statement	Indicator	Unit	Target 2024-25	Target 2025-26	Source of data
37	Output	Bed Occupancy Rate at Nutrition Rehabilitation Centre (NRC)	Bed Occupancy Rate at Nutrition Rehabilitation Centres (NRCs) Numerator- Total inpatient day of care from 1 st April 2022 to 31 st March 2023/1 st April 2023 to 31 st March 2024 Denominator- Total available bed days during the same reporting period	Percentage	80	80	State reports
38		Successful Discharge Rate at Nutrition Rehabilitation Centre (NRC)	Successful Discharge Rate at Nutrition Rehabilitation Centres (NRCs) Numerator- Total number of under- five children discharged with satisfactory weight gain for 3 consecutive days (>5gm/kg/day) from 1 st April 2022 to 31 st March 2023/1 st April 2023 to 31 st March 2024 Denominator- Total No. of under-five children exited from the NRC during the same reporting period	Percentage	90	90	State reports
39	Output	IFA coverage	Percentage of pregnant women given 180 IFA tablets as against pregnant women registered for ANC Numerator: Number of pregnant women given IFA tablets. Denominator: Number of pregnant women registered for ANC in that period.	Percentage	95%	95%	HMIS report
40		Anaemia Muktbharat	Percentage of children 6-59 months given 8-10 doses of IFA syrup every month Numerator: Total number of children 6-59 months given 8-10 doses of IFA syrup in the reporting month Denominator: Number of children 6-59 months covered under the programme (Target Beneficiaries)	Percentage	75	77	HMIS report
41		Anaemia Muktbharat	Percentage of children 5-9years given 4-5 IFA tablets every month Numerator: Total number of children 5-9 years given 4-5 IFA tablets in the reporting month Denominator: Number of children 5- 9 years covered under the programme (Target Beneficiaries)	Percentage	85	85	HMIS report
Comprehensive Abortion Care (CAC)							
42	Output	CAC services	Public Health Facilities equipped with Drugs (MMA Combi pack/ Mifepristone & Misoprostol), Equipment (MVA/EVA) and Trained Provider (MTP Trained MO/OBGYN) for providing CAC services against the total number of Public Health Facilities as per RoP targets Numerator: Total no. of Public Health Facilities that are equipped with Drugs (MMA Combi pack/ Mifepristone & Misoprostol), Equipment (MVA/EVA) and Trained Provider (MTP Trained MO/OBGYN)) Denominator: Total number of Public Health Facilities as per RoP targets	Percentage	1. 100% of CHCs and above level of public Health Facilities to be equipped 2. 390 Facilities (MCs:5; DH including women & Children Hospital/MC H :32; SDHs:33; CHCs (FRUs) & Other Sub District Level Hospitals: 34; 24 x 7 PHCs, Non FRU CHCs:260 ; Other PHCs:26)	1. 100% of CHCs and above level of public Health Facilities to be equipped 2. 425 Facilities (MCs:5; DH including women & Children Hospital/MC H :32; SDHs:33; CHCs (FRUs) & Other Sub District Level Hospitals: 34; 24 x 7 PHCs, Non FRU CHCs:270 ; Other PHCs:51)	CAC Annual & Quarterly Report
43	Output	MO training	Medical Officers trained in CAC against the RoP approval Numerator: Total no. of Medical Officers (MBBS) trained Denominator: Target of Medical Officers (MBBS) to be trained as per RoP	Number	150 MBBS Doctors	150 MBBS Doctors	CAC Annual & Quarterly Report

22/3/2024
15/3/2024

SI No.	Indicator Type	Indicator Statement	Indicator	Unit	Target 2024-25	Target 2025-26	Source of data
			Family Planning (FP)				
44	Output	PPIUCD acceptance	Percentage of PPIUCD acceptance among Institutional deliveries Numerator: Number of PPIUCDs inserted in public facilities Denominator: Number of institutional deliveries in public facilities	Percentage	26.0%	28.0%	HMIS
45	Output	Injectable MPA users	Percentage of Injectable MPA users among Eligible Couples Numerator: Total number of Injectable MPA doses/4 Denominator: Number of Eligible Couples	Percentage	0.40%	0.50%	HMIS/ RCH register
46	Output	Operationalization of FPLMIS	% of Facilities indenting and issuing the stock in FPLMIS out of total facilities (including Sub Centres) Numerator: Number of Facilities indenting and issuing the stock in FPLMIS (including Sub Centres) Denominator: Total Number of Facilities registered in FPLMIS (including Sub Centres) Remark: This key deliverable <i>has been revised to include Sub Centres</i>	Percentage	95.0%	95.0%	FPLMIS
47		% Increase in Male Sterilization performance from 2022-23	Numerator: No. of male sterilizations in current year (-) Denominator: No. of male sterilizations in 2022-23 Remark: The baseline year for this Key deliverable has been revised from 2019- 20 to 2022-23	Percentage	50%	100%	HMIS
			Existing additional Key ROP deliverables for selected States/UT's				
48		Doubling Family Planning Indemnity Scheme Compensation (SC Directives)	Doubling of Compensation under FPIS as per the Honourable Supreme Court Directives. Source: Annual FPIS report Remark: This deliverable is applicable for only for few states which have not yet completed the doubling of compensation	Yes/No	NA	NA	Annual FPIS report
49		Number of Nayi Pahal Kits (NPK) distributed per ASHA	Numerator: No. of NPKs distributed Denominator: No. of ASHAs Source: MPV Quarterly Report Remark: This deliverable is applicable only to 13 MPV States and few other states.	Number	5 Kit/ASHA	5 Kit/ASHA	MPV Quarterly Report
50		Number of Sass Bahu Sammelan Conducted	No. of SBS Conducted Source: MPV Quarterly Report Remark: This deliverable is applicable only to 13 MPV States and few other states.	Number	10800	10800	MPV Quarterly Report
			Adolescent Health/ Rashtriya Kishor Swasthya Karyakram (RKSK)				
51	Output	Client load at AFHC	Average monthly Client load at AFHC/month in PE Districts at DH/SDH /CHC level to increase by 25% in 2024-25 and 50% in 2025-26 from the baseline data of 2023-24 Numerator: Total Clients registered at AFHC. Denominator: Number of AFHCs divided by no. of months(per AFHC per month)	Nos	100	120	(HMIS/ Quarterly AFHC Report)
52	Output	WIFS coverage	Percentage coverage of in- school beneficiaries under WIFS Programme every month. Numerator: Total no in School beneficiaries covered Denominator: Targeted beneficiaries (In School)	Percentage	85%	90%	HMIS
53	Output	WIFS coverage	Percentage coverage of out-of-school (girls) under WIFS Programme every month. Numerator: Total no out of School beneficiaries covered Denominator: Targeted beneficiaries (out of School)	Percentage	60%	65%	HMIS
54	Output	Selection of Peer Educator	Percentage of Peer Educator selected against the target Numerator: Total no PEs selected Denominator: Total No. of PEs to be selected	Percentage	100%	100%	State PE Reports
55		Training of Peer Educator	Percentage of Peer Educator trained against the Peer Educator selected. Numerator: Total no PEs Trained Denominator: Total No. of PEs selected	Percentage	100%	100%	State PE Reports

J. 22/6/24
15/8/2024

SI No.	Indicator Type	Indicator Statement	Indicator	Unit	Target 2024-25	Target 2025-26	Source of data
56	Output	Menstrual Hygiene Scheme coverage	Percentage coverage of Adolescent Girls against the target under Menstrual Hygiene Scheme Numerator- Total no, of adolescent girls receiving sanitary napkins under MHS Denominator- Total No. of adolescent girls to be covered	Percentage	80%	85%	HMIS
57	Output	Ayushman Bharat School Health & Wellness Programme implementation	Percentage of the selected Districts implementing Ayushman Bharat School Health & Wellness Programme against the RoP approval. Numerator- Total no districts implementing ABSHWP Denominator- Total No. of Districts selected for ABSHWP	Percentage	100%	100%	SHWP Report
58	Output	Ayushman Bharat School Health & Wellness Programme implementation	Percentage of Health & Wellness Ambassadors trained to transact weekly activities in schools in the select districts Numerator- Total no of Health & Wellness Ambassadors (HWAs) trained Denominator- Total no of HWAs to be trained	Percentage	100%	100%	SHWP Report
Pre-Conception & Pre-Natal Diagnostic Techniques (PCPNDT)							
59	Output	Total Number of meetings conducted by district advisory committees (DAC) in the state/ UT	As mandated by the PC&PNDT Act law the DAC has to meet minimum 6 times a year Numerator- Total No. of meetings actually conducted by all districts in the state Denominator- No of district *6	Percentage	100%	100%	State Report
National Iodine Deficiency Disorders Control Programme (NIDDCP)							
60	Output	Monitoring of salt& urine in the State/UT	Percentage of salt samples tested using Salt Testing Kits (Qualitative testing) by ASHA in identified District. Numerator: Total Number of sample tested by ASHA. Denominator: Number of ASHA *50 samples*12 months.	Percentage	100%	100%	State Report
61			Percentage of salt samples tested (Quantitative) in Lab (Volumetric method) for estimation of iodine content. Numerator: Number of salt samples tested (Quantitative) in Lab (Volumetric method). Denominator: Number of District *25 samples*12 months.	Percentage	10%	20%	State Report
62		Monitoring of salt & urine in the State/UT	Percentage of urine samples tested for Urinary iodine estimation. Numerator: Number of urine samples tested for Urinary iodine estimation. Denominator: Number of District *25 samples*12 months.	Percentage	10%	20%	State Report
Reproductive and Child Health (RCH) Portal							
63	Output	Implementation of RCH application - Registration Coverage of "Pregnant Women and Child (0-1" Year)	Percentage of Registration Coverage of Pregnant Women and Child on pro- rata basis "Numerator: Total No. of Registered PW and Child" on RCH Portal Denominator: Estimated PW and Child on pro-rata basis.	Percentage	100% Registration coverage of Pregnant Women and Children on pro- rata basis	100% Registration coverage of Pregnant Women and Children on pro-rata basis	RCH Portal
64	Output	Implementation of RCH application - Service Delivery Coverage of PW	Percentage of Service Delivery Coverage of entitled Pregnant Women for ANC services. Numerator: Total No. of PW received All ANC services (ANC1 + ANC2 + ANC3 + ANC4 + TT1 / TT2 + 180 IFA tablet) Denominator: Total PW expected for Service based on reporting period	Percentage	100%	100%	RCH Portal
65	Output	Implementation of RCH application Service Delivery Coverage of Child	Percentage of Service Delivery Coverage of entitled Child [0-1Year] for Immunization services. Numerator: Total No. of Child received All Immunization services (as per National Immunization Schedule) Denominator: Total child expected for Service based on reporting period	Percentage			RCH Portal

D. B. Singh
15/3/2024


SI No.	Indicator Type	Indicator Statement	Indicator	Unit	Target 2024-25	Target 2025-26	Source of data
66	Output	Implementation of RCH application - Total Deliveries Reported	Percentage of total Delivery reported of Pregnant Women. Numerator: Total No. of Delivery reported Denominator: Total PW expected for Delivery based on reporting period	Percentage	100% Delivery reported	100% Delivery reported	RCH Portal
67	Output	Implementation of ANMOL application	Health provider (ANM) using ANMOL application "for entering Data" Numerator: Total No. of Users(ANM) doing data entry. Denominator: Total no. active" users (ANMs) registered in RCH Portal.	Percentage	90% Health Provider (ANM) are doing data entry on ANMOL	90% Health Provider (ANM) are doing data entry on ANMOL	RCH Portal
2. NDCP Flexi Pool (National Disease Control Programme)							
Integrated Disease Surveillance Programme (IDSP)							
68	Output	Weekly Reporting – S form	% of Reporting Units Reported in S form	Percentage	100	100	IDSP IHIP
69	Output	Weekly Reporting – P form	% of Reporting Units Reported in P form	Percentage	100	100	IDSP IHIP
70	Output	Weekly Reporting – L form	% of Reporting Units Reported in L form	Percentage	100	100	IDSP IHIP
71	Output	Weekly Reporting – Lab Access of Outbreaks	Lab Access of Outbreaks reported under IDSP excluding Chickenpox, Food Poisoning, Mushroom Poisoning	Percentage	100	100	IDSP IHIP
National Tuberculosis Elimination Programme (NTEP)							
72.	Output	Presumptive TB Examination	Presumptive TB examination / lakh population	Nos.	>3000	>3000	
73	Output	Expansion of rapid molecular diagnostics for TB	% Of TB patients tested for Rifampicin resistance	Nos.	70%	70%	State Report
74	Output	State TB Score	% Improvement in Annual TB Score Numerator: (State Annual TB Score in Current Yr- State Annual TB Score in last yr) Denominator: State Annual TB Score in last yr	Percentage	90	90	NIKSHAY Portal
75	Output	Nikshay Poshan Yojana	% of eligible patients receiving all benefit of DBT Numerator: No. of eligible patients receiving all benefit of DBT Denominator: No. of eligible patients	Percentage	100%	100%	NIKSHAY Portal
76	Output	Districts with TB free Status	No. of districts to achieve TB free Status # Bronze, # Silver, # Gold, #TB Free district/City	Nos.	8 district	10 district	State Report
77	Output	% Of Gram Panchayat/wards with TB free Status	% Of Gram Panchayat/ward to achieve TB free Status # Bronze, # Silver, # Gold, #TB Free	Percentage	20%	30%	
78	Output	% Of patients adopted by Ni-Kshay Mitra	% Of consented TB patients adopted by Ni-Kshay Mitra	Percentage	100%	100%	
79							
National Rabies Control Program (NRCPP)							
80	Output	Availability of Rabies Vaccine and Rabies Immunoglobulins	ARV available at the Health Facilities as per Essential Medical List Numerator- Total No. of Health Facility till PHC level having stocks of ARVSource- DVDMS Portal/State Monthly report Denominator- Total No. of Health Facilities till PHC level (Source- Rural Health Statistic- MoHFW)	Percentage	Availability of Stock as per EML at 85% health Facilities till CHC Level	Availability of Stock as per EML at 90% health Facilities till CHC Level	DVDMS Portal/State Monthly report Rural Health Statistic- MoHFW)
81	Output		Rabies Immunoglobulins available at the Health Facilities as per Essential Medical List Numerator- Total No. of Health Facility till CHC level having stocks of ARS Denominator- Total No. of Health Facilities till CHC level (Source- Rural Health Statistic- MoHFW)	Percentage	Availability of Stock as per EML at 75% health Facilities till CHC Level	Availability of Stock as per EML at 80% health Facilities till CHC Level	DVDMS Portal/State Monthly report Rural Health Statistic- MoHFW)

Handwritten signature and date:
15/8/2024

SI No.	Indicator Type	Indicator Statement	Indicator	Unit	Target 2024-25	Target 2025-26	Source of data
			National Viral Hepatitis Control Programme (NVHCP)				
82	Output	Management of Hepatitis C -under the program	Percentage of Hepatitis C Patients benefited i.e number who received treatment against target.	Percentage	90%(256)	90%(256)	NVHCP MIS Portal
83	Output	Management of Hepatitis B -under the program	Percentage of Hepatitis B Patients benefited i.e number who received treatment against target	Percentage	90%(458)	90%(476)	NVHCP MISPortal
84	Output	Pregnant women screened for hepatitis B	Percentage of pregnant women screened for hepatitis B (HBsAg) against the target (Institutional Deliveries)	Percentage	100%(665678)	100%(665678)	RCH Portal
85	Output	Administration of HBIG to newborns of HBsAg positive pregnant women	Percentage of new borns administered HBIG among new borns delivered to HBsAg positive pregnant women at health care facility	Percentage	100%(750)	100%(850)	RCH Portal
			National Leprosy Elimination programme (NLEP)				
86	Output	Percentage of Grade II Disability (G2D) among new cases	No of Districts with Grade II Disability (G2D) percentage less than 2% among new cases	Nos	20	21	State Report
87	Output	Certification of Districts as Leprosy Free	No of Districts certified as Leprosy Free	Number	3	4	State Report
88	Output	Clearance of backlog of Reconstructive Surgeries (RCS)	Number of Reconstructive Surgeries (RCS) conducted during the F.Y./ Number of Patients Eligible for RCS during the F.Y.*100	Numbers	75	75	State Report
89		No of districts with Zero incidence of leprosy case in F.Y.	No of districts with zero new cases of leprosy in the current F.Y.		0	0	
			National Vector Borne Disease Control programme (NVBDCP)				
90	Output	Malaria Reduction in API at District level	No. of districts with API <1	Numbers	To sustain in 25 Districts	To sustain in 25 Districts	MES report, NVBDCP
91.	Output		Annual blood Examination Rate (ABER)	Percentage	To sustain ABER>15%	To sustain ABER>15%	MES report, NVBDCP
92.	Output		%IRS population coverage in each round	I Round	>85%	>85%	IRS report, NVBDCP
93.	Output			II Round	>85%	>85%	IRS report, NVBDCP
94.	Output		No. of Districts Certified as MalariaFree	Number	3	3	State & District, NVBDCP Data Base
95.	Output	Lymphatic Filariasis	The proportion of districts/IUs with coverage>65%for DA	Percentage	55 IUs (100% of MDA-DA Implementing unit)	48 IUs (100% of MDA-DA Implementing unit)	13 Table MDA report and WHO Post MDA report
96.	Output		and 85%forIDA of the total population (admin coverage/independent assessment)		197 IUs (100% of MDA-DA Implementing unit)	101 IUs (100% of MDA-DA Implementing unit)	13 Table MDA report and WHO Post MDA report
97.	Output		Morbidity management and disease prevention (MMDP) services for hydrocele and Lymphedema cases	Number	100% MMDP services and kit distribution: 67117	100% MMDP services and kit distribution: 67117	13 Table MDA report/Monthly MMDP report
98.	Output		Cumulative number of endemic districts which achieved mf rate<1% verified byTAS1	Number	11	11	As per TAS plan
99.	Output		Cumulative number of districts to achieve Disease Free Status- LF as per TAS 3 Clearance	Number	9	9	Post TAS report
100.	Output	Dengue& Chikungunya	Dengue Case Fatality Rate at State level	Percentage	CFR <1%	CFR <1%	

[Handwritten signature]
15/3/2024

SI No.	Indicator Type	Indicator Statement	Indicator	Unit	Target 2024-25	Target 2025-26	Source of data
101.	Output	Kala-azar	Number of blocks achieved Kala azar elimination i.e.<1 case per 10000population at block level	Number	NA	NA	
102.			Number of blocks sustained Kala-azar elimination	Number	NA	NA	
103.			%IRS population coverage in each round	Percentage	NA	NA	
104.			%Complete treatment of KA Cases and HIV/VL	Percentage	NA	NA	
105.			%Complete treatment of PKDL Cases	Percentage	NA	NA	
			National Tobacco Control Programme (NTCP)				
106	Output	Increase in availability of Tobacco Cessation Services available	No. of districts with Tobacco Cessation Centers	Number	30	30	MIS / NTCP portal
107	Outcome	Improved access for Tobacco Cessation Services	No. of People availed tobacco cessation services in2022-24	Number	65,000	70,000	MIS / NTCP portal
			National Mental Health Programme (NMHP)				
108	Output	Improved coverage of mental health services	Percentage of districts covered District Mental Health Units operationalized.	Percentage	100	100	State Report
109	Output	Improved coverage of mental health services	Percentage increase Number of persons catered through District Mental Health Units	Number/ Percentage	30% increase of previous year 2023 24	35 % increase of 2023- 24	State Report
			National Programme for Health Care of Elderly (NPHCE)				
110	Output	Provision of primary and secondary Geriatric healthcare services at District Hospitaland below	Numerator: No. of DH with Geriatric Unit (at least10beds) Denominator : No. of total DH in the state	Number	32/32	32/32	NPHCE QPR
111	Output	Provision of primary and secondary Geriatric healthcare services at District Hospital and below	Numerator: No. of DH with physiotherapy unit for elderly Denominator : No. of total DH in the state	Number	32/32	32/32	NPHCE QPR
112	Output	Provision of primary and Secondary Generic Health Care Services at District Hospital andBelow	Numerator: No. of CHCs with physiotherapy unit Denominator : No. of total CHC in the state	Number	278 (67%)	414 (100%)	NPHCE report
			National Programme for Non-Communicable Diseases (NP-NCD)				
113	Input	population (30+) registered for NCD Services	% of population (30+) registered in the National NCD portal	Percentage	1,72,29,420	1,73,37,090	National NCD Portal
114	Process	population screened for NCD	% of population screened for Hypertension	Percentage	1,72,29,420	1,73,37,090	National NCD Portal
115	Process	population screened for NCD	% of population screened for Diabetes	Percentage	1,72,29,420	1,73,37,090	National NCD Portal
116	Output	Patient put on treatment	% of people on standard of care for Hypertension against target population	Percentage	16,35,152	17,98,667	National NCD Portal
117	Output	Patient put on treatment	% of people on standard of care for Diabetes against target population	Percentage	10,56,035	11,61,639	National NCD Portal
			National Programme for Control of Blindness and Vision Impairment (NPCB&VI)				
118	Output	Eye care services under NPCB and VI provided at District level and below	Percentage achievement of Cataract operations against targets	Percentage Number	465400	209400	District Reports




SI No.	Indicator Type	Indicator Statement	Indicator	Unit	Target 2024-25	Target 2025-26	Source of data
119	Output	Eye care services under NPCB and VI provided at primary, secondary at District level	Percentage achievement of Collection of donated eyes for corneal Transplantation against targets	Percentage Number	 2000	 2200	District Reports
120	Output	Eye care services under NPCB and VI provided at District level and below District level	No. of Free Spectacles to school children suffering from Refractive errors	Number	56000	60000	District Reports
121	Outcome	Cataract backlog Free Certification	No. of Districts Certified as Cataract backlog Free	Number	—	—	State Report
			Pradhan Mantri National Dialysis Program (PMNDP)				
122	Output	Dialysis Facility in the District	No. of districts with dialysis facility under PMNDP Calculated as total number of districts having dialysis centres divided by the total number of districts in the state.	Number	30	30	State Report
123	Output	Number of sessions held in the month	Estimated number of dialysis sessions (monthly) Calculated as 10% increase over the previous year dialysis sessions	Number	0.2	0.21	State Report
124	Output	Peritoneal dialysis services under PMNDP	Estimated number of patients planned for peritoneal dialysis services	Number	100	150	
			National Programme for Prevention and Control of Fluorosis (NPPCF)				
125	Outcome	Improvement in sample testing in fluoride affected districts	Percentage of water samples tested for Fluoride level against number of samples as per norms.	Percentage	40	100	NPPCD QPR
126	Outcome	Medical management of diagnosed fluorosis cases including supplementation, surgery, and rehabilitation.	Percentage of patients provided medical management to diagnosed fluorosis cases out of the total diagnosed cases.	Percentage	30	100	NPPCD QPR
			National Programme for Prevention & Control of Deafness (NPPCD)				
127	Output	Hearing Aid	Number of people with hearing problems rehabilitated.	Number	10% Increase	10% Increase	NPPCD QPR
128	Output	Audiometry Facilities	Number of people screened for deafness/hearing impairment.	Number	30	30	NPPCD QPR
			National Programme for Palliative Care (NPPC)				
129	Output	Palliative care services under NPPC programme	Total no. of District Hospitals providing palliative care services	Number	32	32	MPR
			National Oral Health Programme (NOHP)				
130	Output	Strengthening Oral Health Services	Percentage of PHFs providing dental care services upto CHC level against total PHFs upto CHC level (DH/ SDH/CHC)	Number	100%	100%	HMIS (Dental OPD)/MPR
			National Programme for Climate Change and Human Health (NPCCHH)				
131	Output	Orientation/ Training/Capacity Building of healthcare staff	% of Medical officers in district trained on diagnosis and management of HRI and ARI surveillance in context of air pollution	Percentage	80	100	State report
132	Output	Heat Related Illness	% of DHs and SDH with operational min 5 bedded HeatStroke Room (from 1st March – 31st July)	Percentage	25	50	State report
133	Output	Acute Respiratory Illness (ARI) in context of Air Pollution	% of Sentinel Surveillance Hospitals reporting daily ARI cases on IHIP portal	Percentage	75	100	State report
			Health System Strengthening (HSS)- Rural and Urban				

[Handwritten signature]
15/8/2024

SI No.	Indicator Type	Indicator Statement	Indicator	Unit	Target 2024-25	Target 2025-26	Source of data
134	Output	Improving access to healthcare in urban India	Number of operational urban health facilities (UPHCs and UCHCs) increased. (a) UCHC% = Numerator: No. Of UCHC operationalized Denominator: No. of UCHC approved	Percentage	a) UCHC – 7	a) UCHC – 7	MIS-QPR/ Approved State RoPs
			(b) UPHC % = Numerator: No. of UPHC operationalized Denominator: No. of UPHC approved		b) UPHC- 116	b) UPHC- 116	
135	Output	Improving access to healthcare in urban India	No. of UPHCs converted to Ayushman Arogya Mandir Numerator: No. of UPHC converted to AAPs Denominator: Total No. of UPHCs approved	Percentage	116 Nos. (100%)	116 Nos. (100%)	AAP Portal/ Approved State RoPs
136	Output	Improving access to healthcare in urban India	% of UCHC and UPHC-AAPs offering specialist service Numerator: No. of UCHC and UPHC-AAM offering specialist services Denominator: No. of UCHC and UPHC-AAM approved	Percentage	123 Nos. (100%)	123 Nos. (100%)	AAP Portal/ Approved State RoPs
137	Output	Improving access to healthcare in urban India	Annual utilization of urban health facilities (UPHC-AAM) increased with at least 50% visits made by women to be sustained a) Urban Health Facilities Footfall: Numerator: No of UPHC- AAM reporting at least average footfall (60 footfalls per 1000 population) Denominator: No of operational UPHC-AAM b) % female footfall: Numerator: Female footfall in current year Denominator: Total footfall recorded in current year	Percentage	a-50 UPHCs b- 50%	a-55 UPHCs b- 50%	AAP Portal
138 A	Output	Improving access to healthcare in urban India	%No of Individuals screened for NCD at UPHC-AAM a) For Hypertension Numerator: Individuals screened for NCD- Hypertension Denominator: Total 30 years and above, Urban population as on 1 st April (Beginning of FY) (b) For Diabetes: Numerator: No. of individual screened for Diabetes Denominator: Total 30 years and above urban population as on 1st April (Beginning of FY)	Percentage	50% 50%	60% 60%	AAM Portal
138 b			% of individual screened for NCD at UPHC-AAM (a) For Oral Cancer: Numerator: No. of individual screened for Oral Cancer Denominator: Total 30 years and above urban population as on 1st April (Beginning of FY) (b) For Breast Cancer: Numerator: No. of individual screened for Breast Cancer Denominator: Total 30 years and above urban women population as on 1st April (Beginning of FY) (C) For Cervical Cancer: Numerator: No. of individual screened for Cervical Cancer Denominator: Total 30 years and above urban women population as on 1st April (Beginning of FY)	Percentage	a-30% b-30% c-30%	a-40% b-40% c-35%	AB-AAM Portal
139	Output	Providing quality healthcare	% Urban pregnant women accessing 4 or more antenatal care at UPHC- AAM and UCHC- AAM and UCHC Numerator: Total urban PW accessing 4 or more ANC's Denominator: Total urban PW registered	Percentage	86%	86%	HMIS
140	Output	Providing quality healthcare services in Urban India	Percentage of Urban Health and Nutrition Day (UHND) held/organized Numerator: Number of monthly UHND organized Denominator: Number of monthly UHND approved	Percentage	92%	95%	MIS / HMIS portal/Approved State RoPs

[Handwritten signature]
15/8/2024

SI No.	Indicator Type	Indicator Statement	Indicator	Unit	Target 2024-25	Target 2025-26	Source of data
141	Output	Providing quality healthcare services in Urban India	Number of patients treated for Diabetes and Hypertension at UPHC-AAM % of diagnosed patients put on treatment for Diabetes: Numerator: Number of patients put on treatment for Diabetes Denominator: Number of patients diagnosed for Diabetes % of diagnosed patients put on treatment for Hypertension: Numerator: Number of patients put on treatment for Hypertension Denominator: Number of patients diagnosed for Hypertension	Number	a-98% b-98%	a-98% b-98%	AAM Portal
			DVDMS				
142	Output	Implementation of DVDMS in AAM SHC	% of Health Facilities up to AAM SHC implementing the DVDMS	Percentage	100%	100%	State Report
			Quality Assurance (QA)				
143	Output	NQAS certified public health facilities (National + State)	Cumulative Number of NQAS certified public health facilities	Number	(a) DH: 22 (70%) (b) SDH: 16 (50%) (c) CHC: 192 (50%) (d) PHC: 644 (50%) (e) UPHC: 45 (50%) (f) AAM SC: 1256 (40%)	(a) DH: 24 (75%) (b) SDH: 20 (60%) (c) CHC: 230 (60%) (d) PHC: 773 (60%) (e) UPHC: 53 (60%) (f) AAM SC: 1884 (60%)	NHSRC Quality Certification Unit
144	Output	Public health facilities with Kayakalp score greater than 70%	Number of public health facilities with Kayakalp score more than 70% (on external assessment)	Number	2653	2919	NHSRC Quality Certification Unit
145	Output	NQAS Certified public health facilities (National + State) in Aspirational Block	Percentage of NQAS Certified Facilities (%) in Aspirational Block	Percentage	45%	65%	State Report
			Free Diagnostic Service Initiative				
146	Output	Free Diagnostic s Services	Number of diagnostic test available at DH/SDH/CHC/PHC as per NEDL 2019 Calculated as average of total number of diagnostics tests available at each level of health facility divided by the minimum number of diagnostics tests specified in FDSI (14/63/97/111/134) guidelines Numerator: Number of Healthcare facility undertaking full menu of essential diagnostic tests prescribed in the FDSI guidelines Denominator: Total number of Primary Healthcare Facilities available in the State (Upto DH level)	Percentage	50%	60%	HMIS/ State Reports/ Dashboards/ Assessment report
			Blood Services & Disorders				
147	Output	Number of District Hospitals having Blood Banks	Percentage(%) of District Hospitals having functional Blood Bank	Percentage	100%	100%	E -Raktkosh, Blood Cell
148	Output	Voluntary blood donation	Voluntary blood donation against the blood collection units targeted for replacement/ donation	Percentage	100%	100%	E -Raktkosh, Blood Cell
149	Output	Blood component separator	Percentage of blood banks having blood component separator	Percentage	37% (21 nos)	56% (32 nos)	Blood Cell
150	Output	No of ICHH centres in the state at high prevalence districts	Number of integrated centres for hemoglobinopathies & haemophilia in the district against no. of identified districts with high prevalence of hemoglobinopathies & haemophilia	Number	30	30	Blood Cell
151	Output	Sickle Cell Disease	Percentage of population screened for sickle cell disease against annual target	Percentage	100% (22,63,737)	100% (22,38,594)	Sickle Cell Portal
152	Output	Sickle Cell Disease	Percentage of people registered on Sickle portal with ABHA ID	Percentage	20%	30%	Sickle Cell Portal




SI No.	Indicator Type	Indicator Statement	Indicator	Unit	Target 2024-25	Target 2025-26	Source of data
153	Output	Sickle Cell Disease	Distribution of Sickle cell Status card	Number	100% (22,63,737)	100% (22,38,594)	Sickle Cell Portal
			Comprehensive Primary Healthcare (CPHC)				
154	Output	Number of functional Ayushman Arogya Mandir	Numerator: Total functional AAM in the state/ UT Denominator: Total primary healthcare facilities in State/UT as per the latest RHS	Percentage	100%	100%	AAM Portal
155	Output	AAM providing expanded service packages	Numerator: No. of AAM providing all 12 expanded range of services. Denominator: Total functional AAM in the state/ UT	Percentage	100%	100%	AAM Portal
156	Output	Footfall at AAM (Receiving services for Preventive, promotive, curative, rehabilitative and palliative care)	Numerator: No. of AAM reporting at least average footfall as per (norm of 60 footfalls per 1000 population): - Rural: SHC-AAM @ 300/month; PHC-AAM @ 1800/month - Urban: U-AAM @ 1200/month; UPHC-AAM @ 3000/month - Tribal: SHC-AAM @ 180/month; PHC-AAM @ 1200/month Denominator: Number of operational AAM in rural areas (SHC- AAM+PHC-AAM)	Percentage	95%	100%	AAM Portal
157	Output	Medicine at AAM	% of AAM where at least 80% of expanded range of medicines as per Essential list (Medicines: SHC-AAM- 105; PHC-AAM-171) against number of functional AAM.	Percentage	100%	100%	AAM Portal AS per UT essential Drug List for AAM- SC- 23 For AAM-PHC-71
158	Output	Diagnostic s at AAM	Percentage of AAM out of total functional AAM in State/UT with availability of diagnostics as per Essential list (Diagnostics: SHC-AAM-14; PHC-AAM-63) against number of functional AAM.	Percentage	100%	100%	AAM Portal
159	Output	Adoption of SASHAKT & Training of AAM primary health care teams on expanded service packages	Numerator: No of ABHA verified primary health care team members (ASHA, MPW, CHO, SN and MO) registered in SASHAKT portal Denominator: Total number of in position primary healthcare team members (ASHA, MPW, CHO, SN and MO) in State/UT	Percentage	50%	85%	SASHAKT portal
160	Output	NCD Screening	a) % of Individuals screened for NCD at AAM - Hypertension and Diabetes Numerator: Individuals screened for NCD- Hypertension and Diabetes Denominator: 30+ population of State/UT	Percentage	HTN-DM-	HTN-DM-	National NCD portal
161	Output		b) % of Individuals screened for NCD at AAM - Oral cancer, Breast Cancer and Cervical Cancer Numerator: Individuals screened for NCD- cancers Denominator: 30+ population of State/UT	Percentage	OC-BC-CC-	OC-BC-CC-	National NCD portal
162	Output	Wellness sessions at AAM	Numerator: Number of wellness sessions conducting a minimum of 10 wellness sessions per month Denominator: Total functional AAM in the state)	Percentage	100	100	AAM Portal
163	Output	Tele- consultations started at AAM	Numerator: Number of AAM conducting a minimum of 25 teleconsultations per month Denominator: Total functional AAM in the state)	Percentage	65	70	eSanjeevani portal
164	Output	JAS functioning	Numerator: Number of JAS constituted at AAM conducted at least 10 meetings in a year Denominator: Total no of JAS constituted AAM	Percentage	80	90	AAM Portal
165	Output	Functional AAM awarded Kayakalp Awards	Numerator: Number of AAM scoring more than 70% in Kayakalp peer assessment Denominator: Total number of functional AAM	Percentage	50%	70%	Kayakalp report
166	Output	Functioning of VHSNC(in Rural areas)	Numerator: Number of VHSNCs that conducted at least 10 meetings in the year (against the norm of minimum one meeting every month) Denominator: Total VHSNCs formed	Percentage	99	99	AAM Portal

[Handwritten Signature]
15/8/2024

SI No.	Indicator Type	Indicator Statement	Indicator	Unit	Target 2024-25	Target 2025-26	Source of data
167	Output	AAM primary healthcare team's incentives	a) Numerator: Number of AAM whose primary healthcare teams have received timely incentives (Performance Linked Payment and Team Based Incentives) minimum 10 times a year Denominator: Total number of functional AAM	Output	100	100	AAM Portal
			AYUSH				
168	Output	Co- location of AYUSH facilities	Number of Public Health Facilities with Co-located AYUSH OPD Services	Number	1485	1485	State Report
			Human Resource for Health				

D. D. S.
15/8/2024

SI No.	Indicator Type	Indicator Statement	Indicator	Unit	Target 2024-25	Target 2025-26	Source of data
169	Output	NHM HR in place	% of HRH in Position out of total posts approved under NHM*	Percentage	90%	92%	NHSRC HRH Division
170	Output	HRH availability as per IPHS	% of HRH available as per IPHS (HR in Place/IPHS requirement x 100) for six key staff categories*	Percentage			NHSRC HRH Division
			o MPW (Male+Female)		72%	78%	NHSRC HRH Division
			o Staff Nurses		40%	50%	NHSRC HRH Division
			o Lab technicians** (**Reduction in gap% applicable only for those levels of facilities where lab services including HR for lab have been outsourced)		45%	50%	NHSRC HRH Division
			o Pharmacists		88%	90%	NHSRC HRH Division
			o Medical Officer-MBBS		75%	80%	NHSRC HRH Division
			o Clinical specialists		76%	80%	NHSRC HRH Division
			Biomedical equipment Management & Maintenance Program (BMMP)				
171	Output	Equipment CAMC/ AMC	% of Equipment Covered under Comprehensive Maintenance Contract/ Annual Maintenance Contract/ BMMP Calculated as total number of equipment covered under CMC/AMC divided by total number of equipment available at the facility (Average of all Facilities in percentage)	Percentage	77% under BEMP 10% under Warranty 1% under progress to include under BEMP 1% Not In BEMP scope 3% for Condemnation Total target Asset:63866	77% under BEMP 10% under Warranty 1% under progress to include under BEMP 1% Not In BEMP scope 3% for Condemnation Total target Asset:63866	BMMP Dashboard/ State Equipment Inventory Software (e- upkaran)
172	Output	Equipment Upkeep time	% upkeep time of of equipment uptime Calculated as average of upkeep time of all equipment at each level of facility against the specified uptime in BMMP (DH- 95%/CHC-90%/PHC-80%)	Percentage	A.DHH-97% B.CHCs & SDHs-95% C.PHCs-90%	A.DHH-97% B.CHCs & SDHs-95% C.PHCs-90%	BMMP Dashboard/ State Equipment Inventory Software (e- upkaran)
173	Output	AERB Compliance	% of Public Health Facility certified as per AERB compliance Calculated as average number of health facilities (having X- Ray related equipment) registered on eLORA portal for AERB license divided by the total number of health facilities having X-Ray related equipment.	Percentage	40%	100%	AERB Compliance certification dashboard
			Health Management Information System (HMIS)				
174	Output	HMIS Reporting	Ensuring timely reporting of data by the State Data Manager/M&E/HMIS personnel by 20th of following month. Numerator: No. of health facilities reported data by 20th of following month. Denominator: Total no. of health facilities.	Percentage	99	99	HMIS IHIP Portal
			Public Health Infrastructure				


15/8/2024

SI No.	Indicator Type	Indicator Statement	Indicator	Unit	Target 2024-25	Target 2025-26	Source of data
175	Output	Infrastructure (Rural and Urban health care facilities- a. DHH, b. SDH, c. CHCs, d. UCHCs, e. UPHCs, f. PHCs, g. Sub Health Centers, h. Others)	Number of new constructions completed and handed over against the projects sanctioned.	Number	(a) CHCs-20 (b) PHCs- 114 (C) Sub Health Centers- 430 (d) Others- 30 Total = 594	(a) CHCs-30 (b) PHCs- 170 (C) Sub Health Centers- 414 (d) Others-8 Total = 622	State Report
176	Output	IPHS compliance	% Of health care facilities achieved IPHS compliance.	Percentage	10	25	State Report
177	Output	GRS & Health Help Desk	Average calls received per day (output measurement by call efficiency): - numerator- Total calls received per day per call operator against the denominator - Average 130 call received per Call operator per day with avg. call handling time of 3 minutes.	Percentage	85	90	State Report
178	Output	GRS & Health Help Desk	% Of calls resolved out of calls received service wise a. Health Information, b. Counselling, c. SUMAN, d. ECD.	Percentage	100	100	State Report
179	Output	National Ambulance Services	% of Ambulances functional as per population norms (one BLS per 1 lakh Population and One ALS for every 5-lakh population)	Percentage	152	152	State Report
180	Output		Average response time per vehicle	Minutes	20min	20min	State Report
181	Output	MMU	Avg. no. of trips per MMU per month	Numbers	---	---	State Report
182	Output		Average no. of lab Number investigations per MMU per day.	Numbers	---	---	State Report
183	Process	DH Strengthening as knowledge Hub	% of District hospitals- initiated any of the following courses:-				
			(a) DNB courses	Percentage	100	100	State Report
			(b) Nursing courses -				
			ANM	Percentage	21	21	State Report
			GNM	Percentage	8	15	State Report
			BSC NURSING	Percentage	10	15	State Report
			(C) Allied health care courses like CPS	Percentage	-	-	State Report

J. B. Singh
15/8/2024

ConditionalitiesFramework2024-26

Full Immunization Coverage (%) to be treated as the screening criteria. Conditionalities to be assessed only for those EAG, NE and hilly States which achieve at least 85% full Immunization Coverage. For rest of the States/UTs, the minimum full Immunization Coverage to be 90%.

Sl. No	Conditionalities	Indicators of 2024-26	Source of verification	%Incentive/ Penalty
		Based on overall score of AAM conditionality(out of 100 marks)		
1	AAM State/UT Score	a. Score more than 75:+25 b. Score more than 50 or less than or equal to 75: +15 c. Score more than 25 but less than or equal to 50: -15 d. Score less than or equal to 25: -25	AAM portal	+25to-25
		DVDMS implementation up to		
2	Implementation of DVDMS or any other logistic management IT software with API linkages to DVDMS up to PHC level	AAM-SC a. In 100% AAM-SHC :+5 b. 80% or above but less than 100%: +3 c. 50% or above but less than 80%: 3 a. In less than 50%:-5	DVDMS Portal or Any other similar system with API linkages to DVDMS	+5to-5
3	Registration of pregnant women and children (0-1) on RCH or equivalent portal	% Registration against estimated beneficiaries (Pregnant woman & Child registration 0-1 yr) on Pro- rata basis a. 100%Registration:+5 b. 80%orabovebutlessthan 100%: +3 c. 50%orabovebutlessthan 80%: No Penalty a. d.lessthan50%:-5	RCH Portal or similar state portal	+5to-5
4		Human Resources for Health		
4(A)	A. Availability of regular service delivery HRH as per IPHS norms	Percent of service delivery HRH in-place in the regular cadre against IPHS norms for the six key categories as on 31 st March 2025 and 31 st March 2026 :MPW(Male+Female),Staff Nurses, Lab Technicians, Medical Officers (MBBS) and Specialists a. At least 80%: +7.5 b. At least 70%,butless c. Than 80%:+5 d. At least 60%,but less than	State notifications, advertisements and PIP, HRH Division of NHSRC	+7.5to-7.5

Handwritten signature and date:
 15/8/2024

Sl. No .	Conditionalities	Indicators of 2024-26	Source of verification	%Incentive/ Penalty
		70%:Nil d.Lessthan60%:-7.5		
4(B)	B. In-place contractual HRH against the approved posts	Percentage of in-place contractual service delivery HRH of MPW (Male and Female), Staff Nurses, Lab technicians, Medical Officers (MBBS) and Specialists as on 31st March 2025 and 31st March 2026: a. More than 90%:+7.5 b. More than 70% but up to 90%: +5 c. More than 60% but upto70%: +3 d. 60% and below:-7.5	State notifications, advertisements and PIP, HRH Division of NHSRC	+7.5to-7.5
5	District wise RoP uploaded on NHM website	District wise RoP uploaded on NHM website within 30days of issuing of RoP by MoHFW to State or by 31 st May 2024 (whichever is later) a. 100% districts whose ROPs for FY 2022-24 are uploaded on state NHM website: +5 b. Fewer than 100% districts whoseROPsforFY2022-24are uploaded on state NHM website: -5	State NHM website and D.O. letter	+5to-5
6		Implementation of National Viral Hepatitis Control Programme (NVHCP)		
6(A)	A. Percentage put on treatment for hepatitis B against the target	a. More than 90% : Incentive 3 points(+3) b. More than 60% up to 90%: Incentive 1 points (+1) c. More than 30% upto60%: Penalty 1 points(-1) d. 30% or Less : penalty 3 points (-3)	Report from NVHCP Division, MoHFW	+3to-3
6(B)	B. Percentage put on treatment for hepatitis C against the target	a. More than 90% : incentive 3 points(+3) b. More than 60% to 90%: Incentive 1 points (+1) c. More than 10% to 60%: penalty 1 points(-1) d. 10% or Less: penalty 3 points(-3)	Report from NVHCP Division, MoHFW	+3to-3
6(C)	C. Percentage of pregnant women Screened for Hepatitis B (HBsAg)	a. More than 90% :incentive 3 points(+2) b. More than 70% to 90%: Incentive 1 points (+1)	Report from NVHCP Division, MoHFW	+2to-2

J. B. S.
15/8/2024

Sl. No .	Conditionalities	Indicators of 2024-26	Source of verification	%Incentive/ Penalty
	against the target (Institutional Deliveries)	c. More than 50% to 70%: penalty 1 points (-1) d. 50% or Less: penalty 2 points (-2)		
6(D)	D. Percentage of newborns administered HBIG among newborns delivered to HBsAg positive pregnant women at health Care facility	a. More than 90%: incentive 2 points (+2) b. More than 70% to 90%: incentive 1 points (+1) c. More than 50% to 70%: penalty 1 points (-1) d. 50% or Less: penalty 2 points (-2)	Report from NVHCP Division, MoHFW	+2 to -2
7		Implementation of National Mental Health Program (NMHP)		
7(A)	A. Actions taken for fulfillment of provisions under Mental Healthcare Act, 2017 (MHCA 2017)	State has established State Mental Health Authority: a. If Yes: +2 b. If not: -2 State has established Mental Health Review Boards: a. If Yes: +2 b. If not: -2 State has created State Mental Health Authority Fund: a. If yes: +1 If not: -1	Report from Mental Health division, MoHFW	+5 to -5
8		National Tuberculosis Elimination Programme (NTEP)		
8(A)	A. Percentage of Districts achieving 90% of TB Notification targets	a. More than 80% of districts achieving 90% of target: +5 b. 60% to 80% of districts achieving 90% of target: +2.5 c. Less than 60% of districts achieving 90% of target: -2.5 d. Less than 40% of districts achieving 90% of TB Notification target: -5	NTEP Nikshay Portal & AAM Portal	+5 to -5
8(B)	B. Percentage of Districts achieving more than 85% of treatment success rate	a. More than 80% of districts achieving 90% of target: +5 b. 60% to 80% of districts achieving 90% of target: +2.5 c. Less than 60% of districts achieving 90% of target: -2.5 d. Less than 40% of districts achieving 90% of target: -5	NTEP Nikshay Reports	+5 to -5
8(C)	C. Percentage of AAM providing drugs	a. More than 80% of AAM providing drugs to TB patients: +5	AAM report	+5 to -5

[Handwritten signature]
15/8/2024

Sl. No .	Conditionalities	Indicatorsof2024-26	Source of verification	%Incentive/ Penalty
	To TB patients	b. 60% to 80% of AAM providing drugs to TB patients: +2.5 c. Less than 60% of AAM providing drugs to TB patients: -2.5 d. Less than 40% of AAM providing drugs to TB patients:- 5		
9		Implementation of National Quality Assurance Programme and LaQshya		
9(A)	A. NQAS certification (against the target)	a. More than 80% of the targets achieved for the FY:Incentive10 points (+10) b. Between 51-80% of the targets achieved for the FY:Incentive5 points (+5) c. Between25-50%ofthetargets achieved for the FY: Penalty 5 points (-5) d. Less than 25% of the targets achievedfortheFY:Penalty10 points (-10) <i>* Target for percent of public health facilities certified under NQAS(as per level of the facilities) will be taken from the attached DO letter as Annexure-A</i>	Quality and Patient Safety Division, NHSRC	+10to-10
9(B)	B. LaQshya certification(Labour Room and Maternity Operation Theatre)	a. More than 80% of the targets achieved for the FY: Incentive 5 points (+5) b. Between 51-80% of the targets achieved for the FY: Incentive 3 points (+3) c. Between 25-50% of the targets achieved for the FY: Penalty 3 points (-3) d. Less than 25% of the targets achieved for the FY: Penalty 5 points (-5)	Quality & Patient Safety Division, NHSRC and	+5to-5
10	Compliance to IPHS for infrastructure	FY 2024-25 a. More than 15% : incentive :20 points b. More than 10% upto 15% : 12 points c. More than 5% to 10%: Incentive 6 points d. Upto5%: 3points e. No increase :no penalty and no incentive: 0 f. Any decline : penalty 20 points	State Reports	+20to-20

[Handwritten signature]
15/8/2024

Sl. No .	Conditionalities	Indicatorsof2024-26	Source of verification	%Incentive/ Penalty
		FY2025-26 a. More than 30% : incentive: 20 points b. More than 20% upto 30% :12 points c. More than 10% to 20% :Incentive 6 points d. Upto 10% :3 points e. No increase :no penalty and no incentive: 0 f. Any decline: penalty 20 points All facilities put together: SHC,PHC, CHC, SDH and DH, cumulative compliance would be taken		
11	Increase in State Health Budget	a. Increase in State health budget by 10% or more over previous year's budget: incentive 10 points b. Less than 10% increase: 0 For calculation if increase in budget, entire State budget for public health, medical education, and AYUSH would be considered	State reports State Health Budget	10to0
12		National Programme for Prevention and Control of Non Communicable Diseases(NP-NCD)		
12 (A)	A. % of annual screening for Hypertension of target population (30+)	a. >70%:+5 b. >60%:+4 c. >50%:+3 d. >40%:+2 e. >30%:+1 f. <30%:0 g. <20%:-3 h. <10%:-5	National NCD Portal	+5to-5
12 (B)	B. % of annual screening for Diabetes of target population (30+)	a. >70%:+5 b. >60%:+4 c. >50%:+3 d. >40%:+2 e. >30%:+1 f. <30%:0 g. <20%:-3 h. <10%:-5	National NCD Portal	+5to-5



 15/8/2024

Sl. No .	Conditionalities	Indicatorsof2024-26	Source of verification	%Incentive/ Penalty
12 (C)	C. % of people on standard of care for hypertension against the targeted population (target population: proportionate Estimated population for target 75 million by 2025)	a. >60%:+5 b. >50%:+4 c. >40%:+3 d. >30%:+2 e. <30%:0 f. <20%:-3 g. <10%:-5	National NCD Portal	+5to-5
12 (D)	D. % of people on standard of care for diabetes against the targeted population (target population: proportionate estimated population for target 75 million by 2025)	a. >60%:+5 b. >50%:+4 c. >40%:+3 d. >30%:+2 e. <30%:0 f. <20%:-3 g. g.<10%:-5	National NCD Portal	+5to-5

^[1]The Conditionalities apply to both urban as well as rural areas/facilities.

^[2] Numbers given in the table are indicative of weights assigned. Actual budget given as incentive /penalty would depend on the final calculations and available budget. The total incentives to be distributed among the eligible States would be 20% of the total NHM budget.

J. B. S.
15/8/2024

Ayushman Arogya Mandir Scoring for NHM Conditionality FY2024-25 and 2025-26**Method for giving Score to the State for AAM (it has two Parts):**

- Indicator for achieving State Level AAM operationalization Targets:
 - State level 100% of AAM operationalization against latest RHS–15marks
 - Creation of regular cadre of CHO–10marks
- AAM functionality–75 marks, consists of 9 indicators–Average scoring of all the functional AAM will be taken to arrive at the same.

Sl. No	Proposed Indicator	Unit	FY2024-25		FY2025-26		Source
			Max Score for SHC-AAM/ U-AAM	Max Score for PHC-AAM	Max Score for SHC-AAM/ U-AAM	Max Score for PHC-AAM	
1	HWC-01: Functional AAM providing all 12 expanded range of services	%	10	5	10	5	AAM Portal
2	HWC-02: Functional AAM reporting at least average footfall as per (norm of 60 footfalls per 1000 population): <ul style="list-style-type: none">– Rural: SHC-AAM @ 300/month; PHC-AAM @ 1800/month– Urban: U @ 1200/month; UPHC-AAM @ 3000/month– Tribal: SHC-AAM @ 180/month; PHC-AAM @ 1200/month	%	10	10	10	10	AAM Portal
3	HWC-03: AAM fulfilling expanded range of medicines and diagnostics as per Essential list of both (Medicines: SHC-AAM-105; PHC-AAM- 171 & diagnostics: SHC- AAM- 14; PHC - AAM- 63)	%	10	5	10	5	AAM Portal
4	HWC-04: AAM providing a minimum of 10 Wellness sessions per month	%	10	10	10	10	AAM Portal
5	HWC-05: Functional AAM scoring more than 70% in Kayakalp peer assessment	%	10*		10*		Kayakalp report

[Handwritten signature]
15/8/2024

Sl. No	Proposed Indicator	Unit	FY2024-25		FY2025-26		Source
			Max Score for SHC-AAM/ U-AAM	Max Score for PHC-AAM	Max Score for SHC-AAM/ U-AAM	Max Score for PHC-AAM	
6	HWC-06: Utilization of National NCD App for screening and tracking Of all NCD patients.	%	5	10	5	10	National NCD Portal
7	HWC-07: % of operational AAM providing active Tele consultation services	%					e-Sanjeevani application
			5*		5*		
8	HWC-08: Functional AAM with JAS constituted and conducted at least 10 meetings in a year.	%	10	10	10	10	AAM Portal
9	HWC-09: AAM whose primary healthcare teams have received timely incentives (<i>Performance Linked Payment and Team Based Incentives</i>) at least 10timesayear	%	5	10	5	10	AAM Portal

*For Kayakalp and tele-consultation any AAM (SHC or PHC) fulfilling the criteria are scored.

J. B. S.
15/8/2024



NHM PIP

2024-26

Programme Implementation Plan

RCH-1

Maternal Health

RCH-1_Maternal Health_Odisha

S.No.	Scheme/ Activity	Approval in 2024-26							
		Unit of Measure	Unit Cost (Rs)	Unit Cost (Rs. Lakhs)	FY 2024-25		FY 2025-26		State's Remarks
					Quantity/ Target	Budget (Rs. Lakhs)	Quantity/ Target	Budget (Rs. Lakhs)	
	Total RCH-1 (Maternal Health)					20,818.32		21,047.14	
1	Village Health & Nutrition Day (VHND)					1,923.40		1,923.40	
1.1	Monthly Village Health and Nutrition Days					786.12		786.12	Background: VHSNDs are organised at AWC level once in a month on fixed days by ANM, AWW and ASHA. These platforms are to provide ANC registration, ANC check up and identification high risk pregnancies, identification SAM children counseling to ANC, lactating mothers and mothers of children within age group of 0-5 years. However there are some hard to reach areas in which the integrated VHSND and RI sessions are held on quarterly basis. Current Status: Currently 98% of sessions are held against the planned sessions Proposal with justification: Total Session Planned : 597879 Regular Sessions: 580223 Difficult area sessions to be held quarterly :17656 (From 4418 notified difficult villages)
1.1.1	Organisation cost for Regular sessions	Per session	100	0.00	568619	568.62	568619	568.62	Ongoing Activity Expected session to be held: 98% of total session planned i.e. 568619 Organization cost for sessions at urban areas have been proposed under NUHM PIP.
1.1.2	Organisation cost for Difficult Area Sessions	Per session	2000	0.02	10594	211.88	10594	211.88	Ongoing Activity Total difficult to reach villages: 17656 nos Frequency of sessions planed: Quarterly Budget: Rs. 2000/- (Mobility-Rs. 1500/- + Session organizing cost- Rs. 500/-) Budgeted: 10594 (60% of sessions)
1.1.3	Printing of reporting forms & formats	Lumpsum	562100	5.62	1	5.62	1	5.62	Proposal1: Sub centre level monthly reporting by ANM (1 Booklet containing 100 pages with self carbonated duplicate pages) for all 6688 sub centers (@ Rs. 75/- X (6688+548)=7236 = Rs. 542700/- Proposal2: VHSND/UHSND monitoring format for BPMU/UPHC and DPMU /CPMU (1 Booklet containing 100 pages for 314 blocks, 30 DPMUs, 5 CPMUs (5 booklets) & 116 UPHC) (@ Rs. 40 X 485(314+30+116+25) = Rs.19400/-)

D. B. G.
15/3/2024

S.No.	Scheme/ Activity	Approval in 2024-26							
		Unit of Measure	Unit Cost (Rs)	Unit Cost (Rs. Lakhs)	FY 2024-25		FY 2025-26		State's Remarks
					Quantity/ Target	Budget (Rs. Lakhs)	Quantity/ Target	Budget (Rs. Lakhs)	
1.2	ASHA Incentive for mobilising and attending VHSND	Per session	200	0.00	568640	1,137.28	568640	1,137.28	Ongoing activity - part of routine and recurring activity Background: ASHAs are involved in the activity to mobilize the beneficiaries to the session site for which they are incentivized. Current Status: In 98% of sessions ASHAs are involved in mobilization of all beneficiaries with deliverable : 85% targeted beneficiaries (PW, PNC mother, Children 0-5 years) mobilised to attend VHSND. Proposal: Total Sessions expected to be held at VHSND: 579213 Total Sessions expected to be held at UHSND: 52608 Total Session VHSND+UHSND: 631821 ASHA incentive proposed for 90% of VHSND & UHSND sessions : 568640
2	Pregnancy Registration and Ante-Natal Checkups					1,729.51		1,729.51	
2.1	Preparation of due list of ANC beneficiaries to be updated on monthly basis.	Per ASHA p.m	300	0.00	49990	1,619.68	49990	1,619.68	Ongoing Activity- Part of Routine and recurring Activities of ASHA Background: ASHAs to prepare the list of ANC beneficiaries for regular follow up to attend VHSND, PMSMA and other HR pregnant women. Current Status: ASHA with the support of ANM prepares the list. 100% of ASHAs prepares the ANC beneficiary list Proposal: ANC due list is prepared by 49990 ASHAs. Budgeted 90%.
2.2	Printing								
2.2.1	Mother & Child Protection Card (MCP Card- Revised)	Per Card	15	0.00	732245	109.84	732245	109.84	Background: Every registered pregnant woman is provided with MCP card which provides her information regarding the services she has received for her and her child including immuniation. This card is also used as IEC tool having information for both mother and baby. Current status: MCP card is printed every year as per the expected number of ANC cases Proposal: Mother & Child Protection Card (MCP Card- Revised) : MCP Card for 665678 ANC cases (665678 ANC cases X 1 per case + 10% (66567) buffer stock = 732245 (@Rs. 15/- (recent tender rate)
2.2.2	Family & Couple Counseling Booklet (Nirapada Matrutwa)	Per Case	10	0.00		-		-	Background: Every registered pregnant woman is provided with Family & Couple Counseling Booklet (Nirapada Matrutwa) which used as IEC tool having information for both mother and baby, family planning methods, nutrition and various schemes for mother and child. Current status: Family & Couple Counseling Booklet (Nirapada Matrutwa) is printed every year as per the expected number of ANC cases Proposal: Family & Couple Counseling Booklet (Nirapada Matrutwa) :Family & Couple Counseling booklet for 665678 ANC cases (665678 ANC cases X 1 per case + 10% (66567) buffer stock = 732245 (@ Rs. 10/- To be met out of State specific scheme i.e. SAMPURNA



S.No.	Scheme/ Activity	Approval in 2024-26							State's Remarks
		Unit of Measure	Unit Cost (Rs)	Unit Cost (Rs. Lakhs)	FY 2024-25		FY 2025-26		
					Quantity/ Target	Budget (Rs. Lakhs)	Quantity/ Target	Budget (Rs. Lakhs)	
3	Janani Suraksha Yojana (JSY)					9,416.10		9,416.10	Total Expected Delivery - 732093 Reported institutional delivery at Public facilities - 471652 (78.5%) Reported institutional delivery at Private facilities - 129088 (21.5%) Total reported institutional delivery - 600740 Total reported home delivery - 7196 Total reported delivery - 607936 Source: HMIS
3.1	Home deliveries	Per beneficiary	500	0.01	719	3.60	719	3.60	Background: Home delivery cases belonging to BPL category are incentivised @ Rs. 500/- under JSY Current Status: 626 cases were paid during 2022-23 Proposal: Keeping in view the trend of achievement 10% of expected home deliveries are targeted for incentive Proposed for JSY benefit -10% of Expected home delivery : 719 (Proposed based on payment trend)
3.2	Institutional deliveries					6,634.30		6,634.30	Background: Institutional delivery in public health facilities and accredited private health facilities are incentivised @ Rs. 1400 for rural areas beneficiaries and Rs. 1000/- for Urban area beneficiaries Current Status: During 2022-23, 471652 nos of deliveries conducted and reported in public health facilities & 4715 delivery conducted in accredited private health facilities = 476367 delivery Proposal: Target at Rural (Public facilities + accredited private health facilities) - 436367 Target at Urban (Public facilities + accredited private health facilities) - 40,000 (Reported 33,000 delivery during 2022-23)
3.2.1	Rural	Per beneficiary	1400	0.01	436367	6,109.14	436367	6,109.14	
3.2.2	Urban	Per beneficiary	1000	0.01	40000	400.00	40000	400.00	
3.2.3	C-sections	Per case	3000	0.03	4172	125.16	4172	125.16	5 % of total C section delivery at public health facility - 4172 (5% of 83445)
3.3	JSY Incentive to ASHA			-		2,778.20		2,778.20	
3.3.1	For Rural Areas	Per Case	600	0.01	436367	2,618.20	436367	2,618.20	Budgeted for 100% of targeted of rural ID
3.3.2	For Urban Areas	Per Case	400	0.00	40000	160.00	40000	160.00	Budgeted for 100% of targeted of urban ID
3.3.3	JSY Administrative Expenses	Lumpsum	33,18,947	33.19		-		-	Total JSY Budget: Rs.6705.86 lakhs (excluding ASHA incentive) Administrative Cost: Rs. 33.19 Lakhs per each year (0.5% of total cost) Budget Shifted to HSS-7, SL No 194
4	Janani Shishu Suraksha Karyakram (JSSK) (excluding transport)					2,122.62		2,122.62	



S.No.	Scheme/ Activity	Approval in 2024-26							State's Remarks
		Unit of Measure	Unit Cost (Rs)	Unit Cost (Rs. Lakhs)	FY 2024-25		FY 2025-26		
					Quantity/ Target	Budget (Rs. Lakhs)	Quantity/ Target	Budget (Rs. Lakhs)	
4.1	Free Diet	Lumpsum				414.96		414.96	Ongoing Activity Proposal 1.Diet to beneficiaries attending PMSMA (2022-23 status - 37% of reported ANC cases) - 50% of expected ANC beneficiaries i.e. 332839 (665678 x 50%) are expected to attend PMSMA @Rs.110/- per day x 1 day 2.Diet to beneficiaries admitted at SC & PHC (N) Delivery Points where sanctioned beds are not available (Delivery in SC & PHC (N) in 2022-23: 44396) & expected same number in 2024-25/2025-26 Budget Proposed: 22198 (50% of expected delivery at that level) @Rs.110/- per day x 2 days 3. Diet for other insts. having sanctioned bed strength has been provisioned under State budget. Justification for Targeted beneficiaries: Previous year achievement trend. Justification for unit cost: prevailing rate of diet in public health intuitions for general patients (GoO Notification No.18461 dtd.03.08.2023)
4.1.1	For PMSMA beneficiaries	Per day	110	0.00	332839	366.12	332839	366.12	
4.1.2	Expected deliveries at SC & PHC(N) DP	Per day	110	0.00	22198	48.84	22198	48.84	
4.2	Free Blood Transfusion								Proposal under the given head is dropped in view of free blood services in the state covering all population Budget Proposed in HSS-2 Blood Services Sl. No-155.
4.3	Free Diagnostic Services	Per case	350	0.00	199703	698.96	199703	698.96	Ongoing Activity Background: AS per mandate of PMSMA all ANC beneficiaries should have at least one ultrasound during the pregnancy period. In order to have maximum coverage for ultrasound, the private ultrasound units are empanelled for the purpose. These units will provide free of cost ultrasound services to beneficiaries and the funds @ Rs.350/- per beneficiary is reimbursed to the empanelled unit. Current Status: During the year 2022-23, 200500 ANC cases have received ultrasound services in empanelled clinic Proposal: This activity will target coverage of ultrasound for all pregnant woman. The ultrasound facility is available in both public and private facilities. The budget provision is done for private empanelled ultrasound facilities . The referral cases from PMSMA clinic and from the public health facilities which do not have USG machines will be covered in the empanelled private USGs clinic. The unit cost per USG is proposed @ Rs. 350/- per case for private empanelled facilities only Total expected pregnancies - 665678 Expected to be covered in private clinics 30% of ANC cases- 199703
4.4	Free Drugs and Consumables					1008.70		1008.70	

D. B. G.
15/8/2024

		Approval in 2024-26							
S.No.	Scheme/ Activity	Unit of Measure	Unit Cost (Rs)	Unit Cost (Rs. Lakhs)	FY 2024-25		FY 2025-26		State's Remarks
					Quantity/ Target	Budget (Rs. Lakhs)	Quantity/ Target	Budget (Rs. Lakhs)	
4.4.1	IFA tablets for Pregnant & Lactating Mothers	Per tab	0.12	0.00		0.00			Ongoing Activity Background: All pregnant woman will be given 1 tab IFA for 180 days from 2nd trimester and all PNC cases will be given 1 tab of IFA for 180 days after delivery as prophylactic dose . Incase of anemic pregnant woman or lactating mother double dose of IFA is provided. Current Status: 95% of PW and 93% of PNC mothers are provided 180 IFA tabs during pregnancy and PNC period. Proposal: Drugs Specification (Revised in the current year) : 60 mg elemental Iron + 500 mcg - Folic Acid Level at which the item would be used : SC/ PHC/ CHC/ SDH/ DH Total pregnant women - 665678 Total PNC - 607936 Recommended as per NPCC comments follows: 1. Procurement of 229250520 red IFA tablets for prophylactic treatment of 1273614 pregnant and lactating women 2. Procurement of 28916280 IFA tablets for therapeutic management of 160646 anemic pregnant and lactating women @Rs 0.12 per tablet Budget Shifted to RCH-7 Nutrition, SL NO. 52, as per recommendation of NPCC
4.4.2	Calcium Tablets	Per tab	0.2	0.00	504351144	1008.70	504351144	1,008.70	Ongoing Activity Background: All pregnant woman will be given 2 tabs of calcium daily for 180 days from 2nd trimester and all PNC cases will be given 2 tab of calcium for 180 days after delivery as prophylactic dose . Current Status: 96% of PW and 93% of PNC mothers are provided 360 calcium tabs during pregnancy and PNC period. Proposal: Calcium supplementation during pregnancy is implemented in all 30 districts. Training at all levels has been completed. Drugs Specification : 500 mg elemental Calcium & 250 IU Vitamin D3 Level at which the item would be used : SC/ PHC/ CHC/ SDH/ DH Total pregnant women - 665678 Total PNC - 607936 Total Beneficiaries : 665678+607936=1273614 Provisioned of 2 for all PW & all PNC mother for 180 days= 458501040 tabs. Buffer 10%= 45850104 Total Requirement of Tablets:504351144 tabs.



S.No.	Scheme/ Activity	Approval in 2024-26							
		Unit of Measure	Unit Cost (Rs)	Unit Cost (Rs. Lakhs)	FY 2024-25		FY 2025-26		State's Remarks
					Quantity/ Target	Budget (Rs. Lakhs)	Quantity/ Target	Budget (Rs. Lakhs)	
4.4.3	Albendazole tablets	Per tab	1.5	0.00		0.00			Ongoing Activity Background: De-worming during pregnancy is implemented in all 30 districts. Training at all levels has been completed. All pregnant woman will be given one albendazole during 2nd trimester. Current status: During 2022-23, 86.4_% of PW were provided deworming tablet during 2nd trimester - Proposal: Drugs Specification : 400 mg , chewable Level at which the item would be used : SC Total pregnant women - 665678 Provisioned of 1 tablet per PW for all PW (665678) Budget Revised and shifted to RCH-7 , Nutrition SI No. 52 as per recommendation of NPCC
4.4.4	Other Drugs & Consumables			0.00		0.00			- To be met out of state supply
5	Janani Shishu Suraksha Karyakram (JSSK) - Transport					2358.26		2358.26	
5.1	Free Referral Transport - JSSK for Pregnant Women	Per case	500	0.01	471652	2358.26	471652	2,358.26	Ongoing Activity Background: As mandate of JSSK all pregnant woman and Complicated PNC cases up to 42 days of delivery will be provided free referral transportation to the public health facility. Hence free transportation is provisioned as one of the entitlements under JSSK. Current status : During the year 2022-23 , 376141 pregnant woman have availed free referral transportation from home to facility and 92133 have availed free referral for higher facility. Proposal: Targeted beneficiaries - 471652
6	Pradhan Mantri Surakshit Matritva Abhiyan (PMSMA)					475.34		475.34	



S.No.	Scheme/ Activity	Approval in 2024-26							State's Remarks
		Unit of Measure	Unit Cost (Rs)	Unit Cost (Rs. Lakhs)	FY 2024-25		FY 2025-26		
					Quantity/ Target	Budget (Rs. Lakhs)	Quantity/ Target	Budget (Rs. Lakhs)	
6.1	PMSMA activities at State/ District level					475.34		475.34	Ongoing Activity: Background: PMSMA clinic day is organised 9th of every month with aim to ensure each pregnant woman must get at least one check up by O & G Spl or trained MBBS doctor so that high risk condition can be screened and appropriate management of high risk condition can be done. Private practitioners are also encouraged under the programme as volunteer. All there services , investigations, ultrasound etc along with diet are provided free of cost. Extended PMSMA are the days organised for check up of high risk cases. Each high risk cases are provided support for maximum of three visits also with provision of ASHA to accompany. Current status: During the year 2022-23, 37% of ANC cases attended PMSMA clinic Proposal: Proposed for United funds for districts, and transportation cost for ASHA and high risk cases to attend e PMSMA days. Proposed Budget: 1. Rs.0.50 lakhs per dist with <=5 blocks x 4 = Rs. 2.00 Lakhs 2.Rs.1.00 lakh with 6 to 10 block x 13 = Rs. 13.00 Lakhs 3. Rs.1.50 lakhs with 11 to 15 blocks x 10= Rs. 15.00 Lakhs 3. Rs.2.00 lakhs with > = 16 blocks x 3= Rs. 6.00 Lakhs Total Proposed: Rs. 36.00 Lakhs, The fund will be released to institutions for taking of following activities as per need. 1. Transportation of private practitioners 2. Meeting with various stakeholders at State and District level 3. Award and refreshment to volunteers & others 4. Mobility cost to doctors and paramedical staff those are deployed from other facilities for the Clinic day 5. IEC at institution level for wide publicity of the programme Activity for extended PMSMA 1. Transportation cost to HRP for maximum 3 visits 2. ASHA Incentive for mobilizing HRPs to PMSMA Clinic for maximum 3 visits 3. Incentive to ASHA @Rs 500/- per HRP on achieving a healthy outcome for both mother
6.1.1	At District level (<= 5 blocks)	Per dist	50000	0.50	4	2.00	4	2.00	Ongoing Activity
6.1.2	At District level (6 to 10 blocks)	Per dist	100000	1.00	13	13.00	13	13.00	Ongoing Activity
6.1.3	At District level (11 to 15 blocks)	Per dist	150000	1.50	10	15.00	10	15.00	Ongoing Activity
6.1.4	At District level (>=16 blocks)	Per dist	200000	2.00	3	6.00	3	6.00	Ongoing Activity
6.2	Activity for extended PMSMA								Ongoing Activity
6.2.1	Transportation cost to High Risk Pregnancy (HRP)	per visit	100	0.00	119822	119.82	119822	119.82	Ongoing Activity Total no. of pregnant woman- 665678 15% of expected HRPs – 99852 Each HRP will be supported for 3 visits = Total 299556 visits Budget proposed @ Rs. 100/- per visit per HRP for 119822 (40% expected no of visits of 299556) visits
6.2.2	ASHA Incentive for mobilizing HRPs to PMSMA Clinic	Per ASHA per visit	100	0.00	119822	119.82	119822	119.82	Ongoing Activity Total no. of pregnant woman- 665678 15% of expected HRPs – 99852 Each HRP will be accompanied by ASHA for 3 visits = Total 299556 visits Budget proposed @ Rs. 100/- per visit per ASHA for 119822 (40% expected no of visits of 299556) visits

D. B. / 15/3/2024

S.No.	Scheme/ Activity	Approval in 2024-26							
		Unit of Measure	Unit Cost (Rs)	Unit Cost (Rs. Lakhs)	FY 2024-25		FY 2025-26		State's Remarks
					Quantity/ Target	Budget (Rs. Lakhs)	Quantity/ Target	Budget (Rs. Lakhs)	
6.2.3	Incentive to ASHA @Rs.500/-per HRP on achieveing a healthy outcome for both mother and baby	Per ASHA	500	0.01	39940	199.70	39940	199.70	Ongoing Activity Incentive to ASHA @Rs.500/-per HRP on achieving a healthy outcome for both mother and baby at 45th day after delivery. Budget proposed: 40% of expected HRP (99852) cases, i.e., 39940 HRPs ; X Rs. 500/- per HRP
7	Surakshit Matritva Aashwasan (SUMAN)					77.41		92.19	SUMAN NOTIFICATION Background: The SUMAN programme aims at zero preventable maternal and newborn death. Under sUMAN programme the facilities providing maternal and new born services are categorized under 3 packages, SUMAN Basic, SUMAN BEmOC and SUMAN CEmOC package. the facilities are notified as per the service availability. Total target upto 2023-24: 1907 Institutions (MCH-4, DHH-32, SDH-33, UCHC+CHC-384, PHC+UPHC+OH-1394, SC DP-60) Achievement upto Aug 2023: 1429 i.e CEmOC-95, BEmOC-300, Basic- 1034 (75% of total target and it is expected to achieve 100% by March 2024) Total target for 2024-25: 1000 Institutions for notification under basic package Total target for 2025-26: 1000 Institutions for notification under basic package
7.1	Self assessment and notification of SUMAN								
7.2	Budget for self assessment and notification of CEmONC & BEmONC Facilities	Per institution	2000	0.02		0.00			- Non Budgeted Activity
7.3	Budget for self assessment and notification of Basic Facilities	Per institution	1000	0.01		0.00			- Non Budgeted Activity
7.4	Block level SUMAN volunteers training	Per person	850	0.01	6688	56.85	8026	68.22	Ongoing Activity Background: The SUMAN volunteer program will be expanded by identifying and training more volunteers. Each village will ideally have one SUMAN volunteer. Presently, there is one volunteer per Sub center, i.e 6688 volunteers have been selected, and hence an additional two volunteers per sub centre is proposed for 6688 old sub centers and 8026 newly created SCs. For 2024-25 6688 volunteers and for 2025-26 8036 volunteers will be selected. Training will be provided for the newly selected SUMAN volunteers at block level. Current Status: 6688 volunteers from 6688 villages have seen selected and trained at block level. Proposal for 2024-25: 6688 volunteers from additional 6688 villages Proposal for 2025-26: 6688 + 1338 (New SC) = 8026 volunteers from additional 8026 villages Participants- SUMAN volunteers are to be trained at block level in batch size of 30

D. B. / 15/3/2024

ROPIFY: Maternal Health 2024-26									
S.No.	Scheme/ Activity	Approval in 2024-26							
		Unit of Measure	Unit Cost (Rs)	Unit Cost (Rs. Lakhs)	FY 2024-25		FY 2025-26		State's Remarks
Quantity/ Target	Budget (Rs. Lakhs)				Quantity/ Target	Budget (Rs. Lakhs)			
7.5	ASHA incentive as first responder of maternal death under SUMAN	Per case	1000	0.01	297	2.97	297	2.97	Ongoing Activity Background: Incentive is allowed after confirmation of maternal death in case of community death and transit death case by first responder as per SUMAN 1st responder guideline. Current status: 100% of community and transit death reported were incentivised Proposal: Provision for 30% expected maternal death - 297 (Total Expected Maternal Deaths in a year i.e. 989 as per SRS data 2018-20)
7.6	CoE MH & SUMAN					17.60		20.99	Ongoing Activity Current Status: COE MH and SUMAN is functioning at O & G deptt of SCB MCH. Proposal: Mentoring visit expenses (New activity): Mentoring visit will be given by mentors selected by CoE to FRUs/DPs and medical colleges for providing hand holding support to the service providers in the LR, MOT, ANC ward, OG OPD and PNC wards to improve the maternal health services. 66 nos of Mentors from various medical colleges, pvt practitioners/ medical officers and consultants are been selected who will visit facilities at district level.
7.6.1	Mentoring visit expenses	Lumpsum	3399001	33.99	1	17.00	1	20.39	Mentoring visit expenses • TA @ Rs. 4000/- per mentor per visit for quarterly visit= Rs. 4000/- X 66 x4 visits= Rs. 10.56 lakhs • DA and accommodation@ Rs. 1625/- per mentor per day/per visit for 3 days = Rs 1625/- X 66 mentors X 3 days X 4 visits= Rs. 12.87 lakhs • Honorarium @ Rs. 4000/-per mentor per visit X 66mentors X 4 quarterly visit = Rs. 10.56 lakhs Mentoring Expenses Total requirement = 33.99 Lakhs per annum Budgeted 50%: Rs.17.00 lakhs for FY 2024-25 Budgeted 60%: Rs.20.39 lakhs for FY 2025-26
7.6.2	Coordinating expenses for mentoring	Lumpsum	60000	0.60	1	0.60	1	0.60	Coordinating expenses for mentoring: Rs.0.60 lakhs per year
8	Midwifery					470.25		362.42	Proposal : Fictionalization of NMTI at SCBMCH, Cuttack Nature of Proposal : New Proposal Proposed batch/es of training in 2024-25- 1batch & in 2025-26 - 1 Batch Course duration - 6 months)
8.1	NMTI (National Midwife Training Institute)								Dropped as per NPCC Recommendation
8.1.1	Strengthening of Trainng Sites for NMTI	Per inst	500000	5.00		-		-	Functionalisation of NMTI: NMTI, SCBMCH, Cuttack
8.1.2	Contingency & Consumables for National Midwiefry Training Institutes	Per inst/ Per Annum	351000	3.51		-		-	Dropped as per NPCC Recommendation



S.No.	Scheme/ Activity	Approval in 2024-26							
		Unit of Measure	Unit Cost (Rs)	Unit Cost (Rs. Lakhs)	FY 2024-25		FY 2025-26		State's Remarks
					Quantity/ Target	Budget (Rs. Lakhs)	Quantity/ Target	Budget (Rs. Lakhs)	
8.1.3	Strengthening of Training sites for Midwifery education at MLCU	Per inst	2000000	20.00		-			As per the norms of MoH & FW MLCU will be established at below mentioned districts . The proposal building plan and subsequent estimate of Civil Cell (Blue Print) provided by Gol. Establishment of MLCU in 3 districts such as Jagatsinghpur, Jajpur & Keonjhar in 2024-25 & 4 MLCU at Sambalpur, Sundergarh, Boudh, Kalahandi in 2025-26. Budget: @ Rs. 20.00 Lakhs per unit Budget Proposed under HSS-4_Public Health Institutions as per IPHS norms
8.1.4	Training for Midwifery Educator at NMTI					0.00		0.00	Dropped as per NPCC Recommendation
8.1.4.1	Accomadation for the trainers/Educators	Per trainer/ educator	30000	0.30		-			Dropped as per NPCC Recommendation
8.1.4.2	Food for trainers & trainees	Per trainer/ educator	45000	0.45		-			Dropped as per NPCC Recommendation
8.1.4.3	Travel cost for participants (to & fro)	Per participant	5000	0.05		-			Dropped as per NPCC Recommendation
8.1.4.4	DA to Participant for trainees during training	Per participant	74000	0.74		-			Dropped as per NPCC Recommendation
8.1.4.5	Accommodation to participants	Per participant	92500	0.93		-			Dropped as per NPCC Recommendation
8.1.4.6	Mentoring Visit by mentors	Per Mentor for 6 months	48000	0.48		-			Dropped as per NPCC Recommendation
8.2	Training of Nurse Practitioners in Midwifery			0.00		470.25		362.42	Ongoing Activity Functional at SCB MCH Cuttack , MKCG Berhampur & VIMSAR Burla Proposed batch - 4 (1 each at MKCG Berhampur & VIMSAR Burla & 2 for SCB MCH Cuttack)
8.2.1	Functionalisation of State Midwifery Training Institute (SMTI)								
8.2.1.1	Contingency & Consumables for SMTI					13.41		9.51	Ongoing Budget Total Budget Proposed for FY 2024-25: Rs. 13.41 Lakhs Total Budget Proposed for FY 2025-26: Rs. 9.51 Lakhs
8.2.1.1.1	Consumables and contingencies for training/educational activities	Per Institution per Month	5000	0.05	3	1.80	3	1.80	Rs.5000/- per month per institution for 1 SMTI Rs. 5,000/- X 12months x 3 SMTIs =Rs.1,80,000/-
8.2.1.1.2	Uniform and trainee kit for trainee & trainer	Per participant	2500	0.03		-		-	Rs. 2500/- per participants for 18 ME and 90 Trainees, provisioned under State budget.
8.2.1.1.3	Organisational cost	Per month	1000	0.01	3	0.36	3	0.36	The cost of organising /arranging training venue printing and stationery cost @ Rs 1,000/- per month X 12 month x 3 SMTIs
8.2.1.1.4	Vehicle hiring cost & POL for visit (to & fro) Clinical sites	Per Month	15000	0.15	3	5.40	3	5.40	Travel Cost for Clinical practice for NPM & Midwifery Educator at delivery points/MLCU as per approved clinical rotation plan as prescribed by INC/MoH & FW, Gol : Vehicle hiring cost & POL for visit (to & fro) Clinical sites @ Rs 15,000 pm for 12 month x 3 SMTIs = Rs.5,40,000/-per year
8.2.1.1.5	Procurement of study materials , jurnals and refererence book etc	Per trainee	3000	0.03	90	2.70	30	0.90	Rs 3000/- per NPM trainee
8.2.1.1.6	ONMEB registration, examination charges & others for NPM Course	Per head Per NPM	3500	0.04	90	3.15	30	1.05	Rs. 3500/- per head per NPM

D. B. Singh
15/3/2024

S.No.	Scheme/ Activity	Approval in 2024-26							
		Unit of Measure	Unit Cost (Rs)	Unit Cost (Rs. Lakhs)	FY 2024-25		FY 2025-26		State's Remarks
					Quantity/ Target	Budget (Rs. Lakhs)	Quantity/ Target	Budget (Rs. Lakhs)	
8.2.1.2	Honarium for other faculty	Per class	600	0.01		-			Honorarium for the faculties (HOD OB&G , peadiatric,speciality doctors /Sr. - Nursing officers/Consultants) taking classes for min 1 hr . Budget proposed under HSS-10
8.2.1.3	Participatory Allowances to trainees during training	Per trainee per day	400	0.00	32850	131.40	27600	110.40	Approval for F.Y. 2024-25: Participatory Allowances to NPM Trainees @ Rs 400/- per day for 365 days for 90 participants =Rs 1,31,40,000 /- Approval for F.Y. 2025-26: 1.Participatory Allowances to NPM Trainees @ Rs 400/- per day for 185 days for 90 participants =Rs 66,,60,000 /- 2.Participatory Allowances to NPM Trainees @ Rs 400/- per day for 365 days for 30 participants =Rs43,80,000 /-
8.2.1.4	Accommodation to participants	Per trainee per day	500	0.01	32850	164.25	27600	138.00	Proposal for F.Y. 2024-25: Accommodation to NPM Trainees where hostel facility is not available @ 500/- per day for 365 days for 90 participants = Rs.1,64,25,000/- Proposal for F.Y. 2025-26: Accommodation to NPM Trainees where hostel facility is not available @ 500/- 1.Accomodation to NPM Trainees @ Rs 500/- per day for 185 days for 90 participants =Rs.83,25,000 /- 2.Accomodation to NPM Trainees @ Rs 500/- per day for 365 days for 30 participants =Rs.54,75,000 /-
8.2.1.5	Food for participants	Per trainer/ educator per day	250	0.00	32850	82.13	27600	69.00	Proposal for F.Y. 2024-25: Food to participants @ Rs. 250/- per day for 365 days for 90 participants = Rs.82,12,500/- Proposal for F.Y. 2025-26: Food to participants @ Rs. 250/- per day 1.Fooding to NPM Trainees @ Rs.250/- per day for 185 days for 90 participants =Rs.41,62,500 /- 2.Fooding to NPM Trainees @ Rs.250/- per day for 365 days for 30 participants =Rs.27,37,500 /-
8.2.1.6	Accommodation to trainers/educators	Per trainer/ educator per month	5000	0.05	216	10.80	144	7.20	Proposal for F.Y. 2024-25: Accommodation for the trainers/educators @ Rs 5000/- per trainer PM per educators (@ 6 educator per SMTI X 3 SMTI= 18 educator) Budget: Rs. 5000/- PM X 12 month X 18 educator= Rs 10,80,000/- Proposal for F.Y. 2025-26: Accommodation for the trainers/educators @ Rs 5000/- per trainer PM Budget: Rs. 5000/- PM X 12 months X 12 educator= Rs.7,20,000/- Condition: This provision can may be given if not avail HRA from State Budget.
8.2.1.7	Food for trainers/educators	Per trainer/ educator per day	250	0.00	6570	16.43	4410	11.03	Proposal for F.Y. 2024-25: Food for the trainers @ Rs. 250/- per trainer per day for 365 days (includes breakfast , high tea, Lunch and dinner) (@ 6 educator per SMTI X 3 SMTI= 18 educator) Budget: Rs.250/- x 365 days x 18 educators = Rs.16,42,500/- Proposal for F.Y. 2025-26: Food for the trainers @ Rs. 250/- per trainer per day (includes breakfast , high tea, Lunch and dinner) Budget: 1.Rs.250/- X 185 days X 12 educators = Rs.5,55,000/- 2.Rs.250/- X 365 days X 6 educators = Rs.5,47,500/-

D. B. / 15/3/2024

S.No.	Scheme/ Activity	Approval in 2024-26							
		Unit of Measure	Unit Cost (Rs)	Unit Cost (Rs. Lakhs)	FY 2024-25		FY 2025-26		State's Remarks
					Quantity/ Target	Budget (Rs. Lakhs)	Quantity/ Target	Budget (Rs. Lakhs)	
8.2.1.8	Mentoring Visit by mentors	Per Mentor	288000	2.88	18	51.84	6	17.28	Mentoring visit by mentors (Midwifery educator) @ 3 sites per mentor per month (Unit cost is 8,000/-per visit which includes travel, accommodation , food & Honorarium. (fund may be approved in 2024-25 PIP) in previous PIP it is proposed as Rs.6750/- per visit it may be increased to Rs.8000/- per visit as the mentoring site is so far from training institute. Proposal for F.Y. 2024-25: For 3 SMTI for 18 mentor 12 months visit @ 3 visits PM (Rs. 8000/- PM X 3 visits X 12 months X 18 mentor = Rs.51,84,000/- (Rs 17,28,000/- per SMTI) Proposal for F.Y. 2025-26: For 1 SMTI for 6 mentor 12 months visit @ 3 visits PM Rs. 8000/- PM X 3 visits X 12 months X 6 mentor = Rs. 17,28,000/- per SMTI Condition: Tour diary & tour report; a must condition for settling mentoring visit claims.
8.2.1.9	Library strengthening at SMTI	Per unit		-		-		-	Budget proposed under HSS-10
8.2.1.10	Incentive to Midwifery Educator from the system	Per month	15000	0.15		-			Incentives to 18 Midwifery Educators / Tutor for 3 SMTI @ Rs 15,000/- PM for 18 - Midwifery Educators at SCB MCH Cuttack, MKCG MCH & VIMSAR Burla Budget proposed under Programme Management HR
8.2.1.11	Incentive for Programme Coordinator	Per month	5000	0.05		-			Program coordinator (Principal Nursing College) @ Rs 5000/- PM Proposed target in 2024-25: 3 Proposed target in 2025-26: 3 Budget proposed under Programme Management HR
9	Maternal Death Review					14.24		14.24	
9.1	Maternal Death Review Trainings			0.00		0.00		-	Integrated with MPCDSR training, budgeted under Child Health.
9.2	Maternal Death Review (both in institutions and community)	Lumpsum		-		13.95		13.95	
9.2.1	Maternal Death Review	Per case	450	0.00	890	4.01	890	4.01	Ongoing Activity Background: For every reported maternal death, community based verbal autopsy is to be done. A team of three members will visit the community and collect information as per the appropriate annexure and each of the member is provided with Rs. 150 for conducting verbal autopsy. Current Status: 786 maternal deaths reported during 2022-23 and all maternal deaths have been investigated in community. Proposal: During each year (i.e. 2024-25 & 2025-26), the total estimated deaths are 989 (SRS 119) and expected to be covered 90% i.e., 890 numbers. Budget proposed for - Honorarium to investigators (@Rs.150/- per person x 3 persons) for Community based maternal death investigation

D. B. / 15/3/2024

ROPIFY Maternal Health 2024-26									
S.No.	Scheme/ Activity	Approval in 2024-26							State's Remarks
		Unit of Measure	Unit Cost (Rs)	Unit Cost (Rs. Lakhs)	FY 2024-25		FY 2025-26		
Quantity/ Target	Budget (Rs. Lakhs)				Quantity/ Target	Budget (Rs. Lakhs)			
9.2.2	State / District level meeting of Confidential enquiry and other MDR related meeting as per MDSR guideline.	Lumpsum	500000	5.00	1	5.00	1	5.00	Ongoing Activity Background: MDR at State and District level is held regularly as per MDSR guidelines. Current Status: 93% of reported maternal deaths are reviewed at district level. Proposal: Budget Proposed @ Rs. 10,000 per district per year for 30 districts & Rs.2,00,000 for State level per year as per MDSR guideline Justification For increasing provision for Rs.1.00 lakhs to Rs.2.00 lakhs for State level meeting: 4 times confidential review meeting attended by Experts from MCHs/ Programme Officers etc., 4 times State Monitoring and Review Committee attended by Programme Officers, experts from MCH & District MDR Nodal Officers and 1 State Task force meeting are being conducted with this provision of Fund.
9.2.3	Mobility cost to Family Members of Maternal Death case to attend Collector Review Meeting	@Rs.200/- per person for 2 person	400	0.00	890	3.56	890	3.56	Ongoing Activity Background: Sample maternal death cases are reviewed by District collector in the presence of family members Proposal: During each year (i.e. 2024-25 & 2025-26) the total estimated deaths are 989 (SRS 119) and expected to be covered 90% i.e., 890 numbers. Budget proposed for mobility cost to 2 nos. of family members (@200/- each) of deceased mother to attend Collector Review meeting at district level - (@Rs.200/- per person x 2 persons)
9.2.4	ASHA incentive on confirmation of maternal death	Per case	200	0.00	692	1.38	692	1.38	Ongoing Activity Background: Inorder to ensure 100% reporting of all maternal death cases, ASHAs are incentivised for reporting of maternal death cases. ASHA will inform all women death within the age group of 15-49 yrs and for confirm maternal death cases ASHA will get incentive of Rs.200/-. Status: During the year 2022-23, 495 cases have been informed by ASHAs. Proposal for 2024-25 & 2025-26 Total Expected Maternal Deaths 989 each year as per SRS data , budget proposed for 70% of total MDs : 692 cases will be informed by ASHA
9.3	Printing of MDR formats			-		0.29		0.29	Printing of Maternal Death Surveillance & Response (MDSR) formats are required to ensure regular and timely reporting from various levels
9.3.1	Annexure-4 for facility based investigation	Per Unit	3	0.00	692	0.02	692	0.02	Annexure-4 for facility based investigation (1 per facility maternal death) for 692 no. of deaths (70% of total expected death of 989 nos.) @ Rs. 3/- X 692nos.=Rs.2076/-
9.3.2	Annexure-5 for community level investigation	Per Unit	5	0.00	989	0.05	989	0.05	Annexure-5 for community level investigation for all maternal death for 989 no. of deaths (@ Rs. 5/- X 989 = Rs.4945/-
9.3.3	Annexure-6 for all maternal death	Per Unit	2	0.00	989	0.02	989	0.02	Annexure-6 for all maternal death for 989 no. of deaths (@ Rs.2/- X 989=Rs.1978/-) Maternal Near Miss Review format
9.3.4	Annexure-1 for all near miss cases	Per Case	4	0.00	5000	0.20	5000	0.20	Annexure-1 for all near miss cases for 5000 formats (@ Rs. 4/- X 5000=Rs. 20,000/-)

D. B. / 15/3/2024

S.No.	Scheme/ Activity	Approval in 2024-26							
		Unit of Measure	Unit Cost (Rs)	Unit Cost (Rs. Lakhs)	FY 2024-25		FY 2025-26		State's Remarks
					Quantity/ Target	Budget (Rs. Lakhs)	Quantity/ Target	Budget (Rs. Lakhs)	
9.4	MDR review by adjacent district MDR committee	Per visit per district p.m.	15000	0.15		-			Budget Dropped as per NPCC Recommendation. Required To be met out of State specific Scheme SAMpuRNA. New Activity (implemented through other State budget funding)- MDR review by adjacent district's MDR committee Background: As per Govt notification no. 29536 dated 22.12.22, State has issued the following instructions to be followed scrupulously regarding conduct of maternal death enquiries by district MDSR committees of the State. 1. The maternal death enquiry pertaining to a particular district are being conducted by the MDR committee of its adjacent district, including one member from District Legal Services Authority (DLSA) and HOD/representative of the HOD from the obstetrics and Gynecology department of the nearest medical college. 2. The maternal death enquiry by the committee is to be completed within 60 days of occurrence of the incident. 3. While conducting enquiry, the committee takes into consideration the medical and technical facilities available in the health facility at the time of occurrence of the incident. This review is over and above the review mandate of MDSR guideline. In order to support the inter district visits budget is required for holding the MDR meeting s and mobility cost
10	Comprehensive Abortion Care					105.75		92.05	Status : Presently 290 Public Health Facilities are in readiness with trained manpower, Drugs and Equipment to provide Services
10.1	Equipment (MVA /EVA) for Safe Abortion Services	Per unit	3000	0.03	650	19.50	670	20.10	MVA equipment for 2024-25: 30% of supplied MVA will be replaced which in non functional condition that is – 575 numbers + 75 numbers will be for newly trained CAC MOs (To be distributed in the training)= Total- 650 MVA equipment for 2025-26: 30% of supplied MVA will be replaced which in non functional condition that is – 575 numbers + 95 numbers will be for newly trained CAC MOs (To be distributed in the training)= Total- 670
10.2	Drugs for Safe Abortion (MMA)	Per pack	40	0.00	10650	4.26	10650	4.26	Ongoing Activity Drugs Specification : Misoprostol 4 Tablets (200 Mcg) + Mifepristone 1 Tablet (200 mg) comb pack Level at which the item would be used : CHC/ SDH/ DH Total pregnant women - 665678 (reported) 10% of PW - 66567 (Expected for abortion) Expected Induced abortion (40% of expected abortion cases) - 26626 Expected abortion by Medical Method (MMA) 40% of Expected abortion = 10650
10.3	Training & Capacity Building								

D. B. / 15/3/2024

S.No.	Scheme/ Activity	Approval in 2024-26							
		Unit of Measure	Unit Cost (Rs)	Unit Cost (Rs. Lakhs)	FY 2024-25		FY 2025-26		State's Remarks
					Quantity/ Target	Budget (Rs. Lakhs)	Quantity/ Target	Budget (Rs. Lakhs)	
10.3.1	TOT on Safe Abortion Services	Per person	8000	0.08	8	0.64	8	0.64	Ongoing activity Background: ToT for CAC training is conducted in designated training venue with batch size of 8 comprising of 4 O & G spl and 4 nursing officers who will provide 12 days CAC training in the district training venue. Status: State Level 3 days refresher on safe abortion services (CAC) for 4 O&G Spl. & 4 SNs. (4 Teams) . Proposal for 2024-25: 8 persons (1 batch) Proposal for 2025-26: 8 persons (1 batch)
10.3.2	CAC certification Training of MBBS Doctors (2 Doctors for 12 days + 2 SNs for 6 days per batch) twelve working days at 5 CAC Training Venues. (Regional Level)	Per Person	21000	0.21	120	25.20	160	33.60	Background : CAC certification training of MBBS doctors As per key deliverable the State has prospective target for funtionalising 361 facilities. The target of up to 2022-23 is 290 facilities for providing CAC services with MVA, EVA & MMA and trained providers is set as per key deliverables. Current Status: 390 facilities are in readiness (with drugs, equipments & trained manpower) Proposal: Training for 60 MBBS doctors and 60 Nursing Officers from same facility. Proposed for the year 2024-25:60+60=120 Person Proposed for the year 2025-26: 80+80= 160 person
10.3.3	Refresher training (3 days) on CAC for already MTP Certified Doctors / OG Spl along with SNs including MVA /EVA/MMA - at 5 CAC Training Venues. (Regional Level)	Per Person	5000	0.05	30	1.50	30	1.50	Background: OG spl fare provided refresher training on CAC for confidence building and update in CAC programmed. Status: State load: 572 (290 OG+ 172 MTP Trained MOs + 110 SNs- 2015-16) Target: 3 Doctors & 3 SNs per batch. Duration 3 days. Proposed load for 2years: 60 persons Load of 2024-25: 30person (15 MO &15 NO) Load of 2025-26: 30person (15 MO &15 NO)
10.3.4	3 days MMA training of MBBS doctors from PHC level at State level	Per Person	7500	0.08	90	6.75	70	5.25	Ongoing Activity Background: MMA training will be provided to all MBBS doctors posted in PHC level in both Urban and rural facilities. Status: 109 MBBS Doctors are trained in MMA Target for the year 2024-25: 90 MBBS Doctors Target for the year 2025-26: 70 MBBS Doctors



S.No.	Scheme/ Activity	Approval in 2024-26							
		Unit of Measure	Unit Cost (Rs)	Unit Cost (Rs. Lakhs)	FY 2024-25		FY 2025-26		State's Remarks
					Quantity/ Target	Budget (Rs. Lakhs)	Quantity/ Target	Budget (Rs. Lakhs)	
10.4	Incentive for accompanying MTP case for surgical intervention	Per ASHA	150	0.00	7988	11.98	7988	11.98	Ongoing Activity Background: ASHA is incentivized for accompanying the PW for MTP through surgical method. Status: During 2022-23, 8806 number of cases have been accompanied by ASHA for Surgical MTP Proposal Total reported Pregnancy: 665678 Total expected abortion: 66567 (10% of total reported pregnancy) Induced Abortion: 26626 (40% of expected abortion) Surgical Abortion: 15976 (60% of expected induced abortion) Medical Method: 6390 (40% of expected induced abortion) Deliverables - Accompanied by ASHA to CAC centers for MTP by trained doctor through MVA/EVA Estimating that 50% of the Surgical CAC cases i.e. 7988 will be accompanied by ASHA including Urban facilities.
10.5	Incentive for accompanying for MTP case through medical method	Per ASHA for 2 visits	300	0.00	3834	11.50	3834	11.50	Ongoing Activity Background: ASHA is incentivized for accompanying the PW for MTP through medical method for two times i.e. Day-1 & 3 for MTP by MMA Status: During 2022-23, 6870 number of cases have been accompanied by ASHA Total reported Pregnancy: 665678 Total expected abortion: 66567 (10% of total reported pregnancy) Induced Abortion: 26626 (40% of expected abortion) Surgical Abortion: 15976 (60% of expected induced abortion) Medical Method: 6390 (40% of expected induced abortion) Estimating that 3834 cases i.e. 60% of abortion through MMA (6390) will be accompanied by ASHA.
10.6	IEC/BCC activities under CAC Services								
10.6.1	CAC poster (sun-board) on MMA (Medical Method of Abortion)	Lumpsum	1250000	12.50	1	12.50			New Activity (Proposed as per Gol communication) Background: In view of amendment of MTP act the singes and IEC materials have been revised which is to be printed Proposal: 2024-25 1. Signage's for CHC and above facilities: @1 per facilities (Odia and English) Budget: @Rs.400/- per unit X 500nos = Rs.2.00 lakhs 2. Sun board (2X3 feet) for PHC and above facilities: @1 per facilities (in Odia) Budget: @Rs.400/- per unit X 2000 nos = Rs.8.00 lakhs 3. Printing of Leaflet for ASHA: @1 per ASHA Budget: @Rs.5/- per leaflet X 50000 = Rs.2.50 lakhs
10.7	Printing under Comprehensive Abortion Care Services			-		-		-	

D. B. G.
15/3/2024

S.No.	Scheme/ Activity	Approval in 2024-26							State's Remarks
		Unit of Measure	Unit Cost (Rs)	Unit Cost (Rs. Lakhs)	FY 2024-25		FY 2025-26		
					Quantity/ Target	Budget (Rs. Lakhs)	Quantity/ Target	Budget (Rs. Lakhs)	
10.7.1	Consent Form –C	Per Boolket	20	0.00	1692	0.34	1692	0.34	Consent Form –C (1 booklet 104 pages)-1692 booklets (To be printed in Odia & English both side) Budget: @ 20/- X 1692= Rs. 34000/-
10.7.2	RMP Opinion Form	Per Boolket	50	0.00	1807	0.90	1807	0.90	RMP Opinion Form up to 20 weeks (1 booklet 104 pages)- 1692 booklets @Rs. 50/- X1692 unit RMP Opinion Form (from 20 - 24 weeks: Form-E) for 94 FRUs & 6 MCH facilities (100) and for refresher trainees (15)=Total 115 (1 booklet 204 pages)- 115 booklets (@Rs. 50/-X115nos)
10.7.3	Form-II	Per Boolket	50	0.00	750	0.38	750	0.38	1 booklet 100 pages, 1 original page, 612 booklets (@Rs. 50/- X 750= Rs. 37500/-)
10.7.4	Admission register Form-III	Per Boolket	75	0.00	800	0.60	800	0.60	Admission register Form-III (1 booklet 150 pages, 1 original page)-785 booklets (@ Rs. 75 X 800)
10.7.5	Evacuation Register	Per Boolket	75	0.00	1000	0.75	1000	0.75	Evacuation Register (1 booklet 210 pages, 1 original page)-1000 booklets (@ Rs. 75/- X 1000)
10.7.6	MMA card (In Odia)	Per Card	1	0.00	25000	0.25	25000	0.25	MMA card (In Odia) - 25000 cards (@ Rs. 1/- X 25000=25000/-)
10.7.7	Printing of CAC Service Delivery Guidelines	Per Unit	400	0.00	600	2.40			New Activity Background: Keeping in view amendment in MTP Act, the modified CAC Guidelines is to be printed. This is to be used during trainings & for reference by Programme Officers / Managers & service providers. Specification: Pages: 112 + 4 covers pages - Size: 8.3” (w) X 11”(h), Letter close size Printing: 4+4 colour Paper: 250 gsm Sinar Matte (cover) & 130 gsm (inside) Fabrication: Cover normal Lamination matte finish, perfect binding, section sewing Budget Proposed for 2024-25: @Rs.400/- per unit X 600 units = Rs.240000/- Budget Proposed for 2025-26: Not proposed
10.7.8	Printing of Provider Manual	Per Unit	600	0.01	600	3.60			New Activity Background: Keeping in view amendment in MTP Act, the modified CAC Guidelines is to be printed. This is to be used during trainings & for reference by Programme Officers / Managers & service providers. Providers manual (English) Pages: 182 text pages + 4 cover & back pages - Size : 8.25” X 11.75” Printing : 4+4 colour Paper for inside pages: 130 gsm Sinar Matt Paper Cover: 300 gsm art card Sinar Matte Binding: Spiral binding and Matte lamination on cover and back Budget Proposed for 2024-25: @Rs.600/- per unit X 600 units = Rs.360000/- Budget Proposed for 2025-26: Not Proposed

2.2/4
15/3/2024

RCH-II: Maternal Health 2024-26									
S.No.	Scheme/ Activity	Approval in 2024-26							State's Remarks
		Unit of Measure	Unit Cost (Rs)	Unit Cost (Rs. Lakhs)	FY 2024-25		FY 2025-26		
Quantity/ Target	Budget (Rs. Lakhs)				Quantity/ Target	Budget (Rs. Lakhs)			
10.7.9	Printing of MMA Provider manual	Per Unit	600	0.01	200	1.20			New Activity Background: Keeping in view amendment in MTP Act & MMA training, this provider manual is to be printed. This is to be used during trainings & for reference by Programme Officers / Managers & service providers. No of pages: 56 (including Cover Page) Printing: 4+4 colour digital printing Binding: Section sewing and Perfect binding Paper: 170 matt inside & 300 matt cover page Fabrication: Matt Lamination thermal Size: 8.5 X 11.5 Inches Budget Proposed for 2024-25: @Rs.600/- per unit X 200 units = Rs.120000/- Budget Proposed for 2025-26: Not proposed
10.7.10	Printing of CAC Operational Guideline	Per Unit	150	0.00	1000	1.50			New Activity Background: Keeping in view amendment in MTP Act, the modified CAC Guidelines is to be printed. This is to be used during trainings & for reference by Programme Officers / Managers & service providers. Pages: 16 nos. - Size: 8.50 × 11.00 in (portrait) (inch) Paper: 170gsm Sinar Matte Printing: 4+4 (front & back) Lamination: All pages both side lamination and Centre stapled Budget Proposed for 2024-25: @Rs.150/- per unit X 1000 units = Rs.150000/- Budget Proposed for 2025-26: Not proposed
11	MCH wings								Non of the facilities are eligible as per GoI norms to have MCH wing, hence not proposed.
12	FRUs					76.92		36.50	
12.1	Setting up of EmOC Training Centres	Per unit	350000	3.50		0.00			Status: 1 center functional at SCB MCH. No new centers proposed in 2024-26
12.2	Setting up of Life saving Anesthesia skills Training Centres	Per inst.	500000	5.00		0.00			Status: 1 center functional at SCB MCH. No new centers proposed in 2024-26



Approval in 2024-26									
S.No.	Scheme/ Activity	Unit of Measure	Unit Cost (Rs)	Unit Cost (Rs. Lakhs)	FY 2024-25		FY 2025-26		State's Remarks
					Quantity/ Target	Budget (Rs. Lakhs)	Quantity/ Target	Budget (Rs. Lakhs)	
12.3	TOT for EmOC	Per Batch/8 person	89293	0.89	1	0.89			<p>Background: Out of 94 designated FRUs, either O&G Spls or CEmONC Trained Doctors are available in 89 FRUs. Another 5 MBBS Doctors / Surgery Specialists require to be trained in 24wks CEmONC or Surgery Specialist Training. As required by North Eastern states Tripura, Manipur and Meghalaya and allowed by Govt of India, Odisha is organised CEmONC Training for North Eastern States at Deptt of O&G, SCB MCH, Cuttack.Due to expansion of MCH at Odisha only one Master Trainer is available at Deptt of G&G SCB MCH, Cuttack. To ensure 1:2 ratio, it is proposed that 4 Asst/ Asso Professors to be provided TOT on CEmONC Training . To Accommodate 6wks hands on training it is proposed to provide ToT of O& G Spl of DHH Bhadrak, DHH Puri, DHH Kendrapada & DHH Jagatsinghpur.</p> <p>Current Status: Due to expansion of MCH at Odisha, available Master Trainers of MCH and DHH have been transferred. only one Master Trainer is available at Deptt. of O&G SCB, MCH Cuttack.</p> <p>Proposal: To ensure the Master Trainers Pool, 4 Asst / Asso Professor of Deptt of O&G SCB, MCH, Cuttack and 4 O&G Specialists from above mentioned Districts Head Quarter Hospital. Total load: 8 person</p> <p>Duration: 3 days at Deptt of O&G, SCB MCH Cuttack with existing RPs available at MCHs.</p> <p>Proposed for 2024-25: 8 person (1batch) No requirement for 2025-26. Budget: Rs.89293/ batch of 8 person following OSH&FW, Odisha Society</p>
12.4	Training of Medical Officers in EmOC	Per participant	552000	5.52	5	27.60			<p>Background: Out of 94 designated FRUs, 89 FRUs have either O&G Spls or CEmONC Trained Doctors / Surgery Specialist in CS. So 94-89 FRUs = 5 FRUs. Total 5 MBBS Doctors to be provided 24 wks CEmONC training at Deptt. of O&G SCB MCH, Cuttack.</p> <p>Current Status: Out of 94 designated FRUs, 89 FRUs have either O&G Spls or CEmONC Trained Doctors / Surgery Specialist in CS.</p> <p>Proposal: Requirement of 5 MBBS Doctors to be provided 24 wks CEmONC training at Deptt. of O&G SCB MCH, Cuttack.</p> <p>Target for 2024-25: 5 MBBS Doctors (1 Batch) No Target for 2025-26 Budget: 27.60 Lakh for 24 Wks (6month) of 8 person (Rs.5,52,000/ person) following Govt of India 24 Wks CEmONC Norm.</p>

D. B. S.
15/3/2024

Approval in 2024-26									
S.No.	Scheme/ Activity	Unit of Measure	Unit Cost (Rs)	Unit Cost (Rs. Lakhs)	FY 2024-25		FY 2025-26		State's Remarks
					Quantity/ Target	Budget (Rs. Lakhs)	Quantity/ Target	Budget (Rs. Lakhs)	
12.5	TOT for Life Saving Anesthesia Skills training	Per Batch/8 person	89293	0.89	1	0.89			Background: Our of 94 designated FRUs 79 FRUs have Anesthesia Specialists or LSAS trained doctors. So 15 MBBS Doctors need to be trained in 24 Wks LSAS Training. Only Deptt of Anesthesiology & Critical Care, SCB MCH, Cuttack is functional as LSAS training venue. Since 2007, Deptt of Anesthesiology & Critical Care, SCB MCH, Cuttack is organising LSAS Training after TOT. Due to expanation of MCH at Odisha, 4 MTs have been transferred to new MCHs and PGIMER, BBSR, only 2 Master Trainers are available at Deptt of Anesthesiology & Critical care, SCB MCH, Cuttack. To maintain 1:2 ratio of Master Trainers (MTs), Deptt of Anesthesiology & Critical care, SCB MCH, Cuttack requests for another 4 MTs. At district level MTs for hands on training are transferred to different MCs. To accommodate 6 Wks Hands on Training at DHH level, following Anesthesia Specialists of DHH & Capital Hospital BBSR need ToT. Current Status: 2 Master Trainers are available at Deptt of Anesthesiology & Critical care, SCB MCH, Cuttack. Proposal: So total Load of the of the state- 2 Asst. Professors, 2 Asso. Professors of MCH & 4 Anesthesia Specialists from Capital Hospital, BBSR, DHH Puri, DHH Bhadrak and DHH Kendrapada need to be created as MTs . Total Load: 8 Anesthesia Spl. Duration: 3 days at Deptt. of Anaes. & Critical Care SCB MCH Cuttack (state level Norm) with existing RPs available at different MCHs.
12.6	LSAS training (24 weeks)	Per Participant	552000	5.52	8	44.16	6	33.12	Total Load - 30 FRUs (Delivery having More than 300 pm) x 3 person=90 + rest 64 FRUs x 1 person- 64= 154 person. Existing: Regular Anesthsist=22 LSAS at FRU: 72 LSAS trained available in 68 FRUs, out of 94 FRUs. Total Trained LSAS Doctors available in both FRUs & Non FRUs= 94 persons. 55 LSAS trained Doctors gone for PG, SR and Administrative post. Remaining training Load : 39 Ach till Mar'23: 10 persons Projected Ach. 2023-24: 6 person Training load for 2024-26: 10 persons for 6 months. Load for 2024-25: 8 persons & Load for 2025-26: 6 person
12.7	LSAS training (Refresher training of MOs)	Per participant	25000	0.25	8	2.00	8	2.00	Two weeks refresher training of LSAS trained doctors along with intubation at MCHs - Deptt. of Anesthesiology MKCG & SCB MCH. Justification: LSAS trained doctors posted at FRUs require hands-on training in integration to manage the patient in emergency situation at FRU level. Total requirement : 91 LSAS trained doctors are available at FRUs till Nov.2021. and 3 MBBS doctors are continuing 18 weeks LSAS training. Batch Size: @ 4 persons per Batch Load for 2024-25: 8 persons Load for 2025-26: 8 persons

D. B. Singh
15/8/2024

S.No.	Scheme/ Activity	Approval in 2024-26							
		Unit of Measure	Unit Cost (Rs)	Unit Cost (Rs. Lakhs)	FY 2024-25		FY 2025-26		State's Remarks
					Quantity/ Target	Budget (Rs. Lakhs)	Quantity/ Target	Budget (Rs. Lakhs)	
12.8	CS & Management of Basic complication for Surgery Spl.(24 working days)	2/batch	137500	1.38	1	1.38	1	1.38	State is planning CS for surgery Spl. As per GoI Guideline at SCB, MCH Cuttack. In place of EmOC Trg. Status: Target 2022-24: 8 person (4 batches) Projected Ach. till March 2024: 4 persons Proposed for 2 years (2024-25 & 2025-26: 4 person (2 batches) Load for 2024-25: 1 batch Load for 2025-26: 1 batches
13	HDU/ICU - Maternal Health					0.00		0.00	
13.1	Equipment for Obstetric ICUs/ HDUs (as per operational guidelines of ICUs and HDUs, 2017)	Lumpsum		0.00		0.00			Background: Obstetric HDUs: Functional-5 (DHH Keonjhar, DHH Kandhamal, DHH Bhawanipatna, Capital Hospital Bhubaneswar & DHH Dhenkanal) (Obstetric HDUs proposed during 2023-24 i.e DHH Puri is under process). No New Proposal in this year Hybrid ICUs: Functional-2 (SCB MCH and MKCG MCH) Target 21-22 - 2- (VSS MCH and FM MCH) are not yet functional No New Proposal in this year
13.2	Recurring cost for Obstratic HDU			0.00		0.00			- Recurring Cost of Obstetric HDUs to be met out of CCBH cost (PM ABHIM)
14	Labour Rooms (LDR + NBCCs)					549.86		705.56	
14.1	Setting up of SBA Training Centres	Per inst.	300000	3.00		0.00			Current Status: 49 sites are functional across 30 districts. Another 16 sites need to be strengthened & thus proposed under NHM PIP 2024-25 (Proposed under FMR HSS.10 , SL. No-191)
14.2	TOT for SBA	20/batch	100000	1.00	2	2.00			Status: Target 2022-23: 2 Batch (20/ batch) Ach. 2023-24: 1 batch (Proposed Ach.) New Proposal: - To crate resource pool of SAB trainers at 64 SAB Training Venues 50 RPs of OG SPI, Paed Spl & Sr Nurse Trainers pool may be required. So Total Load for 2 years: 2 batches Proposed for 2024-25 :2 batches (20 Person) Requirement due to transfer and retirement.



Approval in 2024-26									
S.No.	Scheme/ Activity	Unit of Measure	Unit Cost (Rs)	Unit Cost (Rs. Lakhs)	FY 2024-25		FY 2025-26		State's Remarks
					Quantity/ Target	Budget (Rs. Lakhs)	Quantity/ Target	Budget (Rs. Lakhs)	
14.3	21 days SBA training at District level	Per participant	26280	0.26	874	229.69	817	214.71	<p>Ongoing Activity</p> <p>Status: 21 days SBA training of SNs, ANM, LHV & AYUSH MOs have been saturated of all DHH, SDH & CHC)</p> <p>Background: As per the status till July 2023 total 4818 Nursing Officers (CHOs) have been posted at 5400 SHC- HWC and another 1288 CHOs will be posted at Head Quarter PHC- HWC during 2023-24 & 2024-25.</p> <p>Total State load SC HWCs: 6688 Nursing Officers (5400 CHOs+1288 CHOs of HQ PHC- HWC).</p> <p>Total State load of SNs of PHC HWCs= 1532 SNs (1288 (R) + 116 (UPHC) + 128 UHWC)= 1532 SNs (@1 SN / PHC HWC).</p> <p>Status: Target for 2022-23: 1200 for 64 SAB trg Sites (@3 person Avg. / venue) Target for 2023-24: 1200 for 64 SAB trg Sites (@3 person Avg./ venue) Ach. during 2022-23: 826 (as of Mar'23). Projected ach. during 2023-24: 1000 person.</p> <p>Though there are limited SAB Trg. Venues at district level, Districts may conduct integrated 21 days SAB Training of Staff Nurses, CHOs, AYUSH Doctors, ANMs & LHVs with 21 days SBA training of SNs at District level (FMR Code 9.5.1.6) as per the priority delivery load .</p> <p>Proposed load for 2 years: 1691 Persons (Staff Nurses, CHOs, AYUSH Doctors, ANMs & LHVs)</p> <p>Target for 2024-25: 874 for 64 SAB trg Sites (@3 person Avg. / venue) Target for 2025-26: 817 for 64 SAB trg Sites (@3 person Avg./ venue) Revised Unit Cost: 21 days structured in 3 phases (@7days / phase) including printing of training module</p>
14.4	3 days SBA refresher training for ANMs	Per batch	64896	0.65	143	92.80	143	92.80	<p>New Activity: proposed as per Gol remarks in NPCC</p> <p>No. of ANMs received SBA training till date: 8570</p> <p>ANM targeted for refresher training: 80% of trained ANM i.e. 6856 ANMs</p> <p>50% of ANM will be covered in FY 2024-25 & rest will be covered in 2025-26</p> <p>Total Batches planned: 286 batches (24 ANMs per batch)</p> <p>Proposal for FY 2024-25: 143 batches Proposal for FY 2025-26: 143 batches</p>
14.5	TOT for BEmOC training	Per institution		0.00		0.00		-	BEmOC training centre is functional at 3 old MCHs. No new proposal in 2024-26.

D. B. / 15/3/2024


Approval in 2024-26									
S.No.	Scheme/ Activity	Unit of Measure	Unit Cost (Rs)	Unit Cost (Rs. Lakhs)	FY 2024-25		FY 2025-26		State's Remarks
					Quantity/ Target	Budget (Rs. Lakhs)	Quantity/ Target	Budget (Rs. Lakhs)	
14.6	BEmOC training for MOs/LMOs	Per Person	25865	0.26	350	90.53	350	90.53	Status: CumulativeTrained Doctors 1481 till march 2023. Proposal : 10 days BEmOC Training of MBBS Doctors from 1412 AB HWC of R+U Target: 1412 Doctors Target for 2024-25: 350 Doctors Projected Ach Till Mar'24: 270 person Total target taken 700 MBBS Doctors for next 2 years in 5 Venues (3MCH, Cap Hospital & PRM MCH Baripada) Load for 2024-25: 350 persons Target for 2025-26: 350 persons
14.7	TOT for Dakshta	15/batch	150000	1.50	3	4.50	1	1.50	Proposal for 2024-25: 5 days ToT for Dakshta Training (@One ToT per MCH X 3 MCH) i.e. MKCG MCH, VIMSAR, MCH & SLN MCH Total : 3 batches Proposal for 2025-26: 1 batch state level
14.8	DAKSHTA training	15/batch	60210	0.60	6	3.61	15	9.03	3 days District level Training of MCH/DHH & Facility level service providers (LR & OG ward) Proposed in 3 MCHs i.e. MKCG MCH, VIMSAR, MCH & SLN MCH Load for 2024-25:6 batches (2 batch per MCH). Load for 2025-26: 15 batches (in 15 districts)
14.9	Onsite Mentoring for DAKSHATA	per visit	2000	0.02	486	9.72	486	9.72	Mentoring visit proposed for Non FRU CHC s having more the 120 delivery per annum. 243 facilities identified having more than 120 delivery per annum. Each facility given 4 visits in a year. Total facilities Identified :243 No of visits = 243 * 4 = 972 visits Cost for each visit @2000 = 972XRrs.2000= 1944000, Budget proposed for 50% of visit i.e. 486* 2000 = Rs.9.72 lakhs Target for 2024-25: 486 No. of visits Target for 2025-26 : 486 No. of visits
14.10	Disposable Kelley's Pad	Per Kelley's Pad	50	0.0005		-	340530	170.27	Proposal for 2024-25: Not proposed as procurement of 2023-24 will be completed by Mar'24 & the same stock will be used during 2024-25. Proposal for 2025-26: Proposal for all institutional delivery cases i.e 681059 at public health institutions. Kelleys pad is one of the impartment labour requirement. The reusable Kelleys pad is not very convenient for decontaminating and cleaning as a result of which the purpose of use kelleys pad is often not fulfilled. However the disposable Kelleys pad can be provided for every delivery case which will satisfy the purpose of kelleys pad. it can be readily used for every delivery even in the busiest labour room. The disposal of kelleys pad will be done following the BMW rules. Total no. of expected delivery in public facility : 681059 Proposed for 50% of expected deliveries @1 per delivery : 340530



RCPT - Maternal Health 2024-26									
S.No.	Scheme/ Activity	Approval in 2024-26							
		Unit of Measure	Unit Cost (Rs)	Unit Cost (Rs. Lakhs)	FY 2024-25		FY 2025-26		State's Remarks
Quantity/ Target	Budget (Rs. Lakhs)				Quantity/ Target	Budget (Rs. Lakhs)			
14.11	Reusable patients gown for delivery cases	Per Gown	300	0.0030	4411	13.23	4411	13.23	Ongoing Activity Use of patients gown for all delivery cases will reduced incidence of sepsis as in many rural area the delivery cases usages old and turn out clothes due to risulalestic and cultural tabuoos. The provision of sterials / autoclave gown will at least provide asepsis clothing to the delivery cases during the stay at hospital. this will also reduced cross infection scope. Provision : Per day delivery of expected delivery (732093) : 2005 * 2 gown + 10% buffer = 4411 gowns
14.12	Logistics for Birth Companion Scheme								Ongoing Activity
14.12.1	For MCHs	Per unit	40000	0.4000	14	5.60	14	5.60	1. @Rs. 40,000/- per MCH (Reusable Gown - @ Rs 300X 100nos. = 30000, Slipper Rs. 10000/-) for 14 MCH = Rs. 5,60,000
14.12.2	For DHHs	Per unit	20000	0.2000	22	4.40	22	4.40	2. @ Rs. 20,000/- per DHH (Reusable Gown - @ Rs 300X 50nos. = 15000, Slipper Rs. 5000/-)for 22 DHH = Rs. 4,40,000
14.12.3	For SDHs & CHCs	Per unit	10000	0.1000	62	6.20	62	6.20	3. @ Rs. 10,000/- per SDH and CHC (Reusable Gown - @ Rs 300X 20nos. = 6000, Slipper Rs. 4000/-) for 62 facilities = Rs. 6,20,000
									Total- Rs. 16.20 lakhs per Annum
14.13	Procurement of NASG kit	Per Kit	6000	0.06	483	28.98	483	28.98	New Activity Background: NASG kits have been procured ans supplied to delivery points, medical colleges and 102/108 ambulances. These kits are used for management of PPH and can be used during transportation of referral PPH cases to higher facilities. Current Status: The NASG garment was procured during 2017-18 from State budget Distribution Status: Supplied to Health facilities /DPs- 770 Supplied to Ambulances- 420 Proposal for additional procurement: No of facilities conducting delivery- 860 Total number of ambulances- 1124 Additional required for MCH (@ 3), DHH (@ 5) & SDH (@2) = 172 Requirement: Balance delivery point facilities to be supplied NASG kit- 860-770= 90 No. of ambulances to be supplied NASG kit- 704 Additional supply to high delivery load facilities - 172 Total kits to be procured- 966 Target for 2024-25- procurement of 483 kit @Rs.6000/- per kit target for 2025-26- procurement of 483 kit @Rs.6000/- per kit
14.14	Printing of Labour Room register	Per Unit	300	0.00	2052	6.16	2052	6.16	Ongoing Activity Labour Room register for delivery points as per MNH toolkit. Each register will cost @ Rs. 300 inclusive of binding. Each Register will have 500 pages. Printing proposal is given for 2052 Registers. (@ Rs. 300/-X 2052 = Rs. 615600/-)



S.No.	Scheme/ Activity	Approval in 2024-26							
		Unit of Measure	Unit Cost (Rs)	Unit Cost (Rs. Lakhs)	FY 2024-25		FY 2025-26		State's Remarks
					Quantity/ Target	Budget (Rs. Lakhs)	Quantity/ Target	Budget (Rs. Lakhs)	
14.15	Printing of Delivery Case sheet	Per Unit	7	0.00	749165	52.44	749165	52.44	Delivery Case sheet : Delivery Case sheet with partograph overleaf for all institutional delivery cases in public health institutions (681059 expected deliveries + 10% (68105) buffer= 749165) – (@Rs. 7/-X 749165 = Rs.5244154/-)
15	LaQshya					254.24		337.21	Ongoing Activity: Background: To improve the quality of labour room and OT services, the LR and OT will be LaQshya certified. State has taken target of 98 facilities. Target for 2022-23: Labour Room- 51/ OT: 51 Target for 2023-24: Labour Room: 24/ OT: 24 Target for 2024-25: Labour Room: 23/ OT: 23 Target for 2025-26: Labour Room: 30/ OT: 30 Current Status: Out of the target of 98 LR and 98 MOT, by August 2023, 24 LR and 23 MOT have been nationally certified.
15.1	Mentoring visit by State team	Per Visit	9800	0.10					Budget to be met out of SI.No. 7_Surakshit Matritva Aashwasan (SUMAN) under CoE MH & SUMAN
15.2	Mentoring by district coaching team	Per Visit	2700	0.03	92	2.48	120	3.24	Background: The district coaching team will visit the LaQshya targeted facilities atleast quarterly once. Current Status: Last year 38 facilities have been visited more than once by district coaching team for providing mentoring support for LaQshya certification Proposal: 2024-25 Total Targeted institutions: 23 and proposed one institution to be visited 4 times (two visits for LR & MOT) in a year by mentor. Total visit per annum - 23*4 = 92 Proposal: 2025-26 Total visit per annum - 30*4 = 120
15.3	Incentives as per LaQshya guideline					218.40		289.20	Status of National level LaQshya Certification before 2023-24 Total LR certified: 20 (DHH-15, SDH-3, CHC-2) Total OT certified: 19 (DHH-15, SDH-3, CHC-1) To be Certified during 2024-25 Total LR : 24 (MCH-1, DHH-13, SDH-6, CHC-4) Total MOT :24 (MCH-1, DHH-13, SDH-6, CHC-4) Target of National level LaQshya Certification before 2025-26 Total LR certified: 68 (MCH-4, DHH-32, SDH-18, CHC-14) Total OT certified: 67 (MCH-4, DHH-32, SDH-18, CHC-13) (As all the LR/MOT of co located DHH with MCH will be considered as LR/MOT of DHH not MCH because the MCH will function in separate building)
15.3.1	Incentives for certification of current certified institutions:								Budgeted 60% in 2024-25 Budgeted 60% in 2025-26
15.3.1.1	For MCH LR	Per LR	600000	6.00	1	3.58	4	14.22	MCH: @Rs.6.00 lakhs per deppt.
15.3.1.2	For MCH OT	Per OT	600000	6.00	1	3.58	4	14.22	MCH: @Rs.6.00 lakhs per deppt.
15.3.1.3	For DHH LR	Per LR	300000	3.00	28	50.12	32	56.89	LR: @Rs.3.00 lakhs per LR
15.3.1.4	For DHH OT	Per OT	300000	3.00	28	50.12	32	56.89	OT: @ Rs. 3.00 lakhs per OT
15.3.1.5	For SDH LR	Per LR	200000	2.00	9	10.74	18	21.33	LR: @Rs.2.00 lakhs per LR


15/3/2024

S.No.	Scheme/ Activity	Approval in 2024-26							
		Unit of Measure	Unit Cost (Rs)	Unit Cost (Rs. Lakhs)	FY 2024-25		FY 2025-26		State's Remarks
					Quantity/ Target	Budget (Rs. Lakhs)	Quantity/ Target	Budget (Rs. Lakhs)	
15.3.1.6	For SDH OT	Per OT	200000	2.00	9	10.74	18	21.33	
15.3.1.7	For CHC OT	Per LR	200000	2.00	6	7.16	14	16.59	
15.3.1.8	For CHC OT	Per OT	200000	2.00	5	5.97	13	15.41	OT: @ Rs. 2.00 Lakhs per OT
15.3.2	Incentives for certification of proposed institutions			0.00				0.00	Proposal for certification 2024-25: Total LR certified: 24 (MCH-3, DHH-4 SDH-9, CHC-8) Total OT certified: 24 (MCH-3, DHH-4 SDH-9, CHC-8) Proposal for certification 2025-26: LR : 30 (SDH-10, CHC-20) M OT : 31 (SDH-10, CHC-21) Budgeted 60% in 2024-25 Budgeted 60% in 2025-26
15.3.2.1	For MCH LR	Per LR	600000	6.00	3	10.74		0.00	MCH: @Rs.6.00 lakhs per deptt.
15.3.2.2	For MCH OT	Per OT	600000	6.00	3	10.74		0.00	MCH: @Rs.6.00 lakhs per deptt.
15.3.2.3	For DHH LR	Per LR	300000	3.00	4	7.16		0.00	LR: @Rs.3.00 lakhs per LR
15.3.2.4	For DHH OT	Per OT	300000	3.00	4	7.16		0.00	OT: @ Rs. 3.00 lakhs per OT
15.3.2.5	For SDH LR	Per LR	200000	2.00	9	10.74	10	11.85	LR: @Rs.2.00 lakhs per LR
15.3.2.6	For SDH OT	Per OT	200000	2.00	9	10.74	10	11.85	OT: @ Rs. 2.00 Lakhs per OT
15.3.2.7	For CHC LR	Per LR	200000	2.00	8	9.55	20	23.70	LR: @Rs.2.00 lakhs per LR
15.3.2.8	For CHC OT	Per OT	200000	2.00	8	9.55	21	24.89	OT: @ Rs. 2.00 Lakhs per OT
15.4	State and National assessment for LaQshya certification								New Activity Proposed after discussion with Quality Assurance Team
15.4.1	State level assessment of MCH, DHH and SDH	Per MCH/ DHH/ SDH	89500	0.90	2	1.79	4	3.58	
15.4.2	State level assessment of CHCs	Per CHC	63000	0.63	10	6.30	10	6.30	
15.4.3	National level assessment of MCH, DHH and SDH	Per MCH/DHH/SDH	210000	2.10	3	6.30	3	6.30	
15.4.4	National level assessment of CHCs	CHC	146000	1.46	6	8.76	7	10.22	
15.5	State level assessment for LaQshya surveillance							-	
15.5.1	State level assessment of MCH, DHH and SDH	Per MCH/DHH/SDH	89500	0.90	10	8.95	17	15.22	
15.5.2	State level assessment of CHCs	Per CHC	63000	0.63	2	1.26	5	3.15	



RCH FY Material Health 2024-25

S.No.	Scheme/ Activity	Approval in 2024-26							
		Unit of Measure	Unit Cost (Rs)	Unit Cost (Rs. Lakhs)	FY 2024-25		FY 2025-26		State's Remarks
					Quantity/ Target	Budget (Rs. Lakhs)	Quantity/ Target	Budget (Rs. Lakhs)	
16	Implementation of RCH Portal/ANMOL/MCTS	Per ANM	850	0.0085	7236	442.84	7236	442.84	Budget Shifted from HSS-7 SI No.183 Ongoing Activity Total ANM - 6688 Rural + 548- Urban = Total 7236 Mobile / Tab / Internet charges per month @ Rs. 850/- per SC • ANMs are using their mobile for data update in different Apps & portals (ANMOL, NCD, HWC, FPLMIS, IDSP, E ASHA, U WIN, NCD portal etc) • The tablet provided to ANMs during 2018-19 does not support due to low version of Android App. Again having 2 BG RAM, the device performance is poor. • Each ANM to be provided Rs.600/- as device allowance and Rs. 250/- internet charge subject to > 85 % achievement in desired data fields. • The BDMs will validate the achievement % in each portal and approved for release of payment Detail proposal is placed at HSS-7 Other Initiatives write-up Annexure-8 : "Device allowance to ANMs" Budgeted 60% looking into expenditure trend (43% in 2022-23).
17	Other MH Components					799.85		937.19	
17.1	Incentive & Other allowance					338.36		477.20	
17.1.1	Transportation of HIV/ Syphilis combo kit to VHND sites by maintaining cold chain	Per case	75	0.00	442274	331.71	442274	331.71	Ongoing Activity Background: Under universal screening of all PW for HIV and Syphilis, screening have been started in VHSND and UHSND sessions. Hence to maintain cold chain of the combo kit AVD system is adopted for carrying the combo kit in cold chain. Hence the person supporting in AVD is provided transportation cost per session. Status: 350773 (61%) VHSND sessions were supported with AVD volunteers transportation cost Proposal: Transportation of HIV/ Syphilis combo kit to VHND sites by maintaining cold chain. Total Sessions expected to be held at VHSND: 579213 Total Sessions expected to be held at UHSND: 52608 Total Session VHSND+UHSND: 631821 AVD cost for HIV/ Syphilis Kit transportation proposed for 70% sessions : 442274 Implementing Agency: NGOs/ CBOs to be idenfied those have experience in such activity at district level.


 15/8/2024

S.No.	Scheme/ Activity	Approval in 2024-26							
		Unit of Measure	Unit Cost (Rs)	Unit Cost (Rs. Lakhs)	FY 2024-25		FY 2025-26		State's Remarks
					Quantity/ Target	Budget (Rs. Lakhs)	Quantity/ Target	Budget (Rs. Lakhs)	
17.1.2	ASHA incentive for supporting pregnant women to be in non-anemic status (HB% >11gm%)	Per case	200	0.00		-			Ongoing Activity Incentive to ASHA @ Rs. 200/- per case with following conditions. Anemic pregnant women (Hb <11 gm/dl) during initial assessment (1st or 2nd or 3rd ANC) should be non anaemic (Hb >11 gm/ dl) during 4th ANC or at the time of delivery. Proposal Total ANC Case: 665678 (reported) Expected to be Anemic: 399406 (60% of total ANC) Budget proposed: 79881 (20% of Expected anemic) Budget Not Approved
17.1.3	Mobilise and accompany suspected high risk pregnant women to ICTC or FICTC and ensure HIV and RPR testing during ANC (MH component)	Per case	100	0.00	6656	6.66	6656	6.66	Ongoing Activity Background: Suspected pregnant women mobilized for testing at ICTC/FICTC for confirmation of HIV. Status: 75% of suspected cases were provided transportation cost Expected 1% (6656) of ANC (665678) will be suspected to be reactive with WBFP Test.
17.1.4	Incentive for distribution of Misoprostol to home delivery cases	Per Home Delivery	100	0.00	2056		2056	2.06	Ongoing Activity Background: Misoprostol tablets are provided to home delivery cases in the SCs with high home deliveries. The programmed will be implemented in the SC having >=20% home delivery in HPDs. As per HMIS data 2022-23 there are 76 SCs having >=20% home deliveries. Current Status: 2650 home deliveries were provided with three misoprostol tablets during 2022-23. Proposal: For the implementation of misoprostol prog. the districts which are having >=5 nos. of SC having >=20% of home deliveries is considered. Hence, Total nos. of SC covered in 3 districts under the programmed having >=5 SCs (Kalahandi, Nabarangpur & Rayagada) with >=20% home deliveries : 72. Expected home delivery cases in the targeted SC - 2570 Targeted coverage - 80% i.e. 2056 (In Principally approved in 2024-25 & budget approved for 2025-26)
17.1.5	Incentive to ASHA for addressing high risk PNC	Per ASHA	250	0.00	0	0.00	54714	136.79	New Activity Proposal : The high risk PNC cases will be followed up by ASHA during HBNC and mobize them for facility check up. If the out come of mother and bay is healthy by 45th day then ASHA will be incentivized for her effort. Target for PNC Incentive to ASHA Budget proposed: • Total no. of deliveries- 607936 • 30% of expected deliveries to be high risk- 182380 • Budget proposed for 30% of HR PNC cases to be supported by ASHA i.e 54714 cases @Rs.250/- per case
17.2	Drugs & Supplies for Maternal Health					295.00		295.00	
17.2.1	RTI /STI drugs and consumables	Per test		0.00		0.00		-	Supply from State Budget

S.No.	Scheme/ Activity	Approval in 2024-26							State's Remarks
		Unit of Measure	Unit Cost (Rs)	Unit Cost (Rs. Lakhs)	FY 2024-25		FY 2025-26		
					Quantity/ Target	Budget (Rs. Lakhs)	Quantity/ Target	Budget (Rs. Lakhs)	
17.2.2	Glucose pouch for Screening (GDM)	Per Pouch	10	0.00	1387256	138.73	1387256	138.73	Ongoing Activity Implemented in all 30 districts. Training has been completed for all service providers Procurement - - Drugs Specification : 75gm/pouch Level at which the item would be used : SC/ PHC/ CHC/ SDH/ DH Expected Pregnancies- 665678 Expected GDM Cases (14% of Expected ANC) - 93194 No. of GDM cases requiring Metformin Tab & Inj. Insulin (3% of GDM cases) - 2795 Requirement of Glucose Pouch (75 gm) for screening (Expected PPW 665678 X 2) - 1331356 Requirement of additional Glucose pouch for PW under Metformin Tab & Inj. Insulin (@20 glucose pouch) - 55900 Total Requirement of Glucose - 1387256 @Rs.10/- per Pouch
17.2.3	Cartridge for insulin therapy (GDM)	Per Cartridge	300	0.00	5592	16.78	5592	16.78	3ml cartridge of 100 IU/ml (No. of PW x 6 cartridge for 180 days):932 x 6=5592Nos
17.2.4	Insulin pen (GDM)	Per pen	400	0.00	1052	4.21	1052	4.21	Requirement of insulin pen (1 per beneficiary): 932 Nos
17.2.5	Needles (GDM)	Per needle	13	0.00	167760	21.81	167760	21.81	Requirement of needles (1 per day x 180 days per person): 932 x180=167760 Nos
17.2.6	Misoprostol Tablet	Per Tab	1.65	0.00		-			Ongoing Activity The programmed will be implemented in the SC having >=20% home delivery in 13 HPDs. As per HMIS data 2022-23 there are 76 SCs having >=20% home deliveries. For the implementation of misoprostol prog. the districts which is having >=5 nos. of SC having >=20% of home deliveries is considered. Hence, Total nos. of SC covered in 3 districts under the programmed having >=5 SCs (Kalahandi, Nabarangpur & Rayagada) with >=20% home deliveries : 72. Expected home delivery cases in the targeted SC - 2570 Targeted coverage - 50% i.e. 1285 Total Requirement: Provisioned for 3 tablets per home delivery which is 3855 + 20% of requirement to be kept with ASHA which comes to 771 tabs. = 4626 tablets Drugs Specification : 200 Mcg To be met out of State supply



S.No.	Scheme/ Activity	Approval in 2024-26							
		Unit of Measure	Unit Cost (Rs)	Unit Cost (Rs. Lakhs)	FY 2024-25		FY 2025-26		State's Remarks
					Quantity/ Target	Budget (Rs. Lakhs)	Quantity/ Target	Budget (Rs. Lakhs)	
17.2.7	Safe Delivery Kit for HIV	Per Kit	600	0.01	2703	16.22	2703	16.22	Background: Safe Delivery Kits are required to be kept in all functional delivery kits to meet the requirement and use by the health care service providers at DP while providing services to HIV positive mother approaches for delivery as per the protocol of labour room standardization. Proposal: Specification : 1pkt/5 kit (For 4 service providers , 1 for baby) Level at which the item would be used : SC/ PHC/ CHC/ SDH/ DH (DP only) Requirement is for 486 functional delivery point @ 3 kit per DP + 220 ICTCs @ 5 kit per ICTCs + @10 kits per MCH for 14 MCH & @5 kit for BBSR Municipality Hosp.=2703 Kits The cost per kit will be around Rs 600/-
17.2.8	Inj. Ferric Carboxy Maltose	Per inj	400	0.00	24316	97.26	24316	97.26	Ongoing Activity Inj. FCM (500mg.) will be provided to severe anaemic PNC cases after delivery under the programmed. Total PNC - 607936 Proposed for expected severe anemic cases (2%) - 12158 @ 2 doses per case = 24316 Injections Initially proposed for severe anemic cases. FCM is not part of State EDL. Budget requirement: Rs. 97.26 Lakhs as per estimation of PNC severe anaemic cases
17.2.9	Disposable delivery kit	Per Kit	200	0.00		-		-	Ongoing Activity: The programmed will be implemented in the SC having >=20% home delivery in HPDs. As per HMIS up to Oct.2021 there are 179 SCs having >=20% home deliveries. For the implementation of misoprostol prog. the districts which is having >=5 nos. of SC having >=20% of home deliveries is considered. Hence, Total nos. of SC covered in 6 districts under the programmed having >=5 SCs(Gajapati, Kalahandi, Malkangiri, Nuapada Nabarangpur & Rayagada) with >=20% home deliveries : 169 SCs. Expected home delivery cases in the targeted SC - 3823 Targeted coverage - 50% i.e. 1913 The disposable delivery kit will be provided to home delivery cases those covered under misoprosol programmed. these kits to be distributed by ASHA during the distribution of misoprostol tablets. Requirement : 1913 kits The cost per kit will be around Rs 200/- . To be met out of State Supply
17.3	Training & Capacity Building					8.65		7.15	
17.3.1	TOT for RTI/STI training	30/Per batch	140000	1.40		0.00		-	90 Master trainers pool created at district level. 3 batches (@ 3 per district- O&G, Paed, Skin VD/ Med) Total 90 persons trained during 2022-23. Not proposed for 2024-26

D. B. / 15/3/2024

RTI/PT: Maternal Health 2024-26									
S.No.	Scheme/ Activity	Approval in 2024-26							State's Remarks
		Unit of Measure	Unit Cost (Rs)	Unit Cost (Rs. Lakhs)	FY 2024-25		FY 2025-26		
Quantity/ Target	Budget (Rs. Lakhs)				Quantity/ Target	Budget (Rs. Lakhs)			
17.3.2	Field Training on RTI/STI	25/batch	30000	0.30	14	4.20	9	2.70	Proposal : RTI/STI training for MOs Status: Total Load - 439 (1 MO per inst x 439 inst) Cumm Trained MO - 902 till 2021-22, Projected Ach in Mar'24: 33 batches Load for 2024-26 : New load for 1404 MOs of PHC HWCs (R+U) Duration: 2 days Load for 2024-25 : 14 batch (@ 1 batch per selected district) Load for 2025-26 : 9 batch (@ 1 batch for selected districts) Other training of LT & SN have been saturated.
17.3.3	Quality ANC and HRP management training for HW(F)	Lumpsum		0.00		0.00			- Dropped as per Recommendation of NPCC
17.3.4	Half yearly reorientation and refresher training on programmes updates on PMSMA, e PMSMA, anemia in pregnancy, GDM, hypothyroidism and maternal health indicators for ADPHO (FW), Dy Manager RCH, O G Spl at State level.	Per batch	74100	0.74	6	4.45	6	4.45	New activity Background: There is always some modification and change is various maternal health programmed guidelines which requires periodical update for the grass root level implementers. Hence reorientation and refresher training on PMSMA, e PMSMA, anemia in pregnancy, GDM, hypothyroidism and maternal health indicators is proposed for ADPHO (FW), Dy Manager RCH, O G Spl at State level. Proposal: No. of participants – 30 ADPHO FWs, 30 DMRCHs, 32 O G Spl of DHHS and 4 O & G spl MCH, 4 HMs of MCH and 2 from PGI and RGH - Total participants- 102 participants from districts and 10 from State level No. of batches – 6 ; @ 30- 35 participants per batch
17.4	IEC/BCC activities under MH					152.30		152.30	
17.4.1	Mass Media Interventions								- Ongoing Activity
17.4.1.1	Production & Advertisement through DD & local channels or scrolling	Per minute	172000	1.72	24	41.28	24	41.28	Timing: 1 minute per day for 24 days per year as per I&PR rates Cost proposed as per revised I&PR, GoO norm Telecast for e-PMSMA, MH Care etc.
17.4.1.2	Advertisement through AIR channels	Per minute	47000	0.47	12	5.64	12	5.64	Timing: 1 minute per day for 12 days in a year as per I&PR rates Cost proposed as per revised I&PR, GoO norm Broadcast for e-PMSMA, MH Care etc.
17.4.1.3	Advertisement through FM Channels	Per minute	20000	0.20	36	7.20	36	7.20	Timing: 10 minutes per day for 36 days per year Cost proposed as per revised I&PR, GoO norm Broadcast for e-PMSMA, MH Care etc.
17.4.1.4	Publicity through Print Media	Per day	100000	1.00	24	24.00	24	24.00	One time advertisement of Colour Quarter page in 2 newspaper for 12 days Cost proposed as per revised I&PR, GoO norm
17.4.2	Mid Media Interventions								- Ongoing Activity
17.4.2.1	Dynamic hoarding 4 times	Per hoarding	3000	0.03	692	20.76	692	20.76	Change of matter for hoarding @ 4 no for each district HQ and for block)
17.4.2.2	Folk show / street threator out reach pockets	Per show	5000	0.05	314	15.70	314	15.70	Need regular intervention to sensitize at grassroots @1 show per block x 314 blocks



S.No.	Scheme/ Activity	Approval in 2024-26							
		Unit of Measure	Unit Cost (Rs)	Unit Cost (Rs. Lakhs)	FY 2024-25		FY 2025-26		State's Remarks
					Quantity/ Target	Budget (Rs. Lakhs)	Quantity/ Target	Budget (Rs. Lakhs)	
17.4.2.3	Branding at SUMAN Facilities	Per Facility	4000	0.04		0.00			Ongoing Activity As per Gol Guideline following IEC materials are to be printed and displayed at SUMAN certified facilities. 1. Standee on Free services 2. Standee on Grievance 3. Banner on Free services 4. Hoarding on Free and RMC services 5. Hoarding on eligible beneficiary and free services 6. Posters 7. Hoarding on SUMAN charter on services 8. Glow board logo as Suman compliant facility (2.5 ft X 4ft) To be displayed in entrance Costing proposed- Basic Facilities @ Rs. 4000/- per unit x 1000 facilities To be met out of State specific scheme AMA Hospital Initiative
17.4.2.4	Installation of New Dynamic Hoardings (Iron Frame)	Per Hoarding	25000	0.25		0.00			Covering 382 CHC/ UCHCs in the Year 2024-25 & 141 MC(17), DHH(32), SDH (32) & OH (60) in the Year 2025-26 To be met out of State specific scheme AMA Hospital Initiative
17.4.2.5	Day celebration : Safe Motherhood Day (11 Apr), World Health Day (7 Apr) & International Safe Abortion Day (28 Sep)			-		-			Ongoing activity - Safe Motherhood Day (11 Apr), World Health Day (7 Apr) & International Safe Abortion Day (28 Sep)
17.4.2.6	At State level	Per event	100000	1.00	3	3.00	3	3.00	
17.4.2.7	At Dist level	Per event per dist	15000	0.15	90	13.50	90	13.50	
17.4.2.8	At Block level	Per event per block	2000	0.02		-		-	
17.4.2.9	PHC/SC Level		3000			-		-	Fund to be met out of IEC budget PHC/SC-HWC
17.4.2.10	Inter Personal Communication			0.00		0.00			IPC done at VHND Session and during Home Visits. No additional budget proposed.
17.4.3	Kilkari	Lumpsum	2122000	21.22	1	21.22	1	21.22	Details at RCH-1 MH Write-up Annexure
17.5	Printing activities under MH					5.54		5.54	-
17.5.1	PNC ward register	Per Unit	90	0.00	1790	1.61	1790	1.61	PNC ward register will comprise of two parts, one Mother & one Newborn. The mother & newborn register will be taken as one unit. (One for each SC DP and other DP will have register as per delivery load with each register having 300 pages). (@ Rs.90/- X 1767 = Rs.159030/-) PNC ward Register: Booklet @ 6 per MCH – 14 MCH X 6 = 84 Booklet @3 per DHH - 22 DHH X 3= 66 Booklet @ 2 per SDH - 32 SDH X 2=64 Booklet @ 2 per CHC - 374 CHC X 2 = 748 Booklet @ 2 per OH - 54 OH X 2 =108 Booklet @ 1 per PHC (Functional DP) - 102 PHC X 1=102 Booklet @1 per PHC (Promising DP) - 456 PHC X 1 = 456 Buffer (10%) -160 Total = 1628 + 162 = 1790

S.No.	Scheme/ Activity	Approval in 2024-26							
		Unit of Measure	Unit Cost (Rs)	Unit Cost (Rs. Lakhs)	FY 2024-25		FY 2025-26		State's Remarks
					Quantity/ Target	Budget (Rs. Lakhs)	Quantity/ Target	Budget (Rs. Lakhs)	
17.5.2	Referral Slip Sub Centre per Booklet	Per Booklet	30	0.00	7959	2.39	7959	2.39	Referral Slip Sub Centre per Booklet (100 pages) : Referral Booklet @ 1 per Sub Centre (rural+urban) - 6688 SC X 1 = 6688+548(urban sc)=7236 Buffer (10%) -723 Total = 7236+723=7959 (@ Rs. 30/- X 7959= Rs. 238770/-)
17.5.3	Referral Slip Inter Facility per Booklet	Per Booklet	30	0.00	1790	0.54	1790	0.54	Referral Slip Inter Facility per Booklet (100 pages): Booklet @ 6 per MCH – 14 MCH X 6 = 84 Booklet @ 3 per DHH - 22 DHH X 3= 66 Booklet @ 2 per SDH - 32 SDH X 2=64 Booklet @ 2 per CHC - 374 CHC X 2 = 748 Booklet @ 2 per OH - 54 OH X 2=108 Booklet @ 1 per PHC (Functional DP) - 102 PHC X 1=102 Booklet @ 1 per PHC (Promising DP) - 456 PHC X 1 = 456 Buffer (10%) -162 Total = 1628 + 162 = 1790 (@ Rs. 30/- X 1790 = Rs. 53700/-)
17.5.4	Referral out Register per Register (50 pages)	Per Booklet	50	0.00	1394	0.70	1394	0.70	Ongoing activity Background: This register is to be maintained for all cases those are referred to higher facility with intimation for case management Proposal: Referral out Register per Register (50 pages) : Register @ 2 per DHH/MCH - 36X2=72 Register @ 2 per SDH - 32X2=64 Register @ 1 per CHC (Functional DP) - 316X1 = 316 Register @ 1 per CHC (Promising DP) - 61X1 = 61 Register @ 1 per OH (Functional DP) - 24x1=24 Register @ 1 per OH (Promising DP) - 24X1=24 Register @ 1 per each Sub Centre (Functional DP) - 80X1=80 Register @ 1 per each Sub Centre (Promising DP) - 69X1 = 69 Register @ 1 per PHC(N) (functional DP) - 102X1 =102 Register @ 1 per PHC(N) (Promising DP) -456X1=456 Buffer (10%) - 126 TOTAL = 1268+126=1394 (@ Rs. 50/- X 1394 = Rs. 69700/-)
17.5.5	Referral In Register	Per Register	50	0.00	620	0.31	620	0.31	Ongoing activity: Background: Referral In Register is to keep record of all referred cases so that proper priority can be give during treatment Proposal: Register @ 2 per DHH/MCH - 36X2=72 Register @ 2 per SDH - 32X2=64 Register @ 1 per CHC - 374X1 = 374 Register @ 1 per OH -54X1 = 54 Buffer (10%) - 56 Total = 564+56=620 (@ Rs. 50/- X 620= Rs. 31000/-)

D. B. / 15/3/2024

RCH-1 (Maternal Health) 2024-26									
S.No.	Scheme/ Activity	Approval in 2024-26							
		Unit of Measure	Unit Cost (Rs)	Unit Cost (Rs. Lakhs)	FY 2024-25		FY 2025-26		State's Remarks
					Quantity/ Target	Budget (Rs. Lakhs)	Quantity/ Target	Budget (Rs. Lakhs)	
17.5.6	Red Card	Per Card	5	0.00		-			Ongoing activity Background: Red Card is provided to all identified high risk PW, PNC and children in the age of O-5 years. This card is provided with mark of high risk for priority treatment Proposal: Total reported PW : 665678 Expected High Risk PW : 99852 (15% of total Expected PW) Red card for expected High Risk PW : 99852 Reported U5 as per F.I. data 2022-23: 3481602 Expected Sick U5 = 10% of 3481602= 348160 Grand Total: 99852+348160=448012 Buffer: 10% (44801) Grand Total: 448012+44801= 49813 @ Rs. 5/- To be met out of State specific scheme SAMPURNA
18	State specific Initiatives and Innovations					1.72		1.72	
18.1	One week confidence building on ultrasonography training for OG spl.	2/ batch	34400	0.34	5	1.72	5	1.72	One week confidence building on ultrasonography training for OG spl. at 3 MCH & IGH, rourkela State load = 48 OG Spl .OG requires confidence building &USG machine available. Further load for 2024-26: 20 persons (10 batches) Target for 2024-25: 10 person (5 batches) Target for 2025-26: 10 person (5 batches)
	Total RCH-1 (Maternal Health)					20,818.32		21,047.14	



RCH-1_Maternal Health 2024-26

Sl. No.	Name of the District	Budget Approved		Total
		2024-26	2024-26	
1	Angul	447.83	452.28	900.11
2	Balasore	784.45	791.97	1576.41
3	Baragarh	468.27	472.04	940.31
4	Bhadrak	451.57	456.34	907.91
5	Bolangir	714.13	720.30	1434.43
6	Boudh	192.35	193.24	385.60
7	Cuttack	624.94	634.52	1259.46
8	Deogarh	98.32	98.47	196.78
9	Dhenkanal	331.73	334.98	666.72
10	Gajapati	327.37	328.90	656.28
11	Ganjam	1258.69	1270.83	2529.52
12	Jagatsinghpur	270.95	272.85	543.81
13	Jajpur	524.63	530.09	1054.72
14	Jharsuguda	193.95	195.40	389.35
15	Kalahandi	630.22	637.76	1267.98
16	Kandhamal	435.89	438.01	873.90
17	Kendrapara	367.24	371.05	738.30
18	Keonjhar	821.51	828.01	1649.52
19	Khurda	595.55	604.18	1199.73
20	Koraput	870.83	876.79	1747.62
21	Malkanagiri	406.51	408.76	815.27
22	Mayurbhanj	1149.35	1157.72	2307.07
23	Nawarangpur	770.47	776.07	1546.54
24	Nayagarh	259.43	261.57	521.01
25	Nuapada	321.22	323.26	644.48
26	Puri	441.44	443.96	885.40
27	Rayagada	533.31	538.22	1071.53
28	Sambalpur	469.40	473.91	943.31
29	Sonepur	182.97	184.45	367.41
30	Sundargarh	760.97	767.03	1528.00
31	Capital Hospital, BBSR	46.18	46.18	92.36
32	RGH, Rourkella	25.42	25.42	50.84
33	SCB MCH, Cuttack	178.67	220.72	399.39
34	MKCG, MCH Berhampur	179.24	86.02	265.26
35	VIMSAR, MCH Burla	185.61	123.32	308.93
37	Bhubaneswar CHS	9.75	9.75	19.49
38	Cuttack CHS	8.17	8.17	16.34
39	Sambalpur CHS	5.03	5.03	10.07
40	Berhampur CHS	4.03	4.03	8.06
41	Rourkella CHS	5.23	5.23	10.45
42	FM MCH, Balasore	2.27	2.27	4.54
43	BB MCH, Bolangir	1.94	1.94	3.88
44	SLN MCH, Koraput	4.86	2.05	6.91
45	PRM MCH, Mayurbhanj	2.75	2.75	5.51
46	SJ MCH, Puri	1.55	1.55	3.10
49	State	4452.14	4659.73	9111.87
Total		20818.32	21047.14	41865.46

Handwritten signature
15/8/24



NHM PIP

2024-26

Programme Implementation Plan

RCH-2
PC & PNDT Act

RCH-2_PC & PNDT Act _Odisha

S.No.	Scheme/ Activity	Approval in 2024-26							
		Unit of Measure	Unit Cost (Rs)	Unit Cost (Rs. Lakhs)	FY 2024-25		FY 2025-26		State's Remarks
					Quantity/ Target	Budget (Rs. Lakhs)	Quantity/ Target	Budget (Rs. Lakhs)	
	Total RCH-2_PC & PNDT Act					109.35		109.35	
19	PC & PNDT Act					63.03		63.03	
19.1	Reviews and Servillance					6.00		6.00	
19.1.1	Informers' incentive	Lumpsum	25000	0.25	3	0.75	5	1.25	Ongoing Activity. Background & Justification: Informer incentive scheme has been approved by the State Government and being rolled out since Sept, 2022. Modalities : A sum of Rs. 25000/- will be given to the informer towards providing information on unregistered centers. The incentive amount will be provided to the informer in three installments. 1st installment of Rs. 5,000/- after the successful information, 2nd installment of Rs. 10,000/- for cooperating in conduction of inspection and 3rd installment of Rs. 10,000/- adducing evidence [Rule 18A (5) (i)] in favour of the prosecution (Original Complaint). Progress: Informer incentive scheme guideline has been disseminated to all District Appropriate Authorities; Officers designated to receive complains; wall writing on the scheme is being undertaken by the districts. Payment made in 1 case Proposal: Target for 2024-25:3 Nos. Target for 2025-26: 5 Nos.
19.1.2	Decoy Operations					2.60		2.00	Justification: Decoy operations are required for apprehending the clinics and persons involved in sex selection and to take stringent legal action against the violators Proposal : @ 5 decoy operation per year (2024-25 & 2025-26)
19.1.2.1	Vehicle operation, Decoy incentive, Attendant incentive,	Per Decoy	100000	1.00	2	2.00	2	2.00	1. Rs.100,000/- per decoy (vehicle, Decoy incentive, Attendant incentive, support service, miscellaneous expenses) x 2 nos
19.1.2.2	Accessories	Lumpsum	60000	0.60	1	0.60	0	-	2. Accessories: 2.1 Spy Camera-2 Nos @ 20,000/-=Rs40,000/- 2.2 Voice recorder -2 Nos @ Rs.10000=20,000/-
19.1.3	Supportive Supervision & court cost for witness by State PC PNDT Cell	Per Inspection	5000	0.05	49	2.45	51	2.55	Ongoing Activity. Background & Justification: Handholding Support to 30 District for strengthening PC PNDT & Gender Equity Activities, following up court case and witness cost for appearance in courts Progress:Field visit conducted to 17 districts for providing handholding support relating to PCPNDT & Gender Equity. Witness appearance for adducing evidence provided in 9 districts. Proposal:Target for 2024-25:49 Nos. Target for 2025-26: 51 Nos.



S.No.		Scheme/ Activity	Approval in 2024-26							State's Remarks
			Unit of Measure	Unit Cost (Rs)	Unit Cost (Rs. Lakhs)	FY 2024-25		FY 2025-26		
						Quantity/ Target	Budget (Rs. Lakhs)	Quantity/ Target	Budget (Rs. Lakhs)	
19.1.4	Half yearly Coordination and Convergence Programme with DWCD on BBBP	Per unit	20000	0.20	1	0.20	1	0.20	Ongoing Activity Background & Justification: State Level Convergence programme to be held with Deptt. Of WCD & MS. S& ME, Law, PR, Home in order to develop Common Action Plan for addressing issues centering skewed sex ratio. State Government in H & FW and DWCD & MS may roll out the action plan at the district level so that BBBP funds available per district can be utilized for demand side interventions relating to Sex Selection and Sex Determination Progress: Convergence Programme with DWCD on BBBP is completed in 2022-24 Proposal: Load for 2024-25:1 Nos. Load for 2025-26: 1 Nos.	
19.2	Training & Capacity Building					7.00		7.00		
19.2.1	State Level training of District PNDT Nodal Officers	35/Per Batch	90000	0.90		0.00	1	0.90	Ongoing Activity Background Justification: About 40% of district Nodal Officers are changing every year. Training will help in Strengthening Registration & renewal process, Inspection & Monitoring, maintenance of records, follow up the cases and Court Compliance, etc. Progress: Two batches training of district PNDT Nodal Officers is completed. Level of training- State Duration - 1 day Proposal: Load for 2025-26: 1 batch	
19.2.2	State Level training of Judicial Officers/ Prosecuting Officers on PC & PNDT Act, 1994	30/Per batch	100000	1.00		0.00	1	1.00	Ongoing Activity: Justification: The Hon'ble Supreme Court of India in the Judgment dated 15.9.2015 in the Writ Petition (Civil) No. 349/2006 have directed that the judicial officers who are to deal with these cases under the Act shall be periodically imparted training in the Judicial Academies or Training Institutes, as the case may be, so that they can be sensitive and develop the requisite sensitivity as projected in the objects and reasons of the Act and its various provisions and in view of the need of the society. Further, the Court also has directed to take stock of things with regard to the lodging of prosecution so that the purpose of the Act is sub served. The Assistant Public Prosecutors are handling the cases in the Courts, hence, there is a need for imparting training to the prosecuting officers on various provisions of the law and directives of Apex Court and High Courts. The training will be helpful for the judicial officers and the prosecuting officers to update on different provisions and amendments of the law and build their sensitive towards implementation of the law. Proposal: Load for 2025-26: 1 batch	

D. B. J.
15/8/2024


S.No.	Scheme/ Activity	Approval in 2024-26							
		Unit of Measure	Unit Cost (Rs)	Unit Cost (Rs. Lakhs)	FY 2024-25		FY 2025-26		State's Remarks
					Quantity/ Target	Budget (Rs. Lakhs)	Quantity/ Target	Budget (Rs. Lakhs)	
19.2.3	District level sensitization workshop for Police Intelligence Officials, Executive Magistrates, DLSA Secretary, BDOs, DSWO, DEO, DWO & other officers of key Departments on strengthening implementation of PC&PNDT Act	30/batch	34000	0.34	15	5.10	15	5.10	Duration - 1 day Proposal:15 batches Load for 2024-26: 15 Batches per year
19.2.4	District level sensitization workshop of Executive Magistrates, DLSA Secretary, BDOs, DSWO, DEO, DWO & other officers of key Departments on strengthening implementation of PC&PNDT Act	30/batch	36400	0.36		0.00		-	Integrated with SL No. 19.2.3
19.2.5	District level sensitization workshop PRI Members (Zilla Parishad Members & Panchayat Samiti Chairperson) on improving Sex Ratio at Birth	30/batch	19000	0.19	10	1.90		-	Proposal : Refresher Training Justification: PRI members can take initiatives to call for special Gram Sabha to discuss about declining SRB/ CSR, the impact of low SRB. It is also important to demystify the myths about sex determination of foetus and increase the value of girl child through advocacy. The orientation programme will be conducted in 10 districts with low SRB over the past 5 years (2018 - 2022) of Nayagarh, Jagatsinghpur, Dhenkanal, Cuttack, Khordha, Jajapur, Bhadrak, Jharsuguda, Angul and Ganjam, on Value of Girl Child, improving SRB, its impact and informing on PC & PNDT Act, 1994.. It will help in initiating community level discussions to address declining SRB and its impact and value of girl child. Proposal: Load for 2024-25:10 batches(1 per low SRB district)
19.3	IEC/BCC activities					50.03		50.03	
19.3.1	Mass Media								Ongoing activity
19.3.1.1	Production & Advertisement through FM/Community Radio Channels	Per minute	20000	0.20	80	16.00	80	16.00	
19.3.1.2	Publicity through Print Media (Newspaper)	Per day Per paper	100000	1.00	15	15.00	15	15.00	Size- Quarter Page
19.3.1.3	Panel Discussion at DD	Per Programme	190000	1.90	1	1.90	1	1.90	
19.3.2	Mid Media								
19.3.2.1	Change of Dynamic Hoarding Material across State, District, Sub-District Headquarter & CHC Level	Per hoarding	3000	0.03		-		-	Not Approved

D. B. G.
15/3/2024

S.No.	Scheme/ Activity	Approval in 2024-26							
		Unit of Measure	Unit Cost (Rs)	Unit Cost (Rs. Lakhs)	FY 2024-25		FY 2025-26		State's Remarks
					Quantity/ Target	Budget (Rs. Lakhs)	Quantity/ Target	Budget (Rs. Lakhs)	
19.3.2.2	Intensive IEC Campaign	Per SC	7000	0.07	99	6.93	99	6.93	Justification: Sex ratio continues to decline, therefore intensive IEC Campaign is proposed across the state. Skewed sex ratio shall be focused in all districts to strengthen 1st trimester ANC registration & pregnancy outcome of all the targeted mothers & general awareness on value of girl child. Media to use : (1) Bulk messaging through push SMS - Using push services of BSNL Users, information services on impact of declining SRB and value of girl child will be pushed to citizens as a group. This will sensitize and create awareness among common citizens on the issue. (2) Folk shows & Rallies to be organised using local specific scripts.
19.3.3	Day celebration : National Girl Child Day (24 Jan)			-		-		-	List of days expanded as per the communication by Gol on observation of days at HWCs
19.3.3.1	At State level	Per event	120000	1.20	1	1.20	1	1.20	
19.3.3.2	At Dist level	Per event per dist	30000	0.30	30	9.00	30	9.00	Background & Justification: Awareness Programme at District level by Asst. Manager, LAIS on January / 8th March / 11th October every year Participants: ZP President, Sub - Collectors, DAC Members, DPMU, DSWO, All Mol/cs - Felicitation of Blocks with improving SRB. Printed materials on Missing girl child (odia), flip book, PCPNDT brochure may be used as training tools.
19.4	Printing activities under PC-PNDT					-		-	0
19.4.1	Printing of FORM F Information Register / Medical Audit of Form F	Per unit	1000	0.01	0	-	0	-	Ongoing Activity: the activity is completed in 2022-24 Form F is the USG Report submitted by the USG clinic to the District Appropriate Authority. Submission of monthly FORM F status is mandatory as per the Act. Audit of the submitted Form F have been recommended to the districts form time to time. Standardized Printed registers will be beneficial in monitoring the Maintenance of records and audit of malpractice.
19.5	Planning & M&E					-		-	Budget Shifted to HSS-11 SI No. 194
19.5.1	HR Support for PC&PNDT Cell			0.00		0.00		0.00	Details in Programme Management/ HR Annexure
19.5.2	Monitoring/Mobility support	Per inspection	5000	0.05	30		30		Ongoing Activity Proposal: Field Inspection by State Inspection and Monitoring Team (PCPNDT) Background & Justification: This can also be used for conducting inspections by District Inspection team at the District level to unearth violations of provisions under PC & PNDT Act Progress: 126 inspections conducted by the district team during 2022-24 Proposal: Target for 2024-25:30 Nos. @Rs. 5000 Per Inception Target for 2025-26: 30 Nos. @Rs. 5000 Per Inception Budget Shifted to HSS-11 SI No. 194

D. B. G.
15/3/2024

S.No.	Scheme/ Activity	Approval in 2024-26							
		Unit of Measure	Unit Cost (Rs)	Unit Cost (Rs. Lakhs)	FY 2024-25		FY 2025-26		State's Remarks
					Quantity/ Target	Budget (Rs. Lakhs)	Quantity/ Target	Budget (Rs. Lakhs)	
19.5.3	Digitization of data base & Maintatinance of Dedicated PC PNDT Website	Lumpsum	900000	9.00	1		1		Ongoing Activity Payment is being made to NICSI, a Gol entity. @ Rs. 9.00 Lakhs per year Budget Shifted to HSS-11 SI No. 194
20	Gender Based Violence & Medico Legal Care For Survivors Victims of Sexual Violence					46.32		46.32	
20.1	Provision of SAFE (Sexual Assault Forensic Evidence) Kit to all Public Health Facilities for Evidence Collection	Per Kit	6500	0.07	308	20.02	308	20.02	New Activity: Background & Justification: Prescribed in MOHFW, GoI, Guidelines and Protocols. State has one Demo Kit from Lok Nayak Jai Prakash Narayan (LNJPN) National Institute of Criminology and Forensic Sciences (NICFS), Ministry of Home Affairs, Govt. of India Similar SAFE Kit (kit meant for collection of forensic samples both from bodies of accused and victim) have to be provided by State NHM office to all Public Health Facilities (5 sets to each facility) Proposal: Budget norm: Rs 6500/- per set is proposed as per State Forensic Sciences laboratory) for Medical Examination of Sexual Violence For 2024 - 2025: Rs. 6500/- x 308 facilities For 2025 - 2026: Rs. 6500/- x 308 facilities Details of SAFE Kit ingredients is placed at write-up Annexure folder
20.2	Training & Capacity Building					6.30		6.30	Ongoing Activity
20.2.1	Training of Doctors from public health facilities	40/ batch	140000	1.40	3	4.20	3	4.20	Ongoing Activity: Training on MLC Protocol for 30 DHH / 33 SDH Registered Medical Practitioners Training of MO/Registered Medical Practitioners in Medico Legal Care For Survivors Victims of Sexual Violence Background & Justification: Training of Doctors on evidence collection, MLC examination & reporting is required as per suggestions in the PIP budgeting format of MoH&FW Level of training -State Duration - 1 day Proposal/ Target: Doctors from DHH 32*1=32,SDH 32*1=32 MCH 12*2=24,CHC 372*1=372 (private Hos-7*2=14) MO Target;474 Target for 2024-25:120 Persons Target for 2025-26: 120 Persons
20.2.2	Training for Nursing Officers from public health facilities	Per Batch	70000	0.70	3	2.10	3	2.10	Ongoing Activity. Background & Justification: Nursing Officers assist the MLC conducting doctors in evidence collection. Their orientation on guidelines of MoH&FW and SoP will be a regular activity. Progress: Staff Nurses training in progress. 5 batches already completed. Level of training -State Duration - 1 day Proposal: Target for 2024-25:3 Batches Target for 2025-26: 3 Batches



S.No.	Scheme/ Activity	Approval in 2024-26							
		Unit of Measure	Unit Cost (Rs)	Unit Cost (Rs. Lakhs)	FY 2024-25		FY 2025-26		State's Remarks
					Quantity/ Target	Budget (Rs. Lakhs)	Quantity/ Target	Budget (Rs. Lakhs)	
20.2.3	Training of Programme Officers on Gender Based Violence & Child Protection	45/batch	38250	0.38		0.00		-	New Activity. Background & Justification: District resource cadre on Gender Equity is planned to enable Gender mainstreaming within health sector. Level of training -District Duration - 1 day Budget Not Approved
20.2.4	Training of SPMU on Gender Mainstreaming in Health	35/ Batch	140000	1.40		0.00		-	Budget Not Approved
20.3	IEC/BCC					11.45		11.45	To address growing violence against women & girls in the state of Odisha from 2015 to 2018 5 nos (16.6%) of one stop centers were functional in the State but in the year 2019 the one stop centers established were 25 nos (83.3%) were scaled up suddenly to meet the growing violence against women and girls. Now all 30 districts of disha have one stop center each. To get the information of the location of one stop center & service availed IEC activities are most essential. - New Activity
20.3.1	Mass Media								Ongoing activity
20.3.1.1	Production & Advertisement through DD & local channels or scrolling	Per minute	172000	1.72	0	-	0	-	Not Approved
20.3.1.2	Production & Advertisement through AIR channels	Per minute	47000	0.47	0	-	0	-	Not Approved
20.3.1.3	Production & Advertisement through FM/Community Radio Channels	Per minute	20000	0.20	0	-	0	-	Not Approved
20.3.1.4	Publicity through Print Media (Newspaper)	Per day	100000	1.00	0	-	0	-	Not Approved
20.3.2	Mid Media								
20.3.2.1	Sunboard at DHH, SDH,CHC/UCHC & UPHC/PHC (N)	Per Board	400	0.00		-		-	Not Approved
20.3.2.2	GBV Fortnight (Nov' 25 - Dec'10 every year)								Ongoing Activity.
20.3.2.3	State Level	Per Event	245000	2.45	1	2.45	1	2.45	Background & Justification: The 16 Days of Activism against gender-based violence is an international campaign that commences on 25 November—the International Day for the Elimination of Violence against Women—and ends on 10 December, Human Rights Day.
20.3.2.4	District level	Per District	30000	0.30	30	9.00	30	9.00	Districts Completing the following Gender Indicators may be felicitated at state level - 1. Formation of ICC in all PHCs, CHCs, SDH and DHH , 2. Maintenance of MLC Registers and Case sheets, 3. Display of IEC in Medical Examination Room, 4. SAFE Kit availability in all MLC conducting facilities

D. B. G.
15/3/2024

S.No.	Scheme/ Activity	Approval in 2024-26							
		Unit of Measure	Unit Cost (Rs)	Unit Cost (Rs. Lakhs)	FY 2024-25		FY 2025-26		State's Remarks
					Quantity/ Target	Budget (Rs. Lakhs)	Quantity/ Target	Budget (Rs. Lakhs)	
20.4	Printing activities under Gender Equity	Lumpsum	855000	8.55	1	8.55	1	8.55	Ongoing Activity. Background & Justification: 1.MLC Proforma Case Sheet (as per MOHFW Guidelines) - 4 coloured (White, Pink, Yellow, Blue) of 100 Formats per register for all Public Health Facilities (2000 No.s) . Each case of Sexual Violence should have 4 copies (for Health Facility, Forensic Lab, Police and Victim)@ Rs. 200/- per unit x 2000 units= Rs. 4.00 Lakhs 2.MLC Reporting Register - To be printed at District Level through Hospital Manager and Disseminated to all Public Health Facilities @ Rs. 350/- per unit x 500 units= Rs. 1.75 lakhs 3. Printing of I - Cards for Nodal Officers, MLC Conducting Doctors Programme Staff) – 1000 No. @ Rs. 150/- per unit x 600 units= Rs. 0.90 Lakhs 4 Printing of 1000 copies each of (a) Guidelines and Protocols & (b) SOP for all health facilities @ Rs. 90/- per unit x 1000 units= Rs. 0.90 Lakhs 5. Printing of Posters on Gender for all facility level (6688 SC/382 CHC/32 SDH/32 DHH, Medical Colleges, Janani Hospitals, etc,) 10000 No @ Rs. 10/- per unit x 10000 units= Rs. 1.00 Lakhs Lumsup amount of Rs. 8.55 lakhs is proposed per year
20.5	Planning & M&E					-		-	Budget Shifted to HSS-11 SI No. 194
20.5.1	Annual State level Refresher training of 32 DHH Internal Complaint Committee of Sexual Harassment at Workplace	Per Batch	76500	0.77	3		3		Ongoing Activity. Background & Justification: Follow-up of the VISHAKHA guideline of Hon,ble SC, India. 1. Implementing the policy related to the prevention of sexual harassment, resolving compliance by the agreed and recommending actions to be taken by the employer. 2. Review of formation and role of Internal Complaint Committee of Sexual Harassment at Workplace at 32 DHHs Proposal: Target for 2024-25:3 Batches Target for 2025-26: 3 Batches Budget Shifted to HSS-11 SI No. 194
20.5.2	Annual State level Refresher training of District Nodal Officers, DMO MS, & Hospital Managers on Health infrastructure in One Stop Centres of Odisha	Per Batch	90000	0.90	3		3		Ongoing Activity. Background & Justification: 32 One stop centers are functional at each DHH. The health infrastructure provided to the One Stop Centre (OSC) need to be reviewed in order to smoothly address cases of GBV. Proposal: Target for 2024-25:3 Batches Target for 2025-26: 3 Batches Budget Shifted to HSS-11 SI No. 194
	Total RCH-2 PC & PNDT Act					109.35		109.35	

D. B. G.
15/8/2024

RCH-2 PCPNDT 2024-26

Sl. No.	Name of the District	Budget Approved		Total
		2024-25	2025-26	
1	Angul	1.71	0.93	2.64
2	Balasore	0.86	1.25	2.11
3	Baragarh	1.25	0.91	2.16
4	Bhadrak	1.12	1.57	2.69
5	Bolangir	1.25	0.91	2.16
6	Boudh	0.86	1.20	2.06
7	Cuttack	1.51	1.23	2.74
8	Deogarh	0.86	1.20	2.06
9	Dhenkanal	1.46	0.93	2.39
10	Gajapati	0.86	1.20	2.06
11	Ganjam	1.51	1.23	2.74
12	Jagatsinghpur	1.12	1.27	2.39
13	Jajpur	1.51	1.23	2.74
14	Jharsuguda	1.30	1.20	2.50
15	Kalahandi	1.25	0.91	2.16
16	Kandhamal	0.91	1.25	2.16
17	Kendrapara	1.25	0.91	2.16
18	Keonjhar	0.91	1.25	2.16
19	Khurda	1.76	0.98	2.74
20	Koraput	0.91	1.25	2.16
21	Malkanagiri	1.25	0.91	2.16
22	Mayurbhanj	0.91	1.25	2.16
23	Nawarangpur	1.25	0.91	2.16
24	Nayagarh	1.17	1.57	2.74
25	Nuapada	1.20	0.86	2.06
26	Puri	0.91	1.25	2.16
27	Rayagada	1.20	0.86	2.06
28	Sambalpur	0.91	1.25	2.16
29	Sonepur	1.25	0.91	2.16
30	Sundargarh	0.91	1.25	2.16
31	Capital Hospital, BBSR	0.00	0.00	0.00
32	RGH, Rourkella	0.00	0.00	0.00
33	SCB MCH, Cuttack	0.00	0.00	0.00
34	MKCG, MCH Berhampur	0.00	0.00	0.00
35	VIMSAR, MCH Burla	0.00	0.00	0.00
36	SVPPGIP, Cuttack	0.00	0.00	0.00
37	Bhubaneswar CHS	0.00	0.00	0.00
38	Cuttack CHS	0.00	0.00	0.00
39	Sambalpur CHS	0.00	0.00	0.00
40	Berhampur CHS	0.00	0.00	0.00
41	Rourkella CHS	0.00	0.00	0.00
53	State	74.22	75.52	149.74
Total		109.35	109.35	218.70



NHM PIP

2024-26

Programme Implementation Plan

RCH-3

Child Health

RCH-3_Child Health_Odisha

S.No.	Scheme/ Activity	Approval in 2024-26							
		Unit of Measure	Unit Cost (Rs)	Unit Cost (Rs. Lakhs)	FY 2024-25		FY 2025-26		State's Remarks
					Quantity/ Target	Budget (Rs. Lakhs)	Quantity/ Target	Budget (Rs. Lakhs)	
	Total Child Health					8,805.44		7,784.40	
21	Rashtriya Bal Swasthya Karyakram (RBSK)					2,663.24		2,555.62	<p>Background & Current Status:</p> <p>RBSK is rolled out in the State in the year 2013-14 and implemented in all 30 districts of Odisha. Till date a total of 626 MHTs out of 636 sanctioned and 32 DEICs are functional. Referral services to DEIC & Higher facility continued. The State has empanelled & tied up various Health institutions including Govt. MC&Hs, AIIMS, BBSR, AYJNISHD, Khurda, 6 Hospitals of Narayana Hrudayalaya Ltd, Sathya Sai Cardiac Hospital, Ahmadabad, LV Prasad Eye Institute, BBSR, Mission Hospital, Durgapur, Sri Sai Sanjivani Heart Hospital, Raipur, CIIT, Smile Train India Trust,Etc. In addition to treatment at RBSK empanelled Hospital under RBSK referral cost, children are provided free treatment services through Govt. MC&H & BSKY empanelled hospitals in the State. New Born Screening is continuing in all functional DPs and functional linkage between DEIC & SNCU has been established in all districts.</p> <p>During the year 2022-23, Mentoring support provided by NIMHANS, Bangalore through Virtual mode. Twenty eight number of virtual sessions were conducted on various thematic areas for Physiotherapist, Occupational Therapist , Audiologist & Speech Therapist, Psychologists & Social Worker of DEIC.</p> <p>During the Year 2022-23, major surgeries like, 612 Cardiac cases, 940 Eye defect cases, 522 Cleft cases, 436 Club Foot cases and 48 Neural Tube Defect cases were undertaken.</p> <p>For better convergence with Line departments, Convergence meeting were conducted periodically at district Level.</p> <p>Proposal 2024-26:</p> <p>All the ongoing activities of PIP 2022-24 will be continued and strengthened. Four (4) new MHTs will be added to the fleet in urban areas in FY 2025-26 . Justification attached at Write-up Annexure.</p>
21.1	Mobility support for RBSK Mobile health team	Per team per Month	31000	0.31	636	2,365.92	640	2,380.80	<p>Ongoing Activity</p> <p>Background:</p> <p>In PIP 2022-23 & 2023-24, the mobility support cost per MHT per month approved was Rs.31000/- . Which includes both Vehicle Hiring & Fuel cost.</p> <p>Progress:</p> <p>During 2022-23, 99% of expenditure is incurred under the head.</p> <p>Proposal For FY 2024-25: (for 636 Sanctioned MHTs)</p> <p>Proposal For FY 2025-26: (for 636 Sanctioned MHTs & 4 New MHTs proposed for Urban Areas)</p> <p>The monthly MHT vehicle Mobility cost is proposed @ Rs.31,000/- PM as approved last year.</p> <p>(Gol Unit cost norm: Rs.30,000/- Mobile Health Team per Month approximately)</p>

D. B. G.
15/8/2024

S.No.	Scheme/ Activity	Unit of Measure	Unit Cost (Rs)	Unit Cost (Rs. Lakhs)	FY 2024-25		FY 2025-26		State's Remarks
					Quantity/ Target	Budget (Rs. Lakhs)	Quantity/ Target	Budget (Rs. Lakhs)	
21.2	Operational cost for RBSK Mobile health team	Per MHT	5000	0.05	636	31.80	640	32.00	<p>Ongoing Activity, proposed as approved last year</p> <p>Background & Justification: Rs.5000/- MHT Operational cost per MHT per annum is used for various contingency expenditure including stationeries for its smooth functioning and documentation of activities.</p> <p>Progress: 100% expenditure incurred towards Operational cost for MHT in 2022-23.</p> <p>Proposal For FY 2024-25: (for 636 Sanctioned MHTs) Proposal For FY 2025-26: (for 636 Sanctioned MHTs & 4 New MHTs proposed for Urban Areas)</p>
21.3	Internet Data pack for RBSK Mobile health team	Per team	600	0.01	636	3.82	4	0.02	<p>New Proposals: (proposal for 636 Sanctioned MHTs)</p> <p>Background & Justification: Gol has mandated for real time entry of RBSK MIS in the portal. MHTs have to enter the real time information while screening at AWC, Schools & Junior colleges as per mandate. Internet facility is required for submission of Screening information.</p> <p>Proposal For FY 2024-25: (for 636 Sanctioned MHTs) Proposal For FY 2025-26: (for 636 Sanctioned MHTs & 4 New MHTs proposed for Urban Areas)</p> <p>One time data card and monthly net package is proposed.</p> <p>1.. Rs.600/ towards one time purchase of Data card/ Dongle per MHT</p> <p>2. Monthly Data pack to be managed from operational cost</p>
21.4	Equipment/ Instruments for RBSK Mobile health team	Per MHT	12000	0.12	636	76.32	4	0.48	<p>Ongoing Activity: (proposal for 636 Sanctioned MHTs)</p> <p>Background & Justification: MHT screening kits are frequently used for screening of children on daily basis. Replenishment of one set of Screening Kit (BP instrument, Weighing scale, Infantometer, Baby Weighing Scale, MUAC tape, Head Circumference tape, Stethoscope , Snellen's chart with a carry bag and Development assessment tools suggested in the Job Aid) is required to ensure availability of Screening tools with all MHTs during 2025-26.</p> <p>The screening kit will be proposed as per RBSK guideline prescribed under Job Aid.</p> <p>Proposal For FY 2024-25: (for 636 Sanctioned MHTs) Budget Proposed @ Rs.12,000/- per MHT towards purchase of new MHT Screening Kit (BP instrument, Weighing scale, Infantometer, Baby Weighing Scale, MUAC tape, Head Circumference tape & Development assessment tools as per Job aid) for all 636 MHTs as same has been given before 3 years.</p> <p>Proposal For FY 2025-26: (for 4 New MHTs proposed for Urban Areas)</p> <p>Justification for proposing new set: As the MHT equipment are used on daily basis, to ensure screening equipment set with all MHTs one new set of screening equipment is proposed.</p>
21.5	Drugs & Supplies for RBSK Mobile health team	Per team	10000	0.10		0.00		0.00	<p>Not proposed in 2024-2026 PIP</p> <p>Prescribed drugs for MHT may be supplied out of existing Drugs supply.</p>
21.6	RBSK Training -Training of Mobile health team					43.19		0.00	<p>Ongoing Activity:</p> <p>Background & Justification: As per RBSK mandate, the newly joined MHT staff have to undergo 5 days basic</p>

S.No.	Scheme/ Activity	Unit of Measure	Unit Cost (Rs)	Unit Cost (Rs. Lakhs)	FY 2024-25		FY 2025-26		State's Remarks
					Quantity/ Target	Budget (Rs. Lakhs)	Quantity/ Target	Budget (Rs. Lakhs)	
21.6.1	Induction training to MHT staff	Per Batch	208500	2.09	5	10.43		0.00	<p>training. After implementation of the programme, refresher training for the said MHT staff are required for their skill updation and improving the screening quality. In this regard, both 5 days basic training & 3 days refresher training were approved in 2022-24 PIP which will ne completed by March'2024.</p> <p>Proposal-1: Induction training to MHT staff (Residential regional level training)</p> <p>Total MHT staff strength- 2560 (640 MHTX4)</p> <p>Out of them, No. of MHT staff undergone 5 days training-2410</p> <p>Expected No. of MHT staff to be recruited & trained during 2024-25- 150 (5 batches of 5 days RBSK training for MHTs).</p> <p>Newly recruited MHT staff to be trained in 2024-25 at State & Regional level by National Level Master Trainers</p> <p>Batch Size: 30/ per batch</p> <p>Total Budget requirement: Rs.2,08,500/- per batch X 5 batches= Rs.10.43 lakhs</p> <p>Proposal-2: Three Days Refresher training for RBSK MHT Staff (District level training)</p> <p>Total MHT staff strength- 2560 (640 MHTX4)</p> <p>Current Year Proposal: 50% of the existing MHT Staff to undergo Refresher Training (1280 MHT staff in 42 Batches @ 30 per batch) & rest have already trained in 2023-24.</p> <p>Proposal for 2024-25 : Rs.0.78 Lakh per batch X 42 batches= Rs.32.76 Lakhs (Gol unit cost: Rs. 25000/- Per MHT. Training budget calculation is made as per Society norm)</p> <p>Batch Size: 30/ per batch</p> <p>Total budget proposed for FY 2024-25: Rs.10.43 Lakhs +Rs.32.76 Lakhs= Rs.43.19 Lakhs</p>
21.6.2	Three Days Refresher training for RBSK MHT Staff (District level training)	Per Batch	78000	0.78	42	32.76		0.00	<p>Ongoing Activity:</p> <p>Background & Justification:</p> <p>RBSK Screening Card:RBSK screening card is prescribed by Govt. of India which is followed by MHT while screening of each child. During 2021-22, Screening cards were supplied to districts. For issue of new cards to newly enrolled children at AWC & Schools in 2024-25 & 2025-26, total 12 Lakhs 0-6 & 6-18 years screening card is proposed to be printed.</p> <p>RBSK Registers: As per RBSK guideline, MHT screening registers are prescribed for AWC & Schools. The Prescribed Screening registers are to be supplied to each MHT to record child wise screening information.</p> <p>Progress:</p> <p>RBSK Screening card was supplied to districts in 2021-22.</p> <p>RBSK Screening register was supplied to all MHTs in 2023-24 which was used during 2022-23.</p>
21.7	Printing of RBSK card and registers					84.60		84.72	
21.7.1	Screening registers per MHT	Per MHT	2000	0.02	636	12.60	636	12.72	<p>Printed screening registers per MHT for 636 MHTs including buffer to capture screening data from AWC & School. During 2022-24, Rs. 1200/- was approved in PIP. Keeping in view of requirement, Rs.2000/- is proposed in 2024-25 for Printing of MHT screening register Per team per annum.</p> <p>Budget Proposed: @ Rs. 2000/- per team per annum .</p> <p>Rs.2000/- Per MHT X 636 MHTs= Rs.12.72 Lakh</p> <p>Budget Approved 99% for FY 2024-25 & 100% for FY 2025-26</p>



S.No.	Scheme/ Activity	Unit of Measure	Unit Cost (Rs)	Unit Cost (Rs. Lakhs)	FY 2024-25		FY 2025-26		State's Remarks
					Quantity/ Target	Budget (Rs. Lakhs)	Quantity/ Target	Budget (Rs. Lakhs)	
21.7.2	Printing of Screening card	Per Card	6	0.00	1200000	72.00	1200000	72.00	For the year 2024-25 & 2025-26, 12 Lakhs RBSK 0-6 & 6-18 years Screening card (6 Lakhs each) is proposed. Budget Proposed: @RS. 6/ Per unit X 12 Lakh Cards= Rs. 72 Lakh
21.8	ASHA incentive for mobilising 0-3yr children for screening	Per 2 visits p.a. by MHT	100	0.00	72000	57.60	72000	57.60	Ongoing Activity: Background & Justification: The age group of below 3 years are not attending the Pre School and their coverage is required for early identification of defects & Delayed development. To ensure screening coverage of 0-6 years children at AWC as per Key deliverables, mobilization of 0-3 years children to AWC on MHT visit date is required. Progress: ASHA incentive for mobilising 0-3yr children to AWC during MHT visit days was approved in 2022-24 and already implemented in the State. Proposal For FY 2024-25: Activity proposed as per last year's approval for 72000 existing AWC in the State. Budgeted 80%
21.9	Planning & M&E								
21.9.1	Review cum CME for Dist. Programme Managers	Per Meeting	90000	0.90	2		2		Ongoing activity. Proposal for FY 2024-26: One day State level half yearly review & Orientation of Programme Managers & Nodal Officers (RBSK Manager & ADMO(FW). One meeting will be conducted for orienting district level Officers on implementation of RBSK MIS. Budget Proposed: @Rs.90,000/- Per Meeting X 2 Meetings= Rs.1.80 Lakhs per Year Budget Shifted to HSS-11 SI No 194
21.9.2	RBSK Convergence/ Monitoring meetings	Lumpsum	15000	0.15	120		120		On Going Activity: Background & Justification: Quarterly Convergence & Review Meeting planned at district level with participation of line departments (School & Mass education, ICDS, SC&ST department & Health under the chairpersonship of Collector & District Magistrate. Along with convergence issues, MHT /Block wise performance review on different RBSK components is covered in the meeting. Proposal Budget: @Rs.15000/- per meeting per Quarter X 4 quarter X 30 districts = Rs.18.00 lakhs per year Budget Shifted to HSS-11 SI No 194
22	RBSK at Facility Level including District Early Intervention Centers (DEIC)					1,130.79		952.92	

D. B. / 15/8/2024

S.No.	Scheme/ Activity	Unit of Measure	Unit Cost (Rs)	Unit Cost (Rs. Lakhs)	FY 2024-25		FY 2025-26		State's Remarks
					Quantity/ Target	Budget (Rs. Lakhs)	Quantity/ Target	Budget (Rs. Lakhs)	
22.1	DEIC (Operational Cost)	Per DEIC	336000	3.36	32	107.52	32	107.52	<p>Ongoing Activity: Background & Justification: 32 DEICs are established in the State. For smooth operation of these DEICs, the operational cost was approved. Progress: Total DEIC s in the State-32. In the year 2022-23, 98% of approved funds were utilized. Proposal for FY 2024-25: Operational cost of DEIC proposed as per last year's approval (Including attendant hiring on out sourcing for required cleanliness) Budgeted @Rs.28,000/- Per DEIC Per Month X 12 Months X 32 DEICs= Rs.107.52 Lakhs</p>
22.2	DEIC (Equipment / Instruments)	Lumspsum	17786800	177.87	1	177.87		0.00	<p>Ongoing Activity Background & Justification: 32 DEIC are functional in the State. During the initiation of DEIC activities , Audio logical assessment equipment like Pure Tone Audiometer & Impedence Audiometer were supplied to DEICs in the Year 2015. During 2022-24, approval for replacement of 5 Pure Tone Audiometer & 5 Impedence Audiometer were made in PIP 2022-23 and the said equipment have been supplied to DIECs. However the existing Pure Tone Audiometer & Impedence Audiometer which is more than 8 years old needs replacement. The present requirement status is as given bellow: 1.Pure Tone Audiometer: 26 Nos (6 units are procured and Installed in 2022-23).The system available at the remaining 26 DEICS are supplied in the year 2015.Hence need Replacement as well as standby for uninterrupted services at DEIC. 2.Impedance Audiometer,: 27 Nos (5 units are procured and supplied).The system available at the remaining 27 DEICS are supplied in the year 2015.Hence need Replacement as well as standby for uninterrupted services at DEIC. Budget: Proposal for 2024-25: Proposal 1: Pure Tone Audiometer: Rs.81.64 Lakhs (@ Rs.3.14Lakhs per Unit X 26units) Proposal 2: Impedance Audiometer:Rs.96.228Lakhs (@ Rs.3.564 per Unit X 27Units) Total Budget proposed for FY 2024-25= Rs.81.64 Lakhs+ Rs. 96.228 Lakhs= Rs.177.87 lakhs</p>

D. B. G.
15/8/2024

S.No.	Scheme/ Activity	Unit of Measure	Unit Cost (Rs)	Unit Cost (Rs. Lakhs)	FY 2024-25		FY 2025-26		State's Remarks
					Quantity/ Target	Budget (Rs. Lakhs)	Quantity/ Target	Budget (Rs. Lakhs)	
22.3	DEIC (Printing)	Per DEIC	40000	0.40	32	12.80	32	12.80	Ongoing Activity: Background & Justification: For printing of different assessment form and registers of DEIC, the annual printing cost is approved in the PIP . Progress: During the year 2022-23, the required printing activity were carried out by DEICs. Proposal for 2024-25: Proposed @ Rs. 40000/- per DEIC for Printing of registers & case assessment formats x 32 units= Rs. 12.80 Lakhs (as per last years approval.)
22.4	DEIC training : 32 DEICs	Per person	20000	0.20		-		-	Dropped as per recommendation of NPCC Ongoing Activity: Background & Justification: The newly established DEIC staff are to undergo basic as well as thematic training to strengthen transdisciplinary therapeutic intervention at DEIC. Progress: Total DEIC sanctioned:32 No. of Staff per DEIC to be trained per DEIC :08 (M.O (MBBS), Paediatric Specialist, Physiotherapist/ Occupational Therapist, Psychologist, Special Educator, Audiologist& Speech Therapist, Optometrist & Manager) Training Load: 256 Duration of Training: 5 days basic training will be conducted at State headquarter by central team. Total staff to undergo training - 32 DEICs x 8 critical staff per DEIC = 256 participants. Proposal for FY 2024-25: To cover all proposed 256 DEIC staff, 80 no of DEIC staff will be trained in 2024-25 in coordination with Gol team. No. of DEIC staff to be trained during 2024-25: 80 Training cost: Rs.20000 per person x 80 persons= Rs. 16.00 lakhs (GOI unit cost for DEIC staff training- Rs.20,000/-. Proposed as per Gol suggested unit cost)
22.5	New born screening as per RBSK Comprehensive New-born Screening: Handbook for screening visible birth defects at all delivery points	Per Unit	35000	0.35		-		-	Activity Completed in 2021-22. No additional budget proposed.



S.No.	Scheme/ Activity	Unit of Measure	Unit Cost (Rs)	Unit Cost (Rs. Lakhs)	FY 2024-25		FY 2025-26		State's Remarks
					Quantity/ Target	Budget (Rs. Lakhs)	Quantity/ Target	Budget (Rs. Lakhs)	
22.6	New born screening- Inborn error of metabolism	per kit	450	0.00		-			<p>Ongoing Activity</p> <p>Background & Justification</p> <p>Screening of Inborn Error of Metabolism of New Born at Biochemistry Department of SCB MC&H on Pilot basis:</p> <p>i) Screening of Inborn Error of Metabolism (IEM) of new born is started on pilot basis at the Department of Biochemistry, SCB MC&H, Cuttack . Initially screening of Congenital Hypothyroidism, CAH and G6PD deficiency is undertaken for inborns at O&G ward of SCB MC&H.</p> <p>ii). Already steps have been taken up by the State for screening of Himoglobinopathies of newborn at the Department of Biochemistry, SCB MC&H, Cuttack (Under sickle cell project jointly undertaken with CMC , Vellore)</p> <p>III). Along with screening of Himoglobinopathies, screening of Congenital Hypothyroidism, CAH and G6PD deficiency is undertaken for inborn at O&G ward of SCB MC&H.</p> <p>IV). Annually around 4500 (about 75% of total deliveries of 6000) newborns will be screened for identification of Himoglobinopathies and IEM like Congenital Hypothyroidism, CAH and G6PD deficiencies.</p> <p>V). Treatment facilities for conditions under Himoglobinopathies and IEM like Congenital Hypothyroidism and G6PD deficiency are available in the existing system and early counseling and medicinal advice can prevent mortality and the burden of disability.</p> <p>Proposal for 2024-25:</p> <p>The Screening kit was procured as per previous year plan which will be utilized for screening during 2024-25.</p> <p>So there is no budget proposed in 2024-25. The activity will continue.</p>



S.No.	Scheme/ Activity	Unit of Measure	Unit Cost (Rs)	Unit Cost (Rs. Lakhs)	FY 2024-25		FY 2025-26		State's Remarks
					Quantity/ Target	Budget (Rs. Lakhs)	Quantity/ Target	Budget (Rs. Lakhs)	
22.7	Referral Support for Secondary/ Tertiary care Services	Lumpsum							<p>Ongoing Activity:</p> <p>Background & Justification: As per RBSK mandate, the children identified with prescribed birth defect conditions are to be treated at Tertiary level facilities. Under RBSK, 8 private cardiac Hospitals are empanelled (Narayan Hrudayalaya Ltd., Mission Hospital, Durgapur & Sri Sai Sanjivane Hospital, Raipur) and 1 Private Hospital is empanelled for treatment of Eye defect cases (LVPEI, BBSR). Also children are referred to Govt. Tertiary facilities like SCB MC&H, Cuttack, MKCG MC&H, Berhampur, VSS MC&H, Burla & AIIMS, BBSR.</p> <p>Plan to cover following cases through empanelled Hospitals during 2024-25:</p> <ol style="list-style-type: none"> 1. Neural Tube Defect -50 2. Talipes (Club foot) - Budget dropped as not approved in 2022-24. 3. Development Dysplasia of the hip- 10 4. Congenital Cataract - 600 5. Congenital Deafness -2500 children Budget Shifted & Proposed at NCD-11 NPPCD- Also children issued with disability certificate may be covered under ADIP Scheme. During 2022-23, No hearing aid was supplied by AYJNISHD, Janala due no availability of stock at their institution. 6. Congenital Heart Disease - 400 7. Retinopathy of prematurity - 250 8. Rheumatic Heart Disease- 10 9. Vision Impairment (Strabismus) -200 10. Cleft Lip + Cleft Palate- Agencies tied up are SCB MCH, MKCG MCH, Smile Train & Mission Smile empanelled hospitals - Free of cost <p>RBSK referral support is a demand driven activity. Funds are available under this head at state PIP. However , district to spend & book expenditure under this line item following the RBSK referral treatment cost guideline issued by Gol & communicated to districts from time to time.</p> <p>Proposal for FY 2024-25: Budgeted for 1720 birth defect cases (NTD- 50, DDH-210, Congenital Cataract-600, CHC-400, RHD-10, Strabismus-200 & RoP-250 Cases). The amount Proposed for treatment in</p>
22.7.1	Neural Tube Defect - Agencies tied up are SCB MCH & AIIMS BBSR	Per Case	35000	0.35	50	17.50	50	17.50	<p>Ongoing Activity:</p> <p>Background & Justification: Neural Tube Defect - Agencies tied up are SCB MCH & AIIMS BBSR &</p> <p>Progress: During 2024-25, 45 NTD cases were treated.</p> <p>Proposal for FY 2024-26: Budget proposed @Rs.35000/- per case x 50 cases per year</p>
22.7.2	Talipes (Club foot) - Agencies tied up are CIIT Delhi. Club foot clinic operational in 11 facilities	Per Case	3000	0.03		0.00			<p>The activity is managed by H&FW Department. Though H&FW Department has MoU with CIIT, CIIT support is only limited to supply of Special Shoes. The services is provided at 14 selected DHHS, & MCHs. Consumables to be met out of State budget. The budget proposed in 2022-24 was dropped in last PIP.</p> <p>No Proposal for 2024-25</p>
22.7.3	Development Dysplasia of the hip- Agencies tied up are SCB MCH, SBNIRTAR & AIIMS BBSR	Per Case	60000	0.60	10	6.00	10	6.00	<p>Ongoing Activity:</p> <p>Proposal for FY 2024-25: Development Dysplasia of the hip- Agencies tied up are SCB MCH, SBNIRTAR & AIIMS BBSR.</p>

D. B. G.
15/8/2024


S.No.	Scheme/ Activity	Unit of Measure	Unit Cost (Rs)	Unit Cost (Rs. Lakhs)	FY 2024-25		FY 2025-26		State's Remarks
					Quantity/ Target	Budget (Rs. Lakhs)	Quantity/ Target	Budget (Rs. Lakhs)	
22.7.4	Congenital Cataract - Agency tied up is LVPEI BBSR	Per Case	20000	0.20	600	120.00	600	120.00	Ongoing Activity: Background & Justification: Congenital cataract is covered under RBSK and LVPEI, BBSR is tied up under RBSK for treatment of Eye Defect conditions under RBSK. Progress: During 2022-23, 597 Congenital cataract cases were treated. Proposal for FY 2024-26: Budget proposed @Rs.20000/- per case x 600 cases per year
22.7.5	Congenital Deafness - Agency tied up for supply of digital & programmable hearing aid	Per Case	10000	0.10		0.00		-	Congenital Deafness - The procurement will be made through GeM/ the existing rate contract of AYJNISHD, Mumbai to be followed & budgeted @Rs.10000/- per case x 2500 cases = Rs.250.00 lakhs Not Proposed as proposal not approved in 2022-24. Budget Proposed at NCD-11 NPPCD- Children issued with disability certificate may be issued Hearing Aid under ADIP Scheme. AYJNISHD was unable to supply hearing aid during 2022-23, due to non availability of Hearing Aid at its Odisha center.
22.7.6	Congenital Heart Disease - Agencies tied up are SCB MCH & Narayana Hrudalaya Ltd.	Per Case	160000	1.60	400	640.00	400	640.00	Ongoing Activity: Background & Justification: Under RBSK, treatment provision for CHD cases is covered. Treatment of CHD cases is conducted at SCB MC&H , Cuttack, Capital Hospital, BBSR (Device Closure cases only) and Private empanelled Hospitals. Progress: During the Year 2022-23, 557 CHD cases have been treated at Govt. & Private empanelled Hospitals. Proposal for FY 2024-26: Budget proposed @Rs.160000/- per case (on average basis) x 400 cases per year
22.7.7	Retinopathy of prematurity - Agency tied up is LVPEI BBSR	Per Case	10000	0.10	211	21.10	211	21.10	Ongoing Activity: Background & Justification: RoP is one of the Health condition covered under RBSK. Under RBSK Model Costing, Funds for RoP laser therapy is also suggested. Prior to RBSK, RoP screening was conducted at Capital Hospital, BBSR and with support of RBSK, the RoP screening services extended to 3 MC&Hs and 10 District Hospitals. Annually around 250 cases are being identified with RoP who require timely laser Therapy to prevent blindness among such high risk category. The activity is an Ongoing activity under RBSK. Progress: During the year 2022-23, 180 RoP Laser therapy done. Payment is not made. The same activity has been proposed under Supplementary PIP 2023-24. Proposal for FY 2025-26: Budget proposed @Rs.10000/- per eye x 211 cases per year

D. B. G.
15/8/2024

S.No.	Scheme/ Activity	Unit of Measure	Unit Cost (Rs)	Unit Cost (Rs. Lakhs)	FY 2024-25		FY 2025-26		State's Remarks
					Quantity/ Target	Budget (Rs. Lakhs)	Quantity/ Target	Budget (Rs. Lakhs)	
22.7.8	Rheumatic Heart Disease- Agencies tied up are SCB MCH & Narayana Hrudalaya Ltd.	Per Case	110000	1.10	10	11.00	10	11.00	Ongoing Activity: Background & Justification: Rheumatic Heart Disease is covered under RBSK. Hospitals have been empanelled for treatment of RHD cases under RBSK. Progress: During the Year 2022-23, Six RHD cases were treated under RBSK. Proposal for FY 2024-26: Budget proposed @Rs.110000/- per case x 10 cases per year
22.7.9	Vision Impairment (Strabismus) - Agencies tied up are AIIMS BBSR & LVPEI BBSR	Per Case	8500	0.09	200	17.00	200	17.00	Ongoing Activity: Background & Justification: Treatment of Strabismus is covered under RBSK and Prescribed rate chart is available under RBSK Model Costing. Progress: During 2022-23, 204 children identified with Strabismus have been provided surgery at empanelled Hospital. Proposal for FY 2024-25: Budget proposed @Rs.8500/- per case x 200 cases per year
22.7.10	Travel support for cases treated at secondary/ tertiary (within & outside of the State)	Per case	2000	0.02		-			Dropped as per recommendation of NPCC Background & Justification: State has planned to treat/ manage 1720 cases at referral institutions within and outside of the state as per RBSK mandate. Additional support in terms of travel cost to reach out/ return back from specified referral institutions. Most of the cases are generally accompanied by parents/ guardians. Some of them also required to attend institutions more than once. Proposal for FY 2024-25: @Rs.2000/- per case X 1720 cases Justification: As 102 covers only 0-1 year children & mothers and 108 covers critical cases, additional budget has been proposed for transportation of cases under RBSK.



S.No.	Scheme/ Activity	Unit of Measure	Unit Cost (Rs)	Unit Cost (Rs. Lakhs)	FY 2024-25		FY 2025-26		State's Remarks
					Quantity/ Target	Budget (Rs. Lakhs)	Quantity/ Target	Budget (Rs. Lakhs)	
22.8	Center of Excellence	Lumpsum		-		-			Ongoing Activity Background & Justification: During 2023-24, DEIC, Cuttack is to be established as CoE for Early Intervention services as approved in PIP 2023-24. Proposed Activities as CoE: 1) Organize capacity building programme for DEIC staff as approved in the PIP. 2) Coordinate with resource persons and with National Institutes like NIMHANS, Bangalore and SVNIRTAR, Olatpur for mentoring visits to different DEICs of the State. 3) Document different success stories and case studies for demonstration. 4) Post training follow up handholding sessions through online mode and Coordinate the teleconsultation services for DEIC staff with thematic experts from National Institutes. Progress: DEIC, SVPPGIP, Cuttack is equipped with required infrastructure, Staff and equipment to act as CoE for the State and conduct different training programmes on Early Intervention services. SVPPGIP, Cuttack is also a referral Institution of the State. Proposal for 2024-25: No proposal for the year 2024-25.
22.9	Mentoring support by AIIMS, MCH & Thematic experts in the field of Early Intervention	Per DEIC	50000	0.50		-			Dropped as per recommendation of NPCC Background & Justification: Mentoring support to DEIC staff by different Thematic experts is required to strengthen and standardize proper Assessment, Therapeutic Intervention and Follow up care of Developmental delay children. In this regard, required coordination has been made with National Institutes like NIHANHS, Bangalore & SVNIRTAR, Olatpur for extending mentoring visits to DEICs and Organize Capacity Building Programme for DEIC staff in line with the training needs as per DEIC guideline. Progress: Functional DEIC: 32 - During 2023-24, Mentoring visits will be conducted by Multidisciplinary team from NIMHANS & SVNIRTAR. Proposed Activities: To standardize assessment, Therapeutic Intervention and progress tracking, following activities will be carried out : 1) Mentoring Visits by Multidisciplinary team of NIMHANS & SVNIRTAR & extend handholding support during visit. 2) Assessment of gaps & Positive Practices for further improvement. 3) Based on assessment, Suggest for the need of the specific training programmes to be conducted for DEIC staff. 4) As per approval of State, extend technical support/ Resource Persons in organizing thematic training programme for the DEIC staff. 5) Post training evaluation of DEIC by the experts .
22.10	Any other equipment (please specify)	Per DEIC		0.00		0.00		-	


 15/3/2024



S.No.	Scheme/ Activity	Unit of Measure	Unit Cost (Rs)	Unit Cost (Rs. Lakhs)	FY 2024-25		FY 2025-26		State's Remarks
					Quantity/ Target	Budget (Rs. Lakhs)	Quantity/ Target	Budget (Rs. Lakhs)	
22.10.1	Printing cost for DEIC	Per DEIC	40000	0.40		-		-	<p>Dropped as per recommendation of NPCC</p> <p>Background & Justification: For printing of different assessment form and registers of DEIC, the annual printing cost is approved in the PIP .</p> <p>Progress: During the year 2022-23, the required printing activity were carried out by DEICs.</p>
22.10.2	CoE on Early Intervention in the State	Lumpsum	900000	9.00		-		-	<p>Ongoing Activity (To be taken up through State Budget)</p> <p>Background & Justification: DEIC, Cuttack is approved to act as CoE for Early Intervention Services in the State for the Year 2023-24. DEIC, SVPPGIP, Cuttack is established as a model DEIC of the State. Out of 14 sanctioned DEIC positions, 12 staff are in Place and out of mandated 216 DEIC equipment, 198 number of DEIC equipment are in place. DEIC is equipped with different units like Medical Officer room, waiting room, Special educator room, Physiotherapy room, Sensory Integration room, Development Assessment unit, Vision Assessment Unit, Social Worker room, DEIC Manager & Data Entry room, Play area, Reception, dedicated plaster area for fixed day Club Foot Clinic,etc SVPPGIP is also a referral Institution of the State. Proposed Activities: 1) Carry out Training need assessment, Capacity Building of DEIC staff on proper assessment, intervention and follow up. 2) Create a pool of Master trainers within DEIC & linkage with national institutes like SVNIRTAR, AIIMS, IPGME&R (Kolkata) National Institute for Hearing Handicapped (Janala), National Institute for Empowerment of persons with Intellectual Disability (Secunderabad),NIMHANS(Bangalore) and Eye institutes for organizing early intervention focused thematic training programmes.</p>
23	Community Based Care - HBNC & HBYC					3,004.82		2,464.48	
23.1	Incentive for Home Based New-born Care programme	Per Newborn	250	0.003	599873	1,199.75	599873	1,199.75	<p>Ongoing Activity</p> <p>Background: Home based newborn care is provided to all newborns through 6/7 visits by ASHAs for early identification of danger signs and referral. ASHAs are provided an incentive of Rs250/- for the same.</p> <p>Progress: Live birth reported in HMIS in 2022-23- 599873. During 2022-23, 86% of reported live birth received all 6 HBNC visits in 2022-23 as per HBNC reports. However, expenditure of incentive was 79% as per FMR.</p> <p>Proposal: Therefore, during 2024-26, it is expected to cover all live births reported during 2023-24, i.e. -599873 Incentive for community follow up of SNCU discharge cases as per HBNC schedule after discharge from SNCU is also included under this line item. Budgeted 80% looking into expenditure trend</p>

D. B. / 15/3/2024

S.No.	Scheme/ Activity	Unit of Measure	Unit Cost (Rs)	Unit Cost (Rs. Lakhs)	FY 2024-25		FY 2025-26		State's Remarks
					Quantity/ Target	Budget (Rs. Lakhs)	Quantity/ Target	Budget (Rs. Lakhs)	
23.2	Incentive to ASHA for quarterly visits under HBYC	Per ASHA	250	0.00	599873	1,199.75	599873	1,199.75	Ongoing Activity Background: Home based care of young children is provided to all young children between 3-15 months through 5 quarterly home visits by ASHAs for growth monitoring, early identification of danger signs and referral, early childhood development and provision of IFA, ORS & Zinc. ASHAs are provided an incentive of Rs250/- for the same. Progress: Live birth reported in HMIS in 2022-23- 599873. During 2022-23, 76% of targeted children have received all 5 HBYC visits in 2022-23 as per HBYC reports. However, expenditure of Incentive was 78% as per FMR. Proposal: Therefore, during 2024-26, it is expected to cover all live births reported during 2023-24,i.e. 599873. Budgeted 80% looking into expenditure trend
23.3	New ASHA HBNC Kits	Per Kit	1000	0.01	49990	499.90	0	0.00	Ongoing Activity Background: ASHAS are provided with HBNC & HBYC kits which are used during their HBNC & HBYC home visits, for assessment of newborns & young children. Each year some funds are kept for replenishment of old items from these kits in order to ensure all the items in these kits are functional. However, procurement at district level could not be done which has also been observed during field level validation that a lot of HBNC kit items are either unavailable with ASHAs or non-functional, which affects the quality of HBNC visits. Proposal: Therefore, during 2024-25, it is proposed to provide all ASHAs with new HBNC kits (since it has not been supplied from the State for a long time) and no
23.4	Replenishment of ASHA HBNC and HBYC kits	Per Kit		0.00		0.00		0.00	
23.5	Printing cost for HBYC	Per Booklet	30	0.00	49990	15.00	49990	15.00	Ongoing Activity Background: HBYC is provided to all young children between 3-15 months through 5 quarterly home visits by ASHAs for growth monitoring, early identification of danger signs and referral, early childhood development and provision of IFA, ORS & Zinc. ASHAs are provided with a HBYC checklist for conducting the visits. These checklists are provided to ASHA in form of a booklet. As no. of new born per ASHA will vary from 18 to 25, it is proposed to print 30 checklists per booklet. Proposal: Therefore, budget proposed for all 49990 ASHAs during 2024-26
23.6	State level ToT on Supportive supervision of HBNC & HBYC by AYUSH MOs & CHOs	Per batch	74000	0.74	3	2.22	0	0.00	New Activity: Background: HBNC & HBYC are powerful community level tools for early identification of high risk babies, which if properly utilized could lead great results in timely saving of vulnerable newborns and children. Progress: However, as observed from the HBNC & HBYC reports, only about 4% of newborns are identified with danger signs and 2% sick children identified under HBYC. Although ANMs make joint visits along with ASHAs and provide handholding support, the outcome is not encouraging. Therefore, there is a need of strengthening the quality of HBNC & HBYC implementation in the State through



S.No.	Scheme/ Activity	Unit of Measure	Unit Cost (Rs)	Unit Cost (Rs. Lakhs)	FY 2024-25		FY 2025-26		State's Remarks
					Quantity/ Target	Budget (Rs. Lakhs)	Quantity/ Target	Budget (Rs. Lakhs)	
23.7	District level Supportive supervision training of HBNC & HBYC by AYUSH MOs & CHOs	Per batch	43000	0.43	36	15.48	0	0.00	supportive supervision by involving AYUSH MOs and CHOs. A comprehensive action plan has been devised for strengthening HBNC & HBYC. Details at RCH-3 Child Health write-up annexure. Proposal: One of the components of the comprehensive plan is to develop a cadre of supervisors in form of AYUSH MOS & CHOs for supportive supervision of HBNC & HBYC. Accordingly, a cascade level training for training of AYUSH MOs & CHOs has been proposed. For CHOs, the training is planned in an integrated module. 1. ToT Participants: ADPHOFW, DMRCH, AM CP of all districts and 15 nos of State Level, i.e. 105 persons; Batch Size: 35 Per batch, 3 batches required (Including printing of training modules) 2. For AYUSH MOs, since training will be at district level, total no. of AYUSH Mos = 1485 across districts. However, as per availability of AYUSH MOs in one district,
23.8	One day State level training of newborn amabassadors on tracking of high risk newborns	Per batch	71000	0.71	9	6.39	0	0.00	New Activity: Background: Odisha has the 2nd highest NMR in the country, with 75% of newborns dying within 7 days of birth. Therefore, it is imperative to identify the high risk newborns early (through HBNC) and follow up the high risk cases at least till 1 month, to ensure their survival. Intensive tracking & follow up would help in reducing the neonatal mortality in the State. Progress: Based on the recommendations of an expert committee for reduction of neonatal mortality, the State has initiated the process of identifying one nursing officer in each headquarter CHC level for telephonic follow up of high risk newborns, who are termed as 'newborn ambassadors'. An SOP has also been developed for the same. These identified ambassadors will be trained and will be provided a CUG for undertaking the activity. Proposal: To train the identified newborn ambassadors on the SOP and the modalities & implications of tracking. In this regard, one day State level training of newborn ambassadors is proposed for 314 participants + 10 State level consultants = 324 persons in 9 batches @ 35 persons/ batch
23.9	State level orientation on HBNC-HBYC web portal	per batch	83000	0.83	1	0.83	0	0.00	New Activity Proposed as per Gol recommendation As per PIP orientation meeting, a web portal on HBNC-HBYC is to be launched. Therefore, an one day orientation of all State level stakeholders (all RMNCHA programme officers, data managers & consultants) is proposed on the same.
23.10	State level training of district participants on HBNC-HBYC web portal	per batch	71000	0.71	5	3.55	0	0.00	New Activity Proposed as per Gol recommendation One day State level training of district level participants (ADPHO-FW, DMRCH, DDM, AM CP, APM, CPM), Total participants = 30 x 5 + 7 CPM = 157, Batch size= 30; Proposed batches = 5
23.11	District level training of block participants on HBNC-HBYC web portal	Per batch	31500	0.32	38	11.97	0	0.00	New Activity Proposed as per Gol recommendation One day district level training of block level participants (Moi/c, BPM, BDM), Total participants = 314 x 3= 942, Batch size= 25; Proposed batches = 38

S.No.	Scheme/ Activity	Unit of Measure	Unit Cost (Rs)	Unit Cost (Rs. Lakhs)	FY 2024-25		FY 2025-26		State's Remarks
					Quantity/ Target	Budget (Rs. Lakhs)	Quantity/ Target	Budget (Rs. Lakhs)	
23.12	HBNC format for ASHA (@ 25 formats per ASHA for 49990 ASHAs)	Per format	100	0.00	49990	49.99	49990	49.99	Ongoing Activity: Budget shifted from HSS-3, Community Engagement Sl. No 159 (ASHA) as per NPCC recommendation
24	Facility Based New Born Care					804.01		771.44	
24.1	Establishment cost of New Born Care Units (SNCU/ NBSU/ NBCC/ KMC/ MNCU)					39.15		-	
24.1.1	Equipment for new MNCU	Per unit	1305000	13.05	3	39.15	0	0.00	Background: MNCU is an additional unit of SNCU to accommodate stable SNCU babies along with their mothers, for observational care. The unit is to be located near the SNCU & PNC ward, so that mothers & newborns of both inborn & outborn cases could stay in the MNCU. Progress: A MNCU is established adjoining each DHH level SNCU for step down care along with their mother. But in medical college hospitals, as SNCU is not a part of the NMC guidelines, a MNCU is required to accommodate stable newborns for observational/ step down care. Proposal: Therefore, it is proposed to establish three 20 bedded MNCUs at SCB, MKCG & PRM MCH in the PNC ward during FY 24-25. Civil Cost @ Rs. 30.00 Lakhs is proposed under HSS-4 Civil Infrastructure. Equipment cost @Rs13.05 Lakhs is proposed for 3 units
24.2	Operating cost of New Born Care Units (SNCU/ NBSU/ NBCC/ KMC/ MNCU)					460.34		468.14	
24.2.1	Operating expenses for SNCU					267.00		267.00	Ongoing Activity Background: Operating expenses for SNCU is proposed as per GoI norms. Progress: During 2022-24, the same was proposed as per GoI guidelines. However, utilization has been between 60-80%. Proposal: Therefore, budget proposed as per expenditure trend.
24.2.1.1	12 bedded SNCU	Per Unit	600000	6.00	30	144.00	30	144.00	Ongoing Activity For 30 SNCU @ Rs. 6.00 Lakhs per annum (Angul, Bargarh, Boudh, Deogarh, Jajapur, Jagatsingpur, Jharsuguda, Kandhamal, Jeypore, Malkanagiri, Nabarangpur, Umerkot, Nayagarh, Nuapada, Puri, Sundrgrh,Sambalpur, Sonepur, Kendrapada, Dhankanal, Khurda, Athagarh, Karanjia, Rairngpr, Baliguda, Bhanjnagar, Udala, Anandpur, Patnagarh & City Hospital BHP) No new Proposal for setting up of 12 bedded SNCU in 2024-26
24.2.1.2	For 24 bedded SNCU	Per Unit	1000000	10.00	9	63.00	9	63.00	Ongoing Activity For 11 SNCU @ Rs. 10.00 Lakhs per annum (Bolangir, Bhadrak, Rayagada, SCB, Kalahandi, Koraput, Gajapati, Keonjhar, RGH RKL) No new Proposal for setting up of 24 bedded SNCU in 2024-26
24.2.1.3	For 36 bedded SNCU	Per Unit	1500000	15.00	4	36.00	4	36.00	Ongoing Activity For 4SNCU @ Rs. 15.00 Lakhs per annum (VSS MCH, Capital Hospital BBSR, Balasore & Mayurbhanj) Budget Proposed 60% as per expenditure trend

D. B. G.
15/8/2024

S.No.	Scheme/ Activity	Unit of Measure	Unit Cost (Rs)	Unit Cost (Rs. Lakhs)	FY 2024-25		FY 2025-26		State's Remarks
					Quantity/ Target	Budget (Rs. Lakhs)	Quantity/ Target	Budget (Rs. Lakhs)	
24.2.1.4	For 72 beded SNCU	Per Unit	2000000	20.00	2	24.00	2	24.00	Ongoing Activity -1, Expansion - 1 Recurring cost for 2 SNCUs @ Rs.20.00 Lakhs (SVPPGIP, Cuttack & MKCG MCH Berhampur) Recurring cost for MKCG, MCH was approved for 36 bedded SNCU. However, the unit is functioning with 70 beds (expansion of beds met out of State plan). Therefore recurring cost is proposed for 72 beds (@Rs.20.00 lakhs per unit) Budget Proposed 60% as per expenditure trend
24.2.2	Operating expenses for NBSU	Per Annum	105000	1.05	72	75.60	72	75.60	Ongoing Activity Background: Operating expenses for NBSU is proposed as per Gol norms. Progress: During 2022-24, the same was proposed as per Gol guidelines. However, utilization has been 60%. Proposal: Therefore, budget proposed as per expenditure trend. Total approved in 2022-24: 72; Unit Cost as per Gol guideline : Rs.1,75,000/- per annum; Recurring Cost proposed (60% based on expenditure analysis) @ Rs.1,05,000/- per annum/ unit for 72 units
24.2.3	Operating expenses for NBCC	Per Unit	14000	0.14	486	68.04	486	68.04	Ongoing Activity Background: Operating expenses for NBSU is proposed as per Gol norms. Progress: During 2022-24, the same was proposed as per Gol guidelines. However, utilization has been 70%. Proposal: Therefore, budget proposed for functional DPs - 486 @ Rs.14,000/- per annum (Proposed 70% based on expenditure analysis)
24.2.4	Operating expenses for Family participatory care (KMC)	Lumpsum		-		49.70		49.70	Ongoing Activity Background: Kangaroo Mother Care unit are to be established adjoining each SNCU/ FRU NBSUs as per Gol mandate for provision of KMC to all stable low birth weight SNCU & NBSU admissions. Recurring Cost as per Gol Guideline: Rs.1,00,000/- per annum for DHH & Rs.50,000/- per annum for Other facility level KMC units.
24.2.4.1	Operating expenses for existing KMC at DHHs & MCHs	Per unit per annum	100000	1.00	37	25.90	37	25.90	Progress: 105 KMC units have been established in the State adjoining all SNCUs, NBSU FRUs and certain high case load non FRU NBSUs. Recurring cost was proposed for all 105 facilitates in a phased manner during 2022-24. However, expenditure has been around 70%
24.2.4.2	Operating expenses for existing KMC at other facilities/ FRUs	Per unit per annum	50000	0.50	68	23.80	68	23.80	Proposal: 1. Therefore, recurring cost for the existing 105 KMC units have been proposed at 70% based on expenditure analysis. A. For existing KMC units at 32 DHHs & 5 MCHs (SCB MCH Cuttack, VIMSAR Burla, SVPPGIP Cuttack, MKCG MCH Berhampur and SLN MCH Koraput) @Rs.70,000 per unit per annum X 37 units B. For existing KMC units at 68 Other facilities/ FRUs @Rs.35,000 per unit per annum X 68 units (Budgeted 70% based on expenditure analysis)

D. B. G.
15/3/2024

S.No.	Scheme/ Activity	Unit of Measure	Unit Cost (Rs)	Unit Cost (Rs. Lakhs)	FY 2024-25		FY 2025-26		State's Remarks
					Quantity/ Target	Budget (Rs. Lakhs)	Quantity/ Target	Budget (Rs. Lakhs)	
24.2.5	Operating expenses for Mother new-born Care Unit (MNCU)	Per unit per annum	260000	2.60		-	3	7.80	New Activity Background: MNCU is an additional unit of SNCU to accommodate stable SNCU babies along with their mothers, for observational care. The unit is to be located near the SNCU & PNC ward, so that mothers & newborns of both inborn & outborn cases could stay in the MNCU. Progress: A MNCU is established adjoining each DHH level SNCU for step down care along with their mother. But in medical college hospitals, as SNCU is not a part of the NMC guidelines, a MNCU is required to accommodate stable newborns for observational/ step down care. Proposal: Therefore, it is proposed to establish three 20 bedded MNCUs at SCB, MKCG & PRM MCH in the PNC ward during FY 24-25. Recurring cost for the same will be proposed in FY 25-26.
24.3	Training & Capacity Building					174.91		172.52	
24.3.1	TOT for NSSK			0.00		0.00		0.00	Saturated. No proposal for 2024-26
24.3.2	NSSK Training for Medical Officers	16/ batch	115800	1.16	4	4.63	4	4.63	Ongoing Activity Background: NSSK trainings are to be provided to all medical officers and nursing officers based on the revised NSSK training package. Progress: 10 batches were proposed in 2022-24 which has been completed. Proposal: Since NSSK module has been revised, it is proposed to train all the O&G specialists posted in DHH & MCHs on the revised module. Accordingly, 4 specialists each from DHH & 3 old MCHs have been proposed as participants. Target: 32 DHH x 4 +3 old MCH x 4 = 140 participants Proposal for 2024-25 : 70 participants, i.e. 4 batches @Rs1.16 lakhs per batch. 16 participants per batch Proposal for 2025-26 : 70 participants, i.e. 4 batches
24.3.3	NSSK Training for SNs/ CHOs	16/ batch	108600	1.09	4	4.34	5	5.43	Ongoing Activity Background: NSSK trainings are to be provided to all medical officers and nursing officers based on the revised NSSK training package. Progress: NSSK trainings for CHOs were proposed in 2022-24 which has been completed. Proposal: 2 days NSSK Training for nursing officers of DHH & MCH on revised NSSK module. Target: 32 DHH x 4 +3 old MCH x 4 = 140 participants Proposal for 2024-25 : 64 participants, i.e. 4 batches @Rs1.08 lakhs per batch. 16 participants per batch Proposal for 2025-26 : 76 participants, i.e. 5 batches



S.No.	Scheme/ Activity	Unit of Measure	Unit Cost (Rs)	Unit Cost (Rs. Lakhs)	FY 2024-25		FY 2025-26		State's Remarks
					Quantity/ Target	Budget (Rs. Lakhs)	Quantity/ Target	Budget (Rs. Lakhs)	
24.3.4	4 days Training for facility based new-born care	Per person	2,19,700	2.20	48	105.46	48	105.46	<p>Background: 4 days FBNC training is to be provided to MOs & Nursing Officers of all SNCUs as per Gol guidelines.</p> <p>Progress: FBNC trainings were proposed for 146 persons during 2022-24. Of which 98 persons were trained in 2022-24.</p> <p>Proposal: To provide FBNC training to untrained MOs & NOs of 44 SNCUs. Participants: 2 NOs & 1 MO from each SNCU = 132; Proposal for 2024-26: 96 (32 MOs, 64 NOs), i.e. 48 in each year (16 MOs & 32 NOs); Proposal for 2024-26: 48 persons per year</p> <p>Unit cost for training includes photocopy of modules</p>
24.3.5	2 weeks observer ship for facility based new-born care	6/ batch	2,10,000	2.10	2	4.20	3	6.30	<p>Background: 2 weeks FBNC observership is to be provided to MOs & Nursing Officers of all SNCUs as per Gol guidelines.</p> <p>Progress: FBNC observership trainings were proposed for 12 batches during 2022-24. Of which all 12 completed in 2022-24. Cumulative load: 1008, Achievement till 2023-24 (till Q1):374; Remaining load:634</p> <p>Proposal: 2 weeks observership of SNCU MOs & NOs will be conducted at SVPPGIP Cuttack, facilitated by 2 in-house RPs and 2 outhouse RPs from state level. Target for 2024-25: 2 batches & 2025-26: 3 Batches</p>
24.3.6	Two weeks observership of NBSU staff in SNCU	4/ batch	72560	0.73	46	33.38	47	34.10	<p>New Activity</p> <p>Background: Certain NBSUs in the State are sub-optimally utilized with low bed occupancy rate, resulting in overcrowding in the SNCUs. An interaction with the SNCU in terms of observership will be helpful in confidence building of NBSU staff, improving coordination between SNCU & NBSU staff and referral back from SNCUs.</p> <p>Progress: Currently, NBSU staff are provided with 3 days NBSU training, but due to lack of confidence the concerned staff hesitate to admit moderately sick children for treatment.</p> <p>Proposal: Therefore, it is proposed to conduct 2 weeks observership of NBSU staff in SNCU. In one batch 1 Nursing Officer from each NBSU in the district will attend observership in the concerned Dist. level SNCU.</p> <p>Total batches required = 93 batches, to be proposed in 2 years</p> <p>Proposal for 2024-25: 4 persons/batch (Nursing Officers) 46 batches & 2025-26: 47 Batches</p>
24.3.7	Trainings for 2 days State level Family participatory care (KMC)	24/Per Batch	110000	1.10	5	5.50	5	5.50	<p>Ongoing Activity</p> <p>Background: FPC-KMC training is provided to all nursing officers working in KMC units.</p> <p>Progress: Cumulative load: 105 KMC x 4 = 420. Trained till 2023-24 (Q1) = 258, Remaining Load = 162.</p> <p>Proposal: Proposal for 2024-26= 13 MCH x 10 NOs=130 + 24 DHH x 8 NOs = 192 + 32 SDHs x 5 NOS = 160, i.e. 482 (including remaining load of 162). Therefore 20 batches required</p> <p>Proposal for 2024-26: 5 batches per year</p>

D. B. G.
15/3/2024

S.No.	Scheme/ Activity	Unit of Measure	Unit Cost (Rs)	Unit Cost (Rs. Lakhs)	FY 2024-25		FY 2025-26		State's Remarks
					Quantity/ Target	Budget (Rs. Lakhs)	Quantity/ Target	Budget (Rs. Lakhs)	
24.3.8	Three days Regional level training on NBSU	16/ Per Batch	165000	1.65	4	6.60	4	6.60	Ongoing Activity: Background: New born mortality is high in Odisha. MOs & SNs working in high case load institutions / FRUs earlier are either retired / transferred. So, the new entrants requires training on new guidelines of NBSU to impart regional level training to MOs & SNs. Progress: ToT has been saturated. Target for 3 days training: 72 NBSUs x 2 MOs = 144 + 72 x 4 NOs = 288, Total load = 438, Trained till date: 233; Remaining load = 199. Target batches = 8 (24/ batch). Proposal for 2024-25: 4 batches Target: 72 NBSUs x 2 Mos = 144 + 72 x 4 NOs = 288, Total load = 438, Trained till date: 233; Remaining load = 199. Target batches = 8 (24/ batch). Proposal for 2024-26: 4 batches per year
24.3.9	One day refresher training for SNCU Mo I/c, SNs & DEO at State Level	30/ batch	90000	0.90	5	4.50	5	4.50	Ongoing Activity Background: Since SNCU is a critical care unit and the data is entered in a software by a dedicated DEO, who are mostly outsourced, it is important to train them from time to time on the software along with the SNCU team, i.e. MO i/c & NO i/c. Progress: Proposed during 2022-24, all batches completed. Proposal: To be organized at State level for refresher of all SNCU MO I/c., DEOs & Nursing Officers in charge on data entry process and data management Proposed for 2024-26: 5 batches @30/ batch per year
24.3.10	One day refresher training for NBSU Mo I/c, SNs & DEO at State Level	30/ batch	90000	0.90	7	6.30		0.00	Ongoing Activity Background: Since NBSUs cater to newborns who are vulnerable and the data is entered in a software by a dedicated DEO, it is important to train them from time to time on the software along with the NBSU team, i.e. MO i/c & NO i/c. Progress: Proposed during 2022-24, all batches completed. Proposal: To be organized at State level for refresher of all NBSU MO I/c., DEOs & Nursing Officers in charge on data entry process and data management Proposed for 2024-25: 216 Persons (7 batches @30/ batch)
24.3.11	Workshop for continued Medical Education of SNCU & NBSU Staff by professional bodies (IAP, NNF etc)	Lumsump	1000000	10.00		-		0.00	Budget Not Approved
24.4	Planning and M&E					4.93		4.21	
24.4.1	SNCU Data management (excluding HR)	Per Month	300	0.00	45	1.62	45	1.62	Ongoing Activity Background: As SNCU data entry requires uninterrupted internet services for updation in SNCU online software, it requires a hotspot device and recurring data charges. Progress: All SNCUs have a desktop and hotspot device was provided to all SNCUs in 2021-22. Proposal: Therefore, budget proposed for monthly recurring data charges @ Rs. 300/- per month x 12 months x 45 units per year

D. B. Singh
15/3/2024

S.No.	Scheme/ Activity	Unit of Measure	Unit Cost (Rs)	Unit Cost (Rs. Lakhs)	FY 2024-25		FY 2025-26		State's Remarks
					Quantity/ Target	Budget (Rs. Lakhs)	Quantity/ Target	Budget (Rs. Lakhs)	
24.4.2	Data entry cost for NBSU data management			-		-		-	Ongoing Activity Background: As NBSU data is entered in the NBSU online software on day to day basis, it requires a dedicated DEO for regular entry of NBSU data. Progress: A DEO has been identified for all the NBSUs and accordingly data entry cost had been provisioned during 2022-24. The expenditure during 2022-23 was 72% as identification of DEO was done during Q1. Proposal 2024-26: Newly recruited MRA will be given the responsibility.
24.4.3	Overtime cost for hotspot/ wifi device	Per Unit	1000	0.01	72	0.72	0	-	New Activity Background: As NBSU data entry requires uninterrupted internet services for updation in NBSU online software, it requires an uninterrupted internet connection, through provision of hotspot device and recurring data charges. Progress: All NBSUs have a designated DEO and provision of PC with Printer for NBSU data management is met out of State Budget, it is proposed to provide them with a hotspot device and recurring data charges. Proposal: Therefore, budget proposed for: 1. one time cost for hotspot device = $1000 \times 72 = \text{Rs}72000$ 2. monthly recurring data charges @Rs300 per month $\times 72 = 300 \times 12 \times 72 = \text{Rs}2.59$ Lakhs per year
24.4.4	Monthly recurring cost for data charges	Per Month	300	0.00	72	2.59	72	2.59	Proposal: Therefore, budget proposed for: 1. one time cost for hotspot device = $1000 \times 72 = \text{Rs}72000$ 2. monthly recurring data charges @Rs300 per month $\times 72 = 300 \times 12 \times 72 = \text{Rs}2.59$ Lakhs per year
24.5	Printing (SNCU Data Management)			-		43.80		45.69	
24.5.1	Printing of SNCU Case Sheet	Per Sheet	50	0.00	75708	37.85	79493	39.75	Ongoing Activity Background: Standardized SNCU case sheets are used for maintaining the data of each SNCU admission which are also entered in the SNCU online software. Progress: Each year based on the expected SNCU admissions, the SNCU case sheets are printed Proposal: Printing of SNCU Case Sheet based on Expected admission in existing SNCUs during 2023-24 + 10% buffer Other printing i.e. Discharge Note, Referral Note, Admission Register (for SNCU & NBSU), Follow up Register, Facility Follow up record book, met out of SNCU contingency fund at district level Budget proposed @ Rs. 50/- per sheet $\times 75708$ sheets
24.5.2	Printing of NBSU Data Management formats/ stationeries	Per Unit/ Per Month	50	0.00	11882	5.94	11887	5.94	Ongoing Activity Background: Standardized NBSU case sheets are used for maintaining the data of each NBSU admission which are also entered in the NBSU online software. Progress: Each year based on the expected NBSU admissions, the NBSU case sheets are printed Proposal: Printing of NBSU Case sheets as per Gol guidelines. Proposal based on Expected admission in existing NBSUs during 2022-23 + 10% buffer Budget proposed @ Rs. 50/- per sheet $\times 11882$ sheets



S.No.	Scheme/ Activity	Unit of Measure	Unit Cost (Rs)	Unit Cost (Rs. Lakhs)	FY 2024-25		FY 2025-26		State's Remarks
					Quantity/ Target	Budget (Rs. Lakhs)	Quantity/ Target	Budget (Rs. Lakhs)	
24.5	MusQan certifications and recertification (National & State Certification)					24.50		24.50	Ongoing Activity: Background: MusQan is a newer initiative for quality certification of all child health units in public facilities. The State is in process of getting the facilities ready for certification. Progress: Target institutions = 32, National assessment completed for 1 institution, 10 institutions under process. Proposal: Assessment of MusQan target facilities at State & National Level for certification. To target 40 institutions in total, i.e. (32 in 2022-24 and 4 each in the upcoming 2 years, including MCH). Left out institutions on 2022-24 and 8 new to
24.5.1	State Assessment for MusQan certification	Per Unit	40,000	0.40	20	8.00	20	8.00	Budget for State level Assessment: as per LaQshya Guidelines Budget Proposal for FY 2024-26: 20 facilities per year Rs.40000 x 20 facilities = Rs. 8.00 Lakhs per year
24.5.2	National Assessment for MusQan certification	Per Unit	1,10,000	1.10	15	16.50	15	16.50	Budget for National level Assessment: as per LaQshya Guidelines Budget Proposal for FY 2024-26: 15 facilities per year Rs.110000 x 15 facilities = Rs. 16.50Lakhs per year
24.6	One day half yearly State level refresher on MusQan	Per batch	91000	0.91	6	5.46	6	5.46	New Activity Background: MusQan is a newer initiative for quality certification of all child health units in public facilities. The State has initiated MusQan mentoring during 2022-23, where 32 teams make quarterly visits to the identified facilities for supporting the institutions for MusQan certification. Proposal: To conduct a review with the institutions and their concerned mentors for expediting the process of MusQan certification and for re-training the district teams on the process . Participants: State mentors -64, District Participants-40 x 4, State level-5 = 190
24.7	Mentoring Visits to the facilities for MusQan	Lumpsum	32,56,064	32.56	1	32.56	1	32.56	Ongoing Activity: State Level Mentoring Cost: TA,DA, Accommodation and honorarium for 64 mentors comprising of State level officers, consultants, experts from MCHs & development partners for extending state level mentoring support to all paediatric units under MusQan. TA & DA for Mentors as per NHM norms proposed as mentioned below: 1. TA @ Rs. 4000/- per mentor per visit for quarterly visit = Rs. 4000/- x 64 x 4 visit =Rs. 10.24 Lakhs 2. DA & Accommodation @ Rs. 1625/- per mentor per day/ per visit for 3 days visit= Rs. 1573/- x 64 mentors x 3 days x 4 visits= Rs. 12.08 Lakhs 3. Honorarium @Rs.4000/- per mentor per visit X 64 mentors X 4 Quarterly visits= Rs. 10.24 lakhs (honorarium proposed as per Laqshya guidelines) Total: Rs. 32.56 Lakhs Per year
24.8	Day / Week celebration : Newborn Care Week (Nov 15-21) & World Pneumonia Day (12 Nov)			-		-		-	List of days expanded as per the communication by Gol on observation of days at HWCs
24.8.1	At State level	Per event	100000	1.00	2	2.00	2	2.00	Felicitation of 6 best performing SNCUs(3) and NBSUs (3) at State Level during National Newborn week
24.8.2	At Dist level	Per event per dist	15000	0.15	60	9.00	60	9.00	
24.8.3	At Block level	Per event	2000	0.02	314	6.28	314	6.28	
24.8.4	PHC/SC Level		3000					-	Fund to be met out of IEC budget PHC/SC-HWC

S.No.	Scheme/ Activity	Unit of Measure	Unit Cost (Rs)	Unit Cost (Rs. Lakhs)	FY 2024-25		FY 2025-26		State's Remarks
					Quantity/ Target	Budget (Rs. Lakhs)	Quantity/ Target	Budget (Rs. Lakhs)	
24.8.5	Awareness through community radio	Per day	4500	0.05	24	1.08	24	1.08	
25	Child Death Review					70.26		65.94	
25.1	Training & Capacity Building					4.33		0.00	
25.1.1	Two days State level refresher on MPCDSR	30/Per batch	1,08,150	1.08	4	4.33		-	<p>New Activity Background: The MPCDSR software was rolled out in 2022-23 for capturing all the maternal & child deaths at source, so that no deaths are missed and the reporting of maternal & child deaths improve. It is a newer software and trainings on the software were done in 2022-23, so refresher trainings on the same are required. Progress: Trainings were conducted in 2022-23. However, reporting in the MPCDSR software is only 21% of the actual reported deaths in the CDR reports of 2022-23. Proposal: Therefore, it is proposed to conduct a two days State level Refresher training of data handlers and programme officers/ managers on MPCDSR where one day is dedicated for MDR and one day for CDR Total requirement : 4 batches 3 batches for dist level participants (ADPHOFW, DMRCH & DDM) and on batch for MCH level participants (HoD O&G/ HoD Paed. and Hospital manager)</p>
25.2	Incentive / Honorarium Child Death Review			-		62.38		62.38	
25.2.1	Brief investigation by ANM (all deaths)	Per case	100	0.00	11666	11.67	11666	11.67	<p>Ongoing Activity Background: A set of incentives & honorariums are provisioned in the child death review guidelines for the different level of information & review. Progress: As per SRS , about 30380 U5 deaths are expected in the State, of which 60% has been set as target as key deliverables for 2024-25 i.e. 18228 & 80% for FY 2025-26, i.e. 24,304. As per recommendation of NPCC budgeted for 11666 deaths which is 64% of target FY 2024-25 & 48% target for FY 2025-26 Budget revised as recommendation of NPCC.</p>
25.2.2	Investigation by investigator teams (No of verbal autopsy to be done @ 6 cases per month)	Per case	500	0.01	8880	44.40	8880	44.40	<p>Ongoing Activity Background: A set of incentives & honorariums are provisioned in the child death review guidelines for the different level of information & review. Progress: As per GoI guidelines, at least 6 cases per block per month are to be investigated in details and of all the reported cases, which accounts about 76% of cases investigated by ANM. As target for ANM has been revised as per recommendation of NPCC i.e. 11666, team investigation incentive is proposed for 76% of 11666 cases= 8880 Proposal: Honorarium for verbal autopsy Rs.300/- per team per case and Travel expenses Rs.200/- per team per case. Budget revised as recommendation of NPCC.</p>

D. B. / 15/3/2024

S.No.	Scheme/ Activity	Unit of Measure	Unit Cost (Rs)	Unit Cost (Rs. Lakhs)	FY 2024-25		FY 2025-26		State's Remarks
					Quantity/ Target	Budget (Rs. Lakhs)	Quantity/ Target	Budget (Rs. Lakhs)	
25.2.3	Support cost for family members to attend review meeting conducted by Collector	Per case	200	0.00	240	0.48	240	0.48	Ongoing Activity: Background: As per Gol guidelines, the district collector should review 2 sample cases each quarter in presence of the family members, for which a support cost of RS 200 is provisioned for 2 family members of the 2 cases. Progress: During 2022-24, budget was proposed for 2 cases per qtr per district, and the same is to be proposed during 2024-26. Proposal: Cases to be reviewed @2 cases per qtr per dist i.e. 2 X 4X 30= 240 cases, therefore budget proposed = 240 xRs200 =Rs48000/- per year
25.2.4	ASHA incentive for Child Death Review	Per Case	50	0.00	11666	5.83	11666	5.83	Ongoing Activity: Background: As per Gol guidelines, ASHAs are to report each U% death irrespective of place of death, for which an incentive of Rs50/- per case has been provisioned for ASHAs. Progress: As per SRS , about 30380 U5 deaths are expected in the State, of which 60% has been set as target as key deliverables for 2024-25 i.e. 18228 & 80% for FY 2025-26, i.e. 24,304. As per recommendation of NPCC budgeted for 11666 deaths which is 64% of target FY 2024-25 & 48% target for FY 2025-26 Budget revised as recommendation of NPCC.
25.3	Printing of Child Death Review formats			-		3.56		3.56	Ongoing Activity Background: As per Gol guidelines, a set of forms & formats are to be used for conducting CDR at community & facility levels. Progress: During 2022-24, all forms & formats were proposed as per guidelines, but expenditure was 56% in FMR 2022-23 Proposal: Therefore, budget proposed for 60% of all forms & formats as per Gol guidelines.
25.3.1	Form-1	Per form	1.0	0.00	37301	0.37	37301	0.37	Form 1-ASHA notification @Re.1/- per form x 16955 x 2 + 10% buffer = 37301 (60% of excepted under five deaths *2 + 10% buffer)
25.3.2	Form-2	Per form	2.0	0.00	18650	0.37	18650	0.37	Form 2-ANM investigation form @Rs.2/- per form x 18650 (60% excepted under five deaths + 10% buffer = 16955 +1695)
25.3.3	Form-3a	Per form	3.0	0.00	33158	0.99	33158	0.99	2/3 of no. of blocks * 6 cases per block*12 months + 10% buffer
25.3.4	Form-3b	Per form	3.0	0.00	16579	0.50	16579	0.50	1/3 of no. of blocks * 6 cases per block*12 months + 10% buffer
25.3.5	Form-3c	Per form	2.0	0.00	49738	0.99	49738	0.99	No. of blocks * 6 cases per block*12 months + 10% buffer
25.3.6	Form-4a	Per form	3.0	0.00	7211	0.22	7211	0.22	2/3*No. of expected under five facility deaths (58% of 60%) + 10% buffer = 2/3(58%x16955 +10%) = 2/3(9834+983) =10817x2/3=7211
25.3.7	Form-4b	Per form	3.0	0.00	3606	0.11	3606	0.11	1/3*No. of expected under five facility deaths (58% of 60%) + 10% buffer =1/3 (58% x 16955 +10%)= 1/3(10817)=3606
26	SAANS					2.15		2.15	
26.1	2 days State level ToT on SAANS for Paediatrics Specialist, MCH faculty & Nursing Officers	24/Per batch	1,07,000	1.07		0.00		-	Activity Completed in 2022-24
26.2	2 days Regional level training on Childhood Pneumonia Management	24/Per batch	60,800	0.61		0.00		-	Activity Completed in 2022-24

2.2/4
15/3/2024

S.No.	Scheme/ Activity	Unit of Measure	Unit Cost (Rs)	Unit Cost (Rs. Lakhs)	FY 2024-25		FY 2025-26		State's Remarks
					Quantity/ Target	Budget (Rs. Lakhs)	Quantity/ Target	Budget (Rs. Lakhs)	
26.3	Printing for Gentamycin treatment cards under SAANS	Per unit	5	0.00	43040	2.15	43040	2.15	Background: As per Gol guidelines, gentamycin treatment cards are to be used at SC, PHC & CHC level for recording the data on treatment of PSBI cases. Progress: Printing of gentamycin treatment cards is proposed for printing at district level based on 60% estimated PSBI cases plus 10% buffer, who would come to facility for treatment (as per guidelines). However, the utilization of funds in FMR 2022-23 has been 50%. Proposal: Therefore, printing of cards has been proposed for 60% of 60% estimated PSBI cases (estimated PSBI cases = 15% of reported live births derived from FI data) + 10% buffer = $0.6 \times 0.6 \times 0.15 \times 724580 + 10\% \text{ buffer} = 39127 + 3913$
26.4	Mobility support for supervision at State level (including SAANS supportive supervision)	Lumpsum	540000	5.40		-		-	Integrated with State Integrated Monitoring Team visits
27	Paediatric Care					519.80		508.81	
27.1	Establishment cost of Pediatric Care Units (PICU/Hybrid ICU)					-		-	Already saturated
27.2	Operating cost of Pediatric Care Units (PICU/Hybrid ICU)					-		-	
27.2.1	Recurring cost for PICU	Per Annum	300000	3.00	0	-	0	-	Ongoing Activity Background: PICUs have been established in the State at MCH level for providing intensive care to severely sick children. Progress: 4 PICUs are functioning in the State at MC&H level, at MKCG MC&H Behrampur, VIMSAR Burla, SVPPGIP Cuttack and SLN MC&H Koraput and recurring cost @Rs.3L per annum for each 6 bedded PICU was proposed in PIP 2024-26. Proposal: Therefore, recurring cost Rs.3.00 Lakhs x 4 PICUs = Rs.12.00 lakhs to be met out of CCBH budget under PM ABHIM.
27.2.2	Recurring cost for Pediatric Hybrid ICU	Per unit	600000	6.00	0	-	0	-	Ongoing Activity Background: Paed. hybrid ICUs have been established in the State at DHHH level under ECRP-2 for providing intensive & high dependency care to severely sick children. Progress: 29 Paed. Hybrid ICUs are functioning in the State at DHHH level and recurring cost @Rs.6L per annum for each unit was proposed in PIP 2024-26. Proposal: Therefore, recurring cost Rs.6.00 Lakhs x 29 Paed. Hybrid ICUs = Rs.104.40 Lakhs to be met out of CCBH budget under PM ABHIM.
27.3	MusQan certifications and recertification (National & State Certification)					0.00		0.00	Budget Shifted to RCH-3, SI No. 24.5 as per recommendation of NPCC
27.3.1	State Assessment for MusQan certification	Per Unit	40,000	0.40		0.00		0.00	Budget Shifted To SI No. 24.5.1
27.3.2	National Assessment for MusQan certification	Per Unit	1,10,000	1.10		0.00		0.00	Budget Shifted To SI No. 24.5.2
27.4	Training & Capacity Building					32.59		32.59	
27.4.1	7 days training on Hybrid ICU for Pediatrics Specialists/ MO working at Paed. Hybrid ICUs	Per Batch	1,57,850	1.58	3	4.74	3	4.74	New Activity: Background: A 7 days training is imparted to Hybrid ICUs for Pediatrics Specialists/ MO working at Paed. Hybrid ICUs Progress: Target: 29 Paed. hybrid ICUs x 2 MOs & 4 NOs = 174 persons; Batches completed in 2022-24, i.e. 81 persons trained. Remaining load = 93 persons (1 MO & 2 NO from each unit); i.e. 10 batches required. Proposal: Proposal for 2024-26: 3 batches per year (including printing of training module @ Rs. 450/- per module for 9 modules per batch)


S.No.	Scheme/ Activity	Unit of Measure	Unit Cost (Rs)	Unit Cost (Rs. Lakhs)	FY 2024-25		FY 2025-26		State's Remarks
					Quantity/ Target	Budget (Rs. Lakhs)	Quantity/ Target	Budget (Rs. Lakhs)	
27.4.2	14 days Observership training on Management of Paediatric Hybrid ICU	6/ batch	169700	1.70	4	6.79	4	6.79	New Activity Background: The paediatric specialist/MO and Nursing Officers working in paediatric Hybrid ICU are trained on a 7 days module at State level. However as per their feedback more hands on experience is required on management of paediatric Hybrid ICU. Progress: 1 doctor and 2 nursing officers from each of the 29 hybrid ICUs have been trained on 7 days Paediatric hybrid ICU management. Proposal: Therefore 2 weeks observership module is proposed for the already trained participants. Proposal for 2024-26: 6 persons/batch (2 MOS & 4 Nursing Officers) = 4 batches per year; Venue: SVPPGIP, Cuttack & SLN Koraput
27.4.3	F-IMNCI Training for Medical Officers	Per batch	271907	2.72	5	13.60	5	13.60	New Activity: Background: Since module of FIMNCI has been revised from 11 days to 5 days. Trainings for Paed. Specialists/ MOs and NOs are proposed in 2024-26. Proposal: It is proposed to train all MOs upto CHC level, so total load is 42 batches(24/BATCH), of which 10 to be proposed in 2024-26. Proposal for 2024-25: 5 batches; Venue: SVPPGIP, Cuttack, SLN MCH Koraput
27.4.4	F-IMNCI Training for Staff Nurses	Per batch	2,49,138	2.49	3	7.47	3	7.47	New Activity: Background: Since module of FIMNCI has been revised from 11 days to 5 days. Trainings for Paed. Specialists/ MOs and NOs are proposed in 2024-26. Proposal: It is proposed to train all NOs (PHC HWC onwards) upto SDH level, so total load is 16 batches, of which 6 to be proposed in 2024-26 Proposal for 2024-26: 3 batches per year Venue: SVPPGIP, Cuttack, SLN MCH Koraput, MKCG MCH & PRM MCH Baripada
27.4.5	One day half yearly State level refresher on MusQan	Per batch	91000	0.91		-		-	Budget Shifted to RCH-3, SI No. 24.6 as per recommendation of NPCC
27.5	Printing of Stationeries for Paediatric Care Reporting	Lumpsum	82,90,000	82.90	1	82.90	1	82.90	New Activity: Proposed as per Gol recommendation for printing of forms, formats & registers for Paediatric Care Reporting Budget Proposed for 99 institution (94 FRUs+ 5 MCHs including SVPPGIP, Cuttack) 1. For MCH& SVPPGIP @ Rs.1,50,000 per unit x 5 units= Rs. 7.50 Lakhs 2. For DHH @ Rs. 100,000 x 32 DHHs= Rs. 32.00 Lakhs 3. For SDH & CHC @ Rs. 70,000 x 62 institutions= Rs. 43.40 Lakhs Total: Rs. 82.90 Lakhs per year Printing to done at district level as per estimated load of OPD & IPD



S.No.	Scheme/ Activity	Unit of Measure	Unit Cost (Rs)	Unit Cost (Rs. Lakhs)	FY 2024-25		FY 2025-26		State's Remarks
					Quantity/ Target	Budget (Rs. Lakhs)	Quantity/ Target	Budget (Rs. Lakhs)	
27.6	Centre of Excellence Paediatrics Operational Cost	Lumpsum	1,00,000	1.00	1	1.00	1	1.00	<p>Ongoing Activity: Background: A centre of excellence on newborn & child health has been established at SVPPGIP, Cuttack under ECRP-2 for conducting training and mentoring activities. Proposal: Therefore, mentoring and coordination cost for CoE is proposed as follows: 1. Operational cost @ Rs. 1,00,000/- per annum as per Gol norms . Proposal:2 Budget Shifted to RCH-3, SI No. 24.7 as per recommendation of NPCC 2. State Level Mentoring Cost: TA,DA, Accommodation and honorarium for 64 mentors comprising of State level officers, consultants, experts from MCHs & development partners for extending state level mentoring support to all paediatric units under MusQan. TA & DA for Mentors as per NHM norms proposed as mentioned below: 2. TA @ Rs. 4000/- per mentor per visit for quarterly visit = Rs. 4000/- x 64 x 4 visit =Rs. 10.24 Lakhs 3. DA & Accommodation @ Rs. 1625/- per mentor per day/ per visit for 3 days visit= Rs. 1573/- x 64 mentors x 3 days x 4 visits= Rs. 12.08 Lakhs 4. Honorarium @Rs.4000/-per mentor per visit X 64 mentors X 4 Quarterly visits= Rs. 10.24 lakhs (honorarium proposed as per Laqshya guidelines)</p>
27.7	Training on IMNCI	Per batch				403.30	259	392.32	<p>New Activity: (Proposed as per Recommendation of NPCC) Background: IMNCI training was being implemented in the State previously. However, the module has been revised recently and National & Regional ToT on the revised module has been completed by Gol. Therefore, it is proposed to conduct the State ToT and district level trainings during 2024-26. Proposal: To conduct 5 batches of State level ToT in order to create a pool of master trainers with a view of training at least 4-5 Pediatricians/Community Medicine from each district.</p>
27.7.1	5 days State level ToT on IMNCI	Per batch	2,19,650	2.20	5	10.98		0.00	
27.7.2	5 days District level training of MOs on IMNCI	per batch	1,99,650	2.00	47	93.84	47	93.84	<p>To conduct district level training of medical officers (@3 MO from non-FRU CHC & 1 MO from PHC) and nursing officers (@9 NO from non-FRU CHC & 1 NO from PHC) from all PHCs and all non-FRU CHCs and all CHOs in position. Total load = 2253 MOs (non-FRU CHC MO-1020, PHC MO-1233) + 4293 NOs (non-FRU CHC NO-3060, PHC NO-1233) + 3634 CHOs Total batches = 94 batches for MO, 330 batches NO&CHO. Proposal for 24-25: 5 batches State ToT, 47 batches District training of MOs, 165 District training of NOs Proposal for 25-26: 47 batches District training of MOs, 165 District training of NOs</p>
27.7.3	5 days District level training of nursing officers & CHOs on IMNCI	per batch	1,80,900	1.81	165	298.49	165	298.49	
28	Janani Shishu Suraksha Karyakram (JSSK) (excluding transport)					-		-	
28.1	Free Diagnostics for Sick infants under JSSK	Per Case	100	0.00		0.00		0.00	<p>Ongoing Activity To be met out of state specific scheme NIDAN - Free Diagnostics Services</p>
29	Janani Shishu Suraksha Karyakram (JSSK) - transport					299.94		299.94	

D. B. G.
15/3/2024

S.No.	Scheme/ Activity	Unit of Measure	Unit Cost (Rs)	Unit Cost (Rs. Lakhs)	FY 2024-25		FY 2025-26		State's Remarks
					Quantity/ Target	Budget (Rs. Lakhs)	Quantity/ Target	Budget (Rs. Lakhs)	
29.1	Free Referral Transport - JSSK for Sick Infants	Per case	500	0.01	59987	299.94	59987	299.94	Ongoing Activity Background: Transportation cost for sick infants is proposed for expected sick infants. Progress: During 2022-24, it was proposed for 10% of estimated live births and the expenditure has been 100% in 2022-23. Proposal: Therefore, funds proposed for estimated sick infants i.e. 59987 (10% of reported live birth-599873) including transportation to facility & drop back
30	Other Child Health Components					163.10		163.10	
30.1	Drugs & Supplies	Lumpsum				0.00		0.00	1. Inj. Gentamycin= 97186 vials (80 mg per 2 ml vials) @ 1.5 vial per estimated PSBI case for 7 days treatment including buffer 2. Syb Amoxicillin =377189 Bottles (30 ml bottle, 125 mg / 5ml) @ 2 bottles per estimated case for 7 days treatment including buffer & pre-referral dose 3.Tab. Amoxicillin (250mg) dispersible = 6990742 Tabs @ 20 Tabs per estimated case for 7 days treatment including buffer & pre-referral dose 4. 1 ml syringe for Inj Gentamycin= 453533 Syringes @ 1 per case per day 5. Inj. Vitamin K1= 659864 ampoules (1 mg per ml ampoules) @ 1 ampoules per estimated live birth including buffer 6. Inj. Dexamethasone Sodium Phosphate =267504 Vials (4 mg/vial) @ 4 vials per expected preterm labour cases including buffer To be met out of state budget
30.2	Transportation cost for HIV testing of Exposed Babies (Below 18 months)	Per Case	1,000	0.01	616	6.16	616	6.16	Ongoing Activity Transportation cost for HIV testing of Exposed Babies (Below 18 months) Justification Activity is proposed for testing HIV exposed children for HIV for at least 4 times during 2 years of age at ICTC at defined intervals. Expected exposed babies is estimated as 90% of identified HIV PW during 2022-24. A total of 684 PW were identified as HIV positive, so the estimated HIV exposed babies is estimated at 90% of 684 = 616 babies. It is thus proposed to provide transportation cost of Rs.1000/- per baby for HIV testing at ICTC at the age of 45 days , 6 month, 1 year and 18 month. As 108 ambulances are used only for transportation of critical cases and also it doesn't have a drop back service, it is proposed to give additional transportation cost to these babies for ensuring HIV testing. Budget: Rs1000 per baby x 616 exposed babies = Rs.6.16 Lakhs per annum
30.3	IEC/BCC activities under CH					151.48		151.48	
30.3.1	Mass Media Interventions					64.92		64.92	Ongoing Activity
30.3.1.1	Production & Advertisement through DD & local channels or scrolling	Per minute	172000	1.72	24	41.28	24	41.28	Timing: 1 minute per day for 24 days per year as per I&PR rates Cost proposed as per revised I&PR, GoO norm Telecast for SAANS, IDCM & Newborn Care & Child Care
30.3.1.2	Advertisement through AIR channels	Per minute	47000	0.47	12	5.64	12	5.64	Timing: 1 minute per day for 12 days in a year as per I&PR rates Cost proposed as per revised I&PR, GoO norm Broadcast for SAANS, IDCM & Newborn Care & Child Care



S.No.	Scheme/ Activity	Unit of Measure	Unit Cost (Rs)	Unit Cost (Rs. Lakhs)	FY 2024-25		FY 2025-26		State's Remarks
					Quantity/ Target	Budget (Rs. Lakhs)	Quantity/ Target	Budget (Rs. Lakhs)	
30.3.1.3	Advertisement through FM Channels	Per minute	20000	0.20	30	6.00	30	6.00	Timing: 10 minutes per day for 30 days per year Cost proposed as per revised I&PR, GoO norm Broadcast for SAANS, IDCM & Newborn Care & Child Care
30.3.1.4	Publicity through Print Media	Per day	100000	1.00	12	12.00	12	12.00	One time advertisement of Color Quarter page in 2 newspaper for 6 days Cost proposed as per revised I&PR, GoO norm
30.3.2	Mid Media Interventions					86.56		86.56	Ongoing Activity
30.3.2.1	Dynamic hoarding - Change of flex for hoarding @ 2 nos for each district HQ and for block)	Per flex	3000	0.03	692	20.76	692	20.76	Budget for SAANS, IDCM & Newborn Care & Child Care
30.3.2.2	Installation of Retro display board on danger signs of newborn child (4'X3')	Per Board	8000	0.08		-		0.00	New Activity In the year 2024-25 covering all MC,DHH, SDH, CHC & In the year 2025-26 covering all PHC (N) To be taken up through State specific scheme i.e. AMA Hospital Scheme
30.3.2.3	Day / Week celebration : Newborn Care Week (Nov 15-21) & World Pneumonia Day (12 Nov)			-		-		0.00	Budget Shifted to RCH-3, SI No. 24.8 as per recommendation of NPCC
30.3.2.4	At State level	Per event	100000	1.00		-		0.00	Budget Shifted to RCH-3, SI No. 24.8 as per recommendation of NPCC
30.3.2.5	At Dist level	Per event per dist	15000	0.15		-		0.00	Budget Shifted to RCH-3, SI No. 24.8 as per recommendation of NPCC
30.3.2.6	At Block level	Per event	2000	0.02		-		0.00	Budget Shifted to RCH-3, SI No. 24.8 as per recommendation of NPCC
30.3.2.7	PHC/SC Level		3000			-		0.00	Fund to be met out of IEC budget PHC/SC-HWC
30.3.2.8	Awareness through community radio	Per day	4500	0.05		0.00		0.00	Budget Shifted to RCH-3, SI No. 24.8 as per recommendation of NPCC
30.3.2.9	IEC activities for SAANS at Dist & Municipal Corporation Level	Per Block/MC	20000	0.20	329	65.80	329	65.80	IEC activities for SAANS at Block & MC Level @ Rs. 20000 per Block & Per unit in MC (3 Unit per MC) x 329 units
30.4	Planning & M&E			0.00		5.46		5.46	
30.4.1	One day Half yearly State level orientation cum review meeting	30/ Per batch	91000	0.91	6	5.46	6	5.46	Background: Odisha has a high under five mortality of 39 per 1000 live births, for which the State is undertaking various programs & initiatives in line with the National programs, along with certain State specific interventions. Progress: Although various interactions with the districts are done telephonically and through VC, it is required to interact with the district teams, at least twice in a year for improving the quality of implementation of the key child health programmes, such as, HBNC, HBYC, INAP, SAANS, etc. Proposal: Therefore, in order to reduce the U5 mortality and morbidity in the State, it is proposed to conduct one day half yearly State level orientation of District level programme officers and managers on Key child health programmes to strengthen the quality of implementation through detailed analysis and feedback. Participants: ADPHOFW, DMRCH, AM ASHA, and State level programme officers and consultants (100 persons) Batch size: 30 per batch; Total Batch: 6 batches; Frequency : twice in a year
30.4.2	Review/orientation meetings for child health programmes	Lumpsum	1000000	10.00	1		1		New Proposal: Budget proposed for Child Health Programme Review/ Consultative meeting in/ out side the State. Rs. 10.00 Lakhs In Principle Budget @ Rs. 10.00 Lakhs approved. Budget Shifted to HSS-11 SI No. 194

S.No.	Scheme/ Activity	Unit of Measure	Unit Cost (Rs)	Unit Cost (Rs. Lakhs)	FY 2024-25		FY 2025-26		State's Remarks
					Quantity/ Target	Budget (Rs. Lakhs)	Quantity/ Target	Budget (Rs. Lakhs)	
31	State Specific Initiatives and Innovations					147.34		0.00	
31.1	ASHA Incentive for ensuring survival of all newborns till 10 weeks of age	Per Newborn	200	0.00	82714	132.34		0.00	Ongoing Activity Background: A State specific initiative had been undertaken during 2022-24 in 5 pilot districts with high neonatal mortality in view of reduction of high NMR in the State, i.e. provision of ASHA incentives of Rs200/- per case for ensuring survival of newborns till 10 weeks of age. Progress: Started in late 2022-23, therefore, no data on outcome can be captured. It is therefore, decided to continue and study the outcome of the initiative in 2024-26. Proposal: ASHA Incentive for ensuring survival of all newborns till 10 weeks of age Details is at Write-up Annexure Budgeted 80% looking expenditure trend
31.2	Development of an app for supervision of HBNC & HBYC		15,00,000	15.00	1	15.00	0	0.00	New Activity Background: HBNC & HBYC are key community level interventions for early identification of danger signs, which if implemented with quality, will help in reducing neonatal mortality rates. Proposal: Comprehensive Action Plan on Strengthening HBNC & HBYC encompassing 1. Supportive supervision of HBNC & HBYC by AYUSH MOs & CHOs, 2. Provision of HBNC kits to all ASHAs, 3. Re-orientation of ASHAs on danger signs of newborns and ECD, 4. Revision of ASHA HBNC Checklist 5. Push message notification to beneficiaries & ASHAs on scheduled HBNC & HBYC visits & 6. Sample validation of visits by State level call centre (104)- Details in write-up Annexure. For Supportive supervision of HBNC & HBYC by AYUSH MOs & CHOs it is proposed to train the AYUSH MOS & CHOs on supportive supervision using the Handbook for ASHA facilitator and ANM/MPW on HBNC & HBYC. In line with that it is proposed to develop an app for entering the supervision data obtained from supervision, which can be later analyzed and component wise feedback can be given to ASHAs & ANMS. Details in write-up annexure.
Total Child Health						8,805.44		7,784.40	



RCH-3 Child Health 2024-26

Sl. No.	Name of the District	Budget Approved		Total
		2024-25	2025-26	
1	Angul	175.76	173.82	349.59
2	Balasore	275.72	275.26	550.97
3	Baragarh	242.92	200.06	442.98
4	Bhadrak	175.08	173.94	349.01
5	Bolangir	274.58	271.57	546.15
6	Boudh	70.43	70.41	140.84
7	Cuttack	312.46	306.43	618.89
8	Deogarh	59.71	50.92	110.64
9	Dhenkanal	156.88	155.72	312.60
10	Gajapati	120.36	119.22	239.58
11	Ganjam	448.23	447.03	895.26
12	Jagatsinghpur	129.60	128.43	258.03
13	Jajpur	205.98	204.77	410.75
14	Jharsuguda	89.50	89.14	178.65
15	Kalahandi	283.97	238.06	522.03
16	Kandhamal	209.32	184.47	393.80
17	Kendrapara	171.24	170.81	342.06
18	Keonjhar	278.49	276.24	554.73
19	Khurda	294.85	291.66	586.51
20	Koraput	266.69	264.33	531.03
21	Malkanagiri	136.02	135.63	271.65
22	Mayurbhanj	449.74	444.20	893.95
23	Nawarangpur	222.00	220.09	442.09
24	Nayagarh	130.51	129.36	259.87
25	Nuapada	110.43	109.29	219.72
26	Puri	174.44	173.24	347.68
27	Rayagada	208.28	206.32	414.60
28	Sambalpur	181.88	184.45	366.33
29	Sonepur	110.18	94.36	204.54
30	Sundargarh	301.80	303.19	604.99
31	Capital Hospital, BBSR	14.08	14.11	28.20
32	RGH, Rourkella	12.74	12.80	25.53
33	SCB MCH, Cuttack	21.83	11.34	33.17
34	MKCG, MCH Berhampur	28.26	17.93	46.19
35	VIMSAR, MCH Burla	11.05	11.11	22.16
36	SVPPGIP, Cuttack	38.63	38.77	77.40
37	Bhubaneswar CHS	0.60	0.60	1.20
38	Cuttack CHS	0.60	0.60	1.20
39	Sambalpur CHS	0.60	0.60	1.20
40	Berhampur CHS	0.60	0.60	1.20
41	Rourkella CHS	0.60	0.60	1.20
42	SLN MCH, Koraput	17.83	17.89	35.72
43	PRM MCH, Mayurbhanj	13.05	2.60	15.65
44	State	2377.92	1562.42	3940.34
Total		8805.44	7784.40	16589.85



NHM PIP

2024-26

Programme Implementation Plan

RCH-4
Immunization

RCH-4_Immunisation_Odisha

S.No.	Scheme/ Activity	Approval in 2024-26							State's Remarks
		Unit of Measure	Unit Cost (Rs)	Unit Cost (Rs. Lakhs)	FY 2024-25		FY 2025-26		
					Quantity/ Target	Budget (Rs. Lakhs)	Quantity/ Target	Budget (Rs. Lakhs)	
	Total Immunisation					3,244.62		3,176.60	
32	Immunization Including Mission Indradhanush					2827.00		2758.89	
32.1	Micro Planning					10.98		12.31	
32.1.1	Sub-centre level Micro Plan	Per SC	100	0.00	7236	7.24	8574	8.57	Ongoing activity - Proposal 2024-25: for 6688 existing SC + 548 virtual SC under NUHM.= 7236 SCs Proposal 2025-26: for 6688 existing SC + 1338 Newly created SC + 548 SC under NUHM.= 8574 SCs
32.1.2	Consolidation of Micro Plan at Block Level	Per Block	1000	0.01	314	3.14	314	3.14	Ongoing Activity
32.1.3	Consolidation of Micro Plan at District Level	Per District	2000	0.02	30	0.60	30	0.60	Ongoing Activity
32.2	RI Sessions	Per session	150	0.00	13032	19.55	5000	7.50	Ongoing Activity Name of the activity: RI sessions at SC where ANM position is vacant Background - The fund is being proposed to carry out Routine Immunization Vaccination Sessions at vacant SCs. The said fund will be utilized towards TA/DA for Vaccinator who will be assigned to conduct the RI Session at the said Vacant SC. Total SC without ANM - 543 (as per quarterly MIS report) Proposal 2024-25: - Provision for 13032 sessions. Projected unit cost - Rs.150/- per session X 4 session in a month X 543 SCs (proposed for 6 months as expected to fill up the vacancies in 6 months) Proposal 2025-26: - Proposed for 5000 sessions
32.3	Alternative Vaccine Delivery					337.24		337.24	
32.3.1	Alternative vaccine delivery in hard to reach areas	Per session	200	0.00	64854	103.77	64854	103.77	Ongoing Activity 18% of the total session sites are identified hard to reach Areas Budgeted 80% looking into expenditure trend. Budget Revised as per recommendation of NPCC
32.3.2	AVD in very hard to reach areas esp. notified by States/districts	Per session	450	0.00	7206	25.94	7206	25.94	Ongoing Activity 2% of the total session sites are identified very hard to reach Areas Budgeted 80% looking into expenditure trend. Budget Revised as per recommendation of NPCC
32.3.3	Alternative Vaccine Delivery in other areas	Per session	90	0.00	288241	207.53	288241	207.53	Ongoing Activity 80 % of the total session sites are other/ Normal Areas Budgeted 80% looking into expenditure trend. Budget Revised as per recommendation of NPCC
32.4	Cold Chain Maintenance			-		24.00		24.00	Ongoing Activity Budget proposed as approved in last year
32.4.1	SVS & RVS level	Per inst.	50000	0.50	10	5.00	10	5.00	Cold chain Maintenance of WIC & WIF at SVS & RVS level @ Rs. 50,000/- per RVS/ SVS Budget Revised as per recommendation of NPCC
32.4.2	District level	Per district	18750	0.19	32	6.00	32	6.00	Proposed as per last year approval



S.No.	Scheme/ Activity	Unit of Measure	Unit Cost (Rs)	Unit Cost (Rs. Lakhs)	FY 2024-25		FY 2025-26		State's Remarks
					Quantity/ Target	Budget (Rs. Lakhs)	Quantity/ Target	Budget (Rs. Lakhs)	
32.4.3	Cold Chain Point level	Per inst.	1000	0.01	1300	13.00	1300	13.00	Cold chain Maintenance at Cold Chain Point level @Rs.1000/- per CCP x 1300 CCPs Budget Revised as per recommendation of NPCC
32.5	Transportation of vaccine from SVS to RVS, RVS to DVS & DVS to Cold chain Points	Per district/ MCC	200000	2.00	35	70.00	35	70.00	Transportation cost for Vaccine: GOI Norm- @ RS.2.00 Lakhs per district for 30 districts & 5 Municipal Corporation Cities(MCC) per year Ongoing Activity Budget proposed as approved in last year
32.6	Supplies for Immunization					56.96		39.81	
32.6.1	Hub Cutter	Per SC	1000	0.01		0.00		-	Background/Justification: - Under Bio-Medical Waste Management, use of Hub Cutter under Routine Immunization Programme is essential to ensure injection safety of Healthcare workers and Safe waste disposal. During COVID-19 Vaccination Programme due to extensive use of Hub Cutters, many of the Sub Centres are not having a proper functional Hub Cutter. Based on Facility Assessment, it was found that Hub Cutter needs to be Procured for all the Sub Centres in Phased Manner, so as to enable them to meet the guideline of Safe injection Practices Proposal:- Proposal for 6688 existing SC + 1338 New Zero DP SC + 548 SC under NUHM.= 8574 SCs , Based on Facility assessment, it was proposed to procure Hub Cutter for atleast 50% of Sub Centres of the State in the year 2024-25 & for the rest 50% of SC, Hub Cutter can be procured in 2025-26. To be met out of XV FC, In this regard guideline will be issued from State level for procurement of Hub cutter.
32.6.2	Red/Black plastic bags etc.	Per Set	6	0.00	360302	21.62	360302	21.62	Ongoing Activity Background/Justification:- As per BMW Guideline, for each Routine Immunization Session, there is requirement of 1 Red, Black & Yellow Bag as well as per Open Vial Policy, 3 Zipper Bags to be used for transpiration of Open vials & Unopened Vials. Proposal:- Total immunization sessions planned in 2024-26 p.a. : 360302 Red/black/Yellow & Zipper Bag required for 360302 nos. of RI Sessions. Proposal is for Routine Immunisation Programme Only
32.6.3	Bleach/Hypochlorite solution/ Twin bucket	Per CHC/ PHC	1500	0.02	1213	18.20	1213	18.20	Ongoing Activity for FID Sites: Proposed for 50%. of Cold Chain Points in 2024-25 & rest in 2025-26 PIP. Budget: @ Rs. 1500 per institution as per Gol norms
32.6.4	Blue Puncture Proof Container	Per SC	200	0.00	8574	17.15		-	New Activity Background/Justification:- As per BMW Guideline, for the safety of Healthcare workers at the sessions site while dealing with the Broken/ Empty vials & Diluents a puncture proof Blue Container is required to avoid any hazards. Hence, for each Sub Centre needs a Blue Puncture proof container. Proposal:- As this is a BMW requirement, Hence, proposed to be procured as a one time activity for SC level. Detail proposal at RCH-4 Immunisation Write-up Annexure-F

2.2/4
15/3/2024

S.No.	Scheme/ Activity	Unit of Measure	Unit Cost (Rs)	Unit Cost (Rs. Lakhs)	FY 2024-25		FY 2025-26		State's Remarks
					Quantity/ Target	Budget (Rs. Lakhs)	Quantity/ Target	Budget (Rs. Lakhs)	
32.7	Training & Capacity Building					114.23		111.05	On Ongoing Activity
32.7.1	Three days training of Medical Officers on RI & new vaccine (Participants : Block MO I/c, AYUSH MO) at State Level	20/ batch	80000	0.80	20	16.00	20	16.00	State load -3499, Projected achievement till September 2023: 2325 Remaining Load: 1174 Proposed Training for the year 2024-25: 20 batches at (MKCG MCH, SLN MCH, BB MCH) Proposed Training for the year 2025-26: 20 batches at (MKCG MCH, SLN MCH, BB MCH)
32.7.2	One day ICA training at State level	Per batch	106000	1.06		0	1	1.06	Ongoing Activity Refresher to ICA on New vaccines & new software (U-WIN,HMIS, SAFE VAC, NCCMIS, FI & CI Data analysis,Immunization coverage improvement plan) Projected 2024-25: No proposal Target for 2025-26: 1 batch
32.7.3	One day State level Refresher training on Cold Chain Management for CCT & WIC operators	40/Per Batch	106000	1.06	2	2.12		-	Refresher training on cold chain equipment repair & maintenance (CCT-34 WIC operation 40, state-6)
32.7.4	One day State level training on RI microplan & AEFI & VPD Surveillance	35/Per Batch	106000	1.06	3	3.18	3	3.18	Ongoing Activity Total Participant: 106 (9 RVCCM, 32 DVLM, 30 ADMO, 5 ADUPHO & 30 ICA) Proposal for 2024-25 & 2025-26: 3 batches per year
32.7.5	One Day State level Orientation on Routine Immunization Programme for DPM & DAM & SPMU officials	35 / Per Batch	106000	1.06	2	2.12		-	New Activity Background/Justification - As SPMU Officials at State level & DPM & DAM are playing an important role in Programme and Finance part at District level and previously there was no training Planned for them to orient regarding Routine Immunization Programme, Hence, this training has been proposed as a orientation to the DPM & DAM, which will help to take ahead the Routine Immunization Programme in a better way at District level in Coordination with District Officials and District Immunization Team.
32.7.6	One Day State level orientation on U-WIN for District Officials	35 / Per Batch	106000	1.06	3	3.18	3	3.18	New Activity Background/Justification - As the U-WIN Software is being implemented throughout the State for Real time Monitoring of Routine Immunization Coverage, Hence a Review cum refresher training of District officials is required for gap analysis & to provide Hand Holding Support to Districts. Proposal for 2024-25 & 2025-26: 3 batches per year
32.7.7	One Day District level Orientation on U-WIN for Block level Vaccinators,BDM & Private Facilities	35/ Per Batch	35000	0.35	109	38.15	109	38.15	New Activity Background/Justification - As the U-WIN Software is being implemented throughout the State for Real time Monitoring of Routine Immunization Coverage, Hence a Review cum refresher training for Block level functionaries to assess the gap analysis & to provide Handholding Support. 50% of training load of District level U-WIN training is being proposed in the year 2024-25 and the rest 50% is being proposed in the year 2025-26. Total Targeted batches: 218nos Proposal for 2024-25 & 2025-26: 109 batches per year

D. B. G.
15/3/2024

S.No.	Scheme/ Activity	Unit of Measure	Unit Cost (Rs)	Unit Cost (Rs. Lakhs)	FY 2024-25		FY 2025-26		State's Remarks
					Quantity/ Target	Budget (Rs. Lakhs)	Quantity/ Target	Budget (Rs. Lakhs)	
32.7.8	Two days district level Orientation/ refresher training for service providers on RI & new vaccine (Participants : Health Worker (M/F), Multi Purpose Health Worker (M/F) & supervisors	20/ batch	50424	0.50	59	29.75	59	29.75	Background: District level orientation/ refresher required for service providers is essential for implementation of RI programme. Progress: Likely to be achieve 100% during 2023-24. Proposal: As per Facility assessment, training load for the year 2024-26 for Basic Health Worker training is nearly 2380 Health Care Workers. Hence, 50% of the said training load has been proposed in the year 2024-25 and the rest 50% is being proposed in the year 2025-26. Budget Revised as per recommendation of NPCC
32.7.9	Two days district level cold chain handlers training	20/ batch	50590	0.51	39	19.73	39	19.73	Ongoing Activity Background: District level cold chain handlers training required for service providers is essential for maintaining proper cold chain system. Progress: Likely to be achieve 100% during 2023-24. Proposal: As per Facility assessment, training load for the year 2024-26 for Cold Chain Handler training is nearly 2378 Cold Chain Handlers. Hence, 50% of the said training load has been proposed in the year 2024-25 and the rest 50% is being proposed in the year 2025-26. Budget Revised as per recommendation of NPCC
32.8	ASHA Incentive under Immunization					1,558.56		1,558.56	Ongoing activity Incentive under Immunization: 1. For full immunization in first year- 2. For ensuring complete immunization up to 2nd year of age- 3. For DPT booster at the age of 5-6 years-
32.8.1	ASHA Incentive for full immunisation in first year	Per Beneficiary	100	0.00	615893	492.71	615893	492.71	Total expected Infant 2024-26 : 724580 Expected Coverage: 615893 (85% of expected Infant) Budgeted 80% looking into expenditure trend
32.8.2	ASHA Incentive for ensuring complete immunisation up to 2nd year of age	Per Beneficiary	75	0.00	615893	369.54	615893	369.54	Total expected Infant 2024-26 : 724580 Expected Coverage: 615893 (85% of expected Infant) Expected full immunization coverage- (100%) as per expenditure trend. Budgeted 80% looking into expenditure trend
32.8.3	ASHA Incentive for DPT booster at the age of 5-6 years	Per Beneficiary	50	0.00	767970	307.19	767970	307.19	Total Excepted children at the age of 5-6 years= 903495 Expected coverage for DPT Booster- (85%) i.e. 767970 beneficiary Budget: Rs.50/- per ASHA X 767970 beneficiary Budgeted 80% looking into expenditure trend
32.8.4	ASHA Incentive for preparation of due list of children to be immunised & updated in monthly basis	Per ASHA p.m	300	0.00		-		-	Budget proposed in HSS-3_ Community Engagement
32.8.5	ASHA Incentive for Mobilization of children	Per session	150	0.00	324272	389.13	324272	389.13	Ongoing Activity- Part of Routine & Recurring Activities Total immunization sessions planned in 2024-26 p.a. : 360302 Budgeted 90% looking into expenditure trend
32.9	IEC/BCC & Printing					110.87		110.87	
32.9.1	Mass Media								Ongoing Activity
32.9.1.1	Advertisement through DD & local channels or scrolling	Per minute	172000	1.72	12	20.64	12	20.64	Timing: 1 minute per day for 12 days per year as per I&PR rates
32.9.1.2	Advertisement through AIR channels	Per minute	47000	0.47	12	5.64	12	5.64	Timing: 1 minute per day for 12 days in a year as per I&PR rates

D. B. S.
15/8/2024

S.No.	Scheme/ Activity	Unit of Measure	Unit Cost (Rs)	Unit Cost (Rs. Lakhs)	FY 2024-25		FY 2025-26		State's Remarks
					Quantity/ Target	Budget (Rs. Lakhs)	Quantity/ Target	Budget (Rs. Lakhs)	
32.9.1.3	Advertisement through FM Channels	Per 10 minute	20000	0.20	20	4.00	20	4.00	Timing: 10 minutes per day for 20 days per year
32.9.1.4	Publicity through Print Media	Per day	100000	1.00	12	12.00	12	12.00	One time advertisement of Color Quarter page in 2 newspaper for 6 days
32.9.2	Mid Media Activities: Day / Week celebration			-		-		-	Proposed day to be celebrated-World Immunization Week
32.9.2.1	At State level	Per event	100000	1.00	1	1.00	1	1.00	<p>Background / Justification : -World Immunization Week, celebrated in the last week of April every year, aims to highlight the collective action needed and to promote the use of vaccines to protect people of all ages against disease.</p> <p>Hence , in this regard this will also help for sensitization towards MR Elimination activities and increasing the Full Immunization coverage. In this forum good performing Districts and Human Resources in Routine Immunization Programme can be rewarded at State & District level.</p>
32.9.2.2	At Dist level	Per event per dist	20000	0.20	30	6.00	30	6.00	
32.9.2.3	At Block level	Per event	2000	0.02		-		-	Not proposed
32.9.2.4	PHC/SC Level		3000			-		-	<p>Fund to be met out of IEC budget PHC/SC-HWC</p> <p>List of days expanded as per the communication by GoI on observation of days at HWCs</p>
32.9.2.5	Printing and dissemination of Immunization cards, tally sheets, monitoring forms etc.	Per beneficiary	10	0.00	615893	61.59	615893	61.59	<p>Ongoing Activity:</p> <p>Expected live birth 2022-23 : 724580</p> <p>85% Budget Proposed for Printing of Routine Immunization Registers, Training Modules, IEC Materials, Formats, AEFI Registers, AVD Registers, Vaccine Registers, Cold Chain Registers, Tally Sheets, Micro Planning formats, Preventive Maintenance Checklist, Monitoring Checklist etc..</p> <p>Proposal for Printing of 85% of live Birth = 615893</p>
32.10	Planning & M&E					141.08		141.08	
32.10.1	Consumables for computer including provision for internet access for strengthening RI at district level	Per District	12000	0.12	30	3.60	30	3.60	<p>Ongoing activity</p> <p>Background : - Approved as per GOI Norms @ Rs.1000/- per Month / District. This fund has been Provisioned for internet access for Immunization Computer Assistants to manage the MIS like SAFEVAC, U-WIN, NCCMIS and other Routine Immunization Activities.</p> <p>Proposal : - Any Consumables required for Computer may be purchased using this Fund.</p>
32.10.2	Consumables for computer including provision for internet access for strengthening vaccine stores at different level	Per SVS/RVS/DVS Per Annum	12000	0.12	42	5.04	42	5.04	<p>New Activity</p> <p>Background/Justification: - State has completed Construction of dedicated Vaccine Stores at 1 State, 9 nos. of Regional & 32 nos. of District level. In the said Vaccine Stores. As SVS/RVS & DVS are functioning in separate dedicated buildings & SVLM/SVSK, LM & RVCCMs (42 Nos.) are working from there.</p> <p>Proposal:</p> <p>Hence for the internet needs of SVS,RVS & DVS and for smooth functioning of eVIN, Challan generation, Data cost & the consumables required for Printer and Computer shall be met out of this fund.</p>

D. B. G.
15/3/2024

S.No.	Scheme/ Activity	Unit of Measure	Unit Cost (Rs)	Unit Cost (Rs. Lakhs)	FY 2024-25		FY 2025-26		State's Remarks
					Quantity/ Target	Budget (Rs. Lakhs)	Quantity/ Target	Budget (Rs. Lakhs)	
32.10.3	Support for Quarterly State level review meetings of district officer	Per participant	1500	0.02	384	5.76	384	5.76	Ongoing Activity Participants : 3 participants each from all 32 units Budget : Per qtr 96 participants x 4 qtrs = 384 participants per annum.
32.10.4	Review meetings exclusive for RI at district level with Block MOs, CDPO, and other stake holders	Per Participant	150	0.00	8460	12.69	8460	12.69	Ongoing Activity Proposed as per last year approval
32.10.5	Review meetings exclusive for RI at block level	Per Participant	100	0.00	49990	49.99	49990	49.99	Rs. 75/- Per Person as honorarium for ASHA and Rs. 25/- per Person at the disposal of MO I/c. for meeting expense. Ongoing Activity
32.10.6	Mobility Support for supervision for district level officers.	Per district	200000	2.00	32	64.00	32	64.00	Ongoing activity Budget Proposed @ Rs 2.00 lakhs / year/ district looking into expenditure
32.10.7	JE Campaign					-		-	Campaign has been taken up in previous years 2016-17 & 2017-18 covering 17 districts 2018-19- Nil, 2019-20- 7 districts completed. To be taken up as per Gol instruction & fund will be asked in Supplementary PIP if required.
32.10.8	Measles Rubella Supplementary Immunisation Activity							-	Taken up in all 30 districts in 2017-18. No new proposal for 2024-26
32.11	State Specific Initiative & Innovations					383.53		346.46	
32.11.1	Vaccination on Demand in Urban Areas	Per Session	800	0.01	1560	12.48	1560	12.48	Ongoing Activity Organization of Session site at Slum & Non Slum areas @Rs.800/- per session- Budget Revised as per recommendation of NPCC • Hiring of Urban ANM @ Rs. 450/- per session • Organization cost of the session Rs. 250/- per session • Preparation of due listing of beneficiaries Rs. 100/- per session • Total Cost budgeted for 5 MCs in 2024-25 = Rs 12.48 Lakhs • Total Cost budgeted for 5 MCs in 2025-26 = Rs. 12.48 Lakhs Detail proposal at RCH-4 Immunisation Write-up Annexure-C Budget Revised as per Recommendation of NPCC
32.11.2	Vaccine Preventable Disease (VPD) Surveillance					45.35		45.35	Ongoing Activity Detail proposal at RCH-4 Immunisation Write-up Annexure-A
32.11.2.1	VPD Case Investigation by Medical Officers	Per Case	300	0.00	1500	4.50	1500	4.50	Expected No of cases.- 1500 (AFP- 1348, DPT-152) per year To pay towards travel expenses @Rs 300/- per of case investigated
32.11.2.2	Assistance in investigation of VPD cases	Per Case	200	0.00	1500	3.00	1500	3.00	Rs 200/-per case is approved to the Health worker/ volunteer assisted the case investigation as incentive.
32.11.2.3	Sample Collection for AFP and DPT Surveillance	Per Case	200	0.00	3000	6.00	3000	6.00	2 samples per case @200/- per sample collection to be given to the sample messenger towards travel expenses from suspected case to Health facility
32.11.2.4	Sample Shipment for AFP & DPT from Block to District	Per Shipment	300	0.00	1500	4.50	1500	4.50	Shipment Cost (Travel Allowance from Health Facility to District HQ/ Sample Storage Centre) @ 300 per shipment
32.11.2.5	Sample collection and storage for shipment	Per Case	150	0.00	1500	2.25	1500	2.25	Proposed for one dedicated support staff and paid honorarium @Rs 150/- per case for supporting in sample collection, storage, documentation and supporting shipment.
32.11.2.6	Printing of VPD Surveillance Booklets	Per booklet	200	0.00	600	1.20	600	1.20	Proposed for Printing of VPD Booklet @250 for 600 Rus

2.2/19
15/3/2024

S.No.	Scheme/ Activity	Unit of Measure	Unit Cost (Rs)	Unit Cost (Rs. Lakhs)	FY 2024-25		FY 2025-26		State's Remarks
					Quantity/ Target	Budget (Rs. Lakhs)	Quantity/ Target	Budget (Rs. Lakhs)	
32.11.2.7	Printing of VPD Surveillance Posters etc.	Per poster	20	0.00	10800	2.16	10800	2.16	Proposed 10,800 posters @35
32.11.2.8	Block VPD Surveillance review & orientation	Per participant	50	0.00	16570	8.29	16570	8.29	Proposed Rs.75 per participants for refreshment (all MOs of SDHs , CHCs, PHCs, HWs-M&F & support staff)
32.11.2.9	State AEFI Committee meeting Bi-monthly	Per participant	550	0.01	90	0.50	90	0.50	Proposed Rs.150/ for Stationary and Rs.400/ for Refreshment participant for upto 15-members for bi-monthly causality assessment at State level
32.11.2.10	District AEFI Committee meeting Quarterly	Per participant	100	0.00	1200	1.20	1200	1.20	Proposed budget for refreshment @Rs 150/- for per participant for 10 participant per district per quarter
32.11.2.11	Organising DTFI/CTFI meeting for Immunization	Per Meeting	2800	0.03	420	11.76	420	11.76	Proposed Rs.70 per participants for refreshment of 40 participants per District per month= Rs. 2800/- per Meeting x 35 units x 12 months
32.11.3	Independent Monitoring through Immunization Field Monitors (IFM)	Lumpsum	40271814	402.72	1	281.90	1	288.63	Ongoing Activity Details at Immunisation Write-up Justification Annexure-D Estimated budget for 2024-25: Rs.402.72 lakhs, Proposed Rs. 281.90 Lakhs (70%) as per expenditure trend Estimated budget 2025-26: Rs.412.33 lakhs, Proposed Rs. 288.63 Lakhs (70%) as per expenditure trend
32.11.4	Effective Vaccine Management Assessment in all 30 Districts of Odisha	Lumpsum	3000000	30.00	1	30.00		-	New Activity Detail proposal at RCH-4 Immunisation Write-up Annexure-E
32.11.5	ISO 9001:2015 Certification of Vaccine Stores	Lumpsum				13.80		-	New Activity Detail proposal at RCH-4 Immunisation Write-up Annexure-G
32.11.5.1	For SVS	Per Unit	60000	0.60	1	0.60		-	
32.11.5.2	For RVS	Per Unit	40000	0.40	9	3.60		-	
32.11.5.3	For DVS	Per Unit	30000	0.30	32	9.60		-	
33	Pulse polio Campaign					311.93		311.93	
33.1	Pulse Polio operating costs	Lumpsum	31193000	311.93	1	311.93	1	311.93	Ongoing Activity Budget proposed as per last year's approval
34	eVIN Operational Cost					105.68		105.78	Total ILR Point-1360 in the State
34.1	Human Resource							-	1. SPO: Existing SVLM, IT Consultant (eVIN) & CCM are managing the assignment. 2. PO-Operation: Existing RVCCMs are managing the assignment. 3. VCCM: Existing DVLMs are managing the assignment.
34.2	Mobility Support	Per Month	30000	0.30		-		-	No separate mobility cost provisioned in the PIP, managed out of budget proposed under Planning & ME.
34.3	Non Recurring Cost of eVIN					-		-	
34.3.1	Replacement of Temperature loggers	Per logger	15000	0.15	125	18.75	125	18.75	Background: Temperature logger is essential to monitor the real-time temperature of cold chain equipments. Progress: 1360 cold chain equipment having data logger Proposal: Based on facility assessment replacement of Temperature loggers is required for 272 nos of CCE. Approved in RoP 125 Nos
34.4	Recurring Cost of eVIN								

D. B. S.
15/3/2024

S.No.	Scheme/ Activity	Unit of Measure	Unit Cost (Rs)	Unit Cost (Rs. Lakhs)	FY 2024-25		FY 2025-26		State's Remarks
					Quantity/ Target	Budget (Rs. Lakhs)	Quantity/ Target	Budget (Rs. Lakhs)	
34.4.1	Data Sim Cards rental for Temperature Loggers	Per logger p.a.	3000	0.03	1358	40.74	1360	40.80	Ongoing Activity 1360 temperature loggers have been installed at existing ILR, DF, WIC & WIF.
34.4.2	Data cost for Cold Chain Handlers, RVCCM & DVLM for manging eVIN application	Per Cold Chain Handler/ Month	150	0.00	1358	24.44	1360	24.48	New Activity Background: As State has dropped the activity of procurement of Smart Phone for use of eVIN software, Hence, data cost to be provided to the Cold Chain Handlers, RVCCM & DVLM.
34.5	eVIN Trainings								
34.5.1	One Day State Level Training on eVIN & Data logger Management	Per Meeting	106000	1.06	2	2.12	2	2.12	Ongoing Activity Total Participant: 9 RVCCM, 32 DVLM & 35 CCTs/ RM & State 5 State level Participant Frequency of Meeting: Twice in a Year
34.5.2	One days refresher training on eVIN & NCCMIS for CCT/RM, RVCCM, LM at State level.	35/Per Batch	106000	1.06	3	3.18	3	3.18	Ongoing Activity State load -105(ICA - 30, CCT-34,DVLM-32 RVCCM-9 & state consultant-5) Proposed for the year 2024-25 - 3 Batches Proposed Target for 2025-26: 3 batches each year @35 per batch
34.5.3	One day district level training on eVIN	30/Per Batch	35000	0.35	47	16.45	47	16.45	Ongoing Activity Training for Cold Chain Handler on eVIN Target-1255 cold chain point *2=2510 Batch size-30 Total target for 2024-26: 94 batches Proposal for 2024-25 & 2025-26: 47 batches per year
Total Immunisation						3244.62		3176.60	



RCH-4 Immunisation 2024-6

Sl. No.	Name of the District	Budget Approved		Total
		2024-25	2025-26	
1	Angul	67.68	66.51	134.19
2	Balasore	116.28	113.96	230.23
3	Baragarh	75.97	74.87	150.84
4	Bhadrak	77.79	76.58	154.37
5	Bolangir	87.08	85.32	172.40
6	Boudh	29.10	28.50	57.60
7	Cuttack	137.18	134.94	272.12
8	Deogarh	21.82	21.26	43.08
9	Dhenkanal	65.47	64.53	130.00
10	Gajapati	44.60	43.78	88.38
11	Ganjam	176.09	173.38	349.47
12	Jagatsinghpur	63.85	62.47	126.32
13	Jajpur	97.32	95.60	192.92
14	Jharsuguda	33.66	32.94	66.60
15	Kalahandi	89.58	88.49	178.07
16	Kandhamal	56.07	54.76	110.83
17	Kendrapara	79.31	78.28	157.59
18	Keonjhar	108.71	107.39	216.10
19	Khurda	102.23	100.86	203.09
20	Koraput	101.91	100.00	201.91
21	Malkanagiri	50.32	49.48	99.80
22	Mayurbhanj	150.37	148.04	298.40
23	Nawarangpur	91.31	89.97	181.29
24	Nayagarh	57.78	56.90	114.69
25	Nuapada	49.85	49.08	98.93
26	Puri	89.60	87.94	177.54
27	Rayagada	75.16	74.10	149.27
28	Sambalpur	63.72	62.21	125.93
29	Sonepur	36.03	35.43	71.46
30	Sundargarh	114.95	113.25	228.20
31	Capital Hospital, BBSR	6.22	5.92	12.15
32	RGH, Rourkella	2.61	2.31	4.92
33	Bhubaneswar CHS	7.62	7.54	15.17
34	Cuttack CHS	3.28	3.28	6.55
35	Sambalpur CHS	2.29	2.29	4.58
36	Berhampur CHS	2.29	2.29	4.59
37	Rourkella CHS	2.37	2.37	4.74
38	State	807.14	779.79	1586.93
Total		3244.62	3176.60	6421.22

2.2/4
15/2/24



NHM PIP

2024-26

Programme Implementation Plan

RCH-5

Adolescent Health

RCH-5_Adolescent Health_Odisha

S.No.	Scheme/ Activity	Approval for 2024-26							
		Unit of Measure	Unit Cost (Rs)	Unit Cost (Rs. Lakhs)	FY 2024-25		FY 2025-26		State's Remarks
					Quantity/ Target	Budget (Rs. Lakhs)	Quantity/ Target	Budget (Rs. Lakhs)	
	Total Adolescent Health					2,291.57		3,183.56	
35	Adolescent Friendly Health Clinics					181.64		102.14	
35.1	Establishment of AFHSC at MCH/ DHH/ CHC/ PHC level					120.20			Ongoing Activity: Background: In Odisha total 252 AFHCs functional at 32 DHHs, 26 SDHs & 194 CHCs level. Plan is to scale up AFHC clinic to all 375 CHCs, 32 SDHs & 32 DHHs during 2024-26 in rural areas .Further, 123 New AFHC are proposed at 116 Urban PHCs & 7 UCHCs of the State. Progress : All 252 AFHs are functional and out of which also includes 32 M-AFHCs as proposed in PIP 2022-24. Proposal: Total AFHC proposed - 562 (including 252 functional) Proposal 2024-25: Operational expenses for 252 functional AFHC. Proposal 2025-26: Operational expenses for 562 AFHC. Budget: 1. DHH/SDH/CHC/UCH @Rs.50,000/- per institution (as per Gol norm) for 194 institutions (6 SDHs + 181 CHCs + 7 UCHCs) = Rs.97.00 lakhs 2. Urban PHC @Rs.20,000/- per institution (as per Gol norm) for 116 Urban PHC = Rs.23.20 lakhs 3. HR: Integrated Counselors upto CHC level proposed in HSS 4.Equipment/Instrument: To be met out of establishment cost / state supply
35.1.1	For SDH, CHC, UCHC	Per Inst	50000	0.50	194	97.00		-	
35.1.2	For UPHCs	Per Inst	20000	0.20	116	23.20		-	
35.2	Establishment of District level Adolescent Friendly Health Resource Centre (AFHRC)	Per DHH		-		-		-	Saturated at all DHH level. No proposal for 2024-26
35.3	Operating Expenses for AH/ RSKS Clinics/ M-AFHC	Per unit	12000	0.12	252	30.24	562	67.44	Ongoing Activity: Background: In Odisha total 252 AFHCs functional at 32 DHHs, 26 SDHs & 194 CHCs level. Plan is to scale up AFHC clinic to all 375 CHCs, 32 SDHs & 32 DHHs during 2024-26 in rural areas .Further, 123 New AFHC are proposed at 116 Urban PHCs & 7 UCHCs of the State. Progress : All 252 AFHs are functional and out of which also includes 32 M-AFHCs as proposed in PIP 2022-24. Proposal: Total AFHC proposed - 562 (including 252 functional) Proposal 2024-25: Operational expenses for 252 functional AFHC. Proposal 2025-26: Operational expenses for 562 AFHC. Budget: Unit cost revised from Rs.10,000/- to Rs.12,000/- per year as per Gol cost norm. Printing for AFHC-AFHC Registers, reporting formats, AFHC cards etc to be met out of operational cost including other contingencies & stationeries.

D. B. S.
15/3/2024

S.No.	Scheme/ Activity	Unit of Measure	Unit Cost (Rs)	Unit Cost (Rs. Lakhs)	FY 2024-25		FY 2025-26		State's Remarks
					Quantity/ Target	Budget (Rs. Lakhs)	Quantity/ Target	Budget (Rs. Lakhs)	
35.4	AFHS Training of Medical Officers	Per batch	350000	3.50	6	21.00	7	24.50	Ongoing Activity Proposal 2024-25: 4 days AFHS training for all existing 252 AFHCs in 6 batches .One MO (MBBS/AYUSH from institutions having AFHCs Total load: 252 Batch Size: 40 Proposal 2025-26: 4 days AFHS training for all existing 310 AFHCs in 7 batches. One MO (MBBS/AYUSH from institutions having AFHCs Total load: 310 Batch Size: 40 Justification: MOs training on AFHS proposed to strengthen quality clinical service at AFHCs.
35.5	Training of AH counselors	Per batch	10000	0.10	30	3.00	30	3.00	Ongoing Activity Proposal: 1 days training on use of APP & Dash board developed by GoI for Counselors who are providing services at AFHCs at DHH/ SDH, CHC & UPHC level along with Block Data Managers, District Data Managers. Total load: 1 batch per district for existing & newly inducted counselors Justification: As GOI develop new mobile App for AFHCs reporting hence one day training on Mobile app for all counselors proposed.
35.6	Review meetings/ workshops	Per meeting	12000	0.12	60	7.20	60	7.20	Ongoing Activity Proposal:- One day Review-cum-convergent meeting Bi- annually for block level officials, Programme managers of Health, Education and WCD and counselors of AFHCs on various components of RKSK & school health Load for 2024-25 =2 meetings / year/ Dist. Unit Cost: Rs. 12,000/- per meeting Total : 60 meeting per year.
35.7	Communication Support for Counselors			-		-		-	Closed User Group (CUG) to be provided to each of the counselor. Budget for the same has been included under HSS.
36.0	Weekly Iron Folic Supplement (WIFS)					395.86		395.86	
36.1	IFA tablets under WIFS (10-19 yrs.)	Per tab	0.12	0.00	329885295	395.86	329885295	395.86	Ongoing activity with revised unit nos Drugs Specification : 60 mg elemental Iron & 500 mcg,Folic acid, sugar coated tab (IFA blue) Level at which the item would be used : (School and AWC) The numbers provided by S&ME Dept. and W&CD Dept No. of Out of School Adolescent girls 10-19 yrs - 962439 No. of In-school adolescents 10-19 yrs - 2695468 Requirement for IFA. (Large Blue) tablets -329885245 A. Prophylactic Dose: 3657907 X 52 weeks = 190211164 tablets (Approved 70% looking into consumption trend i.e. 190211164 X 70% = 133147815) B. Therapeutic Dose: 1092986 (total 70% of estimated anemic cases, out of 1337727 10-19 years boys, 30% is 401318 as anemia prevalence as per NFHS-5 is 30%, out of 23, 20, 180, 10-19 years girls, 50% is 1160090 based on expected consumption as anemia prevalence as per NFHS-5 is 65.5%) x 90 days X2tablets per day= 196737480 tablets Requirement for IFA. (Large Blue) tablets for both prophylactic & therapeutic treatmentAppoeved - 329885295 Details calculation at write up Annexure



S.No.	Scheme/ Activity	Unit of Measure	Unit Cost (Rs)	Unit Cost (Rs. Lakhs)	FY 2024-25		FY 2025-26		State's Remarks
					Quantity/ Target	Budget (Rs. Lakhs)	Quantity/ Target	Budget (Rs. Lakhs)	
36.2	Albendazole Tablets under WIFS (10-19 yrs.)	Per tab	1.50	0.00		0.00		-	Budget Shifted to RCH -7, Nutrition SI No. 53 as per recommendation of NPCC Ongoing activity- NDD Drugs Specification :Albendazole 400 mg chewable tab. Level at which the item would be used :School & AWC Estimated no of beneficiaries (10-19 years) = 6482035 For 2 rounds total No. of tablets required +10 % buffer=18513871 as per normative calculation Details calculation at write up Annexure
36.3	Printing under WIFS -WIFS cards, WIFS registers, reporting format etc	Lumpsum		-		-		-	WIFS Card Integrated with MCP Card. Reporting formats printed & supplied. No additional requirement in 2024-26.
37	Menstrual Hygiene Scheme (MHS)					30.42		1435.18	
37.1	Sanitary Napkins procurement	Per Napkin	10.86	0.00		0.00	12935180	1,404.76	Ongoing activity Background: The Community level social marketing of sanitary napkins for out of school adolescent girls (10 to 19 years) by ASHAs under Rastriya Kishor Swasthya Karyakram (RKSK) will be continued as before. For in school adolescent girls provision of sanitary napkin is under State Budget. Proposal under NHM: Total out of school adolescent girls - 962439 Adolescent girls in menarche stage - 673707 (70% of total adolescent girls) Expected no. of Adolescent Girls to purchase napkins from ASHA (80% of AGs in menarche stage as per past coverage)=538965 Total requirement 538965 girls X 2 pkts X 12 months =12935180 pkts Basis of finalisation of Unit Cost: Recent Tender done at State level- Rs. 1.81/- per pc x 6 pieces= Rs 10.86/- Requirement for 2024-25: Already procured in 2023-24 Procurement to be initiated in 2024-25 but PO to be issued in 2025-26.
37.2	Training & Capacity Building			0.00		0.00		-	Requirement Saturated
37.3	IEC/BCC activities under AH								
37.3.1	Mass Media								Ongoing Activity
37.3.1.1	Advertisement through DD & local channels or scrolling	Per minute	171100	1.71	10	17.11	10	17.11	Timing: 1 minute per day for 10days per year as per I&PR rates
37.3.1.2	Advertisement through FM Channels	10 minutes Per minute	4354	0.04	30	1.31	30	1.31	Timing: 10 minutes per day for 30 days per year
37.3.1.3	Publicity through Print Media	Per day	100000	1.00	12	12.00	12	12.00	One time advertisement of Colour Quarter page in 2 newspaper for 6 days
38	Peer Educator Programme					1316.44		1180.17	Peer Educator Programme is implemented in 6 districts out of total 30 districts. Of which 3 are aspirational districts.

D. B. / 15/3/2024

S.No.	Scheme/ Activity	Unit of Measure	Unit Cost (Rs)	Unit Cost (Rs. Lakhs)	FY 2024-25		FY 2025-26		State's Remarks
					Quantity/ Target	Budget (Rs. Lakhs)	Quantity/ Target	Budget (Rs. Lakhs)	
38.1	Organizing Adolescent Health day	Per AHD session	1900	0.02	54174	823.44	54174	823.44	Ongoing activity Background & Proposal : 1. AHD at PE districts :Bolangir-7192, Dhenkanal-4516, Bhadrak-5508, Koraput-12989, Mayurbhanj-13466, Boudh-2208 Total AHD sessions planned: 11470 session site per quarter x 4 quarters = 45880 sessions 2. AHD at 4147 SC HWCs on Half yearly basis in selected villages at rest 24 districts (Non PE Districts) Expected 80% sessions to be organised in a year, hence budgeted 80%.
38.2	Organising Adolescent Friendly Club meetings at subcentre level	Per meeting	500	0.01	18420	73.68	18420	73.68	Ongoing activity Background: AFC conducted at SC level in 6 PE implemented districts on monthly basis. In Odisha AFC conducted in 1535 SCs on monthly basis by ANM at SC HWC level. Proposal : Total SC - 1535 (In 6 RSK districts namely Dhenkanal-167x12, Bolangir-226x12, Bhadrak-178x12, Koraput-308x12, Mayurbhanj-589x12, Boudh-67x12) Budget Proposed: @ Rs. 500/- per meeting x 1535 SC x 12 months= Rs.92.10 lakhs Expected 80% meetings to be organised in a year, hence budgeted 80%.
38.3	Training & Capacity Building			0.00		0.00		0.00	Saturated. No proposal for 2024-26
38.4	PE Kit and PE Diary			0.00		0.00		0.00	Saturated. No proposal for 2024-26
38.5	Merchandise T-shirt & cap for Peer Educator	Per Peer Educator	300	0.00	45424	136.27		0.00	New Activity T-shirts & caps are provided to Peer Educators since last 3 years. This provision creates an identity for Peer Educators in the field which facilitates them to discharge their duties smoothly.
38.6	Incentives for Peer Educators	Per PE per Annum	600	0.01	45424	218.04	45424	218.04	Ongoing Activity: Background : In Odisha 6 PE districts have 45424 trained PEs (Total PE in Dhenkanal- 4532 & Balangir - 8932, Bhadrak- 5508 & Koraput - 10416, Myurbhanj-13420, Boudh-2616= 45424) Proposal : Provision of Non financial incentive proposed @ Rs. 50/- per month for all PEs for 12 months (45424 X 12 months) proposed @ Rs. 50/- per month for all PE Budgeted 80% looking expenditure trend
38.7	Incentive to ASHA for selection of Peer Educator			-		-		0.00	No new PE Proposed for 2024-26
38.8	Incentive for mobilizing adolescents and community for AHD	Per AHD	150	0.00	54174	65.01	54174	65.01	Ongoing activity 1. AHD at PE districts :Bolangir-7192, Dhenkanal-4516, Bhadrak-5508 ,Koraput-12989, Mayurbhanj-13466, Boudh-2208 Total AHD sessions planned: 11470 session site per quarter x 4 quarters = 45880 sessions 2. AHD at 4147 SC HWCs on Half yearly basis in selected villages at rest 24 districts (Non PE Districts) Budgeted 80% looking expenditure trend
39	School Health And Wellness Program under Ayushman Bharat					367.21		70.21	Background: School health programme under Ayushman Bharat has been implemented in 30 districts by 2023-24.

D. B. G.
15/3/2024

S.No.	Scheme/ Activity	Unit of Measure	Unit Cost (Rs)	Unit Cost (Rs. Lakhs)	FY 2024-25		FY 2025-26		State's Remarks
					Quantity/ Target	Budget (Rs. Lakhs)	Quantity/ Target	Budget (Rs. Lakhs)	
39.1	Refresher training of School Health Ambassadors	Lumpsum/ Per Dist	22000	0.22	1350	297.00			Background: Under SHP, 54000 Health and Wellness Ambassador(HWA) targeted and 90% training completed. HWAs are currently taking classroom sessions . For reporting of sessions Gol has been developed mobile application for reporting. Proposal: 1 day orientation cum sensitisation of HWAs on Mobile application for 54000 HWAs (Per Batch 40 HWAs in 1350 Batches)
39.2	Mobility & Communication support for AH counselors for monitoring School Health Programme	Per Person	2400	0.02	3657	70.21	3657	70.21	Proposal1: State has engaged Counselors at Integrated Counseling Centre-As they are assigned with task of counseling for all components (RCH/ DCP/ NCD), it is not possible in part of them to make field visit. Hence, no budget proposed. Proposal 2: Mobility support to trained HW(M) for outreach visit to schools for monitoring & mentoring of School Health Initiatives (Targeted all 30 districts where school health programme initiated) under the guidance of MO, PHC HWCs Budget Proposed: @ Rs. 200/- per visit x 12 visits Per HW(M) X 30 districts X 3657 Expected 80% visit, hence budgeted 80%
40	Other Adolescent Health Components					0.00		0.00	
41	State specific Initiatives and Innovations					0.00		0.00	
41.1	Mobile Application for ASHA to track sanitary napkin social marketing under MHS								Background: Under MHS programme ASHA selling sanitary napkin to adolescent girls and keep record in physical form. In all 30 districts 49990 ASHAs are involved in the process which is difficult to track. Proposal: Mobile application for ASHA on social marketing of sanitary napkins. Technical & financial support for development of app will be by UNFPA Features of app: Elements to be updated 1. Stock & store of napkins 2. No. of packets sold 3. Amount earned 4. Amount deposited
Total Adolescent Health						2291.57		3183.56	

D. B. G.
15/8/2024

RCH-5 Adolescent Health 2024-26

Sl. No.	Name of the District	Budget Approved		Total
		2024-25	2025-26	
1	Angul	21.22	8.62	29.84
2	Balasore	32.24	11.46	43.69
3	Baragarh	26.72	11.44	38.15
4	Bhadrak	156.07	129.18	285.25
5	Bolangir	218.30	177.39	395.69
6	Boudh	66.74	53.74	120.48
7	Cuttack	39.29	18.89	58.18
8	Deogarh	6.92	2.64	9.56
9	Dhenkanal	131.36	107.85	239.21
10	Gajapati	13.42	7.20	20.63
11	Ganjam	47.09	19.77	66.85
12	Jagatsinghpur	18.21	8.73	26.93
13	Jajpur	28.22	11.98	40.19
14	Jharsuguda	11.05	4.87	15.91
15	Kalahandi	28.81	12.95	41.77
16	Kandhamal	19.34	10.02	29.36
17	Kendrapara	22.27	10.73	33.00
18	Keonjhar	37.63	17.09	54.71
19	Khurda	28.88	13.98	42.86
20	Koraput	325.11	282.32	607.43
21	Malkanagiri	11.97	5.73	17.70
22	Mayurbhanj	383.29	322.15	705.43
23	Nawarangpur	20.23	9.83	30.06
24	Nayagarh	18.96	8.56	27.52
25	Nuapada	13.73	5.61	19.33
26	Puri	29.72	12.50	42.23
27	Rayagada	19.51	11.13	30.65
28	Sambalpur	21.42	10.10	31.52
29	Sonepur	11.40	4.38	15.78
30	Sundargarh	34.96	16.98	51.93
31	Capital Hospital, BBSR	0.12	0.12	0.24
32	RGH, Rourkella	0.12	0.12	0.24
33	SCB MCH, Cuttack	0.00	0.00	0.00
34	MKCG, MCH Berhampur	0.00	0.00	0.00
35	VIMSAR, MCH Burla	0.00	0.00	0.00
36	SVPPGIP, Cuttack	0.00	0.00	0.00
37	Bhubaneswar CHS	0.00	0.00	0.00
38	Cuttack CHS	0.00	0.00	0.00
39	Sambalpur CHS	0.00	0.00	0.00
40	Berhampur CHS	0.00	0.00	0.00
41	Rourkella CHS	0.00	0.00	0.00
49	State	447.28	1855.54	2302.82
Total		2291.57	3183.56	5475.14



NHM PIP

2024-26

Programme Implementation Plan

RCH-6

Family Planning

RCH-6_Family Planning_Odisha

S.No.	Scheme/ Activity	Approval in 2024-26							State's Remarks
		Unit of Measure	Unit Cost (Rs)	Unit Cost (Rs. Lakhs)	FY 2024-25		FY 2025-26		
					Quantity/ Target	Budget (Rs. Lakhs)	Quantity/ Target	Budget (Rs. Lakhs)	
	Total Family Planning					5,016.97		4,843.32	Mandate: Provision of quality sterilization services upto block level (DHH/ SDH/ CHCs) by increasing availability of trained service providers & increasing regularity of FDS for minilap, laparoscopic & NSV sterilization.
42	Sterilization - Female					2451.79		2090.39	Expected Beneficiaries : 1,00,000
42.1	Female sterilization fixed day services			-		-		-	Background: All facility upto CHC level are mandate to provide FDS (either through engaging trained Surgeons from the same facility or mobilizing from other facilities) Progress: 371 facilities are providing FDS Budget: As budget for FDS is already covered under Compensation package hence, no additional cost proposed. Expenditure Heads under compensation package: FDS organisation cost Drugs dressing = 100 , Anaesthist=50, Nurse/ANM=30, OT helper=30, Documentation=20, Refreshment=10, Misc-10 = Total FDS organization cost= Rs.250/-
42.2	Compensation for female sterilization			-		1,904.00		1,904.00	Ongoing Activity Budgeted proposed for 100000 cases
42.2.1	At Public Sector	Per beneficiary	2000	0.02	62000	992.00	62000	992.00	Achievement for 2022-23: 92529 cases (out of 75000 targeted cases)
42.2.2	At Private Sector	Per beneficiary	3000	0.03	5000	120.00	5000	120.00	1. At Public Sector (Interval Female Sterilization): @Rs.1400/- X 62000 beneficiaries 2. At Private Sector: @Rs.1000/- X 5000 beneficiaries
42.2.3	For PPS at public sector	Per beneficiary	3000	0.03	33000	792.00	33000	792.00	3. For PPS at public sector: Rs.2200/- X 33000 beneficiaries Expenditure Analysis:
42.3	Minilap kits	Per Kit	5000	0.05	100	5.00	100	5.00	As per FMR 2022-23, fund to the tune of Rs. 1790.35 lakhs has been spent. Hence budgeted 80% of estimated cost
42.4	Laparoscopes	Per Machine	1500000	15.00	24	360.00		0.00	5 sets of Minilap Kits for each of the 30 districts to replace old sets. Progress: State has 21 laparoscopes functional in different sites and another 21 defective laparoscopes which needs repairing. Proposal 1: 14 surgeons from Bal sore, Bhadrak, Cuttack, Deogarh, Dhenkanal, Jagatsinghpur, Kendrapara, Khurdha, Koraput, Malkangiri, Mayurbhanj, Nayagarh, Puri and Sambalpur are performing more than 500 surgeries per year with only one laparoscope in their setup. They need to be reinforced with another 14 laproscopes set as per Gol guideline. Proposal 2: 12 surgeons are planned to be trained during 2024-25 who will be providing services in 10 new FDS sites, for them we need additional 10 Laparoscopes. Proposal 2025-26: Not proposed, as proposed in 2024-25

D. B. G.
15/8/2024


S.No.	Scheme/ Activity	Approval in 2024-26							State's Remarks
		Unit of Measure	Unit Cost (Rs)	Unit Cost (Rs. Lakhs)	FY 2024-25		FY 2025-26		
					Quantity/ Target	Budget (Rs. Lakhs)	Quantity/ Target	Budget (Rs. Lakhs)	
42.5	Drop Back Services for sterilization clients	Per case	250	0.00	70000	175.00	70000	175.00	Ongoing Activity Cases targeted for female sterilization at public health inst- 100000 Budgeted for : 70000 (70%) of the targeted cases as others may expected to use their own conveyance
42.6	TOT on Laparoscopic Sterilization	4/ batch	40000	0.40	1	0.40		0.00	Proposal: 3 days TOT on laparoscopic sterilization Justification: For acceradation of new laparoscopic sterilization training center at Capital Hospital Bhubaneswar. Total Batch Proposed for 2024-25: 1 (4 per batch) Total Batch Proposed for 2025-26: Not proposed
42.7	Laparoscopic Sterilization training for doctors (teams of doctor, SN and OT assistant)	3/ batch	87000	0.87	4	3.48	4	3.48	Ongoing Activity Total trg. Load : 72 (24 Surgeons + 24 Staff Nurses + 24 OT asst) Progress: Cumm. Trained till March 23 team 131*3=393 persons (Upto 2023) Remaining load 477 - 393 = 84 (9 batches) Target 2024-25: 4 batches (3 per teams) Target 2025-26: 4 batches (3 per teams) Duration - 12 days training.
42.8	TOT on Minilap	4/ batch	40000	0.40	1	0.40		0.00	Proposal: 3 days TOT on Minilap ToT Justification: I batch TOT proposed for the functionalization of 2 new Laparoscopic training centers made functional during 2023 Total Batch Proposed for 2024-25: 1 (4 per batch) Total Batch Proposed for 2025-26: Not proposed
42.9	Minilap training for Medical Officers	4 / batch	57000	0.57	3	1.71	3	1.71	Ongoing Activity Progress: 293 doctors trained in Minilap till 2023. Training proposed for the newly inducted MOs. Proposed for 2024-25: 12 MOs (3 batches) including New MBBS recruits during 2023-24 key priority under FP by GOI. Duration - 12 days training
42.10	Processing accreditation/empanelment for private facilities/providers to provide sterilization services	Per Meeting	2000	0.02	60	1.20	60	1.20	New Activity Background: A Meeting is required for coordination with private accredited facilities to ensure timely reporting and disposal of compensation of claims. A total of 117 private accredited institutions currently present in the State. Expected to accreditate 30 nos of private institutions in 2024-26. Progress: Newly proposed this year Proposal for 2024-26: 60 Meetings per year (twice a year for 30 districts)

D. B. S.
15/3/2024

S.No.	Scheme/ Activity	Approval in 2024-26							
		Unit of Measure	Unit Cost (Rs)	Unit Cost (Rs. Lakhs)	FY 2024-25		FY 2025-26		State's Remarks
					Quantity/ Target	Budget (Rs. Lakhs)	Quantity/ Target	Budget (Rs. Lakhs)	
42.11	Printing under Female Sterilization- Manuals & Guidelines/Register/ Documets	Per register	120	0.00	500	0.60		0.00	Ongoing Activity Proposal for 2024-25: Register for all operational fixed day facilities Total Requirements : 500 registers @ Rs.120/- per register Budget: Rs.120/- per register X 500 register Proposal for 2025-26: Already proposed in 2024-25, no new proposal proposed in 2025-26
43	Sterilization - Male					48.96		63.08	Expected Beneficiaries for 2024-25 - 2100 Expected Beneficiaries for 2025-26 - 2800
43.1	Male Sterilization fixed day services	Per Case	150	0.00		-		0.00	Ongoing Activity Total No. of expected cases in 2024-25 & 2025-26: 2100 & 2800 (achievement April to March 2023 Male Sterilisation = 1537) Budget: As budget for FDS is already covered under Compensation package hence, no additional cost proposed. Expenditure Heads: FDS organisation cost Drugs dressing =50, Nurse/ANM=30, OT helper=30, Documentation=20, Refreshment=10, Misc-10 = Total FDS organization cost= Rs.150/-
43.2	Compensation for Male Sterilization/NSV	Per beneficiary	2700	0.03	1680	45.36	2240	60.48	Ongoing Activity Male Sterilization Achievement by 2022-23: 1537 Target for 2024-25: 1680 beneficiaries (80% of 2100 expected cases) based on the achievement trend of 2022-23 Proposed target 2025-26: 2240 beneficiaries
43.3	NSV kits	Per Kit	2000	0.02	50	1.00		0.00	Ongoing Activity 50 sets to be provided to the 8 proposed new NSV FDS centers
43.4	NSV Training- ToT & Other trainings	4/Per Batch	34600	0.35	1	0.35	1	0.35	Ongoing Activity Proposal for 2024-25 & 2025-26: 5 days NSV training of MOs at Selected Dist. Level As per the case load one batch of NSV training proposed in 2024-25 & 2025-26 (@4 person per batch)
43.5	Incentives for Male Health Workers for Mobilizing clients for Vasectomy	Per Worker	750	0.01	300	2.25	300	2.25	Ongoing Activity Background: In order to strengthen community mobilization activity for increasing acceptance of male sterilization, it is proposed to involve MPHWM to increase the level of acceptance to the desire level as well as to support ASHA in mobilization. Progress: Achievement: 2022-23 (1537 cases) Proposal: An incentive of Rs.750/- to be provided to each Male health Worker for motivating at least 3 clients for vasectomy.



S.No.	Scheme/ Activity	Approval in 2024-26							
		Unit of Measure	Unit Cost (Rs)	Unit Cost (Rs. Lakhs)	FY 2024-25		FY 2025-26		State's Remarks
					Quantity/ Target	Budget (Rs. Lakhs)	Quantity/ Target	Budget (Rs. Lakhs)	
43.6	Involvement of GKS/ VHSNC for strengthening male engagement in family planning	Per meeting	300	0.00		-		0.00	Ongoing Activity Background It is seen that Male Health Workers are more effective in communicating FP messages to men especially regarding male sterilization operation as compared to ASHAs. For this reason GKS level meetings are proposed to be conducted by Male Health Workers for increasing awareness and client mobilization -Selection of 20% GKS for the activity (selection will be based on 1. Acceptance of male sterilization procedure in the past. 2. Availability of trained service providers in nearby functional FDS. 3. Coordination between the GKS members) Tracking performance of identified GKSs by Asst. Manager GKS with the support from BPMU.Best performing GKS to be identified & felicitated in the subsequent meeting in the presence of block level officials Proposal (46162 GKS X 20%=9232 GKS) Budget: @Rs.300/- per meeting X 2 meeting X 9232 GKS= Rs. 55.39 lakhs To be met out of VHSNC Untied fund, hence not budgeted.
43.7	Printing under Male Sterilization	Per booklet	200	0.00		-		0.00	Not Proposed this year
44	IUCD Insertion (PPIUCD and PAIUCD)					491.15		491.15	Expected Beneficiaries - 1,41,000
44.1	IUCD fixed day services					-		0.00	Not proposed.
44.2	Compensation for IUCD insertion at health facilities (including fixed day services at SHC and PHC)	Per case	75	0.00	5000	3.75	5000	3.75	Ongoing Activity Total Achievement of IUCD insertion (April to March 2022-23): 104000 (Private Institutions -1741 in 2022-23) Proposal : - At public health institutions - Not budgeted , met out of IMEP fund under State budget - At private institutions - Budgeted for 5000 cases as per last years achievement
44.3	PPIUCD Services: Compensation to beneficiary for PPIUCD insertion	Per case	300	0.00	98700	296.10	98700	296.10	Ongoing Activity Achievement during 2022-23 - 75252 Proposal /Target 2024-25: 141000 (20% of expected delivery 705958) Budget proposed for 2024-25 & 2025-26: 98700 (70% of total target i.e 141000)
44.4	PAIUCD Services: Compensation to beneficiary per PAIUCD insertion	Per case	300	0.00	7000	21.00	7000	21.00	Ongoing Activity Achievement during 2022-23 - 75252 Proposal /Target 2024-25: 141000 (20% of expected delivery 705958) Budget proposed for 2024-25 & 2025-26: 7000 (50% of total target i.e 141000)
44.5	ASHA PPIUCD incentive for accompanying the client for PPIUCD insertion	Per ASHA	150	0.00	98700	148.05	98700	148.05	Ongoing Activity Target 2024-25: 141000 (20% of expected delivery 705958) Budgeted for 70% i.e. 98700 cases.



RCH-6 Family Planning 2024-26									
S.No.	Scheme/ Activity	Approval in 2024-26							
		Unit of Measure	Unit Cost (Rs)	Unit Cost (Rs. Lakhs)	FY 2024-25		FY 2025-26		State's Remarks
Quantity/ Target	Budget (Rs. Lakhs)				Quantity/ Target	Budget (Rs. Lakhs)			
44.6	ASHA PAIUCD incentive for accompanying the client for PAIUCD insertion	Per ASHA	150	0.00	7000	10.50	7000	10.50	Ongoing Activity Achievement during 2022-23: 4959 Target 2024-25: 10000 cases Proposal 2024-25 & 2025-26: 7000 (70% of 10000 cases)
44.7	IUCD kits	Per Kit		0.00		0.00		0.00	Not Proposed
44.8	PPIUCD forceps	Per unit	2000	0.02		0.00		0.00	Not Proposed
44.9	TOT (IUCD insertion training)	10/ per batch	90000	0.90		0.00		0.00	ToT for IUCD Insertion training have been already saturated. No new proposal proposed this year.
44.10	Training of Medical officers (IUCD insertion training)	10 / batch	80500	0.81	10	8.05	10	8.05	Background: Comprehensive IUCD Training :- Comprehensive IUCD Training :- As per Govt of India Comprehensive IUCD Module 2018 (Interval +PP+PA) is merged and training will be conducted for 5 days for MO MBBS and Paramedics SNs, ANM, LHV,AYUSH in 2:8 ratio (Medical: Paramedical), per batch irrespective of the Trained Service providers earlier. the training load to be included for Rural & urban service providers @10/ batch. Progress: 186 doctors trained till 2023 Proposal Training load for 2024-25 & 2025-26: 10 batches as per the district requirement (MO MBBS and Paramedics SNs, ANM, LHV,AYUSH in 2:8 ratio). Newly inducted doctors and nurses training is proposed.
44.11	Training of AYUSH doctors (IUCD insertion training)			0.00		0.00		0.00	Integrated with Comprehensive IUCD Training. No separate proposal.
44.12	Training of Nurses (Staff Nurse/LHV/ANM) (IUCD insertion training)	Per batch		0.00		0.00		0.00	Integrated with Comprehensive IUCD Training. No separate proposal.
44.13	TOT (PPIUCD Insertion Training)	10/Per batch	80500	0.81		0.00		0.00	Not Proposed
44.14	Training of Medical Officers (PPIUCD Insertion training)			0.00		0.00		0.00	Integrated with Comprehensive IUCD Training. No separate proposal.
44.15	Training of AYUSH Doctors (PPIUCD Insertion training)			0.00		0.00		0.00	Not Proposed as per GoI guideline
44.16	Training of Nurses (Staff Nurse/LHV/ANM) (PPIUCD Insertion Training)			0.00		0.00		0.00	Integrated with Comprehensive IUCD Training. No separate proposal.
44.17	Printing Under IUCD Services: Manuals & Guidelines/ Register/ Documents					3.70		3.70	Ongoing Activity
44.17.1	Printing of IUCD Card	Per Card	2	0.00	150000	3.00	150000	3.00	Proposal-1: IUCD Card Printing IUCD card @Rs.2/- per card x 150000 = Rs.3.00 lakhs - Proposal-2: IUCD register for facilities

D. B. G.
15/3/2024

S.No.	Scheme/ Activity	Approval in 2024-26							
		Unit of Measure	Unit Cost (Rs)	Unit Cost (Rs. Lakhs)	FY 2024-25		FY 2025-26		State's Remarks
					Quantity/ Target	Budget (Rs. Lakhs)	Quantity/ Target	Budget (Rs. Lakhs)	
44.17.2	Printing of IUCD Register	Per Register	70	0.00	1000	0.70	1000	0.70	Proposal: IUCD Register for 1000000 Per Register Rs.70/- X 1000 = 0.70 lakhs
45	ANTARA					187.50		265.00	Expected Beneficiaries for 2024-25 - 2,00,000 Expected Beneficiaries for 2025-26 - 2,50,000
45.1	Injectable contraceptive incentive for beneficiaries	Per Beneficiary	100	0.00	100000	80.00	120000	120.00	Achievement of MPA up to March 2023: 79484, Budget proposed for 2024-25: 50% of expected Beneficiary i.e. 200000 Budget proposed for 2025-26: 60% of expected Beneficiary i.e. 200000
45.2	ASHA incentive for accompanying the client for Injectable MPA administration	per Beneficiary	100	0.00	100000	80.00	120000	120.00	Achievement of MPA up to March 2023: 79484, Budget proposed in 2024-25: for 100000 cases Budget proposed in 2025-26: 120000 cases
45.3	TOT on Injectable Contraceptive Trainings			0.00		0.00		0.00	Not proposed. Already saturated the requirements
45.4	Training of Medical Officers on Injectable Contraceptive	30/batch	25000	0.25	4	1.00		0.00	Ongoing Activity Proposal for 2024-25: 4 batches of training proposed for Mos of Bal sore & Gajapati districts as Subcutaneous ANTRA is Piloted in these districts. Proposal 2025-26: Already proposed in 2024-25 no new proposal proposed this year.
45.5	Training of Staff Nurse/LHV/ANM on Injectable Contraceptive	30/batch	25000	0.25	6	1.50		0.00	Ongoing Activity Proposal is for One day Training of SN/ LHV/ ANM on Newer Contraceptives at District level. Proposal for 2024-25: 6 batches of training proposed for Staff Nurses of Bal sore & Gajapati districts as Subcutaneous ANTRA is Piloted in these districts. Proposal 2025-26: Already proposed in 2024-25 no new proposal proposed this year.
45.6	Printing under ANTARA					25.00		25.00	Ongoing Activity Proposal is for 2024-25 & 2025-26:
45.6.1	Printing of MPA cards	Per Card	10	0.00	200000	20.00	200000	20.00	Proposal-1: MPA Card Printing of MPA cards @Rs.10/- per card x 200000 cards = Rs.20.00 lakhs
45.6.2	MPA register	Per Register	250	0.00	2000	5.00	2000	5.00	Proposal-2: MPA register Printing of MPA Register: Rs.250/- per register X 2000 = Rs.5.00 lakhs
46	MPV(Mission Parivar Vikas)					0.00		0.00	
46.1	Procurement & supply of Nayi Pehl Kit	Per kit	200	0.00		0.00		0.00	Budget Shifted to SL No. 51.4, State specific Initiatives and Innovations as per Recommendation of NPCC
46.2	ASHA Incentives for distribution of Nayi Pehl Kit	Per Beneficiary	100	0.00		-		0.00	Budget Shifted to SL No. 51.5, State specific Initiatives and Innovations as per Recommendation of NPCC
46.3	ASHA incentive for updation of EC survey before each MPV campaign			-		-		0.00	ASHA Incentive for updation of Village Register has been provisioned under ASHA CPRC head . Hence , not proposed

D. B. S.
15/3/2024

S.No.	Scheme/ Activity	Approval in 2024-26							
		Unit of Measure	Unit Cost (Rs)	Unit Cost (Rs. Lakhs)	FY 2024-25		FY 2025-26		State's Remarks
					Quantity/ Target	Budget (Rs. Lakhs)	Quantity/ Target	Budget (Rs. Lakhs)	
46.4	Other activities under Mission Parivar Vikas : Demand Generation (Saarthi, Saas Bahu Sammelan, Creating enabling environment)	Per Meeting	1600	0.02		-		0.00	Proposal 1: for 2024-25 & 2025-26: Saas Bahu Sammelan (Ongoing activity) The activity will be taken up on half yearly basis at functional SC HWCs (5400) in 2024-26 Budget: @Rs. 1600/- per Sammelan (Rs. 500/- for organising Sammelan + Rs. 1000/- as token gift + Rs. 100 for ASHA incentive) x 5400 SC HWCs x 2 times= Rs. 172.80 Lakhs Proposal 2: Mobilisation campaign through IEC Van - dropped
47	FPIS					45.00		45.00	
47.1	Family Planning Indemnity Scheme	Per Case	50	0.00	90000	45.00	90000	45.00	Ongoing Activity 2022-23 FPIS Failure =402 , Death = 4 , Complication = 0, Expected cases = 450 failure * 60000=2.7 crores, death = 4*4.00 Lac=16.00 Lacs, Complication = 50000*5 = 2.5 Lacs Total number of expected sterilization cases in 2024-25 & 2025-26: 120000 & 125000 Budget Proposed for 2024-25: @Rs.50/- per case X 90000 cases = Rs.45.00 lakhs Budget Proposed for 2025-26: @Rs.50/- per case X 90000 cases = Rs.45.00 lakhs Budget Revised as per Recommendation of NPCC
47.2	Printing under FPIS			-		-		0.00	Proposal: Printing of FPIS manual Already available, hence, not Proposed
48	FPLMIS					88.80		175.73	
48.1	FP-LMIS training			0.00		88.80		175.73	
48.1.1	State level orientation / training	30/per batch	85000	0.85	3	2.55	3	2.55	Proposal: One day State level orientation of DVLMs, System In Charge,& Pharmacist on FP LMIS. State load 92. Target for the year 2024-25: 92 person (3 batches @30/batch). Target for the year 2025-26: 92 person (3 batches @30/batch).
48.1.2	District level orientation / training	30/per batch	25000	0.25	45	11.25	45	11.25	Proposal: One day district level orientation to BPM,BDM & Block pharmacist on FPLMIS State load: 1236. (R+U) Target for the year 2024-25: 1236 person (45 batches @30/batch) Target for the year 2025-26: 1236 person (45 batches @30/batch)
48.1.3	District level refresher Training	30/per batch	25000	0.25	300	75.00		0.00	Proposal for 2024-25: One day district level refresher Training on FP LMIS for MPHW F & PHC Pharmacist Batch Size: 30 Total Batches: 300
48.1.4	One day block level refresher training	40/per batch	13185	0.13		-	628	82.80	Proposal: One day block level refresher training of ASHAs on FPLMIS, @2 Batch per Block Target for the year 2024-25: Not proposed this year Target for the year 2025-26: 628 batches proposed (@40/batch)



S.No.	Scheme/ Activity	Approval in 2024-26							
		Unit of Measure	Unit Cost (Rs)	Unit Cost (Rs. Lakhs)	FY 2024-25		FY 2025-26		State's Remarks
					Quantity/ Target	Budget (Rs. Lakhs)	Quantity/ Target	Budget (Rs. Lakhs)	
48.1.5	One day block level review Meeting	40/per batch	12600	0.13		-	628	79.13	Proposal: One day block level review Meeting of all ASHAs on FPLMIS, @2 Batch per Block Target for the year 2024-25: Not proposed this year Target for the year 2025-26: 628 batches proposed (@40/batch)
48.2	Printing of FPLMIS Manual	Per booklet	300	0.00		-		0.00	Printed & supplied in 2022-24. Not Proposed this year
49	World Population Day					166.95		166.95	
49.1	IEC & promotional activities for World Population Day celebration	Lumpsum		0.00		108.70		108.70	Ongoing Activity
49.1.1	At State level	Lumpsum	300000	3.00	1	3.00	1	3.00	Additional budget proposed for felicitation of good performing providers, districts and facilities along with State level observation ceremony.
49.1.2	At District level								
49.1.2.1	District level function and documentation	Per dist	20000	0.20	35	7.00	35	7.00	Budget proposed for 30 district & 5 Municipal Corporation Cities
49.1.2.2	Publicity through IEC Van	Per block	20000	0.20	329	65.80	329	65.80	Budget proposed for @Rs. 20000/-for 314 Blocks & @Rs.60000/- per MC for 5 Municipal Corporation Cities
49.1.2.3	Hoardings, Posters and leaflets	Per block	10000	0.10	329	32.90	329	32.90	Budget proposed for @Rs. 10000/-for 314 Blocks & @Rs.30000/- per MC for 5 Municipal Corporation Cities
49.1.3	At Block level							0.00	
49.1.3.1	Block level function	Per block	3000	0.03		-		0.00	
49.2	IEC & promotional activities for Vasectomy Fortnight celebration			0.00		58.25		58.25	Ongoing Activity
49.2.1	At State level	Lumpsum	200000	2.00	1	2.00	1	2.00	
49.2.2	At District level							0.00	
49.2.2.1	District level function and documentation	Per dist	15000	0.15	35	5.25	35	5.25	Budget proposed for 30 district & 5 Municipal Corporation Cities
49.2.2.2	Miking	Per block	10500	0.11	329	34.55	329	34.55	Budget proposed for @Rs. 10500/-for 314 Blocks & @Rs.31500/- per MC for 5 Municipal Corporation Cities Budget Breakup: Rs.1500/- per day for 7 days
49.2.2.3	Posters and leaflets	Per block	5000	0.05	329	16.45	329	16.45	Budget proposed for @Rs. 5000/-for 314 Blocks & @Rs.15000/- per MC for 5 Municipal Corporation Cities
50	Other Family Planning Components					654.37		673.23	
50.1	Provisioning of Self Help Kit	Per Box	2000	0.02	446	8.92	1412	28.24	New Activity Background Client privacy is a major concern while providing reproductive health services. In this regard Gol has suggested installation of self help kit boxes in health facilities. These boxes will contain ECP, Chhaya and Condoms. Interested clients can collect the commodities as required from the boxes installed at the health facility themselves and at the same time maintaining anonymity. Proposal Budget for 2024-25: Rs.2000/- per box X 446 (32 DHH + 32 SDH + 382 CHC/UHC) facilities Budget for 2025-26: Rs.2000/- per box X 1412 (1296 PHC/OH + 116 UPHC) facilities

D. B. G.
15/8/2024

S.No.	Scheme/ Activity	Approval in 2024-26							State's Remarks
		Unit of Measure	Unit Cost (Rs)	Unit Cost (Rs. Lakhs)	FY 2024-25		FY 2025-26		
					Quantity/ Target	Budget (Rs. Lakhs)	Quantity/ Target	Budget (Rs. Lakhs)	
50.2	Mobilisation of Surgeons (Public/Private) for providing FDS	Per District	50000	0.50	30	15.00	30	15.00	Ongoing Activity Mobilization of Surgeons (Public/Private) for providing FDS (Reimbursement will be done as per society norms) @Rs.50000/- per district x 30 district = Rs.15.00 lakhs Expenditure incurred in 2022-23 - Rs.10.38 lakhs
50.3	POL provision for transporting contraceptive commodities from State to district	Lumpsum	400000	4.00	1	4.00	1	4.00	Ongoing Activity POL & Loading Unloading provision for transporting contraceptive commodities from State to district- Supply chain management from state warehouse to district level will be ensured through this funding - Rs.4.00 lakhs (As per last years approval) Expenditure incurred in 2022-23 - Rs.2.27 lakhs
50.4	POL provision for transporting contraceptive commodities from District to Blocks	Per block	8000	0.08	314	20.00	314	20.00	Ongoing Activity POL & Loading & Unloading provision for transporting contraceptive commodities from District to Blocks & Block to Sub Centre - Supply chain management from state warehouse to district level will be ensured through this funding. Approx. cost for transpiration from district to block = Rs.8000/-, Expected number of trips from district to block per year = 8 times. Total Requirement : Rs.8000 per annum per block x 314 Blocks = Rs.25.12 lakhs Approx. (budgeted 79.6%) Expenditure incurred in 2022-23 - Rs.5.00 lakhs
50.5	Delivery of FP contraceptives to districts by India Post	Lumpsum	400000	4.00	1	4.00	1	4.00	Ongoing Activity Delivery of FP contraceptives to districts by India Post - Rs.4.00 lakhs for transportation of small quantities of commodities by parcel/courier services & for emergency purposes Expenditure incurred in 2022-23 - Rs.4.00 lakhs
50.6	Incentive for FP Services					561.13		561.13	-
50.6.1	ASHA incentive under ESB scheme for promoting spacing of births	Per ASHA	500	0.01	90424	316.48	90424	316.48	Ongoing Activity Proposal for 2024-25 & 2025-26: 1. ASHA incentive under ESB scheme for delaying of first pregnancy after marriage (2years) Budget: 36031 cases X Rs.500/- 2. ASHA incentive under ESB scheme for promoting spacing of births between 2 children (3 years) Budget: 54393 cases X Rs.500/- Budgeted 70% looking into expenditure trend.
50.6.2	ASHA Incentive under ESB scheme for promoting adoption of limiting method up to two children	Per ASHA	1000	0.01	34949	244.64	34949	244.64	Target for 2024-25 & 2025-26: 34949 Ongoing Activity Budgeted 70% looking into expenditure trend.
50.6.3	ASHA Incentive for Preparation of due list of Eligible Couples for updation of RCH register on monthly basis.	Per ASHA p.m	300	0.00		-		0.00	Budget Dropped as the same is proposed under HSS-3 Community Engagement Sl. No. 159.8 Budget Proposed for 2024-25 & 2025-26: @Rs.300/- per ASHA X 49990 ASHA X 12 months =Rs.1799.64 Lakhs Budgeted 70% looking into expenditure trend.

D. B. G.
15/3/2024

RCH-6 Family Planning 2024-26									
S.No.	Scheme/ Activity	Approval in 2024-26							State's Remarks
		Unit of Measure	Unit Cost (Rs)	Unit Cost (Rs. Lakhs)	FY 2024-25		FY 2025-26		
Quantity/ Target	Budget (Rs. Lakhs)				Quantity/ Target	Budget (Rs. Lakhs)			
50.6.4	ASHA incentive for Supporting ANM in updating RCH register, maintaining due list for different beneficiary and EC Register	Per ASHA p.m		-		-			Ongoing Activity- Part of Routine and recurring Activities ASHAs are facilitating in ensuring records & providing data as required for RCH updation on regular basis. Deliverable - Provide data and assist ANM to update RCH Register.
50.6.5	Orientation/review of ASHAs (as applicable) for New Contraceptives, Post partum and post abortion Family Planning, Scheme for home delivery of contraceptives (HDC), Ensuring spacing at birth (ESB {wherever applicable}), Pregnancy Testing Kits (PTK)	Per Batch	10000	0.10		-		-	Budget not proposed
50.7	Procurement of bio-medical and other equipment: FP								Not proposed
50.8	Family Planning Trainings								Not proposed
50.9	IEC/BCC activities					41.32		40.86	IEC for publicity of all components under Family Planning Services
50.9.1	Media Mix of Mid Media/ Mass Media	Lumpsum				40.26		40.26	
50.9.1.1	Mass Media Interventions								Ongoing Activity New FP audio video messages on Newer Contraceptives, Sterilization, Oral Pills, Antara & IUCD, provided by GoI which have been dubbed in Odia will be broadcasted for increasing Family Planning Methods acceptance in the State. Proposed Broadcasting Plan April-May:- Sterilization, Antara June-July;- Antara, Chhaya August-September:- Vasectomy, PPIUCD October-November-- Newer methods, Condom, Mala-N Dec to March - Newer Methods, Antara, Chhaya, Sterilization
50.9.1.1.1	Advertisement through DD & local channels or scrolling	Per minute	172000	1.72	12	20.64	12	20.64	Timing: 1 minute per day for 12 days per year as per I&PR rates
50.9.1.1.2	Advertisement through AIR channels	Per minute	47000	0.47	6	2.82	6	2.82	Timing: 1 minute per day for 6 days in a year as per I&PR rates
50.9.1.1.3	Advertisement through FM Channels	Per 10 minutes	20000	0.20	24	4.80	24	4.80	Timing: 10 minutes per day for 24 days per year
50.9.1.1.4	Publicity through Print Media	Per day	100000	1.00	12	12.00	12	12.00	Cost proposed as per revised I&PR, GoO norm Print media Advertisement on Newer Contraceptive & use of emergency contraceptive pills to be done through out the year except July (WPD) & November (WVF) One time advertisement of Colour Quarter page in 2 newspaper for 12 days
50.9.1.2	Mid Media Interventions								
50.9.1.2.1	District level								
50.9.1.2.1.1	Folk show / street theatre out reach pockets	per show	3000	0.03		-		-	
50.9.1.2.2	Block level			-					
50.9.1.2.2.1	Village meeting involving all male members and PRI Members on advantages of male sterilisation with a model NSV successors		0	-	0	-	0	-	Budget integrated with GKS untied funds

D. B. Singh
15/3/2024

RCH-6 Family Planning 2024-26									
S.No.	Scheme/ Activity	Approval in 2024-26							
		Unit of Measure	Unit Cost (Rs)	Unit Cost (Rs. Lakhs)	FY 2024-25		FY 2025-26		State's Remarks
Quantity/ Target	Budget (Rs. Lakhs)				Quantity/ Target	Budget (Rs. Lakhs)			
50.9.1.2.2.2	Prize distribution at sector level to successful Male sterilisation acceptors (in lottery basis)			-	0	-	0	-	
50.9.1.2.2.3	Inter Personal Communication			0.00		0.00		-	Activities integrated with population fortnight and vasectomy fortnights.
50.9.1.2.2.4	Any other IEC/BCC activities (please specify)			0.00		0.00		-	
50.9.2	Other Printing activities under FP					1.06		0.60	
50.9.2.1	Reference manual for OCPs			-		-		-	Not Proposed for 2024-25. 500- proposed for 2025-26
50.9.2.2	MEC Wheel			-		-		-	Not Proposed for 2024-25. 500- proposed for 2025-26
50.9.2.3	Printing of Oral Pills Register for CHC and above institution	Per register	120	0.00	500	0.60	500	0.60	Proposal for 2024-26: Each 500 registers @ Rs.120/-per register
50.9.2.4	Integrated poster on all FP methods	Per Poster	15	0.00	2000	0.30			Poster on Basket of Choice & poster on all FP methods containing brief description of each method has been developed which is planned to be displayed at all facilities up to PHC level. (32 DHHs +33 SDHs + 384 CHC/ UCHCs + 1378 PHCs)
50.9.2.5	Poster on Basket of Choice of FP Methods	Per Poster	8	0.00	2000	0.16			
50.9.3	Planning & M&E					0.00		0.00	Budget Shifted to HSS-11, SI No. 194
50.9.2.1	FP QAC meetings (Minimum frequency of QAC meetings as per Supreme court mandate: State level - Biannual meeting; District level - Quarterly)			-					1. State level : Integrated with annual SQAC meeting - @Rs.25000/- per meeting x 1 = Rs.0.25 lakhs Per year Ongoing activity
50.9.2.1.1	State Level	Per Meeting	25000	0.25	1		1		
50.9.2.1.2	District Level	Per Qtr	1000	0.01					
50.9.2.2	FP review meetings (As per Hon'ble SC judgment)	Per Meeting	100000	1.00	1		1		Ongoing activity 1. Exclusive review meeting proposed at State level, which will be attended by ADMO(FW), Dpty. Mng. RCH & Quality Consultant of 30 district level. Budget: @1.00 lakhs per Year
51	State specific Initiatives and Innovations					882.46		872.80	
51.1	Establishment of Training Centre for Laparoscopic Sterilization	Per Center	2000000	20.00		0.00			Not Proposed this year. Currently functional at City Hospital Cuttack, under process at Capital Hospital Bhubaneswar & DHH Koraput
51.2	Establishment of Training Centre for NSV	Lumpsum	966000	9.66	1	9.66			Background: Due to low numbers of NSV and conventional vasectomy providers it is suggested that at new NSV training center be established at SDH Gunupur, Raygada. SDH Gunupur is identified because of availability of master trainers as well as high case load for demonstration and practice purposes. Currently one NSV Training center at CHC Ghatagaon Proposal is for establishment of Training Centre for NSV at CHC Gunupur of Rayagada District Total Budget: Rs.9.66 lakhs

D. B. G.
15/3/2024

S.No.	Scheme/ Activity	Approval in 2024-26							
		Unit of Measure	Unit Cost (Rs)	Unit Cost (Rs. Lakhs)	FY 2024-25		FY 2025-26		State's Remarks
					Quantity/ Target	Budget (Rs. Lakhs)	Quantity/ Target	Budget (Rs. Lakhs)	
51.3	Strengthening Private Sector Engagement	Per Person	1600	0.02		-			Budget dropped as per recommendation of NPCC Proposal: An application will be developed for the same with support of UNFPA. It is proposed that after development of the application 5 batches of orientations be planned for the private hospitals for capacity building and sensitization. Budget proposed for 2024-25 & 2025-26: @Rs.1600/- X 260 participants (2 from 117 currently accredited institution + 13 under process for accreditation) = Rs.4.16 lakhs in each year
51.4	Procurement & supply of Nayi Pehl Kit	Per kit	250	0.00	200000	500.00	200000	500.00	This gift kit is proposed to provide the newlyweds The kit consists of birth control pills, condoms, a mirror, two towels, handkerchiefs for both husband and wife, bindi, comb, nail cutter, and a glossy dossier educating the newlyweds about the need of it and ways for family planning. About 420000 New Eligible Couples regd. During 2022-23, Budgeted for newlywed couple : 200000 Unit cost revised from Rs.250/- to Rs.200/- as per tender rate. Budget revised as per recommendation of NPCC
51.5	ASHA Incentives for distribution of Nayi Pehl Kit	Per Beneficiary	100	0.00	200000	200.00	200000	200.00	About 420000 New Eligible Couples regd. during 2022-23, Budgeted for newlywed couple : 200000 Budget revised as per recommendation of NPCC
51.6	ASHA incentive for updation of EC survey before each MPV campaign			-		-		-	ASHA Incentive for updation of Village Register has been provisioned under ASHA CPRC head . Hence , not proposed
51.7	Other activities under Mission Parivar Vikas : Demand Generation (Saarthi, Saas Bahu Sammellan, Creating enabling environment)	Per Meeting	1600	0.02	10800	172.80	10800	172.80	Proposal 1: for 2024-25 & 2025-26: Saas Bahu Sammellan (Ongoing activity) The activity will be taken up on half yearly basis at functional SC HWCs (5400) in 2024-26 Budget: @Rs. 1500/- per Sammellan (Rs.500/- for organising Sammellan + Rs. 1000/- as token gift + Rs. 100 for ASHA incentive) x 5400 SC HWCs x 2 times Proposal 2: Mobilisation campaign through IEC Van - dropped
	Total Family Planning					5016.97		4843.32	



RCH-6_Family Planning 2024-26

Sl. No.	Name of the District	Budget Approved		Total
		2024-25	2025-26	
1	Angul	77.04	83.14	160.18
2	Balasore	206.20	212.80	418.99
3	Baragarh	150.10	155.58	305.68
4	Bhadrak	106.26	111.07	217.33
5	Bolangir	123.10	133.33	256.43
6	Boudh	43.28	45.11	88.39
7	Cuttack	191.73	197.93	389.66
8	Deogarh	38.23	39.91	78.15
9	Dhenkanal	119.57	123.40	242.97
10	Gajapati	118.23	120.09	238.32
11	Ganjam	301.44	316.50	617.94
12	Jagatsinghpur	89.94	93.51	183.45
13	Jajpur	93.44	100.21	193.65
14	Jharsuguda	75.27	78.36	153.63
15	Kalahandi	229.60	238.15	467.74
16	Kandhamal	82.34	88.90	171.23
17	Kendrapara	88.66	93.30	181.96
18	Keonjhar	194.96	205.20	400.16
19	Khurda	228.25	234.21	462.46
20	Koraput	216.51	228.55	445.06
21	Malkanagiri	135.44	142.08	277.52
22	Mayurbhanj	223.14	236.86	460.01
23	Nawarangpur	114.17	120.70	234.87
24	Nayagarh	92.32	96.55	188.87
25	Nuapada	50.57	55.12	105.70
26	Puri	117.91	124.42	242.33
27	Rayagada	152.82	150.82	303.64
28	Sambalpur	118.65	123.93	242.59
29	Sonepur	70.84	74.80	145.64
30	Sundargarh	137.23	148.96	286.18
31	Capital Hospital, BBSR	4.13	3.80	7.93
32	RGH, Rourkella	2.38	2.65	5.03
33	SCB MCH, Cuttack	6.64	6.64	13.28
34	MKCG, MCH Berhampur	6.64	6.64	13.28
35	VIMSAR, MCH Burla	6.64	6.64	13.28
36	SVPPGIP, Cuttack	0.00	0.00	0.00
37	Bhubaneswar CHS	1.72	2.16	3.87
38	Cuttack CHS	1.72	1.98	3.69
39	Sambalpur CHS	1.72	1.88	3.59
40	Berhampur CHS	1.72	1.88	3.59
41	Rourkella CHS	1.72	1.92	3.63
42	FM MCH, Balasore	6.64	6.64	13.28
43	BB MCH, Bolangir	6.64	6.64	13.28
44	SLN MCH, Koraput	6.64	6.64	13.28
45	PRM MCH, Mayurbhanj	6.64	6.64	13.28
46	State	968.17	607.11	1575.28
Total		5016.97	4843.32	9860.29

20/11/24



NHM PIP

2024-26

Programme Implementation Plan

RCH-7
Nutrition

RCH-7_Nutrition_Odisha

S.No.	Scheme/ Activity	Approval in 2024-26							State's Remarks
		Unit of Measure	Unit Cost (Rs)	Unit Cost (Rs. Lakhs)	FY 2024-25		FY 2025-26		
					Quantity/ Target	Budget (Rs. Lakhs)	Quantity/ Target	Budget (Rs. Lakhs)	
	Total Nutrition					2,999.89		2,811.95	
52	Anaemia Mukd Bharat					1168.28		1138.29	There are 6 different age groups who are covered under AMB but funded under different programmes heads are as follows: 6-59 months - Covered under Nutrition component 5-9 years - Covered under Nutrition component 10-19 years - Covered underAdoloscent Health 20-24 years WRA (NPNL)- Covered under Nutrition component PW & Lactating Mother - Covered under Maternal Health
52.1	Procurement of Drugs			-		-		-	
52.1.1	IFA syrups (with auto dispenser) for children (6-59 months)	Per bottle	7	0.00	6434037	450.38	6434037	450.38	Ongoing Activity Drugs Specification: 20 mg elemental Iron & 100 mcg Folic acid with Auto dispensable dropper- 50 ml bottle Level at which the item would be used : SC (AWC) Expected No. of Children (6-60 months) - 3477388 Revised as per NPCC comments: A. Procurement of 4868343 prophylactic iron syrup bottles (70% no. of bottles required as per consumption) for 3477388 children between 6-59 months @Rs 7 per bottle B.Procurement of 86500 therapeutic iron syrup bottles (50% bottles required as per consumption) for 173000 children 6-12 months and 1565694 therapeutic iron syrup bottles (50% bottles required as per coverage) for 1565694 children 13-59 months @Rs 7 per bottle Requirement for Iron Folic Acid Syrup bottles @ 50 ml per bottle -6434037 Budget Revised as per recommendation of NPCC
52.1.2	IFA tablets (IFA WIFS Junior tablets- pink sugar coated) for children (5-9 yrs.)	Per tab	0.12	0.00	160324560	192.39	160324560	192.39	Ongoing Activity Drugs Specification : 45 mg elemental Iron & 400 mcg Folic acid sugar coated tablet (IFA pink) Level at which the item would be used :School Expected No. of Children from Class-1 to 5 - 2746041 Revised as per NPCC comments: A. Procurement of 114203814 prophylactic pink iron tablets (80% no. of tablets required as per consumption) for 2745284 children between 5-9 years months @Rs 0.12 per tablet B. Procurement of 46120746 therapeutic pink iron tablets (70% no. of tablets required as per consumption) for 1098113 children between 5-9 years (covering 40% of children) @Rs 0.12 per tablet Requirement for IFA (Small, Pink) tablets (Prophylactic + Therapeutic) - 160324560 (Actual cost to be booked as per competitive bidding) Budget Revised as per recommendation of NPCC

D. B. S.
15/8/2024

S.No.	Scheme/ Activity	Unit of Measure	Unit Cost (Rs)	Unit Cost (Rs. Lakhs)	FY 2024-25		FY 2025-26		State's Remarks
					Quantity/ Target	Budget (Rs. Lakhs)	Quantity/ Target	Budget (Rs. Lakhs)	
52.1.3	IFA tablets for non-pregnant & non-lactating women in Reproductive Age (20-49 years)	Per tab	0.12	0.00	139444284	167.33	139444284	167.33	<p>Ongoing Activity No. of females aged of 20-24 years = 20,41,585 (i.e. 49.46% of the total population aged 20-24 years) Since the Pregnant women (PW) and Lactating women (LW) in the WRA group (20-24 years) constitute 3.8% and shall be covered under IFA for PW & LW, the WRA group will be include 1964004 may be targeted. Drugs Specification : 60mg elemental Iron & 500 mcg Folic acid , sugar coated, (IFA Red) The drug (IFA red) would be used: SC Requirement for IFA. (Large Red) tablets: A. Prophylactic Dose: 1964004 X 52 weeks = 102128231 tablets (51064104 tablets proposed looking at the consumption) B. Therapeutic Dose: 982002 (50% of 1964005 WRA based on expected consumption) x 90 days X 2 tablets per day= 176760399 tablets, 88380180 tablets proposed looking on the consumption) As prevalence of anemia in WRA as per NFHS-5 is 64.4%, 50% of the total WRA 20-24 yrs targeted. Total tablets: 139444284 Approval 2024-25: @Rs. 0.14/- per tab X 139444284 =Rs 167.33 Lakhs Approval 2025-26: @Rs. 0.14/- per tab X139444284 =Rs 167.33 Lakhs Budget Revised as per recommendation of NPCC</p>
52.1.4	IFA tablets for Pregnant & Lactating Mothers	Per tab	0.12	0.00	258166800	309.80	258166800	309.80	<p>Ongoing Activity Background: All pregnant woman will be given 1 tab IFA for 180 days from 2nd trimester and all PNC cases will be given 1 tab of IFA for 180 days after delivery as prophylactic dose . In case of anemic pregnant woman or lactating mother double dose of IFA is provided. Current Status: 95% of PW and 93% of PNC mothers are provided 180 IFA tabs during pregnancy and PNC period. Proposal: Drugs Specification (Revised in the current year) : 60 mg elemental Iron + 500 mcg Folic Acid Level at which the item would be used : SC/ PHC/ CHC/ SDH/ DH Total pregnant women - 665678 Total PNC - 607936 Recommended as per NPCC comments follows: 1. Procurement of 229250520 red IFA tablets for prophylactic treatment of 1273614 pregnant and lactating women 2. Procurement of 28916280 IFA tablets for therapeutic management of 160646 anemic pregnant and lactating women @Rs 0.12 per tablet Budget Shifted from RCH-4 Maternal Health , SL NO. 4.4.1, as per recommendation of NPCC</p>

D. B. / 15/3/2024

S.No.	Scheme/ Activity	Unit of Measure	Unit Cost (Rs)	Unit Cost (Rs. Lakhs)	FY 2024-25		FY 2025-26		State's Remarks
					Quantity/ Target	Budget (Rs. Lakhs)	Quantity/ Target	Budget (Rs. Lakhs)	
52.1.5	Albendazole Tablets for non-pregnant & non-lactating women in Reproductive Age (20-24 years)	Per tab	1.5	0.00		0.00		0.00	Budget Shifted to RCH-7, SI No. 53 as per Recommendation of NPCC New Activity Total Estimated No. of WRA 20-24 yrs: 1964004 Drugs Specification: Albendazole 400 mg chewable tab Requirement: 1374802 nos (i.e. 70% of total WRA 1964004) X 2 rounds= 2749605 No. of tablets required Justification: According to recommendation of AMB programme, WRA are to be deworm biannually to reduce anemia. Anemia prevalence of WRA is 64.4% as per NFHS-5 report,
52.1.6	Albendazole tablets for Pregnant Women	Per tab	1.5	0.00	6,65,678	9.99	6,65,678	9.99	Ongoing Activity Background: De-worming during pregnancy is implemented in all 30 districts. Training at all levels has been completed. All pregnant woman will be given one albendazole during 2nd trimester. Current status: During 2022-23, 86.4_% of PW were provided deworming tablet during 2nd trimester Proposal: Drugs Specification : 400 mg , chewable Level at which the item would be used : SC Total pregnant women - 665678 Provisioned of 1 tablet per PW for all PW (665678) Budget Revised and shifted from RCH-4 , Maternal Health SI. No.4.4.3 as per recommendation of NPCC
52.1.7	Multivitamin for Pregnant women	Per tab	0.5	0.00		-		0.00	Budget Shifted to SI No. 60 (Other Nutrition Components) as per NPCC recommendation) Background: As per WHO, Micronutrient supplementation is a recommended part of routine antenatal care to overcome complications associated with micronutrient deficiencies during pregnancy, and to support maternal health and fetal development. Hence it is proposed to supplement Multi-Vitamin an Multi-mineral tablets for 3 months (during 2nd trimester- 90 Days) to pregnant women with normal Hb level and for 6 Months (during 2nd and 3rd trimester- 180 Days) to pregnant woman with anaemia. Total estimated pregnant Woman:-834770 • 90 tabs for non-anaemic PW i.e. 50% of 834770=417385*90=37564650 Tablets • 180 tabs for anaemic cases i.e. 50% of 834770=417385*180=75129300 Tablets Total Requirement of tablets: 112693950 Unit cost per multivitamin tablets:-Rs.0.50 Budget Proposed for 2024-25: 112693950*0.50= Rs. 56346975/- Budget Proposed for 2025-26: 112693950*0.50= Rs. 56346975/- Met out of State budget
52.2	Equipment/ instruments & consumables for Anaemia Mukht Bharat			-		-		0.00	For Test for Hemoglobin, budget proposed under 15th FC Treatment under procurement head under NHM PIP
52.3	Training & Capacity Building								

D. B. G.
15/3/2024

S.No.	Scheme/ Activity	Unit of Measure	Unit Cost (Rs)	Unit Cost (Rs. Lakhs)	FY 2024-25		FY 2025-26		State's Remarks
					Quantity/ Target	Budget (Rs. Lakhs)	Quantity/ Target	Budget (Rs. Lakhs)	
52.3.1	One day District level Refresher training on AMB/Anaemia control programme	Per batch	35700	0.36	84	29.99		0.00	Proposal: Refresher training on AMB/Anaemia control programme. Participants for the training DDM from district & MO I/C, BPMs, BDM, MO- MHT (2per block), CDPOs, BEOs and WEOs. Total participant 2198, Batch Size: 30 Total batches: 84 Unit Cost per batch: @Rs. 35700/- No new proposal for 2025-26
52.3.2	One day State level Bi-Annual Training on gap analysis of AMB/aneamia control Programme	Per batch/30	70000	0.70	12	8.40	12	8.40	Proposal: Bi-Annual Training on gap analysis of AMB/aneamia control Programme Participants per batch from 5 Districts: ADPHO(FW), DMRCH, RBSK Manager, DSWO, DEO, DWO (@ 6 persons per district) Total Participants: 6 per son per district X 30 districts= 180 participants Batch Size: 30 Total Batch: 12 (Bi Annual 6 batches) Unit Cost per batch: @Rs.70000/-
52.4	Printing of compliance cards and reporting formats for National Iron Plus Initiative	Per Card		-		-		0.00	1.Compliance of 6 to 59 months children, Pregnant women, Lactating mother is included in MCP card. 2.Follow up card for 5 to 9 years children, Adolescent 10-19 years (both in school & out of school) & WRA 20-24 years - met out of State budget
52.5	National Iron Plus Initiative for mobilizing children and/or ensuring compliance and reporting			-		-		0.00	Provision of incentive is in State specific scheme - AMLAN (Anemia Mukh Lakhsya AbhiyaN) met out of State budget are as follows 1. Incentive to ASHA @Rs.100/- per T3 session at school for mobilising & compliance of IFA for in school children / Adolescent (5-9 years & 10-19 years) 2.Incetive to ASHA @Rs.100/- per T3 session at VHSND to mobilise & compliance of IFA for 6-59 months children, WRA (20-24 years), PW & lactating mother
53	National Deworming Day					750.54		750.54	There are 3 different age groups who are covered under NDD but funded from under different programme heads are as follows: 1-5 years - Covered under Nutrition component 6-9 years - Covered under Nutrition component 10-19 years - Covered under Adolescent Health
53.1	Procurement of Drugs			-		-		0.00	
53.1.1	Albendazole Suspension for children (1-5 years)	Per Bottle	3.5	0.00	5738686	143.13	5738686	143.13	Ongoing Activity Budget Revised as per recommendation of NPCC Drugs Specification: Albendazole Suspension 10 ml bottle; Each 5ml contains 200 mg Level at which the item would be used : AWC & play schools Estimated no of beneficiaries (1-5 years): 3294630 Estimated no of beneficiaries (1-2 years): 850575 (Half bottle per child 5ml) Estimated no of beneficiaries (2-5 years): 2444055 (One bottle per child) Total Requirement: 425288 (i.e. 50% of 850575) + 2444055 X 2 rounds = 5738686 per normative calculation Approved 71%

D. B. G.
15/3/2024

S.No.	Scheme/ Activity	Unit of Measure	Unit Cost (Rs)	Unit Cost (Rs. Lakhs)	FY 2024-25		FY 2025-26		State's Remarks
					Quantity/ Target	Budget (Rs. Lakhs)	Quantity/ Target	Budget (Rs. Lakhs)	
53.1.2	Albendazole Tablets for children (5-9 yrs.)	Per tab	1.5	0.00	5490568	58.69	5490568	58.69	Ongoing Activity Budget Revised as per recommendation of NPCC Drugs Specification :Albendazole 400 mg chewable tab. Level at which the item would be used :School & AWC Estimated no of beneficiaries (5-9 years) = 2745284 , For 2 rounds Total No. of tablets required = 5490568 as per normative calculation Approved 71%
53.1.3	Albendazole Tablets under WIFS (10-19 yrs.)	Per tab	1.50	0.00	18513871	197.89	18513871	197.89	Budget Shifted from RCH-5_Adolescent Health SI No. 36.2 as per recommendation of NPCC Ongoing activity- NDD: Drugs Specification :Albendazole 400 mg chewable tab. Level at which the item would be used :School & AWC Estimated no of beneficiaries (10-19 years) = 6482035 For 2 rounds total No. of tablets required +10 % buffer=18513871 as per normative calculation Details calculation at write up Annexure Approved 71%
53.1.4	Albendazole Tablets for non-pregnant & non-lactating women in Reproductive Age (20-24 years)	Per tab	1.5	0.00	2749605	29.39	2749605	29.39	Budget Shifted from RCH-7, SI No. 52 as per Recommendation of NPCC New Activity Total Estimated No. of WRA 20-24 yrs: 1964004 Drugs Specification: Albendazole 400 mg chewable tab Requirement: 1374802 nos (i.e. 70% of total WRA 1964004) X 2 rounds= 2749605 No. of tablets required Justification: According to recommendation of AMB programme, WRA are to be deworm biannually to reduce anemia. Anemia prevalence of WRA is 64.4% as per NFHS-5 report Approved 71%
53.2	Orientation on National Deworming Day	Per Batch	3000	0.03	5306	159.18	5306	159.18	Ongoing Activity Budget Revised as per recommendation of NPCC Half day block level orientation of 2643 batches of teachers+ANMs+Supervisors across 30 districts for 2 rounds of NDD @Rs 3000 per batch of 30 participants per NDD round Budget provision of Rs. 100/- participants to meet towards travel & incidental cost.
53.3	IEC/BCC								Ongoing Activity
53.3.1	State Level	Lumpsum per round	200000	2.00	2	4.00	2	4.00	Activities: Budget Revised as per recommendation of NPCC Printing in leading news dailies - quarter page @Rs.1.00 lakhs x 2 news paper for 2 rounds = Rs.4.0 lakhs
53.3.2	District/Block Level	Per Block	1000	0.01	314	6.28	314	6.28	For Block Level @ Rs. 1000/- per block x 314 x 2= Rs. 6.28 Lakhs - for mid media activities in 2 rounds

D. B. G.
15/3/2024

S.No.	Scheme/ Activity	Unit of Measure	Unit Cost (Rs)	Unit Cost (Rs. Lakhs)	FY 2024-25		FY 2025-26		State's Remarks
					Quantity/ Target	Budget (Rs. Lakhs)	Quantity/ Target	Budget (Rs. Lakhs)	
53.4	Printing of IEC materials and reporting formats etc. for National Deworming Day	Lumpsum	7200000	72.00	1	72.00	1	72.00	Ongoing Activity Background: As per the F.Y. 2022-24 Rs.100000/- per District and Rs. 100000/- per Municipal corporation approved. However, As the number of blocks per District varies the amount is irrationally placed . So budget proposed as per block available in the districts. Cost recommended by NPCC: Rs.120000/- per dist x 30 districts x 2 rounds= Rs. 72.00 Lakhs Budget proposed: 314 block X Rs.10000/- + 5 MC X Rs.92000/- X 2 rounds = Rs.72.00 lakhs
53.5	Incentive for National Deworming Day for mobilising out of school children	Per ASHA/ per round	100	0.00	99980	79.98	99980	79.98	Ongoing Activity: Provision is proposed for ASHAs (49149), they will be paid incentive @ Rs 100 per round Assignment: ASHA will mobilize all out of school (6-19 years) and non enrolled children at AWC (1-6 years) for observed dose at AWC Amount of incentive: Rs. 100/- per ASHA x 49990 ASHAs (Rural + Urban) x 2 rounds Budgeted 80% looking into expenditure trend
54	Nutritional Rehabilitation Centers (NRC)					853.22		708.62	There are 67 functional NRCs with bed occupancy rate of 83% & discharge rate of 94%
54.1	Operating expenses for NRCs								Ongoing Activity: Unit cost revised as per Gol guideline (Mother's diet cost increased from Rs.85/- to Rs.110/-) Background: 67 NRCs are functional (Out of which 65 are 10 bedded NRC & 2 are 15 bedded NRCs) Proposal: 1. Continuation of 61 10 bedded NRC + 2 new (Justification attached in write-up annexure) 2.Continuation of 2 15 bedded NRCs + 4 new (Justification attached in write-up annexure) The detailed Operational Expenses attached at NRC Recurring Cost Annexure Budgeted 78% looking into expenditure trend & 6 new NRCs functional may take at least 6 month times. Approved rate by Gol for 2024-26 For 10 Bedded NRC: Rs. 10.40 lakhs per NRC For 15 bedded NRC: Rs. 16.65 lakhs per NRC
	Operating expenses for 10 bedded NRCs	Per NRC	1020000	10.20	63	642.60	63	588.59	
	Operating expenses for 15 bedded NRCs	Per NRC	1545000	15.45	6	92.70	6	84.91	

D. B. / 15/3/2024

S.No.	Scheme/ Activity	Unit of Measure	Unit Cost (Rs)	Unit Cost (Rs. Lakhs)	FY 2024-25		FY 2025-26		State's Remarks
					Quantity/ Target	Budget (Rs. Lakhs)	Quantity/ Target	Budget (Rs. Lakhs)	
54.2	Non-recurring & Maintenance cost for NRCs								Proposal 1: As the maintenance of equipments like digital weighing machine and other anthropometric measurement tools, TV, Computer & printer and kitchen equipments are not covered under comprehensive bio-medical equipment maintenance programme, recurring cost @Rs. 100000/- is proposed per NRC, which are functional more than 5 years (No. Of NRC targeted 60) = Rs.1.00 lakhs x 60 NRCs = Rs.60.00 lakhs Proposal 2: Establishment cost of 2 NRCs @Rs.11.40 lakhs per NRC (Rs.10,00,000 for renovation (discussed and recommended in NPCC) + Rs.1,40,000 for equipment & instrument) = Rs.22.80 lakhs Budget Revised as per recommendation of NPCC No proposal for 2025-26
	Maintenance cost for old NRCs (more than 5 years)	Per NRC	100000	1.00	60	60.00			
	Establishment cost for New NRCs	Per NRC	1140000	11.40	2	22.80			
54.3	Training & Capacity Building								
54.3.1	Two days NRC management training for NRC Medical Officers at State level.	35/ batch	112000	1.12	1	1.12	1	1.12	1 batch each year due to transfer & promotion of MOs
54.3.2	Three days training for NRC Staff Nurses and ANM and NRC counselors cum Medical Social worker at State level (including refreshers)	35/ batch	180000	1.80	1	1.80	1	1.80	1 batch each year due to transfer & promotion of MPH (F) & new posting of NCs / Poor performing of NCs
54.3.3	Half yearly one day State level Review MO, NCs, DMRCH, HMs	35/ batch	87500	0.88	6	5.25	6	5.25	State Load: 231 of 67 NRCs Target 2024-26: 6 batches each year
54.4	IEC/ BCC								
54.4.1	GP level wall painting on mobilization of SAM identification and the services provided for their management	Per GP	1000	0.01		-		-	To be met out of VHSNC Unities fund
54.5	Incentive for referral of SAM cases to NRC and for follow up of discharge SAM children from NRCs	Per NRC discharged child	300	0.00	8984	26.95	8984	26.95	Ongoing Activity Proposal for 2024-26: Estimated admission at NRC in 2022-23: 12780 Total Discharge from NRC 2022-23: 11979 Of which 75% of estimated discharge from NRCs during 2022-23 to be follow-up by ASHA = 75% x 11979 = 8984 Budget: @Rs.300/- per child for referral & follow-ups will be given to ASHA = Rs. 300 x 8984 = Rs.26.95 Lakhs each year
54.5	Annual review meeting of NRC staffs (NC/MO/DMRCH/HM)	35 Per batch	72700	0.73		-			Dropped as per recommendation of NPCC Proposal for Annual review meeting of NRC staffs (NC-67/MO-67/DMRCH-30/HM-67) in each review meeting 6 batches will be held to cover all 67 NRCs in the state. Hence 6 batch of NRC review meeting will be conducted in a year. Total Batch: 6
55	Vitamin A Supplementation					67.81		67.81	



S.No.	Scheme/ Activity	Unit of Measure	Unit Cost (Rs)	Unit Cost (Rs. Lakhs)	FY 2024-25		FY 2025-26		State's Remarks
					Quantity/ Target	Budget (Rs. Lakhs)	Quantity/ Target	Budget (Rs. Lakhs)	
55.1	Procurement of Vitamin A syrup	Per Bottle (50ml)	30	0.00	142695	42.81	142695	42.81	<p>Ongoing activity with revised unit cost (Unit cost revised as per latest tender rate) Drug Specification :100000IU/ml Vitamin A pediatric oral solution, Level at which it will be used: SC & Session Site, To be utilized in Vit-A supplementation campaign & RI session. Expected children below 5 years: 3210650 Expected child 9 month to 1 year: 234822 (1 bottle consume 50 child) Expected child 1 to 9 years: 2975828 (1 bottle consume 25 child) Total Requirement: 234822/ 50 + 2975828/25 + 15% buffer= 142695 Estimated Vitamin A solution bottle required= 142695 (including 15% buffer) as per normative calculation Funds kept at State Level Budget Revised as per recommendation of NPCC</p>
55.2	Orientation activities on vitamin A supplementation and Anaemia Mukta Bharat Programme			0.00		0.00			- To be taken up in Virtual Mode
55.3	Printing for Micronutrient Supplementation Programme including IEC materials, reporting formats, guidelines / training materials etc. (For AMB and Vitamin A supplementation programmes)	Lumpsum	2500000	25.00	1	25.00	1	25.00	<p>Ongoing Activity Printing of forms & Formats and IEC material will be done as per GoI guidelines. District will be released fund based on the population norms. Budget Revised as per recommendation of NPCC</p>
56	Mother's Absolute Affection (MAA)					32.86		14.50	
56.1	ASHA incentive under MAA programme @ Rs 100 per ASHA for quarterly mother's meeting			-		-			- No additional Incentive proposed . Mothers are sensitized at VHND Sessions .
56.2	Training & Capacity Building								
56.2.1	One day State level Orientation for the Baby friendly Hospital Initiative assessors	Per Batch	72700	0.73		-			<p>Dropped As per recommendation of NPCC Proposal is for Capacity Building of Assessors on BFHI assessment, one day State level Orientation for the Baby friendly Hospital Initiative assessors is proposed. - BFHI assessors: 30; 2 RP from State & 2 National RP to be imparted orientation 1 batch in State level@Rs.120000/- Budget for -2024-25= Rs. 120000/- No proposal for 2025-26</p>
56.2.2	One day sensitisation to new ASHAs, AWWs & ANMs on breastfeeding	Per Batch	33400	0.33	40	13.36			<p>Ongoing Activity Batch Size: 40 - Level of Training: Block Level No proposal for 2025-26 Budget Revised as per recommendation of NPCC</p>

D. B. / 15/3/2024

S.No.	Scheme/ Activity	Unit of Measure	Unit Cost (Rs)	Unit Cost (Rs. Lakhs)	FY 2024-25		FY 2025-26		State's Remarks
					Quantity/ Target	Budget (Rs. Lakhs)	Quantity/ Target	Budget (Rs. Lakhs)	
56.3	Baby friendly Hospital Initiative	Per institution	10000	0.10	10	1.00	20	2.00	<p>Ongoing Activity Background: Baby-friendly Hospital Initiative serves as the standard for measuring adherence to each of the Ten Steps for Successful Breastfeeding and prohibits Marketing of Infant milk Substitutes. Promotion of optimal infant and young child feeding (IYCF) practices is an important intervention for preventing under nutrition in children and also improving child survival as well as development. Breastfeeding within an hour of birth could prevent 20 per cent of newborn Deaths and 13% of under five Deaths. Babies, who are exclusively breastfed in the first six months of age, are 11 times less likely to die from diarrhoea and 15 times less likely to die from pneumonia, which are the two leading causes of death in children under-five years of age. Progress: As 32 DHHs are covered under BFHI, it may be scaled up to SDH in 2024-25 and FRU in 2025-26 Proposed Target: 10 SDH will be awarded for BFHI in 2024-25 & 20 FRU will be awarded for BFHI in 2025-26 Budget Proposed: Award money @ Rs.10000/- per institution, which may be utilised to promote, protect and support breastfeeding. Budget for -2024-25= Rs. 100000/- Budget for -2025-26= Rs. 200000/-</p>
56.4	TA & DA for assessors for BFHI assessment	Lumpsum	544000	5.44		-		-	<p>Dropped As per recommendation of NPCC New Activity Background: Travel of Mentors for assessment (Total of 30 person @ 3 days annually for BFHI assessment)- Travel cost as per actual Assessment Cost to Accessors: Proposal is for 2024-25: Assessment cost for 30 members Budget proposed for 2024-25: Assessment Fee Per Assesor Rs.2000/- X 32 SDH= Rs.64000/- Proposal is for 2025-26: Assessment Fee Per Assesor as per Society norm Budget proposed for 2025-26: Assessment Fee Per Assesor @Rs.2000/- X 60 FRU=Rs.120000/- Accommodation Cost to Accessors: Proposal is for 2024-25: Accommodation to Assessors Budget Proposed for 2024-25: Accommodation approx Rs.7500/- X 64 (32 SDH*2 Members)= Rs.480000/- Proposal is for 2025-26: Accommodation to Assessors Budget Proposed for 2025-26: Accommodation approx 7500 X 60 FRU (60 fru*2 Members 120)= Rs.900000/-</p>
56.5	IEC/ BCC								
56.5.1	Breast Feeding Week								

D. B. / 15/3/2024

S.No.	Scheme/ Activity	Unit of Measure	Unit Cost (Rs)	Unit Cost (Rs. Lakhs)	FY 2024-25		FY 2025-26		State's Remarks
					Quantity/ Target	Budget (Rs. Lakhs)	Quantity/ Target	Budget (Rs. Lakhs)	
56.5.1.1	State Level	Lumpsum	200000	2.00	1	2.00	1	2.00	Background: World Breastfeeding Week (WBW) is an annual event which is held every year from 1st to 7th August with the goal to promote, protect and support breastfeeding and fostering growth and development of children. To observe the week at State level various activities like felicitation of best performing Districts on IYCF practices, Awarding 10 best performing BFHI institutions, conducting healthy baby show and other activities as per GOI guidance note Rs. 200000/- proposed
56.5.1.2	District Level	Per District	15000	0.15	30	4.50	30	4.50	
56.5.1.3	Mass Media Activities on MMA	Lumpsum		-	1	12.00	1	6.00	New Activity Proposal for 2024-25 as discussed in- Orientation on HMIS indicators on Nutrition from 14th & 15th Sept 2023 at New Delhi 1. Poster at AWCs on MAA Programme: 2. Fabric banner at SCs: Budget Revised as per recommendation of NPCC
57	Lactation Management Centers					85.47		90.47	
57.1	Comprehensive Lactation Management Centers (CLMCs)	Per CLMC							Background: CLMC functional at SCB MCH Cuttack & Capital Hospital Proposal is for recurring cost of CLMC at CHB BBSR & SCB MCH Cuttack Non Recurring Cost: Not proposed Recurring Cost: 1. HR for CLMC Proposed at SD HR (HSS) 2. Other Supplies - proposed below
57.1.1	Non Recurring Cost	Per CLMC	5075000	50.75		-		-	Not proposed. As the Non-recurring cost is already been approved in 2022-24.
57.1.2	Recurring Cost	Lumpsum	532000	5.32	1	5.32	1	5.32	Recurring cost : @Rs.2.49 lakhs per unit as per GoI norm. However, proposed as per actual requirement submitted by Capital Hospital 1.Capital Hospital - Rs.2.83 lakhs 2.SCB MCH - Rs.2.49 lakhs as per GoI norms Budget Revised as per recommendation of NPCC

D. B. G.
15/8/2024

S.No.	Scheme/ Activity	Unit of Measure	Unit Cost (Rs)	Unit Cost (Rs. Lakhs)	FY 2024-25		FY 2025-26		State's Remarks
					Quantity/ Target	Budget (Rs. Lakhs)	Quantity/ Target	Budget (Rs. Lakhs)	
57.2	Lactation Management Unit (LMUs)	Each unit							Ongoing Activity Background: To promote breast feeding practices, for donor human milk collection, storage, processing and dispensing for babies admitted in health facilities and provide lactation support to all mothers at delivery points lactation management centers are proposed at the DHHs with 100 bedded MCH wing at district level. Progress: 1 out of 19 approved LMUs is functional & rest will be made functional by March'24. Proposal: Establishment of LMU at 12 new districts where LMU are not available. Proposed for 2024-25: 6 LMU proposed for 6 DHHs in the year i.e. Angul, Bolangir, Kandhamal, Kendrapada, Sonepur & SVPPGIP Cuttack. Budget Proposed for 2024-25: Non Recurring Cost: 6new proposed for @Rs.9.6 Lakhs per LMU Recurring Cost: 19 Existing LMU approved during 2022-24 Proposed for 2025-26: 6 LMU proposed for 6 DHHs in the year i.e. Bhadrak, Jagatsinghpur, Boudh, Deogarh, Sambalpur, RGH Rourkela Budget Proposed for 2025-26: Non Recurring Cost: 6new proposed for @Rs.9.6 Lakhs per LMU Recurring Cost: 25 (19 existing + 6 New proposed in 2024-25)
57.2.1	Non Recurring Cost	Per LMU	960000	9.60	6	57.60	6	57.60	
57.2.2	Recurring Cost	Per LMU	105000	1.05	19	19.95	25	26.25	
57.3	Two days State level Training to Staff Nurse and Mos	Per batch/30	130000	1.30	2	2.60	1	1.30	Proposal: Two days State level Training to Staff Nurse & MOs of LMUs Participant: @2 nos of MO I/C of 18 new LMU & proposed 12 LMU Total Participants: 60 participants Batch Size: 30 Total batches: 2 for FY 2024-25 & 1 Batch for 2025-26 Unit cost per Batch: Rs.130000/-
58	Intensified Diarrhoea Control Fortnight					41.12		41.12	
58.1	Procurement of Drugs (ORS & Zinc)								State supply. Hence no additional budget proposed
58.2	ASHA Incentive for prophylactic distribution of ORS to family with under-five children.	Per ORS Packet	1	0.00	3481602	34.82	3481602	34.82	Ongoing Activity Rs.1/- per ORS packet prepositioned in the family of under five children during diarrhoea. Proposed for expected U5 population-3481602
58.3	Printing of IEC Materials and monitoring formats	Per unit	18000	0.18	35	6.30	35	6.30	In 30 districts and 5 municipal corporations @ Rs.18,000/- per district and MC Proposed as per last year approval
59	Eat Right Campaign								EAT Right tool kit & training already given as per GoI norm in previous years. Refresher training of CHOs will be done in integrated manner. Hence no additional budget proposed.
60	Other Nutrition Components					-		-	



S.No.	Scheme/ Activity	Unit of Measure	Unit Cost (Rs)	Unit Cost (Rs. Lakhs)	FY 2024-25		FY 2025-26		State's Remarks
					Quantity/ Target	Budget (Rs. Lakhs)	Quantity/ Target	Budget (Rs. Lakhs)	
52.1.5	Multivitamin for Pregnant women	Per tab	0.5	0.00		-			<p>Budget Shifted from SI No. 52 (Anaemia Mukh Bharat) as per NPCC recommendation)</p> <p>Background: As per WHO, Micronutrient supplementation is a recommended part of routine antenatal care to overcome complications associated with micronutrient deficiencies during pregnancy, and to support maternal health and fetal development. Hence it is proposed to supplement Multi-Vitamin an Multi-mineral tablets for 3 months (during 2nd trimester- 90 Days) to pregnant women with normal Hb level and for 6 Months (during 2nd and 3rd trimester- 180 Days) to pregnant woman with anaemia.</p> <p>Total estimated pregnant Woman:-834770</p> <ul style="list-style-type: none"> • 90 tabs for non-anaemic PW i.e. 50% of 834770=417385*90=37564650 Tablets • 180 tabs for anaemic cases i.e. 50% of 834770=417385*180=75129300 Tablets <p>Total Requirement of tablets: 112693950 Unit cost per multivitamin tablets:-Rs.0.50</p> <p>Budget Proposed for 2024-25: 112693950*0.50= Rs. 56346975/- Budget Proposed for 2025-26: 112693950*0.50= Rs. 56346975/- Met out of State budget</p>
61	State specific Initiatives and Innovations					0.60		0.60	
61.1	Drugs for CMAM programme	Per bottle	12	0.00		-			<p>New Activity</p> <p>Background: To manage SAM without medical complication in community, W & CD Dept. Started CMAM programme in our State. Administration of antibiotic syrup and multivitamin syrup is necessary for management of these children. As other drugs like antibiotic, zinc and folic acid are included in EDL, hence, procurement of Multivitamin is proposed for 81950 SAM children (annual case load shared by W&CD Dept.). The SAM child without complication are supplemented with multivitamin for 16 weeks i.e.112days. One 60ml. Bottle of multivitamin supplemented for 12 days/per child so, 9 bottles are required for one child.</p> <p>Proposal for 2024-26:</p> <p>Total estimated SAM children without complication – 81950 No. Of bottle required (including 10% buffer)= 81950 * 9 + 10% buffer = 811305 Cost of one bottle =Rs.12/-</p> <p>Budget for -2024-25= 811305*12=Rs.9735660/- Budget for -2025-26= 811305*12=Rs.9735660/- To be met out of State budget</p>

D. B. / 15/8/2024

S.No.	Scheme/ Activity	Unit of Measure	Unit Cost (Rs)	Unit Cost (Rs. Lakhs)	FY 2024-25		FY 2025-26		State's Remarks
					Quantity/ Target	Budget (Rs. Lakhs)	Quantity/ Target	Budget (Rs. Lakhs)	
61.2	COE Nutrition	Per Month	5000	0.05	12	0.60	12	0.60	<p>New Activity</p> <p>Background: CoE Nutrition at Capital Hospital Bhubaneswar</p> <p>The Centre of Excellence-Nutrition is established since 10th January 2018 at Shishubhawan, Capital Hospital, Bhubaneswar to serve as a one-stop resource center for child health and nutrition interventions in the state. This is supported by UNICEF. The CoE serves as a one-stop centre for supporting planning, monitoring and knowledge management for all child health and nutrition programmes in the state, including F-SAM, CMAM, RBSK and micronutrient supplementation programmes.</p> <p>Proposal for 2024-26:</p> <p>1.Operational cost for COE Nutrition: @Rs.5000/- Per month for 12 months proposed</p> <p>2.Mentoring & Handholding support for SAM management and Anemia Control Programme: Supported by UNICEF</p> <p>3.Assessment of Anemia Control Programme on cluster/Districts: Supported by UNICEF</p>
GRAND TOTAL						2,999.89		2,811.95	

D. B. G.
15/8/2024

RCH-7 Nutrition 2024-26

Sl. No.	Name of the District	Budget Approved		Total
		2024-25	2025-26	
1	Angul	43.46	30.15	73.60
2	Balasore	51.25	44.91	96.16
3	Baragarh	40.14	35.02	75.16
4	Bhadrak	22.16	28.86	51.02
5	Bolangir	62.94	46.72	109.67
6	Boudh	16.47	23.52	39.99
7	Cuttack	30.64	26.68	57.32
8	Deogarh	15.96	23.01	38.98
9	Dhenkanal	34.80	30.04	64.84
10	Gajapati	39.36	34.15	73.51
11	Ganjam	64.08	55.37	119.45
12	Jagatsinghpur	22.03	28.73	50.76
13	Jajpur	38.44	33.67	72.11
14	Jharsuguda	19.17	16.62	35.78
15	Kalahandi	53.25	45.58	98.83
16	Kandhamal	63.68	48.72	112.40
17	Kendrapara	44.00	31.69	75.68
18	Keonjhar	65.48	55.95	121.43
19	Khurda	25.39	22.49	47.88
20	Koraput	70.07	52.56	122.63
21	Malkanagiri	44.48	38.86	83.34
22	Mayurbhanj	79.13	68.20	147.34
23	Nawarangpur	43.76	38.55	82.31
24	Nayagarh	34.39	29.63	64.03
25	Nuapada	30.70	27.30	58.00
26	Puri	38.94	33.82	72.75
27	Rayagada	44.51	38.95	83.46
28	Sambalpur	22.73	29.42	52.15
29	Sonepur	67.17	41.51	108.68
30	Sundargarh	46.72	40.19	86.91
31	Capital Hospital, BBSR	14.92	13.06	27.97
32	RGH, Rourkella	10.60	19.34	29.93
33	SCB MCH, Cuttack	2.49	2.49	4.98
34	MKCG, MCH Berhampur	1.05	1.05	2.10
35	VIMSAR, MCH Burla	12.57	10.71	23.28
36	SVPPGIP, Cuttack	21.15	10.74	31.88
37	Bhubaneswar CHS	2.02	2.02	4.04
38	Cuttack CHS	2.02	2.02	4.04
39	Sambalpur CHS	2.02	2.02	4.04
40	Berhampur CHS	2.02	2.02	4.04
41	Rourkella CHS	2.02	2.02	4.04
42	FM MCH, Balasore	0.00	0.00	0.00
43	BB MCH, Bolangir	0.00	0.00	0.00
44	SLN MCH, Koraput	11.77	9.91	21.68
45	State	1639.96	1633.66	3273.63
Total		2999.89	2811.95	5811.84



NHM PIP

2024-26

Programme Implementation Plan

RCH-8
NIDDCP

RCH-8_NIDDCP_Odisha

S.No.	Scheme/ Activity	Approval in 2024-26							
		Unit of Measure	Unit Cost (Rs)	Unit Cost (Rs. Lakhs)	FY 2024-25		FY 2025-26		State's Remarks
					Quantity/ Target	Budget (Rs. Lakhs)	Quantity/ Target	Budget (Rs. Lakhs)	
	Total NIDDCP					61.67		60.67	
62	Implementation of NIDDCP					61.67		60.67	
62.1	ASHA Incentive	Per ASHA	150	0.00	32449	48.67	32449	48.67	Targeted 30 districts Total ASHAs in 18 targeted districts - 32449 (total ASHA in the State 49990) Each ASHA will be assigned to conduct test of 25 samples in 1 month . Total 25 x 12 = 300 samples in a year. Norms for ASHA Incentive: Rs.0.50/- for one sample test X 300 sample test in 12 months=Rs. 150/- The result of salt sample test will be shared with ADMO PH, if any negative result is found then ADMO PH will instruct the FSO to facilitate to draw the sample from the source & send the sample to SPHL for further testing. Budget Revised as per Recommendation of NPCC
62.2	Supply of Salt Testing Kit	Lumpsum	30	0.00	49990	0.00	32449.00	0.00	To be met out of 15th FC fund
62.3	Management of IDD Monitoring Laboratory - Non Recurring		100000	1.00	1	1.00			Replacement of equipments that can not be repaired. Buying additional equipment like Oven and refrigerator for preserving urine samples in vials. Budget proposed under OOC as recommended in NPCC
62.4	Management of IDD Monitoring Laboratory - Recurring	Per IDD Lab	2,00,000	2.00	1	2.00	1	2.00	Ongoing Activity Recurring cost for State IDD laboratory which has been integrated with State Public Health Lab (SPHL) Budget proposed under OOC as recommended in NPCC
62.5	IDD Surveys/Re-surveys	Per District	50,000	0.50	6	3.00	6	3.00	Proposal 2024-25: Implementing Agency: District Public Health Officers Proposed districts: Bolangir, Kalahandi, Nayagarh, Gajapati, Boudh, Sonepur Proposal 2025-26: Implementing Agency: District Public Health Officers Proposed districts: Mayurbhanj, Balasore, Bhadrak, Jajpur, Keonjhar, Sundergarh
62.6	One Day training of ASHA on STK based testing and counselling of beneficiaries	Per Asha	300	0.003	49990	-		-	To be taken up during the Sector Meeting of ASHA.
62.7	IEC/BCC activities under NIDDCP								
62.7.1	State Level Observation of IDD day	Lumpsum	100000	1.00	1	1.00	1	1.00	
62.7.2	District Level Observation of IDD day	Per District	20000	0.20	30	6.00	30	6.00	
62.7.3	Any other IEC/BCC activities (please specify)			0.00					
	Total NIDDCP					61.67		60.67	



RCH-8 NIDDCP 2024-26

Sl. No.	Name of the District	Budget Approved		Total
		2024-25	2025-26	
1	Angul	2.02	2.02	4.05
2	Balasore	0.20	0.70	0.90
3	Baragarh	2.50	2.50	4.99
4	Bhadrak	0.20	0.70	0.90
5	Bolangir	0.70	0.20	0.90
6	Boudh	0.70	0.20	0.90
7	Cuttack	3.57	3.57	7.15
8	Deogarh	0.20	0.20	0.40
9	Dhenkanal	1.96	1.96	3.91
10	Gajapati	2.72	2.22	4.94
11	Ganjam	5.12	5.12	10.24
12	Jagatsinghpur	0.20	0.20	0.40
13	Jajpur	0.20	0.70	0.90
14	Jharsuguda	0.20	0.20	0.40
15	Kalahandi	0.70	0.20	0.90
16	Kandhamal	2.58	2.58	5.15
17	Kendrapara	0.20	0.20	0.40
18	Keonjhar	3.44	3.94	7.39
19	Khurda	2.47	2.47	4.93
20	Koraput	4.18	4.18	8.36
21	Malkanagiri	0.20	0.20	0.40
22	Mayurbhanj	5.20	5.70	10.91
23	Nawarangpur	3.25	3.25	6.49
24	Nayagarh	0.70	0.20	0.90
25	Nuapada	1.94	1.94	3.87
26	Puri	2.73	2.73	5.46
27	Rayagada	2.98	2.98	5.95
28	Sambalpur	1.80	1.80	3.60
29	Sonepur	0.70	0.20	0.90
30	Sundargarh	4.13	4.63	8.75
31	Capital Hospital, BBSR	0.00	0.00	0.00
32	RGH, Rourkella	0.00	0.00	0.00
33	SCB MCH, Cuttack	0.00	0.00	0.00
34	MKCG, MCH Berhampur	0.00	0.00	0.00
35	VIMSAR, MCH Burla	0.00	0.00	0.00
36	SVPPGIP, Cuttack	0.00	0.00	0.00
37	Bhubaneswar CHS	0.00	0.00	0.00
38	Cuttack CHS	0.00	0.00	0.00
39	Sambalpur CHS	0.00	0.00	0.00
40	Berhampur CHS	0.00	0.00	0.00
41	Rourkella CHS	0.00	0.00	0.00
42	State	4.00	3.00	7.00
Total		61.67	60.67	122.35



NHM PIP

2024-26

Programme Implementation Plan

NDCP-1
IDSP

NDCP-1_IDSP

Sl. No.	Scheme/ Activity	Approval in 2024-26							
		Unit of Measure	Unit Cost (Rs)	Unit Cost (Rs. Lakhs)	FY 2024-25		FY 2025-26		State's Remarks
					Quantity/ Target	Budget (Rs. Lakhs)	Quantity/ Target	Budget (Rs. Lakhs)	
	Total IDSP					189.70		194.08	
63	Implementation of IDSP					189.70		194.08	
63.1	Trainings & Capacity Building					50.00		54.38	
63.1.1	Medical Officers of peripheral health facilities	Per participant	2852.53	0.03	872	24.87	1858	53.00	Ongoing Activity Proposal: One-day refresher Training of Medical Officers at district level on IDSP-IHIP Justification: MOs are need to be oriented on each year on IDSP-IHIP implementation as surveillance is required for emerging & re-emerging diseases coming under different disease control programmes like zoonotic, water & vector borne diseases. Batch size: 35, period - 1 day, district level training. Total Mos: 1858 MOs from 1412 PHC & UPHCs, 382 CHC & UCHCs, 32 SDH, 32 DHH (one from each facility) For FY 2024-25: 872 Participants For FY 2025-26: 1858 Participants Approved Unit cost approved as per societal norms.
63.1.2	Medical Officers of Medical Colleges	Per Batch	25000	0.25	11	2.75		0.00	Ongoing Activity Background IDSP paper-based weekly reporting is now migrated into real-time data entry in the IDSP-IHIP portal. The goal is to generate and take timely responses to unusual events. Current Status All DHHs, SDHs, CHCs, PHCs, & and SCs are mapped and reported in the IDSP-IHIP portal. However, mapping and data entry from the medical college is yet to be initiated, for which capturing real numbers of events is not possible. Proposal As the faculties of Medicine, Paediatric, Casualty MO, etc. are not being oriented in IDSP-IHIP reporting / other health programmes, so 1 batch of training at their respective MCH by Deptt. of Community Medicine is highly essential. Batch Size - 30, period - 1 day, MCH level training. Proposal for all 11 Govt. MCHs.
63.1.3	Hospital Pharmacists/Nurses Training	Per Batch							One day of training of pharmacists and Nurses is previously completed and the target is achieved. Moreover, MRA is now entering the data in the IDSP-IHIP portal. Hence no budget Proposed.
63.1.4	Lab. Technician	Per batch							Integrated with other program like NVHCP. Hence no budget proposed
63.1.5	Refresher Training of Microbiologist								Integrated with NVHCP Program. Hence no budget proposed.
63.1.6	Review cum training of Epidemiologist	Per Batch	69200	0.69	1	0.69	1	0.69	Ongoing activity Justification: One day review cum refresher training of Epidemiologist at State level is required to monitor & sensitize of different national programmes. Batch size: 30, period - 1 day, state level training.

D. B. G.
15/8/2024

Sl. No.	Scheme/ Activity	Approval in 2024-26							
		Unit of Measure	Unit Cost (Rs)	Unit Cost (Rs. Lakhs)	FY 2024-25		FY 2025-26		State's Remarks
					Quantity/ Target	Budget (Rs. Lakhs)	Quantity/ Target	Budget (Rs. Lakhs)	
63.1.7	Data Managers	Per batch	69200	0.69	1	0.69	1	0.69	Ongoing activity One day State Level Refresher Training of Data Managers on IDSP-IHIP Batch Size - 30, period - 1 day, State level training
63.1.8	One day Sensitization cum Orientation training for Data entry and analysis of Block Health Team (including Block Programme Manager)	Per Batch	32800	0.33	64	20.99		0.00	Ongoing Activity Background IDSP-IHIP real-time data analysis can direct the institution in identifying unusual events and taking prompt action. Block health team can respond to Outbreak timely. Current Status District-level training of block health team is initiated, but not completed in all the proposed districts. Training needs to be saturated among all block health team. Proposal Training will be conducted for IDSP-IHIP of BPM/ BDM/MRA, Pharmacist, PHEO, HQ MPHS 64 batches (Batch Size 35) of training is required to saturate one time training across the State. Unit cost approved as per societal norms.
63.1.9	ASHA & MPWs, AWW & Community volunteers								Integrated in ASHA Module Training. Hence no budget was proposed.
63.1.10	One day sensitization for PRIs			-					Integrated with VHSNC meeting. No additional cost proposed. Not proposed in PIP 2021-22.
63.2	Operational cost of DPHL/IPHL					12.50		12.50	
63.2.1	Non-recurring costs on account of equipment for District Public Health Labs requiring strengthening.			0.00		0.00		0.00	Already been supported from IDSP & PMABHIM.
63.2.2	Recurring Cost of Functional DPHL/IPHL (Recurring costs on account of Consumables, kits, communication, misc. expenses etc. at each district public health lab)	Per DPHL	4,00,000	4.00	2	8.00	2	8.00	Ongoing Activity Background: Total DPHL sanctioned under IDSP - 32. IPHL approved under PM-ABHIM - 30. Proposal: 2 DPHL which has established & made functional at Capital Hospital & RGH Rourkela.
63.2.3	Reference laboratory at MCHs	Per Unit	1,50,000	1.50	3	4.50	3	4.50	Ongoing Activity Background: MoU has been signed with 3 govt. MCHs i.e. SCB MCH, MKCG MCH & VSS MCH for functionalisation as State Reference laboratory for outbreak response. Head of Expenses: Expenditure made on account of consumables, operating expenses, office expenses, broadband cost, transport of samples, mobility, miscellaneous etc
63.3	Planning and M&E					127.20		127.20	
63.3.1	Review Meetings	Per meeting	70000	0.70	2	1.40	2	1.40	Ongoing Activity Background: Participants - DPHOs & ADPHOs DC and one among Microbiologist/ Epidemiologist/ Data Manager as per need. Frequency of meeting - Quarterly No of participants in each meeting - 90 Level of meeting - State

Handwritten signature and date:
15/3/2024

Sl. No.	Scheme/ Activity	Approval in 2024-26							
		Unit of Measure	Unit Cost (Rs)	Unit Cost (Rs. Lakhs)	FY 2024-25		FY 2025-26		State's Remarks
					Quantity/ Target	Budget (Rs. Lakhs)	Quantity/ Target	Budget (Rs. Lakhs)	
63.3.2	Mobility Cost at State level	Per annum	300000	3.00	1	3.00	1	3.00	Ongoing Activity Head of Expenses - Travel Cost, POL, etc. during outbreak investigations and field visits for monitoring programme activities.
63.3.3	Mobility Cost at District level	Per Block/ Per Annum	22930	0.23	314	72.00	314	72.00	Ongoing Activity Head of expenses - The District RRT will move for Disease Surveillance, Onsite Training of CHOs, Hands on Portal Entry, Monitoring & Supervision of CHC/PHC/SC and Outbreak preparedness and response Fund at district level 10 days on a month on day to day hire basis.
63.3.4	Officer expenses Cost at State level	Per SSU	260000	2.60	1	2.60	1	2.60	Ongoing Activity Head of expenses - telephone, fax, Broadband Expenses & Other Miscellaneous Expenditures
63.3.5	Officer expenses at District level	Per DSU	150000	1.50	30	45.00	30	45.00	
63.3.6	Minor repairs and AMC of IT/office equipment supplied under IDSP	Per DSU	10000	0.10	32	3.20	32	3.20	Ongoing Activity
	Total IDSP					189.70		194.08	

D. B. G.
15/8/2024

NDCP-1_IDSP 2024-26

Sl. No.	Name of the District	Budget Approved		Total
		2024-25	2025-26	
1	Angul	4.72	4.75	9.46
2	Balasore	6.26	7.03	13.30
3	Baragarh	5.89	6.26	12.15
4	Bhadrak	4.39	5.00	9.39
5	Bolangir	6.68	6.69	13.37
6	Boudh	2.84	2.80	5.65
7	Cuttack	6.94	7.23	14.17
8	Deogarh	2.79	2.66	5.45
9	Dhenkanal	4.78	4.89	9.66
10	Gajapati	3.96	4.09	8.05
11	Ganjam	9.64	10.24	19.88
12	Jagatsinghpur	4.75	4.83	9.58
13	Jajpur	5.60	6.15	11.75
14	Jharsuguda	3.45	3.52	6.96
15	Kalahandi	6.45	6.49	12.94
16	Kandhamal	5.78	5.98	11.76
17	Kendrapara	5.09	5.32	10.41
18	Keonjhar	6.76	7.15	13.91
19	Khurda	5.43	5.78	11.21
20	Koraput	6.71	6.78	13.49
21	Malkanagiri	4.02	4.26	8.28
22	Mayurbhanj	10.88	10.96	21.84
23	Nawarangpur	5.26	5.43	10.70
24	Nayagarh	4.80	4.95	9.75
25	Nuapada	3.39	3.43	6.82
26	Puri	5.72	6.15	11.87
27	Rayagada	5.49	5.66	11.15
28	Sambalpur	4.89	4.89	9.78
29	Sonepur	3.67	3.75	7.42
30	Sundargarh	7.59	7.89	15.49
31	Capital Hospital, BBSR	4.10	4.13	8.23
32	RGH, Rourkella	4.10	4.13	8.23
33	SCB MCH, Cuttack	1.75	1.50	3.25
34	MKCG, MCH Berhampur	1.75	1.50	3.25
35	VIMSAR, MCH Burla	1.75	1.50	3.25
36	SVPPGIP, Cuttack	0.00	0.00	0.00
37	Bhubaneswar CHS	0.34	0.74	1.08
38	Cuttack CHS	0.20	0.43	0.63
39	Sambalpur CHS	0.11	0.23	0.34
40	Berhampur CHS	0.11	0.23	0.34
41	Rourkella CHS	0.14	0.31	0.46
42	FM MCH, Balasore	0.25	0.00	0.25
43	BB MCH, Bolangir	0.25	0.00	0.25
44	SLN MCH, Koraput	0.25	0.00	0.25
45	PRM MCH, Mayurbhanj	0.25	0.00	0.25
46	MCH, Sundergarh	0.25	0.00	0.25
47	MCH, Keonjhar	0.25	0.00	0.25
48	MCH, Kalahandi	0.25	0.00	0.25
49	MCH, Kandhamal	0.25	0.00	0.25
50	State	8.71	8.38	17.10
Total		189.70	194.08	383.78

20/11/24



NHM PIP

2024-26

Programme Implementation Plan

NDCP-2
NVBDCP

NDCP-2_NVBDP_Odisha

S.No.	Scheme/ Activity	Approval in 2024-26							
		Unit of Measure	Unit Cost (Rs)	Unit Cost (Rs. Lakhs)	FY 2024-25		FY 2025-26		State's Remarks
					Quantity/ Target	Budget (Rs. Lakhs)	Quantity/ Target	Budget (Rs. Lakhs)	
	Total NVBDCP					6911.11		3990.09	
64	Malaria					4077.65		1532.12	Malaria programme in the state supported by Govt. of India through Domestic Budgetary Support(DBS) & GFATM. 19 high malaria burden districts are under additional GFATM support. However all 30 districts supported by DBS.
64.1.1	Special anti-malarial interventions for high risk groups, for tribal population, for hard to reach areas to control and prevent resurgence of Malaria cases	Per Camp	7000	0.07	100	7.00	100	7.00	Ongoing Activity: Background & Current Status: Dhenkanal, Jajpur, Cuttack are the districts where some pockets having hard to reach area, tribal population, there is need of proactive surveillance as there is lack of access to EDCT services due to absence of FTDs in certain hamlets. So there is a need of conducting pro active surveillance in these pockets to support the malaria elimination drive of the State. Proposal: 2 rounds of pro-active surveillance, supported by IEC-BCC and community mobilization drive in camp approach i.e one prior to transmission season and another in Sept/October Budget Proposed for 3 Districts namely Dhenkanal (20 Camps/Round), Jajpur (20 Camps/Round), Cuttack (10 Camps/Round) Budget Proposed for FY 2024-26 Rs.7000/Camp * 100 Camps = Rs. 7 Lakhs each year
64.1.2	ASHA Incentive for fever testing	Per Test	15	0.00015	6283355	942.50	6911691	1036.75	Ongoing Activity: Background: To Strengthen EDCT at village level, ASHAs are trained on EDCT & Functioning as FTD Current Status: 49990 ASHAs are functioning as FTD in all 30 Districts. Surveillance Contribution of ASHA is 70%. In 2022-23 total 8160202 no. of tests were done. Expected total test to be done in 2024-25: 89,76,222 (with expected 10% increase). Expected total test to be done by ASHA in 2024-25: 6283355. Budget Proposed for FY 2024-25: Rs. 15/Test x 6283355 tests= Rs. 942.50 Lakhs Expected total test to be done by ASHA in 2025-26: 6911691. Budget Proposed for FY 2025-26: Rs. 15/Test x 6911691 tests= Rs. 1036.75 Lakhs



NDCP-2 NVBDCP 2024-26

S.No.	Scheme/ Activity	Approval in 2024-26							State's Remarks
		Unit of Measure	Unit Cost (Rs)	Unit Cost (Rs. Lakhs)	FY 2024-25		FY 2025-26		
					Quantity/ Target	Budget (Rs. Lakhs)	Quantity/ Target	Budget (Rs. Lakhs)	
64.1.3	ASHA Incentive for treatment	Per Case	200	0.002	27000	54.00	24300	48.60	Ongoing Activity: Background: Complete treatment of each positive case is required to prevent transmission. Current Status: State has recorded 23770 malaria positive cases in 2022. State is expected to record 30,000 cases in 2023-24 State is expected to record 27,000 cases in 2024-25 (with 10% reduction in cases) Budget Proposed for FY 2024-25: Rs. 200 per case x 27000 cases= Rs.54.00 Lakhs State is expected to record 24,300 cases in 2025-26 (with 10% reduction in cases) Budget Proposed for FY 2025-26: Rs. 200 per case x 24300 cases= Rs.48.60 Lakhs
64.1.4	Operational cost for Spray Wages			0		0.00		0.00	Background: Indoor Residual Spray(IRS) is one of the effective vector control measure conducted in high malaria burden villages/subcenters. Two rounds of IRS conducted in selected high malaria burden districts. Current Status: As per policy decision of GoI, Letter no: 9-7/2020-21/NVBDCP/P&S/DDT/Mandate Group Meeting dated: 7th July 2023, DDT 50% to be phased out by 2024 and has encouraged to consider other available insecticides for IRS. So, Procurement of Synthetic Pyrethroid (Alpha-Cypermethrin) 5% WP & Stirrup pump is proposed under New Activity. Proposal: The operational cost of spray ages is to be met out of State Non Plan
64.1.5	Operational cost for Spray Wages			0		0.00		0.00	
64.1.6	Operational cost for Impregnation of Bed nets- for NE states			0		0.00		0.00	Not proposed as all API>1 area are being saturated with LLIN.
64.1.7	Biological and Environmental Management through VHSC			0		0.00		0.00	To be met out of existing VHSNC (GKS) fund

D. B. G.
15/8/2024

S.No.	Scheme/ Activity	Approval in 2024-26							
		Unit of Measure	Unit Cost (Rs)	Unit Cost (Rs. Lakhs)	FY 2024-25		FY 2025-26		State's Remarks
					Quantity/ Target	Budget (Rs. Lakhs)	Quantity/ Target	Budget (Rs. Lakhs)	
64.1.8	Larvivorous Fish support	Per Unit	25000	0.25	47	11.75	47	11.75	Ongoing Activity: Background: Biological control of mosquitoes through larvivorous fish is an important intervention for prevention & control of VBDs like Filariasis & Malaria. As per the status there are 37 hatcheries in the state at different DHQs. For maintenance of fish species in the said hatcheries the following budget is proposed. Current Status: 37 existing Hatcheries Budget Proposed for FY 2024-25: Proposal 1: Budget Proposed to meet the recurring cost of the existing hatcheries : @Rs. 25000/hatchery x 37 hatcheries = Rs.9.25 lakhs Proposal 2: Budget Proposed to meet the recurring cost of 10 new hatcheries in 5 municipal corporation (Bhubaneswar-4, Rourkella-2, Berhampur-2, Cuttack-1, Sambalpur-1) : @Rs. 25000/hatchery x 10 hatcheries = Rs.2.25 Lakhs Total budget = Rs. 9.25 lakhs + Rs.2.25 Lakhs= Rs. 11.75 Lakhs Construction of 10 new hatcheries in 5 municipal corporation is proposed under activity head construction & maintenance of hatcheries. Budget Proposed for FY 2025-26: Budget Proposed to meet the recurring cost of the 37 existing hatcheries + 10 hatcheries in 5 municipal corporation : @Rs. 25000/hatchery x 47 hatcheries = Rs. 11.75 Lakhs
64.1.9	Community Health Volunteers (CHVs) for inaccessible villages			0		0.00		0.00	The Activity is proposed under PPP / NGO and Intersectoral Convergence head
64.1.10	Construction and maintenance of Hatcheries								Ongoing Activity: Background: Biological control of mosquitoes through larvivorous fish is an important intervention for prevention & control of VBDs like Filariasis & Malaria. As per the status there are 37 hatcheries in the state at different DHQs. For maintenance of hatcheries the following budget is proposed: Current Status: 37 existing Hatcheries Budget Proposed for FY 2024-25: Proposal 1: Budget is proposed for Maintenance of hatcheries in districts @Rs. 10000/Hatchery for 37 Hatcheries = Rs. 3.70 lakhs Proposal 2: Budget Proposed for construction of 10 hatcheries in 5 municipal corporation area (Bhubaneswar-4, Rourkella-2, Berhampur-2, Cuttack-1, Sambalpur-1): @Rs. 50,000/hatchery x 10 hatcheries = Rs. 5.00 Lakhs Total Budget Proposed: Rs.3.70 Lakhs + Rs. 5.00 Lakhs= Rs.8.70 Lakhs
64.1.10.1	Maintenance of hatcheries	Per Hatchery	10000	0.10	37	3.70	47	4.70	

D. B. G.
15/8/2024

S.No.	Scheme/ Activity	Approval in 2024-26							
		Unit of Measure	Unit Cost (Rs)	Unit Cost (Rs. Lakhs)	FY 2024-25		FY 2025-26		State's Remarks
					Quantity/ Target	Budget (Rs. Lakhs)	Quantity/ Target	Budget (Rs. Lakhs)	
64.1.10.2	Construction of hatcheries	Per Hatchery	50000	0.50	10	5.00	0	0.00	Budget Proposed for FY 2025-26 Budget is proposed for Maintenance of 47 hatcheries (37 in districts + 10 hatcheries in 5 municipal corporation area) @Rs. 10000/Hatchery x 47 Hatcheries= Rs. 4.70 Lakhs Detail proposal is placed at NVBDCP write-up Annexure-1 "Urban Hatchery"
64.1.11	Health Products- Equipment (HPE) - GFATM			0		0.00		0.00	Requirement is saturated out of HSS fund. Hence the budget is not proposed.
64.1.12	Non-Health Equipment (NHP) - GFATM	Per Bike	3000	0.03	150	4.50	150	4.50	Ongoing Activity: Background: GFATM Support- (As per directive of NVBDCP, GoI, 19 Districts(API>2 as per 2017 EPI Data) will be supported from EAC funding under GFATM. These 19 districts have placement of 150 VBDS/MTS Current Status: 150 Existing Motor Bikes Budget Proposed for FY 2024-25: i. Budget for Maintenance cost for MTS/VBDS Motorbikes @ Rs. 3000/-each (yearly) for 150 MTS Rs. 3,000 * 150 bikes = Rs. 4.50 lakhs ii. For the rest 30 MTS/VBDS, the budget for Motorbike maintenance cost is proposed under Maintenance cost of Vehicles (Non GFATM)
64.1.13	Non-Health Equipment (NHP) - Annual Maintenance of Vehicles supplied under GFATM for State & Districts - GFATM	Per Unit	60000	0.6	19	11.40	19	11.40	New Activity: Budget Proposed: Annual Maintenance of Vehicles supplied under GFATM for State & Districts @ Rs. 60000/District annually for 19 District Rs. 60000/Unit * 19 Units = Rs. 11.40 Lakhs per year
64.1.14	Non-Health Equipment (NHP) - Annual Maintenance of Vehicles supplied under GFATM for entomological Zones - GFATM	Per Unit	60000	0.6	2	1.20	2	1.20	New Activity: Budget Proposed: Annual Maintenance of Vehicles supplied under GFATM for entomological Zones for entomological zones @ Rs. 60000/Unit annually for 2 Zones Rs. 60000/Unit * 2 Units = Rs. 1.20 Lakhs per year
64.1.15	Entomological Unit : Lab Consumables & contingencies	Lumpsum	540000	5.4	1	5.40	1	5.40	Ongoing Activity: Background: Entomological surveillance required for planning the Integrated Vector Management(IVM). Current Status: 8 Zonal entomological units & state MVCR cell Budget Proposed for FY 2024-26: 1. Lab. Reagent/other minor Equipments/Consumable For existing 8 zonal units and State - @Rs 50000/- per unit * 9 = Rs.4.50 lakhs 2. Contingency cost For existing 8 zonal units and State - @Rs 10000/- per unit * 9 = Rs.0.90 Lakhs 3. Misc. POL/DOL cost for vehicle @ Rs. 30000/- per unit x 9 units =Rs. 2.70 Lakhs= Dropped due to duplication in budgeting (Same budget has been proposed under 64.7.6.1.1) Budget proposed = Rs.5.40 Lakhs each year

Handwritten signature and date: 15/3/2024

NDLP-2 NVBULP 2024-25									
S.No.	Scheme/ Activity	Approval in 2024-26							State's Remarks
		Unit of Measure	Unit Cost (Rs)	Unit Cost (Rs. Lakhs)	FY 2024-25		FY 2025-26		
					Quantity/ Target	Budget (Rs. Lakhs)	Quantity/ Target	Budget (Rs. Lakhs)	
64.1.16	Entomological Unit : Infrastructure Strengthening	Lumpsum		0	0	0.00		0.00	
64.1.17	Chloroquine phosphate tablets	Per Unit	1	0.00001	908864	9.09	908864	9.09	Ongoing Activity: Background: Around 19% of the state total cases are Pv malaria, however the antimalarial like CQ has to be kept available at village level with ASHA to meet the requirement if any. Hence, at least 1 strip with each ASHA will prevent stock out condition. As such CQ has two years of shelf life, hence periodical monitoring will be done by the districts and CHCs to reshuffle the stock. Last Year Consumption: 198442 Tablets Budget Proposed for FY 2024-26: 1. Strip(10 tab/Strip) with each ASHA x 49990 ASHAs /FTD = 4,99,900 Tablets; 2. Further as per GoI guideline, For DHH - Minimum 50 Strips(500 Tablets) For CHC - Minimum 10 Strips(100 Tablets) For PHC - Minimum 5 Strips(50 Tablets) For SC - Minimum 3 Strips(30 Tablets) Buffer Stock - 82624 Tablets(around 10% of total requirement) Total - 499900 + (37 * 500) + (384 * 100) + (1376 * 50) + (6688 * 30) + 82624 = 908864 Tablets per year Funds kept at State Level

D. B. G.
15/8/2024

NDLP-2 NVBDCP 2024-25									
S.No.	Scheme/ Activity	Approval in 2024-26							State's Remarks
		Unit of Measure	Unit Cost (Rs)	Unit Cost (Rs. Lakhs)	FY 2024-25		FY 2025-26		
					Quantity/ Target	Budget (Rs. Lakhs)	Quantity/ Target	Budget (Rs. Lakhs)	
64.1.18	Primaquine tablets 2.5 mg	Per Unit	0.9	0.000009	1195040	10.76	1195040	10.76	<p>Ongoing Activity:</p> <p>Background: Around 89% of the state total cases are Pf malaria and the rest 11% of the cases are Pv malaria. Both the cases require primaquine for complete treatment. Further malaria cases of different age group require different strength of PQ(7.5 mg & 2.5 mg) as per national drug policy. To ensure that there is no stock out of PQ at village, the calculation is made for all 49990 ASHAs (both rural & urban) to ensure that each ASHA is having at least one strip of PQ with her at any point of time. As such PQ has two years of self life period before its expiry. Hence periodical monitoring will be done by the districts and CHCs to reshuffle the stock by taking back the unutilized PQ to make it available with ASHA/Village where it is required and will be utilized.</p> <p>Last Year Consumption: 616728 Tablets</p> <p>Budget Proposed for FY 2024-26:</p> <p>1. 1 Strip(10 tab/Strip) with each ASHA x 49990 ASHAs /FTD = 499900 Tablets;</p> <p>2. Further as per Gol guideline,</p> <p>For DHH - Minimum 50 Strips(500 Tablets)</p> <p>For CHC - Minimum 25 Strips(250 Tablets)</p> <p>For PHC - Minimum 10 Strips(100 Tablets)</p> <p>For SC - Minimum 5 Strips(50 Tablets)</p> <p>Buffer Stock - 108640 Tablets(around 10% of total requirement)</p> <p>Total - 499900 + (37 * 500) + (384 * 250) + (1376 * 100) + (6688 * 50) + 108640 = 1195040 Tablets per Year</p>



S.No.	Scheme/ Activity	Approval in 2024-26							State's Remarks
		Unit of Measure	Unit Cost (Rs)	Unit Cost (Rs. Lakhs)	FY 2024-25		FY 2025-26		
					Quantity/ Target	Budget (Rs. Lakhs)	Quantity/ Target	Budget (Rs. Lakhs)	
64.1.19	Primaquine tablets 7.5 mg	Per Unit	1	0.00001	1320990	13.21	1320990	13.21	<p>Ongoing Activity:</p> <p>Background: Around 89% of the state total cases are Pf malaria and the rest 11% of the cases are Pv malaria. Both the cases require primaquine for complete treatment. Further malaria cases of different age group require different strength of PQ(7.5 mg & 2.5 mg) as per national drug policy. To ensure that there is no stock out of PQ at village, the calculation is made for all 49990 ASHAs (both rural & urban) to ensure that each ASHA is having at least one strip of PQ with her at any point of time. As such PQ has two years of self life period before its expiry. Hence periodical monitoring will be done by the districts and CHCsto reshuffle the stock by taking back the unutilized PQ to make it available with ASHA/Village where it is required and will be utilized.</p> <p>Last Year Consumption: 739068 Tablets</p> <p>Budget Proposed for FY 2024-26:</p> <p>1.1 Strip(20 tab/Strip) with each ASHA x 49990 ASHAs /FTD = 499900 Tablets;</p> <p>2. Further as per GoI guideline,</p> <p>For DHH - Minimum 100 Strips(1000 Tablets)</p> <p>For CHC - Minimum 50 Strips(500 Tablets)</p> <p>For PHC - Minimum 10 Strips(100 Tablets)</p> <p>For SC - Minimum 5 Strips(50 Tablets)</p> <p>Buffer Stock - 120090 Tablets</p> <p>Total - 499900 + (37 * 1000) + (384 * 500) + (1376 * 100) + (6688 * 50) + 120090 = 1320990 Tablets per year</p>
64.1.20	Quinine sulphate tablets	Per Unit	0.75	7.5E-06	30000	0.23	30000	0.23	<p>Ongoing Activity:</p> <p>Last Year Consumption: 18500 Tablets</p> <p>Proposal: Emergency stock for state to be stored at OSMCL.</p> <p>Funds kept at State Level</p>
64.1.21	Quinine Injections	Per Unit	15	0.00015	5000	0.75	5000	0.75	<p>Ongoing Activity:</p> <p>Last Year Consumption: 4100 Vials</p> <p>Proposal: Emergency stock for state to be stored at OSMCL.</p> <p>Funds kept at State Level</p>

D. B. G.
15/8/2024

S.No.	Scheme/ Activity	Approval in 2024-26							State's Remarks
		Unit of Measure	Unit Cost (Rs)	Unit Cost (Rs. Lakhs)	FY 2024-25		FY 2025-26		
					Quantity/ Target	Budget (Rs. Lakhs)	Quantity/ Target	Budget (Rs. Lakhs)	
64.1.22	ACT & Inj.Artesunate	Lumpsum	3411250	34.1125	1	34.11	1	34.11	<p>Ongoing Activity: Last Year Consumption: 0-1 ACT: 18866 Combipack, 1-4 ACT: 28524 Combipack, 5-8 ACT: 41844 Combipack, 9-14 ACT: 46772 Combipack, Adult ACT: 85476 Combipack, Inj. Artesunate: 82207 Vials Budget Proposed for FY 2024-26: 1. Total Requirement of ACT Combipack: 3,35,000 Combipacks out of which 75% (2,51,250) will supplied by Gol in kind grant and rest 25% (83,750) @ Rs. 35/ combipack = Rs. 29.31 Lakhs is proposed by the State as cash grant. Detail calculation is as follows: 1.1 ACT combi pack under Central Supply to be provided in Kind grant (2,51,250 nos) 0-1 ACT: 22,500 Combipack 1-4 ACT: 34,500 Combipack 5-8 ACT: 48,750 Combipack 9-14 ACT: 66,000 Combipack Adult ACT: 79,500 Combipack 1.2 ACT combi pack to be procured by State as cash grant (83750 Nos) 0-1 ACT: 7500 Combipack 1-4 ACT: 11500 Combipack 5-8 ACT: 16250 Combipack 9-14 ACT: 22000 Combipack Adult ACT: 26500 Combipack Budget Proposed: Rs.35/Combipack x 83750 combipacks = Rs.29.31 lakhs 2. Total Requirement of Inj. Artesunate: 1,20,000 vials out of which 75% (90,000) will supplied by Gol in kind grant and rest 25% (30,000) @ Rs. 16/ Inj. vial = Rs. 4.80 Lakhs is proposed by the State as cash grant. Detail calculation is as follows: 2.1 Inj. Artesunate under Central Supply to be provided in Kind grant (90,000 vials) 2.2 Inj. Artesunate to be procured by State as cash grant (30,000 vials) Budget Proposed: Rs.16/Inj. vial x 30000 vials= Rs. 4.80 Lakhs Total requirement for procurement as cash grant Proposed: Rs. 29.31 lakhs + Rs. 4.80 Lakhs= Rs. 34.11 Lakhs per year</p>
64.1.23	RDT Malaria – bi-valent (For Non Project states)	Per RDT	9	0.00009		0.00		0.00	<p>Ongoing Activity: Kind Grant. Last Year Consumption: 7382510 Test Total requirement for Fy 2024-25 - 1,46,60,000 test kits out of which 75% kits will be supplied by Gol , budget for rest 25% kit is proposed (i.e 36,65,000 kits) Budget Proposed for FY 2024-26: Procurement of RDT by State (25% contingency quantity of cash Grant) Total requirement - 36,65,000 No. of test kit Budget required: Rs.9/Test Kit x 36,65,000 kits= Rs. 329.85 Lakhs, to be met out of State budget/ XV FC fund</p>

D. B. / 15/8/2024

S.No.	Scheme/ Activity	Approval in 2024-26							State's Remarks
		Unit of Measure	Unit Cost (Rs)	Unit Cost (Rs. Lakhs)	FY 2024-25		FY 2025-26		
					Quantity/ Target	Budget (Rs. Lakhs)	Quantity/ Target	Budget (Rs. Lakhs)	
64.1.24	Synthetic Pyrethroid (Alpha-Cypermethrin) 5% WP					0.00		0.00	New Activity: Background: As per policy decision of GoI, Letter no: 9-7/2020-21/NVBDCP/P&S/DDT/Mandate Group Meeting dated: 7th July 2023, DDT 50% to be phased out by 2024 and has encouraged to consider other available insecticides for IRS. Hence Budget proposed for procuring Synthetic Pyrethroid (Alpha-Cypermethrin) 5% WP for IRS in high malaria endemic areas. The population residing in identified villages/subcenters of high malaria burden districts to be covered under indoor residual spray(IRS). Around 8 Lakhs population to be covered under IRS. Budget Proposed for FY 2024-25: Total Population to be covered: 16 Lakhs Proposal-1: Procurement of Synthetic Pyrethroid (Alpha-Cypermethrin Total requirement - 61000 Kgs (60000 Kgs for routine IRS & 1000 Kgs for outbreak response) Budget requirement: Rs.300/Kgs x 59235 Kgs = Rs.177.71 lakhs Proposal-2: Procurement of PPE kits for Spray squad Total requirement of Kits: @ 4 PPE kits per squad x 128 squads= 512 Kits Budget requirement: Rs.500/Kit x 512 kits= Rs.2.56 lakhs Total budget Proposed= Rs. 180.27 Lakhs Budget Proposed for FY 2025-26: Total Population to be covered: 10 Lakhs Procurement of Synthetic Pyrethroid (Alpha-Cypermethrin Total requirement - 38000 Kgs Budget Proposed: Rs.300/Kgs x 35900 Kgs = Rs.107.70 lakhs
64.1.24.1	Procurement of Synthetic Pyrethroid	Per KG	300	0.003	59235	177.71	35900	107.70	
64.1.24.2	Procurement of PPE kits for Spray squad	Per Kit	500	0.005	512	2.56	0	0.00	
64.1.25	Stirup Pump for IRS Spray	Per Machine	4200	0.042	100	4.20	0	0.00	New Activity: Background: As per policy decision of GoI, Letter no: 9-7/2020-21/NVBDCP/P&S/DDT/Mandate Group Meeting dated: 7th July 2023, DDT 50% to be phased out by 2024 and has encouraged to consider other available insecticides for IRS.



S.No.	Scheme/ Activity	Approval in 2024-26								State's Remarks
		Unit of Measure	Unit Cost (Rs)	Unit Cost (Rs. Lakhs)	FY 2024-25		FY 2025-26			
					Quantity/ Target	Budget (Rs. Lakhs)	Quantity/ Target	Budget (Rs. Lakhs)		
64.1.26	LLIN Distribution & Related Cost	Lumpsum	3.16E+08	3158.766	1	2527.01		0.00	<p>New Activity: Stock, Store & distribution of LLINs Background: LLINs were given in 2020-21, so the next replacement is due on next FY. So as per Gol guideline, the cost of related LLIN distribution cost is given below. As per Gol letter No: 16-1/2017-18/NVBDCP/LLIN Odisha (Pt.5) dated 28-07-2023, 1.56 Crs of LLIN (22.94 Lakhs of LLIN in Phase-1 & 1.33 Crs of LLIN in Phase-2) will be supplied by Gol.</p> <p>Budget Proposed for FY 2024-25:</p> <p>Budget proposal for : Phase 1 LLIN supply 1. Survey & Sensitization of General Public: @Rs. 10/LLIN for LLIN for 22,94,003 LLINS = Rs. 229.40 Lakhs (LLINs will be distributed at village level by ASHA/AWW and other community volunteers which will require incentives @Rs. 10/LLIN. Rs. 5 will be given for pre distribution survey activity and Rs. 5 will be given during post distribution for doing IEC and monitoring llin use.) 2. Storage cost of LLIN at district level for Phase-1: 22.94 Lakhs LLIN (@Rs. 30,000/Month for 3 months for 4 Districts namely Malkanagiri, Koraput, Rayagada & Kalahandi)= Rs. 30,000 per month x 3 months x 4 districts = Rs. 3.60 lakhs 3. Transportation of LLIN from district warehouse to CHC/PHC level for Phase-1: @ Rs.20,000/Truck load 230 Truck load (@10000 LLIN/Truck Load)for 22.94 Lakhs LLIN = Rs. 46.00Lakhs 4. Transportation of LLIN from CHC/PHC to beneficiary (including loading & unloading) for Phase-1: 22.94 Lakhs LLIN (@Rs. 3.00/LLIN) Rs. 3.00 per LLIN x 2294003 LLINs = Rs.68.82 Lakhs 5. Handling & Processing Charges= Rs. 5 per LLINx 22,94,003 LLINs = Rs. 114.70Lakhs</p>	
64.2	Training / Capacity Building (Malaria)									
64.2.1	State Level Training									
64.2.1.1	Two days Refresher Training MOs/Specialists on VBDs	Per batch	165000	1.65	4	6.60	5	8.25	<p>Ongoing Activity: Background: In context of malaria elimination, training of MOs/Specialists plays a vital role. During these two days of refresher training the newly recruited MOs will be trained on National drug policy for malaria & on other programme components of NVBDCP.</p> <p>Current Status: 175 no. of newly recruited MOs/Specialists have been trained at AIIMS BBSR, VIMSAR Burla & MKCG Berhampur</p> <p>Justification: As there is fresh recruitment of around 1200 MOs/Specialists, we need to train them on National Drug Policy for Malaria as the target of elimination is 2027.</p> <p>Budget Proposed for FY 2024-26: Proposed Load: 9 batches @25/ Batch</p>	

D. B. G.
15/8/2024

S.No.	Scheme/ Activity	Approval in 2024-26							
		Unit of Measure	Unit Cost (Rs)	Unit Cost (Rs. Lakhs)	FY 2024-25		FY 2025-26		State's Remarks
					Quantity/ Target	Budget (Rs. Lakhs)	Quantity/ Target	Budget (Rs. Lakhs)	
64.2.1.2	Two days Refresher Training of ADPHO(VBD) & VBDC on VBDs	30/ Per Batch	150000	1.5	2	3.00	2	3.00	Ongoing Activity: Background: In context of malaria elimination, the refresher training of ADPHO(VBD)s & VBDCs is essential as year wise the epidemiological situation of the districts changes with intensification of interventions. Accordingly, they need to be sensitized on the strategies of malaria elimination and also the different programme components as per the need of the programme. Current Status: Last year the training was conducted at AIPH BBSR with the support of WHO where only the VBDCs were trained. 30 no. of VBDCs were trained. Jusitification: Hence this year two batches of trainings are proposed to restrategise the methods of programe interventions as DDT is going to be phased out in 2024, LLIN is yet to come and there is still high transmission in few of the districts like Malkanagiri, Rayagada & Kalahandi. Budget Proposed for FY 2024-26: Proposed Load: 4 batches @30/ batch Proposed Budget: (@Rs. 150000/batch x 2 batch = Rs. 3.00 lakhs) per Year
64.2.1.3	10 days Induction Training of LTs on Malaria Microscopy	Per Batch	400000	4	4	16.00	4	16.00	Ongoing Activity: Background: Microscopy is the gold standard to detect malaria. As odisha has shown a rapid decline in the current years, it is pertinent to go for microscopy of each and every positive case in context of malaria elimination. LT training is important in this context. Current Status: Last year we conducted 2 batches of induction training with 40 participants. Jusitification: There are around 550 newly recruited LTs being posted at various health institutions. Budget Proposed for FY 2024-26: Proposed Load: 8 batches @ 20/ batch Proposed Budget: (@Rs. 4,00,000/batch x 4 batches = Rs. 16.00 lakhs) per Year
64.2.1.4	5 days Refresher Training of LTs on Malaria Microscopy.	Per Batch	250000	2.5	2	5.00		0.00	Ongoing Activity: Background: The refresher training is being organised for those LTs/SSMTCs who are showing discrepancies in malaria microscopy. To give them hand holding support on both microscopy and other components this training is necessary. Current Status: Last year we conducted 2 batches of refresher training with 40 participants. Jusitification: This process should continue to enhance the capacity of LTs who are showing discrepancy in malaria microscopy. Budget Proposed for FY 2024-25: Proposed Load: 2 batches @20/ batch Proposed Budget: (@Rs. 2,50,000/batch x 2 batches = Rs. 5.00 lakhs)
64.2.1.5	National Level Refresher Training of LTs for 10 Days	15/ Per Batch	420000	4.2		0.00		0.00	Not Proposed

D. B. S.
15/3/2024

		Approval in 2024-26							
S.No.	Scheme/ Activity	Unit of Measure	Unit Cost (Rs)	Unit Cost (Rs. Lakhs)	FY 2024-25		FY 2025-26		State's Remarks
					Quantity/ Target	Budget (Rs. Lakhs)	Quantity/ Target	Budget (Rs. Lakhs)	
64.2.1.6	Workshops and CMEs on VBDs	50/ Per Batch	50000	0.5	11	5.50	11	5.50	Ongoing Activity: Proposed Load: 1 1 Batches (1 batch per one govt. medical college) Budget Proposed for FY 2024-26: (@Rs. 50,000/batch x 11 batches = Rs. 5.50 lakhs) per Year
64.2.1.7	Two days Refresher Training VBDS on VBDs - GFATM	Per Batch	200000	2	4	8.00	4	8.00	Ongoing Activity: Budget proposed as per OSH&FW, Odisha norm Background: In context of malaria elimination, the refresher training of VBDSs is very important as very rapid epidemiological changes are observed over the years in CHCs and SCs. Accordingly, they need to be sensitized on the strategies of malaria elimination and also the different programme components as per the need of the programme. Along with programme components, they will also be sensitized on IHIP & LQAS. Current Status: Last year 97 number of VBDSs were trained on malaria & other VBDs with special reference to IHIP in 2 batches. Justification: As refresher training is a continuous process, this training should continue in order to enhance the capacity of the low performing VBDS to make their performance better. Budget Proposed for FY 2024-26: Proposed Load: 4 batches @25/ Batch per Year
64.2.1.8	Induction Training of VBDS on VBDs	Per Batch	400000	4	1	4.00		0.00	New Activity: Budget proposed as per OSH&FW, Odisha norm Background: This is the basic induction training programme for newly joined VBDS. During this training theory as well as field level /practical activities are also imparted to them. For the last five years, no induction training given to VBDSs although fresh VBDSs have joined. So there is need of induction training to the VBDSs who were not undergone induction training. In this training newly recruited VBDSs will be undergone training on epidemiological and entomological aspects of different VBDs including field exposure. Current Status: 25 VBDSs are untrained & needs induction training Budget Proposed for FY 2024-25: Proposed Load: 1 batch @ 25/ batch Proposed Budget: (@Rs. 400000/batch x 1 batch = Rs. 4.00 Lakhs)

2.2/4
15/8/2024

S.No.	Scheme/ Activity	Approval in 2024-26								State's Remarks
		Unit of Measure	Unit Cost (Rs)	Unit Cost (Rs. Lakhs)	FY 2024-25		FY 2025-26			
					Quantity/ Target	Budget (Rs. Lakhs)	Quantity/ Target	Budget (Rs. Lakhs)		
64.2.1.9	Two days ToT of DDMs on recording & reporting of VBDs	30/ Per Batch	200000	2	1	2.00		0.00	<p>Ongoing Activity:</p> <p>Background: In context of malaria elimination, the refresher training of DDMs has become essential to train them on newer data elements, their analysis, as per the changing epidemiology of the disease in districts and CHCs. They will also be sensitized on report return mechanism, IHIP and various data analyses for all VBDs.</p> <p>Current Status: Last year 25 DEOs were trained</p> <p>Justification: There is no dedicated DEO of NVBDCP, there need to be continuous training to make the DEOs efficient for NVBDCP data entry as it needs minimum knowledge of epidemiological indicators & parameters. The DDMs will be the master trainers at district level and will train the BDMs/DEOs/MRAs about the epidemiological indicators & parameters along with IHIP module for the smooth, accurate and continuous reporting.</p> <p>Budget Proposed for FY 2024-25:</p> <p>Proposed Load: 1 batch @30/ batch</p> <p>Proposed Budget: (@Rs.2,00,000/batch x1 batch = Rs. 2,00,000)</p>	
64.2.1.10	Two days Review cum orientation of SSMTCs on VBDs	45/ Per Batch	200000	2	2	4.00	2	4.00	<p>Ongoing Activity:</p> <p>Background: The refresher training of SSMTCs is an essential activity as there are rapid changes in the epidemiological scenario of the districts. Apart from laboratory training, they need to be sensitizd on the strategies of malaria elimination, the different programme components, microscopic data analysis, report return as per the need of the programme. They will also be reviewed and sensitized on how to use sentinel site data in identifying outbreak signals, preventing outbreaks & to analyze the efficacy of current anti malarial drugs.</p> <p>Current Status: Last year 75 participants were trained</p> <p>Budget Proposed for FY 2024-26:</p> <p>Proposed Load: 4 batches @45/ batch</p> <p>Proposed Budget: (@Rs.2,00,000/batch x2 batches = Rs. 4.00 lakhs) per Year</p>	
64.2.1.11	Two days Review cum Orientation of FLAs	30/ Per Batch	150000	1.5	1	1.50	1	1.50	<p>Ongoing Activity:</p> <p>Background: The refresher training of FLAs is an ongoing activity in which they are sensitized on PIP, different financial and logistic components of the programme. This year they will be reviewed and sensitized on procurement (GEM portal), PFMS (through online system) and SNA concept.</p> <p>Current Status: Last year 24 participants were trained</p> <p>Budget Proposed for FY 2024-26:</p> <p>Proposed Load: 2 batches @30/ batch</p> <p>Proposed Budget: (@Rs.1,50,000/batch x1 batch = Rs. 1.50 Lakhs) per Year</p>	

D. B. G.
15/3/2024

		Approval in 2024-26							
S.No.	Scheme/ Activity	Unit of Measure	Unit Cost (Rs)	Unit Cost (Rs. Lakhs)	FY 2024-25		FY 2025-26		State's Remarks
					Quantity/ Target	Budget (Rs. Lakhs)	Quantity/ Target	Budget (Rs. Lakhs)	
64.2.1.12	Training of Epidemiologists on VBDs	30/Per Batch	200000	2	1	2.00	1	2.00	New Activity: Background: Epidemiologists are one of the technical person under public health programme can bring dynamism to the malaria programme if trained. By looking at malaria as a disease, epidemiologists are better equipped to assess the short- and long-term impacts of various control strategies, including anti0 Vector measures (e.g., insecticide-treated bed nets/LLIN) Current Status: All Districts have Epidemiologists & not trained on VBDs Budget Proposed for FY 2024-26: Rs.200000/batch x 1 Batch = Rs.2.00 Lakhs per Year
64.2.1.13	Training of Microbiologists(ToT) on lab diagnosis of VBDs	20/Per Batch	200000	2	3	6.00		0.00	New Activity: Background: Microbiologists are engaged at DPHL and supervise the lab. diagnosis. The trained microbiologists will impart training to the lab. technicians at district level. Current Status: All Districts have Epidemiologists & not trained on VBDs Budget Proposed for FY 2024-25: Rs.200000/batch x 3 Batches = Rs.6.00 Lakhs
64.2.1.14	Training on Entomological aspects	30/ Per Batch	150000	1.5	0	0.00	2	3.00	Ongoing Activity: Background: In context of malaria elimination, the entomological capacity building of VBDC, VBDS, Entomologists & ICs is highly essential. In this training, they will be trained on the practical and theoretical aspects of entomoly basing on the timely need of the state. Current Status: Last year two batches of entomological trainings were conducted at regional level. Budget Proposed for FY 2025-26: Proposed Load: 2 batches @30/ batch, duration 3 days Proposed Budget: (@Rs.1,50,000/batch x2 batches = Rs. 3.00 lakhs)
64.2.2	District Level Training								
64.2.2.1	One day Training of MPHS(M/F) on VBDs	25/ Per Batch	22500	0.225	30	6.75		0.00	Ongoing Activity: Background: In context of malaria elimination, the refresher training of MPHS(M/F) is important as year wise the epidemiological situation of the districts changes with intensification of interventions. Accordingly, they need to be sensitized on the strategies of malaria elimination and also the different programme components along with report return as per the need of the programme. Current Status: Last year 30 batches were conducted Budget Proposed for FY 2024-25: Proposed Load: 30 batches @25/ batch Proposed Budget: (@Rs.22,500/batch x30 batches = Rs. 6.75 lakhs)

2.2/4
15/3/2024

S.No.	Scheme/ Activity	Approval in 2024-26							State's Remarks
		Unit of Measure	Unit Cost (Rs)	Unit Cost (Rs. Lakhs)	FY 2024-25		FY 2025-26		
					Quantity/ Target	Budget (Rs. Lakhs)	Quantity/ Target	Budget (Rs. Lakhs)	
64.2.2.2	One day ASHA Refresher Training on VBDs	25/ Per Batch	22500	0.225	60	13.50	60	13.50	Ongoing Activity: Background: In the community level, ASHAs plays a vital role in EDCT & report return of malaria. Along with malaria they also play an active role in prevention & control of other VBDs as per the requirement of the state. In this context, they need to be sensitized every year based on their performance. Current Status: Last year 60 batches were conducted Budget Proposed for FY 2024-26: Proposed Load: 120 batches (2 Batches/District @25/batch.) Proposed Budget: @Rs. 22500/batchx 60 Batches = Rs. 13.50 Lakhs) per Year
64.2.2.3	One day Refresher Training of MPWs on VBDs	25/ Per Batch	22500	0.225	30	6.75	30	6.75	Ongoing Activity: Background: In context of malaria elimination, the refresher training of MPWs is highly essential. They need to be sensitized on the strategies of malaria elimination and also the different programme components along with report return as per the need of the programme. LT training is important in this context. Current Status: Last year 60 batches were conducted Budget Proposed for FY 2024-26: Proposed Load : 30 batches @25/ batch per Year
64.2.2.4	Training under MVCR			0		0.00		0.00	Not Proposed
64.2.2.5	Strengthening of laboratory	Lumpsum		0		0.00		0.00	Not Proposed
64.2.2.6	One Day training of Pharmsists on National Drug Policy & Monitoring & Supervision of supply chain management of NVBDCP	25/Per Batch	25000	0.25	30	7.50		0.00	New Activity: Background: In the context of malaria elimination & other VBDs, the pharmacists need to be sensitize on National Drug Policy & Monitoring & Supervision of supply chain management of NVBDCP. This will minimize the drug expiry at sub-district level. Along with National Drug Policy, they will also be sensitized on the logistic & supply chain management of other VBDs also. Budget Proposed for FY 2024-25: Budget Proposed: Rs. 25000/batch x 30 Batches = Rs. 7.50 Lakhs
64.2.2.7	One day Training of CHOs on VBDs	25/ Per Batch	25000	0.25	30	7.50	30	7.50	New Activity: Background: CHOs are the new inclusions in programme. In context of malaria elimination CHOs is important as year wise the epidemiological situation of the districts changes with intensification of interventions. Accordingly, they need to be sensitized on the strategies of malaria elimination and also the different programme components along with report return as per the need of the programme. Budget Proposed for FY 2024-26: Proposed Load: 30 batches @25/ batch per Year

2.2/4
15/8/2024

S.No.	Scheme/ Activity	Approval in 2024-26							
		Unit of Measure	Unit Cost (Rs)	Unit Cost (Rs. Lakhs)	FY 2024-25		FY 2025-26		State's Remarks
					Quantity/ Target	Budget (Rs. Lakhs)	Quantity/ Target	Budget (Rs. Lakhs)	
64.2.2.8	One day Training of MOs on VBDs	25/Per Batch	30000	0.3	15	4.50	15	4.50	New Activity: Background: MOs have to play a pivotal role in prevention and control of VBDs. Although. They were provided with induction training by SIH&FW and VBD one of the topic, but that is not sufficient in the context malaria and filaria elimination and prevention and control of other VBDs. There is high need of orientation of newly joined MOS on VBDs. It is to be organised at the district level. Budget Proposed for FY 2024-26: Budget Proposed: Rs.30000/batch x 15 Batches per Year
64.2.2.9	LQAS Related cost	Per Block	2000	0.02	314		314		Revised as per recommendation of NPCC Ongoing activity : Background: State has a sanction of 180 VBDS for 314 Blocks. Hence one VBDS is assigned with >1 Block. Low endemic coastal districts have only one VBDSs to work for multiple Blocks (even more than 5) of the districts. Sanction of funds for LQAS per VBDS will be inadequate to conduct LQAS in multiple Blocks. Hence sanction may be given per Block instead of per VBDS. Funds for LQAS (for printing of formats etc) for 30 MTS/VBDS of 314 Blocks @ Rs. 1000/- per block x twice a year Budget Proposed for FY 2024-26: Rs. 2000 per block x 314 Blocks = Rs.6.28 Lakhs per Year (Budget @ Rs. 4.16 Lakhs for 208 blocks has been shifted from the head SI 64.7.7.6 ("Travel related Cost (TRC) - GFATM) as per Gol recommendation Budget Shifted to HSS-11 SI No. 194
64.2.2.10	Sub-national Disease Free Certification: Malaria	Per District	200000	2	2		2		Ongoing Activity: Background: National disease free certification for Malaria 2 districts are expected to continue this zero indigenous case reporting status in 2024-25. Hence as per Gol guideline, the name of these two districts have been proposed for disease free certification for malaria, provided they are validated by independent evaluation. Taking the current malaria epidemiological scenario into consideration.(Kendrapada, Jagatsingpur) Budget Proposed for FY 2024-26:- @Rs. 200000/- per district x 2 districts = Rs.. 4.00 Lakhs per Year Budget Shifted to HSS-11 SI No. 194
64.3	IEC/BCC for Malaria								
64.3.1	Mass Media								
64.3.1.1	Advertisement in TV (Local channels)	Per Minute	171100	1.711	12	20.53	12	20.53	Ongoing Activity with revised unit cost Telecast during Anti Malaria month (Jun) & IRS (Spt.)- Advertisement in the DD & 11 local channels @ Rs. 1.71 Lakhs per minute Telecast Time - 12 mins /Annum
64.3.1.2	Advertisement through AIR channels	Per Minute	60000	0.6	10	6.00	10	6.00	Ongoing Activity with revised unit No Broadcast during Anti Malaria month (Jun) & IRS (Spt.) Airing time- 10 mins / Annum

Handwritten signature and date:
15/3/2024

S.No.	Scheme/ Activity	Approval in 2024-26							State's Remarks
		Unit of Measure	Unit Cost (Rs)	Unit Cost (Rs. Lakhs)	FY 2024-25		FY 2025-26		
					Quantity/ Target	Budget (Rs. Lakhs)	Quantity/ Target	Budget (Rs. Lakhs)	
64.3.1.3	Advertisement through FM Channels	Per Minute	6500	0.065	100	6.50	100	6.50	Ongoing Activity with revised unit cost Telecast during Anti Malaria month (Jun) & IRS (Spt.) Airing Time - 100 mins / Annum
64.3.1.4	Publicity through Print Media	Per paper advt.	110000	1.1	12	13.20	12	13.20	Ongoing Activity: Cost of one time advertisement for color Quarter page In 1 leading news daily is Rs. 1.10 Lakhs Timing: 12 add per Annum
64.3.1.5	Advertisement through Community Radio	Per Minute	4600	0.046	200	9.20	200	9.20	Ongoing Activity with revised unit cost Telecast during Anti Malaria month (Jun) & IRS (Spt.) Airing Time - 200 mins / Annum (at a time can be done 16 places)
64.3.1.6	Printing of Leaflets(Do's & Dont's)	Per Leaflet	1.5	0.000015	100000	1.50	100000	1.50	Ongoing Activity: Printing of Leaflet @Rs. 1.5/Leaflet
64.3.1.7	World Malaria Day								
64.3.1.7.1	Advocacy at State Level	Per Unit	200000	2	1	2.00	1	2.00	Ongoing Activity Rs. 100000 for observation of World Malaria Day- organisation of exhibition at strategic location of capital city Rs. 100000 for Anti Malaria Month Campaign at State Level
64.3.1.7.2	Advocacy at District Level	Per District	15000	0.15	30	4.50	30	4.50	Ongoing Activity Rs. 5000 for observation of World Malaria Day- Local specific medium to be used to create general awareness among the local public and followed media briefing sessions and Rs. 10000 for Anti Malaria Month Campaign at district level
64.3.1.7.3	Advocacy at Block Level	Per Block	5000	0.05		0.00		0.00	New Activity: Background: This is one of the important advocacy activity observed at the block level under the chairmanship of BDO. Other line department officers also attend. Issues relating to inter sectoral coordinations were discussed and addressed. Therefore, it needs budget at the block level to be taken up effectively. Programme: Observation of World Malaria Day- Local specific medium to be used to create general awareness among the local public and followed media briefing sessions and Anti Malaria Month Campaign at block level Budget Not Approved
64.3.1.7.4	GKS Sensitization at Sub centre level	Per SC	600	0.006		0.00		0.00	Ongoing Activity: To be met out from the fixed activities of HWC fund.

D. B. G.
15/3/2024

S.No.	Scheme/ Activity	Approval in 2024-26							
		Unit of Measure	Unit Cost (Rs)	Unit Cost (Rs. Lakhs)	FY 2024-25		FY 2025-26		State's Remarks
					Quantity/ Target	Budget (Rs. Lakhs)	Quantity/ Target	Budget (Rs. Lakhs)	
64.3.1.8	Tin Board for IEC/BCC activities (as per the GFATM project)			0		0.00		0.00	Background: As per Gol D.O. No: 16-1/2017-18/NVBDCP/LLIN Odisha (Pt.5) dated 28-07-2023 of Joint Secretary awareness activity to upscale the use of LLINs proposal: Multicolor Tin board (size- 7.5 Sqft) Price per Sqft= Rs. 41.73 Total Cost= Rs. 313.00 per tin board Budget Proposed for FY 2024-25: i. Tin Boards @ 2 Per GKS x 34459 GKSs= Rs. 215.74 Lakhs (one board for use of LLIN and other on EDCT) ii. For Tribal residential Schools & Eklabya Model Residential School (1768 nos) @ 1 tin board per school = Rs. 5.53 lakhs iii. Installation Charges of Tin boards @ Rs. 20. per board x 690686 nos= Rs. 13.81 Lakhs Total budget = Rs. 235.08 Lakhs, to be met out of State specific scheme DAMAN
64.3.1.9	IEC/ BCC activities under MVCR	Per Unit	20000	0.2		0.00		0.00	Not Proposed
64.3.1.10	Involving Self Help Groups (SHGs) in Anti Malaria Campaign and Nidhi Ratha Campaign in high priority Blocks	Lumpsum		0		0.00		0.00	Proposal: Involving Self Help Groups (SHGs) in Anti Malaria Campaign in high priority Blocks Total Fund Requirement: Rs.358 Lakhs (FY 2024-25 & 2025-26) Budget Proposed for PIP 24-25: Rs179.00 Lakhs Budget Proposed for PIP 25-26: Rs 179.00 Lakhs Fund Proposed under Innovation FMR NDCP-8, SI.No. 86 Detail proposal is placed at NVBDCP write-up Annexure- 2"SHG Involvement in Malaria"
64.3.1.11	Communication Material and Publications (CMP) - GFATM			0		0.00		0.00	



NDLP-2 NVBDFP 2024-25									
S.No.	Scheme/ Activity	Approval in 2024-26							State's Remarks
		Unit of Measure	Unit Cost (Rs)	Unit Cost (Rs. Lakhs)	FY 2024-25		FY 2025-26		
					Quantity/ Target	Budget (Rs. Lakhs)	Quantity/ Target	Budget (Rs. Lakhs)	
64.4	Printing of recording and reporting forms/registers for Malaria	Lumpsum	5304144	53.04144	1	53.04	1	53.04	Ongoing Activity: Background: Report return being an important activity needs availability of reporting formats at all levels. Though IHIP is piloted in the state, it will take time to replace paper based reporting system. Further reports are used as means of verifications for the reported data for its matching and comparison with source data. Budget Proposed for FY 2024-26: 1. M Registers((@Rs. 65/Register) Each ASHA have one Register) Rs. 65/Register * 49037 ASHAs = Rs. 31.87 Lakhs 2. M1 Register((@Rs. 65/Register) Each Facility have one register) Rs. 65/Register * 8523 facilities = Rs. 5.54 Lakhs 3. M2 Format((@Rs. 1/Format) 2 formats per ASHA per month for 12 months Rs. 1/format * 2 formats * 12 months * 49037 ASHAs = Rs. 11.77 Lakhs 4. M3 Register(@Rs. 50/Register) 2 Registers per CHC Rs. 50/Register * 2 register * 378 CHCs = Rs. 0.38 Lakhs 5. M4 Format(@Rs. 2/Facility per month for 12 months) Rs. 2/facility per month * 8523 facilities * 12 months = Rs. 2.05 Lakhs 6. SS Lab Registers(SSLR)((@Rs. 50/Register) 2 Registers per SS Lab Rs. 50/register * 2 registers * 67 SS Labs = Rs. 6,700 7. SS Malaria Registers(SSMR)((@Rs. 50/Register) 3 Registers per SS Lab Rs. 50/register * 2 registers * 67 SS Labs = Rs. 6,700 8. Cross Checking Formats(@Rs. 1 per format per facility for 12 months) Rs. 1/format per month * 437 facilities * 12 months = Rs. 5,244 9. Patient Cards((@Rs. 6/Patient Card) 1 Pt. Card per Expected Malaria Cases Rs. 6/case * 20810 predictive cases = Rs. 1.25 Lakhs Total Budget Proposed: 53.04 Lakhs per Year
64.5	Supply Chain Management cost under GFATM			0		0.00		0.00	

D. B. G.
15/8/2024

S.No.	Scheme/ Activity	Approval in 2024-26							State's Remarks
		Unit of Measure	Unit Cost (Rs)	Unit Cost (Rs. Lakhs)	FY 2024-25		FY 2025-26		
					Quantity/ Target	Budget (Rs. Lakhs)	Quantity/ Target	Budget (Rs. Lakhs)	
64.6	PPP / NGO and Intersectoral Convergence	Per CHC	287500	2.875		0.00		0.00	<p>New Activity: (proposed under Innovation) Provision of Early Diagnosis & Complete Treatment (EDCT) for malaria in terms establishment of Alternative Fever Treatment Depot(FTD) in remote and inaccessible villages/hamlets of high malaria burden Blocks.</p> <p>Budget Proposed for FY 2024-26: Estimated Budget per CHC: 1. Signboard for FTD @Rs.100/- per signboard x 15 nos = Rs.1500/- 2. Incentive for FTD @Rs.500/- p.m. per FTD x 12 months x 15 nos = Rs.90,000/- (Deliverable - EDCT, timely referral of complicated cases) 3. Printing of Registers @Rs.200/- per register x 15 nos = Rs.3000/- 4. Conveyance Charge to FTD for attending monthly sector meeting @Rs.100/- p.m. per FTD x 12 months x 15 nos = Rs.18,000/- 5. Contingency & coordination cost @Rs.10000/- per CHC = Rs.10,000/- 6. Engagement of Project Coordinator @Rs. 10000/person x 1 persons per CHC/NGO x 12 months = Rs. 1,20,000/- 7. Community Sensitisation Programme @Rs. 250/village x 15 villages/CHC x 12 months= Rs. 45,000/- Total budget: Rs.2,87,500/- per CHC x 20 CHCs= Rs. 57.50 Lakhs per Year Fund Proposed under Innovation FMR NDCP-8, SI.No. 86 Detail proposal is placed at NVBDCP write-up Annexure- 3 "Alternate FTD"</p>
64.7	Planning and M&E								
64.7.1	State Task Force, State Technical Advisory Committee meeting, District coordination meeting, Cross border meetings Sub National Malaria Elimination Certification process (Malaria)								
64.7.1.1	State Level	Lumpsum	100000	1	1			1	<p>Ongoing activity: Background: The budget is proposed to meet the expenses of STTF meetings, Border meetings as and when necessary for review and planning of malaria and VBD control activities based on priority of the diseases and issues. Budget Proposed for FY 2024-26: Lumpsum of Rs. 100000 per Year Budget Shifted to HSS-11 SI No. 194</p>
64.7.1.2	District Level	Per District	20000	0.2	30			30	<p>Ongoing activity: Background: The budget is proposed to meet the expenses of intra district (inter-block) border meetings as and when necessary for review and planning of malaria and VBD control activities based on priority of the diseases and issues. Budget Proposed for FY 2024-26:: Rs. 20,000/District is proposed for four SRMs to be conducted at state level. Quarterly State Review Meeting (SRM) : Rs. 20,000/District(Rs. 20,000 * 30 Districts = Rs. 6 Lakhs per Year) (For 4 SRMs @1,50,000/- per quarterly SRM) Budget Shifted to HSS-11 SI No. 194</p>
64.7.2	GFATM Review Meeting								

Handwritten signature and date: 15/8/2024

S.No.	Scheme/ Activity	Approval in 2024-26							State's Remarks
		Unit of Measure	Unit Cost (Rs)	Unit Cost (Rs. Lakhs)	FY 2024-25		FY 2025-26		
					Quantity/ Target	Budget (Rs. Lakhs)	Quantity/ Target	Budget (Rs. Lakhs)	
64.7.2.1	Regional Review Meeting(RRM) - GFATM								Ongoing Activity: GFATM Activity
64.7.2.1.1	Travel & accommodation related claims	Per participant/ Per Meeting	26000	0.26	8		8		Regional Review Meeting(RRM): 2024-26 1. Travel & accommodation related claims for attending RRM for 8 existing positions @Rs. 26000/- per participant X 8 participants X 4 RRM= Rs.8.32 lakhs proposed per Year 2. Regional Review Meeting (RRM) for 7 N.E States and Jharkhand, Chhattisgarh & Odisha to be held at Bhubaneswar: Lumpsum Rs. 10.00 Lakhs is Proposed in FY 2025-26- Proposed as per recommendation of NCVBDC, GoI
64.7.2.1.2	Regional Review Meeting (RRM)	Lumpsum	1000000	10	0		1		Budget Shifted to HSS-11 SI No. 194
64.7.2.2	Quarterly State Review Meeting (SRM) - GFATM	Per Meeting	250000	2.5	4		4		As per the D.O No. M-11016/4/2023-NHM- Finance dated 6/09/2023 of Joint Secretary MoH&FW GoI, the resource envelope of Odisha has decreased by 10% for the FY 2024-26 in comparison to 2022-24. Hence, the budget has not been revised as per the recommendation of GoI(NCVBDC). Ongoing Activity: GFATM Activity Background: Under GFATM SRM will be conducted every quarter. In one year 4 SRMs will be conducted at state level involving participation of the District VBD units along with the VBDTSs. Budget Proposed for FY 2024-26: Quarterly State Review Meeting (SRM) : @2,50,000/- per quarterly SRM x 4 meetings= Rs. 10.00 Lakhs per Year Budget Shifted to HSS-11 SI No. 194
64.7.2.3	District Level Quarterly Meeting (DTTF)	Per Meeting	15000	0.15	36		36		New Activity: Background: District Level Quarterly Meeting (DTTF) will be conducted every quarter under the chairmanship of DM&Collector to review the activities of NVBDCP for prevention & control of all the VBDs. This is important to build up intersectoral convergence which will help in quality coverage of programme and intensive monitoring. Budget Proposed for FY 2024-26: In one year 4 DTTFs will be conducted per district. As per the guideline Rs. 15,000/Meeting is proposed. 21 Districts addressed under DAMaN (State Plan Fund), so DTTF of 9 non DAMaN districts are proposed District Level Quarterly Meeting (DTTF) @ Rs. 15,000 per meeting x 36 meetings = Rs.5.40 Lakhs per Year Budget Shifted to HSS-11 SI No. 194

D. B. G.
15/8/2024

S.No.	Scheme/ Activity	Approval in 2024-26							State's Remarks
		Unit of Measure	Unit Cost (Rs)	Unit Cost (Rs. Lakhs)	FY 2024-25		FY 2025-26		
					Quantity/ Target	Budget (Rs. Lakhs)	Quantity/ Target	Budget (Rs. Lakhs)	
64.7.2.4	Block Level Quarterly Meeting (BTTF)	Per Meeting	3800	0.038	332		332		New Activity: Background: Block Level Quarterly Meeting (BTTF) will be conducted every quarter under the chairmanship of BDO to review the activities of NVBDCP for prevention & control of all the VBDs. This is important to build up intersectoral convergence which will help in quality coverage of programme and intensive monitoring. In one year, 4 BTTFs will be conducted per block. Budget Proposed for FY 2024-26: 21 Districts addressed under DAMaN (State Plan Fund), so BTTF of 83 Blocks of 9 non DAMaN districts are proposed Block Level Quarterly Meeting (BTTF) @ Rs. 3800 per meeting x 332 meetings Budget Shifted to HSS-11 SI No. 194
64.7.3	Monitoring , Evaluation & Supervision (Malaria)								
64.7.3.1	State Level	Lumpsum	3,00,000	3		-		0.00	Proposed under State Level Mobility Support
64.7.3.2	District Level	Lumpsum		0		-		0.00	Integrated with District Level Quarterly Meeting (DTTF) & Block Level Quarterly Meeting (BTTF)
64.7.3.3	CUG SIM Cost	Per SIM/ Per Month	105	0.00105		-		0.00	To be met out from NHM CUG Cost
64.7.3.4	Miscellaneous (Monitoring)			0		-		0.00	
64.7.3.5	Monitoring & Evaluation under MVCR			0		-		0.00	The activity found repetitive; Hence, the budget proposed under Mobility support for field activities for State MVCR cell
64.7.3.6	Consecutive & Concurrent super vision of IRS - GFATM							0.00	Proposed under state non plan fund
64.7.4	Monitoring , Evaluation & Supervision & Epidemic Preparedness (Only Mobility Expenses)								Ongoing Activity: Proposed for 11 Non GFATM funded districts
64.7.4.1	State Level mobility support(POL/DOL/Hiring of Vehicles/TA/DA etc)	Per Month	50000	0.5	1		1		Funds for mobility Support (POL/DOL/Hiring of Vehicles/TA/DA etc) for State Level(@Rs. 50000/Month x 12 Months) = Rs. 6.00 Lakhs (unit cost proposed in parity with GFATM) Budget Shifted to HSS-11 SI No. 194
64.7.4.2	District Level mobility support(POL/DOL/Hiring of Vehicles/TA/DA etc) for 11 Non GFATM Districts	Per Month	19845	0.19845	11		11		Funds for mobility support (POL/DOL/Hiring of Vehicles/TA/DA etc) for 11 Non GFATM Districts(@Rs. 19845/Month x 12 Months * 11 Districts) = Rs. 26.20 Lakhs (unit cost proposed in parity with GFATM) Budget Shifted to HSS-11 SI No. 194
64.7.4.3	Mobility support(POL/DOL/TA/DA etc) for 150 MTS/VBDTS of 11 Non GFATM districts	Per Month	2800	0.028	30		30		Funds for mobility support (POL/DOL/TA/DA etc) for 30 MTS/VBDTS of 11 Non-GFATM districts(@Rs. 2800/Month * 12 Months * 30 VBDTS(VBDTS of 11 Non-GFATM districts)) = Rs. 10.08 Lakhs (unit cost proposed in parity with GFATM) (The expenditure towards TA/DA, PoL/ DoL will be made as per NHM Norms) Budget Shifted to HSS-11 SI No. 194
64.7.5	GFATM Project: Travel related Cost (TRC), Mobility								Ongoing Activity: GFATM Support As per GoI guideline the following budget is proposed

D. B. / 15/3/2024

S.No.	Scheme/ Activity	Approval in 2024-26							State's Remarks
		Unit of Measure	Unit Cost (Rs)	Unit Cost (Rs. Lakhs)	FY 2024-25		FY 2025-26		
					Quantity/ Target	Budget (Rs. Lakhs)	Quantity/ Target	Budget (Rs. Lakhs)	
64.7.5.1	State Level mobility Support (POL/DOL/Hiring of Vehicles/TA/DA etc) - GFATM	Per Month	50000	0.5	1		1		As per the D.O No. M-11016/4/2023-NHM- Finance dated 6/09/2023 of Joint Secretary MoH&FW Gol, the resource envelope of Odisha has decreased by 10% for the FY 2024-26 in comparison to 2022-24. Hence, 1. budget for concurrent & consecutive supervision of IRS as per GFATM has not been proposed. The expenditure for the same will be met out of SI No. 64.7.5.1. 2. Additional 5% inflation cost has not been proposed Budget Shifted to HSS-11 SI No. 194
64.7.5.2	District Level mobility support (POL/DOL/Hiring of Vehicles/TA/DA etc) for 19 GFATM Districts - GFATM	Per Month	19845	0.19845	19		19		As per the D.O No. M-11016/4/2023-NHM- Finance dated 6/09/2023 of Joint Secretary MoH&FW Gol, the resource envelope of Odisha has decreased by 10% for the FY 2024-26 in comparison to 2022-24. Hence, Funds for mobility support (POL/DOL/Hiring of Vehicles/TA/DA etc) for 19 GFATM Districts(@Rs. 19845/Month x 12 Months * 19 Districts) = Rs. 45.25 Lakhs is proposed 1. Additional 5% inflation cost has not been proposed Budget Shifted to HSS-11 SI No. 194
64.7.5.3	District Level mobility support (POL/DOL/TA/DA etc) for 150 MTS/VBDTS of 19 GFATM districts - GFATM	Per Month	2800	0.028	150		150		As per the D.O No. M-11016/4/2023-NHM- Finance dated 6/09/2023 of Joint Secretary MoH&FW Gol, the resource envelope of Odisha has decreased by 10% for the FY 2024-26 in comparison to 2022-24. Hence, Funds for mobility support (POL/DOL/TA/DA etc) for 150 MTS/VBDTS of 19 GFATM districts(@Rs. 2800/Month * 12 Months * 150 VBDTS(VBDTS of 19 GFATM districts)) = Rs. 50.40 Lakhs is proposed (The expenditure towards TA/DA, PoL/ DoL will be made as per NHM Norms) Budget Shifted to HSS-11 SI No. 194
64.7.5.4	Mobility support for field activities for State MVCRC cell	Per Month	50000	0.5		-		-	Proposed under Mobility support for strengthening Entomological surveillance
64.7.6	Zonal Entomological units								Ongoing activity: Zonal Entomological Units are functional at Cuttack, Sambalpur, Ganjam, Angul, Balasore, Kalahandi, Koraput & Puri
64.7.6.1	GFATM Support								
64.7.6.1.1	Mobility support for strengthening Entomological surveillance - GFATM	Per Unit	600000	6	8		8		Proposed Support for 8 entomological zones (Cuttack, Sambalpur, Ganjam, Angul, Balasore, Kalahandi, Koraput & Puri) @Rs. 50000/Month per Zone Rs. 50000*12*8 = Rs. 48 Lakhs Budget Shifted to HSS-11 SI No. 194
64.7.6.2	DBS Support								
64.7.6.2.1	Strengthening of Entomological wing at State level			0		-		-	Already functional
64.7.6.3	Support for Zonal Entomological units								
64.7.6.3.1	Mobility support for strengthening Entomological surveillance	Per Month	50000	0.5	12		12		Ongoing Activity: Field activities of State entomological unit Budget Proposed for FY 2024-25: Mobility support for state level - @ Rs.50,000/- per month x 12 months = Rs. 6.00 Lakhs Budget Shifted to HSS-11 SI No. 194

D. B. S.
15/8/2024

NDLP-2 NVBDCP 2024-25									
S.No.	Scheme/ Activity	Approval in 2024-26							State's Remarks
		Unit of Measure	Unit Cost (Rs)	Unit Cost (Rs. Lakhs)	FY 2024-25		FY 2025-26		
					Quantity/ Target	Budget (Rs. Lakhs)	Quantity/ Target	Budget (Rs. Lakhs)	
64.7.6.3.2	Establishment and functioning of five new zonal entomological units and functionality of 3 existing zonal entomolical units & one MVCR cell at State Level	Per Unit		0		-		-	
64.7.6.3.3	Monitoring , Evaluation & Supervision & Epidemic Preparedness (Only Mobility Expenses)			0		-		-	
64.7.7	Contingency support								Ongoing Activity: For smooth maintenance of office works office stationeries, internet, maintenance of IT equipments etc. are necessary for which a office running cost may be proposed and sanctioned.
64.7.7.1	State Level	Per Month	50000	0.5	1		1		State Level: @ Rs. 50,000/Month (Rs. 50,000 x 12 months = Rs. 6 Lakhs) Budget Shifted to HSS-11 SI No. 194
64.7.7.2	District Level	Per Month	2500	0.025	314		314		District Level: Rs. 2500/Month per Block (Rs. 2500 x12 monthsx 314 Blocks = Rs. 94.20 Lakhs) Budget Shifted to HSS-11 SI No. 194
64.7.7.3	GFATM Project - Programme Administration Costs (PA)			0		-		-	Not proposed
64.7.7.4	Programme Administrative Costs			0		-		-	
64.7.7.5	Monitoring , Evaluation & Supervision & Epidemic Preparedness - Cost of NAMMIS	Per Case		0		-		-	Provision is being made in NHM PIP (under HSS component) for positioning of 1 DEO for web based reporting of EPI data through IHIP platform. Hence not proposed.
64.7.7.6	Travel related Cost (TRC) - GFATM	Per VBDS	2000	0.02	0	-	0	-	Budget shifted to SI No 64.2.2.9 (LQAS Related cost) as per Gol Recommendation
64.7.7.7	Maintenance cost of vehicles	Per unit	3000	0.03	30		30		Ongoing Activity: Maintenance cost of motor bikes provided under IMCP-3 for 30 VBDSs of non GFATM funded districts@ Rs.3000/- per annum x 30 VBDSs = Rs. 90,000. (unit cost proposed in parity with GFATM) Budget Shifted to HSS-11 SI No. 194
64.7.7.8	Epidemic preparedness & Response (Malaria)			0		-		-	Implemented under State funded scheme DAMaN
64.7.7.9	Monitoring , Evaluation & Supervision & Epidemic Preparedness - Cost of NAMMIS			0		-		-	Not Proposed
64.8	Support for implementation of NVBDCP in urban areas	Lump Sum	500000	5	5	25.00	5	25.00	Ongoing Activity: Budget Proposed as per last year's Approval Component: NUHM Detail proposal is placed at NVBDCP write-up Annexure-7 "NVBDCP activities in major urban areas"
65	Kala-azar					0.00		0.00	Case not reported in the state. Hence, no budget is proposed
65.1	Patient wage loss for VL and PKDL			0		0.00		-	
65.2	Kala-azar Case search/ Camp Approach: Mobility/POL/supervision			0		0.00		-	
65.3	ASHA incentive for VL, PKDL cases and ASHA incentive for IRS round during IRS			0		0.00		-	
65.4	Kala-azar: Operational cost for spray including spray wages			0		0.00		-	

Handwritten signature and date: 15/3/2024

NDLP-2 NVBDCP 2024-25									
S.No.	Scheme/ Activity	Approval in 2024-26							State's Remarks
		Unit of Measure	Unit Cost (Rs)	Unit Cost (Rs. Lakhs)	FY 2024-25		FY 2025-26		
					Quantity/ Target	Budget (Rs. Lakhs)	Quantity/ Target	Budget (Rs. Lakhs)	
65.5	Kala-azar: Training for spraying			0		0.00		-	
65.6	Spray Pumps & accessories			0		0.00		-	
65.7	Sub-national Disease Free Certification: Kala Azar			0		0.00		-	
65.8	IEC/BCC/Advocacy for Kala-azar			0		0.00		-	
65.9	Planning and M&E								
65.10	Monitoring & Evaluation (Kala Azar)			0		-		-	
66	AES/JE					102.45		102.45	
66.1	Acute Encephalitis Syndrome (AES)/ Japanese Encephalitis (JE): Rehabilitation Setup for selected endemic districts			0		0.00		-	Cases are managed at tertiary care hospitals that have all the required facilities and trained manpower. Hence not proposed.
66.2	ASHA Incentivization for sensitizing community for AES/JE	Per identified village for 3 months		0		0.00		-	There is no such provision for ASHA in ASHA Incentivization for sensitizing community for AES/JE
66.3	ASHA incentive for referral of AES/JE cases to the nearest CHC/DH/Medical College	Per Case	300	0.003	935	2.81	935	2.81	Ongoing Activity: Background: Early case management is important for AES/JE cases. It is proposed to give incentive to ASHA for early referral of cases. ASHA incentive for referral of AES/JE cases to the nearest CHC/DHH/Medical College is proposed for the ASHA. Proposal for Fy 2024-26: Rs. 300/Case for 935 predictive cases (Predictive AES cases are calculated by taking average of last 5 years reported AES Cases.) per Year



S.No.	Scheme/ Activity	Approval in 2024-26							
		Unit of Measure	Unit Cost (Rs)	Unit Cost (Rs. Lakhs)	FY 2024-25		FY 2025-26		State's Remarks
					Quantity/ Target	Budget (Rs. Lakhs)	Quantity/ Target	Budget (Rs. Lakhs)	
66.4	Acute Encephalitis Syndrome (AES)/ Japanese Encephalitis (JE): Operational costs for malathion fogging	Lumpsum	5661000	56.61	1	56.61	1	56.61	Ongoing Activity: Proposal:1 Operational cost for malathion fogging. Budget proposed: 1st Year(2024-25) Proposal: Rs. 5000/diesel or petrol(diluent) per fogging machine * 333 machines = Rs. 16.65 Lakhs 2nd Year(2025-26) Proposal: Rs. 5000/diesel or petrol(diluent) per fogging machine * 333 machines = Rs. 16.65 Lakhs Proposal:2 Wages for spray men (2/Fogging Machine) Background: During Outbreak of JE or where there is more number of clinical cases of JE reported, outdoor thermal fogging needs to be conducted in that area at an interval of 7 days to knock down infective vector & to reduce the transmission. In Odisha, as JE cases are sporadic, to conduct thermal fogging in reported areas 30 days has been proposed to cover the focal outbreak and/or to cover the JE transmission season for period of 3 months(Sep-Nov) Budget proposed: Rs. 200/person per day(2 persons/machine) for 30 days in a year(during transmission season/any sporadic outbreak) Proposal for Fy 2024-25: Rs. 200/person * 2 persons * 333 machines* 30 days = Rs. 39.96 lakhs Proposal for Fy 2025-26: Rs. 200/person * 2 persons * 333 machines* 30 days = Rs. 39.96 lakhs Total Budget Requirement for FY 2024-25: Rs. 56.61 Lakhs
66.5	Establishment of pediatric ICU in endemic districts			0.00		0.00		-	Not Proposed
66.6	Fogging Machine	Per Fogging Machine		0	0	0.00		-	Not Proposed
66.7	Procurement of Insecticides (Technical Malathion)	Per Liter	1000	0.01	1665	16.65	1665	16.65	Ongoing Activity: (Reflected under the Budget for Procurement done by States) Malathion technical is used for thermal fogging in outdoors during the JE outbreak. Last Year Consumption: 300 Liter Proposal for FY 2024-26: Rs. 1000 per liter x 5 liters per machine x 333 machines = Rs. 16.65 Lakhs per Year

D. B. G.
15/3/2024

NDLP-2 NVBDCP 2024-26									
S.No.	Scheme/ Activity	Approval in 2024-26							State's Remarks
		Unit of Measure	Unit Cost (Rs)	Unit Cost (Rs. Lakhs)	FY 2024-25		FY 2025-26		
Quantity/ Target	Budget (Rs. Lakhs)				Quantity/ Target	Budget (Rs. Lakhs)			
66.8	Payment to NIV towards JE kits at Head Quarter	Per kit	11150	0.1115	25	2.79	25	2.79	Background: Kind Grant to be supplied by GoI There are 10 JE sentinel site hospitals are functioning in the state along with 1 apex referral lab at RMRC, BBSR. Considering the increased number of sampling at apex referral lab. and SSH at AIIMS, BBSR & the kits having expiry of 6 months. Last Year Consumption: 20 IgM Kits Total 50 IgM kits are required in 2024-26 as part of central commodity(to be Provided by NIV Pune). 1st Year(2024-25) Proposal: 25 IgM Kits 2nd Year(2025-26) Proposal: 25 IgM Kits Budget: Rs. 11150/- per kit x 25 kits= Rs. 2.79 Lakhs No fund proposed
66.9	Capacity Building (AES/ JE)								
66.9.1	Clinical Management of JE(Medicine/ Pediatric Specialist/ treating Physicians)	Lumpsum	525000	5.25	1	5.25	1	5.25	Ongoing Activity: State Level Training: 1 day training on Clinical Management of JE(Medicine/ Pediatric Specialist/ treating Physicians) @Rs 1,25,000/batch for 1 batch @ 25/ batch= Rs. 1.25 Lakhs District Level Training: 1 day training on Clinical Management of JE(Medicine/ Pediatric Specialist/ treating Physicians) @Rs 25,000/batch for 1 batch @ 25/ batch x 16 identified priority districts= Rs. 4.00 Lakhs Proposal for FY 2024-26: 1.25 Lakhs + 4 Lakhs = Rs.5.25 Lakhs per Year
66.9.2	Training of LTs on Laboratory Diagnosis of JE	Per batch	25000	0.25	1	0.25	1	0.25	Ongoing Activity: Last year 18 LTs have taken training on lab diagnosis of JE at AIIMS Bhubaneswar. Proposal for FY 2024-26: 1 day training on LTs on Laboratory Diagnosis of JE @ Rs 25000/batch x 1 batch per Year
66.9.3	Training specific for JE prevention and management	Per batch	25000	0.25	30	7.50	30	7.50	Ongoing Activity: 1 day training of paramedics on JE Surveillance & prevention activities at district level Proposal for FY 2024-26: Rs 25000/batch x 30 batches= Rs. 7.50 Lakhs per Year



S.No.	Scheme/ Activity	Approval in 2024-26							
		Unit of Measure	Unit Cost (Rs)	Unit Cost (Rs. Lakhs)	FY 2024-25		FY 2025-26		State's Remarks
					Quantity/ Target	Budget (Rs. Lakhs)	Quantity/ Target	Budget (Rs. Lakhs)	
66.9.4	Other Charges for Training /Workshop Meeting (AES/ JE)	Lumpsum	400000	4	1	4.00	1	4.00	Ongoing Activity: Proposal:1 AES/JE Workshop Fund proposed as per last year's approval Within a span of 8 years JE reported in the state from 1 district Malkangiri to all 30 district till date, either in sporadic or outbreak form portraying the endemicity of disease burden in the state. 24 districts are under vaccination. In the current scenario, a workshop may be planned for bringing the district VBD unit, veterinary wings, ICMR collaborated organisations, experts on AES/JE of National/Intl. reputed into a common platform to interact and share their expertise on the disease dynamics and to review the state's strategy for prevention and control of JE, to ensure effective surveillance following national guideline to get any EWS and its response to contain any outbreak. @Rs. 4,00,000 proposed. Budget requirement: Rs. 4.00 Lakhs Lumpsum Proposal:2 Sensitization of GKS members and community volunteers including ASHA As per cost norms PIP 2022-24, there is fund provision for Sensitization of GKS (VHSNC) members and community volunteers including ASHA at sub centre level @Rs. 500/SC for 4586 subcenters of 16 identified districts based on the cases load of JE Budget requirement:Rs. 500 x 4586 SCs = Rs. 22.93 Lakhs, to met out of VHSNC
66.10	Operational Research - AES/ JE	Lumpsum		0		0.00		-	Implementing Agency: Operational Research cum intervention project on Epidemiological & Entomological factors of JE Outbreak by any ICMR Institute having expertise- ICMR to take up the activity out of its own fund.
66.11	Strengthening of Sentinel sites which will include Diagnostics and Case Management, supply of kits by GoI			0		0.00		-	Not proposed
66.12	IEC/BCC specific to J.E. in endemic areas								
66.12.1	Mass Media								
66.12.1.1	Publicity through Print Media	Per Advertisement	110000	1.1	6	6.60	6	6.60	Ongoing Activity: Background: In odisha, JE though reported sporadically but mostly report during the post monsoon season, hence to being the awareness in community publication through print media may be made during post monsoon/just prior to JE transmission season(Sep-Nov). Proposal for FY 2024-26: Cost of one time advertisement for color Quarter page In 1 leading news daily is Rs. 1.10 Lakhs Timing: 3 add per Annum in 2 leading news daily proposed per Year
66.12.2	Mid media & IPC								
66.12.2.1	Sensitization of GKS members and community volunteers at sub centre level	Per SC	600	0.006		-		-	Not Proposed
66.12.3	Planning and M&E								
66.12.3.1	Monitoring and supervision (JE/ AE)			0		-		-	If required, cost towards monitoring & supervision will be met out of regular monitoring cost.

J. B. Singh
15/3/2024

S.No.	Scheme/ Activity	Approval in 2024-26							
		Unit of Measure	Unit Cost (Rs)	Unit Cost (Rs. Lakhs)	FY 2024-25		FY 2025-26		State's Remarks
					Quantity/ Target	Budget (Rs. Lakhs)	Quantity/ Target	Budget (Rs. Lakhs)	
66.12.4	Printing								
66.12.4.1	Any other (please specify)	Lumpsum	42400	0.424		-		-	Ongoing Activity: 1. Printing of AES case register As per national guideline JE/AES NVBDCP GoI, all AES case must be reported under AES surveillance in the state. It is revealed that AES cases are not either recorded and/or reported from DHHs/MCHs with maintenance of date/area wise AES cases which could help the periodical screening of JE cases. Non availability of these data does not give any guidance to state to know the actual disease burden. Hence Printing of AES case register is required to maintain in the pediatric and medicine ward of each DHHs, SDHs &MCHs of the state. Proposal for FY 2025-26: AES Case Register((@Rs. 200/Register) Budget Breakup: a. Rs. 200/Register * 5 Registers/MCH * 7 MCHs = Rs. 7000 b. Rs. 200/Register * 3 Registers/DHH * 37 DHHs = Rs. 22200 c. Rs. 200/Register * 2 Registers/SDH * 33 SDHs = Rs. 13200 Budget Proposed: Rs. 42,400 Budget Shifted to HSS-11 SI No 194
67	Dengue & Chikungunya					848.12		848.12	
67.1	Dengue & Chikungunya: Case management	Lumpsum	314000	3.14	1	3.14	1	3.14	<p>Ongoing Activity:</p> <p>Background:</p> <p>Efficient case management requires proper and timely diagnosis. For dengue and Chikungunya, ELISA based diagnosis is the confirmatory method of diagnosis. This facility is available at 38 sentinel sites confined to DHHs, MCHs and RMRC. It is therefore necessary to send blood serum samples of suspected dengue/chk cases to the sentinel site laboratory.</p> <p>Proposal for FY 2024-26:</p> <p>1. Serum transportation: Dengue has become perennial public health problem in Odisha. Dengue upsurges and outbreaks are reported from various parts of the state frequently last 5 years. It is an unpredictable disease in the state and having reported from various eco geographical settings and previously considered low risk areas. Prevention and control of dengue / chikungunya is possible only through timely diagnosis followed by control measures. Under such circumstances to ensure the timely diagnosis of suspected dengue/ chikungunya cases to the nearest SSL serum transportation cost is proposed. cost is proposed which is to be kept at district level,</p> <p>to be given to the serum transporter for ta/da etc. @ Rs. 1000/- per block x 314 blocks= Rs. 3.14 Lakhs proposed per Year</p> <p>2. Case Management: Training on Clinical Management of dengue and chikungunya has been proposed under Management of DF/DHF/DSS for Dengue, Chikungunya(Medicine & Pediatric Specialist)</p>

D. B. S.
15/8/2024

NDLP-2, NYBDLP 2024-25									
S.No.	Scheme/ Activity	Approval in 2024-26							State's Remarks
		Unit of Measure	Unit Cost (Rs)	Unit Cost (Rs. Lakhs)	FY 2024-25		FY 2025-26		
Quantity/ Target	Budget (Rs. Lakhs)				Quantity/ Target	Budget (Rs. Lakhs)			
67.2	ASHA Incentive for Dengue and Chikungunya	Per ASHA	1000	0.01	49990	449.91	49990	449.91	Ongoing Activity: Background: ASHA at village level engaged for awareness creation and source reduction activities. There is need of intensive source reduction drive during peak transmission season as a preventive measure. ASHA Incentive provision for 5 months @Rs. 200 per month (Rs.1/- per house for maximum 200 houses per month) total Rs. 1000/- per ASHA during peak transmission season is proposed for all districts of the State Proposal for FY 2024-26: Rs. 200 per month per ASHA x 5 months x 49990 ASHAs = Rs. 499.90 Lakhs, budgeted 90% looking into last year's expenditure (reported expenditure 87%) proposed per Year
67.3	Dengue & Chikungunya: Vector Control, environmental management	Per Volunteer	12600	0.126	670	84.42	670	84.42	Ongoing Activity: Background: Intervention of Domestic Breeding Checkers(Dengue volunteers in Odisha) have been found beneficial in containing dengue in affected areas in minimum possible time. It is proposed to have dengue volunteer engaged for anti-dengue cleaning and sensitizing activities Proposal for FY 2024-26: Rs 280 per day per Dengue volunteer x 15 days a month x 3 month x 670 Dengue Volunteer.= Rs. 84.42 lakhs proposed per year
67.4	Dengue Ns1 antigen & IgM kit	Per Unit	3500	0.035	1430	50.05	1430	50.05	Ongoing Activity: Background: Dengue is reported in the state almost through out the year with higher case reporting in transmission months. With increased awareness in the community the no of tests increase each year. It is therefore required to keep the sentinel site laboratories in readiness to serve the emergency need of dengue diagnosis. Last Year Consumption: 812 Kits Proposal 1: Cash Grant Dengue NS1 kits are proposed basing on the following calculation: SCBMCH = 200 Kits; Capital Hospital = 300 Kits & Tertiary care Hospital @50 kits x 5 facilities= 250; other 34 Sentinel site laboratories @20 kits each= 680; Total requirement for FY 2024-25: Rs. 3500 Per Kit x 1430 kits= Rs. 50.05 Lakhs proposed per Year Proposal 2: Kind Grant Dengue IgM Kit to be supplied by Govt. of India through NIV Pune for ELISA based IGM Dengue & Chikungunya Test Kit in Kind Grant Requirement: Dengue IgM 150 kits, Chikungunya IgM: 20 kits (Total: 170 Kits)

D. B. G.
15/8/2024

S.No.	Scheme/ Activity	Approval in 2024-26							State's Remarks
		Unit of Measure	Unit Cost (Rs)	Unit Cost (Rs. Lakhs)	FY 2024-25		FY 2025-26		
					Quantity/ Target	Budget (Rs. Lakhs)	Quantity/ Target	Budget (Rs. Lakhs)	
67.5	Temephos & non polluted water	Lumpsum	5370000	53.7	1	53.70	1	53.70	Ongoing Activity: Background: Larval source management can be done by application of larvicide. Temephos & Diflubezurion are recommended by NCVBDC. Last Year Consumption: 3860 Liter Proposal for FY 2024-25: Proposed for 20 erstwhile NFCP units/districts , 5 Municipal Corporation coming under said 20 NFCP districts. 1. Temephos: 100 Liter per district for 20 NFCP Unit Districts, 20 Liter per district for other 10 District ,1200 Ltrs per MCs for 2 MCs (Cuttack & BBSR) and 500 Ltrs for 3 other MCs Budget requirement : Rs. 700 per liter x 6100 Ltrs = Rs. 42.70 lakhs 2. Diflubezurion: 1000 Kg for 5 Municipality Corporation (350 Kg for BMC, 350 Kg for CMC, 100 Kg each for Other municipalities) Budget Requirement : Rs. 1100 per Kg x 1000 Kgs = Rs. 11.00 lakhs Total Budget: Rs. 53.70 Lakhs
67.6	Pyrethrum extract 2% for space spray	Per liter	1100	0.011	6000	66.00	6000	66.00	Ongoing Activity: Background For immediate reduction of vector density indoor space spray is recommended. Pyrethrum extract 2% approved by NCVBDC for this purpose. Last Year Consumption: 4750 Liter Proposal for FY 2024-26: Pyrethrum extract 2% for space spray will be used for fogging operations in 5 Municipality Corporations on regular basis and for the districts to prevent , control and manage VBD outbreaks. Budget requirement : Rs. 1100 per liter x 6000 Ltrs = Rs.66.00 lakhs proposed per year
67.7	Test kits (Nos.) to be supplied by GoI (kindly indicate numbers of ELISA based NS1 kit and Mac ELISA Kits required separately)	Per kit		0		0.00		-	
67.8	Training / Workshop (Dengue and Chikungunya)								
67.8.1	Management of DF/DHF/DSS for Dengue, Chikungunya(Medicine & Pediatric Specialist) for 1 day @ 25 per batch at State level	Per batch	125000	1.25	2	2.50	2	2.50	Ongoing Activity: Background: As the dengue transmission has become perennial and there is increase in cases of dengue in the state. It is necessary to train the medicine & pediatric specialists on clinical case management of dengue to reduce mortality. Proposal for FY 2024-26: 1 day training of Medical Officers @Rs 1,25,000/batch for 2 batches proposed per year Fund proposed as per last year's approval



NDCP-2 NVBDCP 2024-26									
S.No.	Scheme/ Activity	Approval in 2024-26							
		Unit of Measure	Unit Cost (Rs)	Unit Cost (Rs. Lakhs)	FY 2024-25		FY 2025-26		State's Remarks
Quantity/ Target	Budget (Rs. Lakhs)				Quantity/ Target	Budget (Rs. Lakhs)			
67.8.2	Training of insect collectors ,NFCP Workers & Health Workers and NVBDCP staff on Dengue Prevention By conducting Larval surveillance and doing anti larval measures at State level	Per batch	35000	0.35	2	0.70	2	0.70	Ongoing Activity: Background: As the dengue transmission has become perennial and there is increase in cases of dengue in the state. It is necessary to train insect collectors ,NFCP Workers & Health Workers and NVBDCP staff on Dengue Prevention By conducting Larval surveillance and doing anti larval measures Proposal for FY 2024-26: 1 day Sensitisation of Insect Collector, NFCP workers & HWs & NVBDCP Staff on dengue prevention & control- @ Rs 35000/batch for 2 batches proposed per Year
67.8.3	Training of LTs on Laboratory Diagnosis of Dengue	Per batch	25000	0.25	1	0.25	1	0.25	Ongoing Activity: Background: To Strengthen the Lab. based surveillance Training and capacity building of LTs/ SSMTC on Laboratory Diagnosis of Dengue is required. Achievement: Two batches of training is completed during 2022-24 Proposal for FY 2024-26: One batch of refresher training is proposed in FY 2024-25 on current trends and practices of lab diagnosis of dengue@ Rs 25000/batch x 1 batch proposed per Year Batch Size: @25/ batch
67.9	Apex Referral Labs recurrent	Lumpsum	300000	3	1	3.00	1	3.00	Ongoing Activity: Funds proposed for RMRC, Bhubaneswar as per guidelines
67.10	Sentinel surveillance Hospital recurrent	Per unit	100000	1	41	41.00	41	41.00	Ongoing Activity:(Revised as recommended by NCVBDC) Proposal 1: State has 39 identified SSHs , accordingly budget @ Rs. 1.00 lakhs/ per unit is proposed for annual contingency grant. Budget Requirement: Rs. 1,00,000 per SSH x 39 SSHs = Rs. 39.00 Proposal 2: proposal for Two new dengue SSH for BMC area will be sent to NCVBDC. @ Rs. 1.00 Lakhs per unit x 2 units= Rs. 2.00 Lakhs Total Budget Proposed for FY 2024-25:Rs. 41.00 Lakhs Detail proposal is placed at NVBDCP write-up Annexure- 4"Additional Dengue Testing laboratory"
67.11	ELISA facility to Sentinel Surveillance Hospital/ Laboratories			0		0.00		-	Already provisioned under State Budget
67.12	IEC/BCC for Social mobilization (Dengue and Chikungunya)								
67.12.1	Mass Media								
67.12.1.1	TV (Local channels)	Per Minute	171100	1.711	15	25.67	15	25.67	Telecast during Anti Dengue month (July)- Advertisement in the DD & 11 local channels @ Rs. 1.71 Lakhs per minute Telecast Time - 15 mins /Annum
67.12.1.2	Advertisement through AIR channels	Per Minute	60000	0.6	10	6.00	10	6.00	Broadcast during Anti Dengue month (July) Airing time- 10 mins / Annum
67.12.1.3	Advertisement through FM Channels	Per Minute	6500	0.065	100	6.50	100	6.50	Broadcast during Anti Dengue month (July) Airing Time - 100 mins / Annum
67.12.1.4	Advertisement through Community Radio	Per Minute	4600	0.046	100	4.60	100	4.60	Broadcast during Anti Dengue month (July) Airing Time - 100 mins / Annum

Handwritten signature and date: 15/3/2024

S.No.	Scheme/ Activity	Approval in 2024-26							State's Remarks
		Unit of Measure	Unit Cost (Rs)	Unit Cost (Rs. Lakhs)	FY 2024-25		FY 2025-26		
					Quantity/ Target	Budget (Rs. Lakhs)	Quantity/ Target	Budget (Rs. Lakhs)	
67.12.1.5	Publicity through Print Media	Per paper advt.	110000	1.1	12	13.20	12	13.20	Ongoing Activity: Cost of one time advertisement for color Quarter page In 1 leading news daily is Rs. 1.10 Lakhs Timing: 12 add per Annum
67.12.2	Mid media & IPC								
67.12.2.1	Observation of Anti Dengue Month	Per District	15000	0.15	30	4.50	30	4.50	Ongoing Activity: Plan: Sensitisation meeting at district level with key stakeholders from line Deptt. RS. 5000/District for Observance of National Dengue Day & Rs. 10000/District for Anti Dengue Month Campaign
67.12.2.2	Observation of Anti Dengue Month	Per Block	2000	0.02	314	6.28	314	6.28	Ongoing Activity: Plan: Sensitization at Block level with key stakeholders from line Deptt. RS. 2000/Block for 314 blocks
67.12.2.3	Sensitization of GKS members	Per SC	600	0.006		-		-	Ongoing Activity: GKS/ VHSNC fund to be utilised
67.12.2.4	Printing of Leaflets	Per Leaflet	1	0.00001	1000000	10.00	1000000	10.00	Ongoing Activity: For Community Level Sensitization
67.12.2.5	Printing of Poster	Per Poster	6	0.00006	100000	6.00	100000	6.00	Ongoing Activity: For Community Level Sensitization
67.12.2.6	FAQ Booklet on Dengue	Per Booklet	15	0.00015	25000	3.75	25000	3.75	New Activity: Background: It is one of the basic communication materials for the service providers for sensitization of the community. The Book contains the frequently asked questions about basics of Dengue, its containment , severity etc. The book will also serve as training material for frontline workers and volunteers. The FAQ was printed 5-6 years back so it need to be re-printed and made available to HWs, Health Supervisors etc. Proposal for FY 2024-25: A total of 25000 such FAQs proposed to be printed with an estimated budget of 3.75 lakhs proposed per Year
67.12.2.7	Flashcard on Dengue	Per Flash Card	5	0.00005	49000	2.45	49000	2.45	New Activity: Background: Flashcards help the service provider to engage in active recall or a process wherein community actively engage in learning for prevention and control of Dengue. As there is no specific medicine for Dengue, prevention is always a noble process to prevent and control Dengue. The Flash card considered to be an effective communication materials for generating awareness among the community by stimulating memories and creating lasting connections to the material. Flashcards, with images as well as words helps improve active recall and improved inter personal communication. Proposal for FY 2024-26: Budget proposed @Rs. 5/- per Flas card x 49000 number of flash card = Rs.2.45 lakhs proposed per Year

D. B. G.
15/3/2024

S.No.	Scheme/ Activity	Approval in 2024-26							
		Unit of Measure	Unit Cost (Rs)	Unit Cost (Rs. Lakhs)	FY 2024-25		FY 2025-26		State's Remarks
					Quantity/ Target	Budget (Rs. Lakhs)	Quantity/ Target	Budget (Rs. Lakhs)	
67.12.2.8	Dengue Ratha	Per District	10000	0.1	30	3.00	30	3.00	New Activity: Background: In order to reach a large group of people with specific set of Message, NVBDCP Odessa relies on Mid Media tools such as dedicated IEC vans. These IEC vans are largely used to carry messages in local language and the dissemination is facilitated by trained facilitator who engages audiences through discussions and spate of other activities. The Rath will be equipped with audio messages played during the movement. Proposal for FY 2024-26: Budget proposed @ Rs10,000 per district x 30 districts= Rs. 3.00 lakhs proposed per Year
67.12.2.9	Display of Sun board in Health Wellness Center	Per Board	600	0.006		-		-	To be met out of Branding cost of HWCs
67.12.2.10	Advocacy at State Level (National Dengue Day)	Lumpsum	150000	1.5	1	1.50	1	1.50	Observance of National Dengue Day on 16th May Rs.100000 for National Dengue Day and 50,000 for Anti Dengue Month Campaign at State Level
67.12.2.11	Inter-sectoral convergence			0		0.00		-	Non Budgeted Activity: This can be addressed by the DTTF & BTTF meetings to be held at district & block levels, respectively
67.13	Planning and M&E								
67.13.1	Monitoring/supervision and Rapid response (Dengue and Chikungunya)			0		-		-	If required, cost towards monitoring & supervision will be met out of regular monitoring cost.
67.13.2	Epidemic preparedness (Dengue & Chikungunya)			0		-		-	If required, cost towards Epidemic preparedness (Dengue & Chikungunya) will be met out of regular monitoring cost.
68	Lymphatic Filariasis					1882.90		1507.41	For Fy 2024-25 252 IUs of 19 District are proposed for MDA & NBS 13 Ius of 4 Districts proposed for Pre TAS 33 EU of 12 Districts are Proposed for TAS/IIS For 2025-26: 149 IUs of 18 District are proposed for MDA & NBS 87 Ius of 9 Districts proposed for Pre TAS 7 EU of 5 Districts are Proposed for TAS/IIS Detail list of institutions is attached at NVBDCP Write-up Annexure-5 "LF DETAILS"
68.1	Morbidity Management & Disability Prevention Kit	Per Case	500	0.005	67117	335.585	67117	335.59	Ongoing Activity: Background: LF induced morbidity is irreversible causes of economic deprivation, disability and social stigma. Under such circumstances, it is paramount to alleviate the suffering of the patient through morbidity management. Hence, it is proposed for MMDP kit for all the reported morbidity cases of all 30 districts. MMDP kit worth Rs. 500/- will be procured for filaria Morbidity case for individual patient care. Each patient will be sensitized by ANM using the tablets before handing over the MMDP kit to the patient. Proposal for FY 2024-26:

D. B. G.
15/3/2024

NDLP-2 NVBDCP 2024-25									
S.No.	Scheme/ Activity	Approval in 2024-26							State's Remarks
		Unit of Measure	Unit Cost (Rs)	Unit Cost (Rs. Lakhs)	FY 2024-25		FY 2025-26		
					Quantity/ Target	Budget (Rs. Lakhs)	Quantity/ Target	Budget (Rs. Lakhs)	
68.2	Hydrocelectomy	Per Case	750	0.0075	6000	45.00	2000	15.00	Ongoing Activity: Background: Morbidity management is one of the criteria for elimination of Lymphatic filariasis. Hydrocelectomy is one of the component of morbidity management services. Current Status: 8000 pending Cases Proposal for FY 2024-26: Budget Proposed @ 750/- per case x 6000 cases = Rs.45.00 lakhs proposed per Year
68.3	Honorarium to Drug Administrator for Administration of Drugs	Per DA	600	0.006	109439	656.63	62628	375.77	Ongoing Activity: Background: LF is one of the major vector-borne parasitic diseases existing in Odisha causing morbidity. The transmission control of LF is based on the MDA of annual single dose of the anti-filarial drugs to the entire population under risk. Currently 19 districts comprising 252 Implementation Units (IU) (Balasore, Bolangir, Cuttack, Kalahandi, Kandhamal, Khurda, Nayagarh, Rayagada, Angul, Bargarh, Dhenkanal, Ganjam, Jajpur, Jharsuguda, Keonjhar, Mayurbhanj, Sambalpur, Sonepur & Sundergarh) having population of 22799830 are proposed under MDA to protect the high-risk population. Drug Administrators (DAs) (including ASHA) plays the most important role in the effective drug compliance in the community. As per national MDA guidelines one DA is required to cover 250 number of community members. Additional DA required for mobile team & MDA corner. Additional DA requirement calculated by taking 20% of population divided by 250. The proposal of number of DA is made accordingly. Proposal for FY 2024-26: Budget Proposed for the DA for administration of drug @ 600/- per DA as
68.4	Honorarium to Supervisor	Per Supervisor	300	0.003	10945	32.84	62629	187.89	Ongoing Activity: Background: To monitor and supervise effective and desired drug administration, drug side reaction, management per 10 DA one super visor is proposed for MDA districts. Budget Proposed for FY 2024-26: Hon.to super visor @Rs.300/-per supervisor

D. B. G.
15/3/2024

S.No.	Scheme/ Activity	Approval in 2024-26							
		Unit of Measure	Unit Cost (Rs)	Unit Cost (Rs. Lakhs)	FY 2024-25		FY 2025-26		State's Remarks
					Quantity/ Target	Budget (Rs. Lakhs)	Quantity/ Target	Budget (Rs. Lakhs)	
68.5	Additional HR for Monitoring & Social Mobilization	Per District	1395000	13.95	19	265.05	18	251.10	New Activity: Background: The activity has been starting from this year in 11 MDA – IDA districts as per the recommendation of Ministerial Steering Groups(MSG) of GoI. The MSG has recommend to keep additional HR at district, Block, Panchayat and Village level. But, in our state we had provisioned the addl. HR manpower in big districts and Panchayat level . in 2024-25 and 2025-26, it is proposed to keep the addl HR manpower at the district level in 4 big districts i.e. Ganjam, Mayurbhanja, Cuttack and Sundargarh. For two panchayat, it is being proposed to keep one social mobilize. Further, it proposed to extend the provision to the municipal corporation level as there are issues of drug consumption due to lack of social mobilization. It is proposed to keep one person for every two wards. Budget revised @ Rs. 13.95 Lakhs per districts x for 19 districts in 2024-25 & for 18 districts in 2025-26 as per recommendation of NPCC. N.B. The budget will be reallocated to the districts as per requirement basing upon the result of pre TAS/ NBS.
68.6	ASHA incentive for one time line listing of Lymphoedema and Hydrocele cases in non-endemic dist.			0		0.00		-	Not proposed as the activity is already done in non-endemic districts in 2016.
68.7	DEC 100 mg tablets			0		0.00		-	GoI to provide in kind. For Fy 2024-25: DEC requirement of the State: 56999575 MDA eligible population of the State is 22799830 DEC drug requirement is Eligible population X 2.5 (22799830 X 2.5= 56999575) Budget: (0.0934 paisa * 22799830 * 2.5 Lakh Population) = Rs. 110.23 Lakhs For Fy 2025-26: DEC requirement of the State: 32616835 MDA eligible population of the State is 13046734 DEC drug requirement is Eligible population X 2.5 (13046734 X 2.5= 32616835) Budget: (0.0934 paisa * 13046734 * 1.3 Lakh Population) = Rs. 63.08 Lakhs
68.8	Albendazole 400 mg tablets			0		0.00		-	GoI to provide in kind. For Fy 2024-25: Albendazole requirement of the State: 22799830 MDA eligible population of the State is 22799830 Albendazole drug requirement is Eligible population X 1 (22799830 X 1= 22799830) For Fy 2025-26: Albendazole requirement of the State: 13046734 MDA eligible population of the State is 13046734 Albendazole drug requirement is Eligible population X 1 (13046734X 1= 13046734)

D. B. Singh
15/3/2024

S.No.	Scheme/ Activity	Approval in 2024-26							
		Unit of Measure	Unit Cost (Rs)	Unit Cost (Rs. Lakhs)	FY 2024-25		FY 2025-26		State's Remarks
					Quantity/ Target	Budget (Rs. Lakhs)	Quantity/ Target	Budget (Rs. Lakhs)	
68.9	Ivermectin 3mg			0		0.00		-	Gol to provide in kind. For Fy 2024-25: Ivermectin requirement of the State: 45119260 IDA eligible proposed population of 11 districts namely Angul, Bargarh, Dhenkanal, Ganjam, Jajpur, Jharsuguda, Keonjhar, Mayurbhanj, Sambalpur, Sonapur & Sundergarh is 18047704 ivermectin drug requirement is Eligible population X 2.5 (18047704 X 2.5= 45119260) For Fy 2025-26: Ivermectin requirement of the State: 22559630 IDA eligible proposed population of 11 districts namely Angul, Bargarh, Dhenkanal, Ganjam, Jajpur, Jharsuguda, Keonjhar, Mayurbhanj, Sambalpur, Sonapur & Sundergarh is 9023852 ivermectin drug requirement is Eligible population X 2.5 (9023852 X 2.5= 22559630)
68.10	Training & Capacity Building (Lymphatic Filariasis)								
68.10.1	Training of DMO/VBDC/MTS at district level(Block+Urban Area)	30 Per Batch	30000	0.3	46	13.80	31	9.30	Ongoing Activity: Budget Revised as per recommendation of NPCC Background: In view of elimination drive capacity building of key staff is extremely important to attain the desired output at grass root level hence budget is proposed. District level training to be conducted for MO, AYUSH MO, PHEO, BPM, VBDS who will act as block/ IU level trainer. Training load is calculated @ 5 participants per IU for 252 IUs. Total amount recommended by Gol @ Rs. 60,000/- per dist x 19 districts= Rs. 11.40 Lakhs Budget @ Rs. 30,000/- per batch x 46 batches = Rs. 13.80 Lakhs is proposed for Fy 2024-25 as per OSH&FWS, Odisha Norms For FY 2025-26, Rs.30,000 per batch x 31 batches= Rs. 9.31 lakhs Batch size: 30 per batch
68.10.2	Training of Paramedicals								Ongoing Activity with revised unit No. Proposal for 2024-25: 1. Training of Paramedical batch on ELF, MDA, MMDP at Block/ IU level @ 1 batch per IU for 252 IUs. Budget requirement @ Rs. 25000/- per Batch x 252 batches= Rs. 63.00Lakhs
68.10.2.1	Training of Paramedical batch on ELF, MDA, MMDP at Block/ IU level	Per Batch	25000	0.25	252	63.00	149	37.25	2. Training of lab technicians on filaria microscopy at state level Budget requirement @ Rs. 1,76,000/batch x 3 batches = Rs. 5.28 Lakhs Total Budget Proposed for Fy 2024-25: Rs. 68.28 lakhs Proposal for 2025-26: 1. Training of Paramedical batch on ELF, MDA, MMDP Budget requirement @ Rs. 25000/- per Batch x 149 batches= Rs. 37.25 Lakhs
68.10.2.2	Training of lab technicians on filaria microscopy at state level	Per Batch	176000	1.76	3	5.28	3	5.28	2. Training of lab technicians on filaria microscopy at state level Budget requirement @ Rs. 1,76,000/batch x 3 batches = Rs. 5.28 Lakhs Total Budget Proposed for Fy 2025-26: Rs. 42.53 lakhs

[Handwritten signature]
15/3/2024

S.No.	Scheme/ Activity	Approval in 2024-26							State's Remarks
		Unit of Measure	Unit Cost (Rs)	Unit Cost (Rs. Lakhs)	FY 2024-25		FY 2025-26		
					Quantity/ Target	Budget (Rs. Lakhs)	Quantity/ Target	Budget (Rs. Lakhs)	
68.10.3	Training of Drug Administrators	Per DA	200	0.002	120382	240.76	68890	137.78	Ongoing Activity with revised unit No. Training to be provided to DA & Supervisor
68.10.4	Sensitization of IMA/IAP	Per District	10000	0.1	30	3.00	30	3.00	
68.10.5	State TOT on MDA	Lumpsum	300000	3	2	6.00	2	6.00	New Activity: Background: It is one of important activity of MDA programme as training for is like cascade manner. So state level ToT is a must for the MDA programme . It Provides training/orientation to district level officials on MDA. As MDA is implemented in two rounds(i.e DA round & IDA Round), so two batches proposed. MMDP training will also be integrated with this. Proposal for FY 2024-26: Rs. 3 Lakhs/ Batch * 2 Batch= Rs. 6Lakh is proposed per Year
68.10.6	Microfilaria Survey - Lymphatic Filariasis	Per Unit	7500	0.075	252	18.90	245	18.38	Ongoing Activity: Background: Night Blood Survey is a mandatory activity to check the transmission in the community. It is an important indicator to access the quality of previous round of MDA and the necessity of further round of MDA. This activity must be carried out prior to MDA in all the 252 implementation units of 19 LF endemic districts. Proposal for FY 2024-25: Rs. 7500/IU x 252 IUs = Rs. 18.90 lakhs Proposal for 2025-26: This activity must be carried out prior to MDA in all the 245 implementation units of 18 LF endemic districts @Rs. 7500/IU x 245 IUs = Rs. 18.38 lakhs
68.10.7	Monitoring & Evaluation (Post MDA assessment by medical colleges (Govt. & private)/ICMR institutions)	Per IU	35000	0.35	19		18		Ongoing Activity: Background: 19 districts are proposed for MDA in continuation to this for Post MDA assessment by external agency such as medical college/ICMR Institutions are paramount important to identify and understand the actual coverage and compliance of MDA and to identify the gaps in the programme. Proposal for FY 2024-25: Rs. 35,000/- per district x 19 MDA districts= Rs. 6.65 Lakhs Proposal for FY 2025-26: Rs. 35,000/- per MDA district for 18 MDA districts.= Rs. 6.30 lakhs Budget Shifted to HSS-11 SI No. 194

D. B. G.
15/8/2024

S.No.	Scheme/ Activity	Approval in 2024-26								State's Remarks
		Unit of Measure	Unit Cost (Rs)	Unit Cost (Rs. Lakhs)	FY 2024-25		FY 2025-26			
					Quantity/ Target	Budget (Rs. Lakhs)	Quantity/ Target	Budget (Rs. Lakhs)		
68.10.8	Additional MF Survey	Per IU	12600	0.126	13	1.64	87	10.96	Ongoing Activity: Budget revised as per recommendation of NPCC Background: Pre TAS night blood survey is one of the criteria for elimination certification. Proposed for 13 Implementation Units (IUs) of 4 districts namely Balasore,Nayagarh, Cuttack, Khurda. Proposal for FY 2024-25: Rs. 12600 (per unit-IU) X 13 IUs of 4 district = Rs. 1.64 Lakhs Proposed for FY 2025-26: 87 Implementation Units (IUs) of 9 districts namely Kandhamal, Ganjam, jajapur, Jharsuguda, Keonjhar, Mayurbhanj, Sambalpur, Sonepur & Sundergarh @ Rs. 12600 (per unit-IU) as per unit cost approval given by Gol for Fy 2024-25 X 87 IUs of 9 district = Rs. 10.96 Lakhs	
68.10.9	FTS Survey								Ongoing Activity: Budget Revised as per recommendation of NPCC Background: Under block strategy, TAS/IIS at community level is the crucial method for assessing the quality of the MDA & elimination certification. One Evaluation Unit (EU) per 5 lakh population . Proposal for FY 2024-25: 1. Rs. 1.50 lakhs per DA EU x 29 EUs= Rs. 43.50 Lakhs 2. Rs. 2.625 Lakhs per IDA EU x 4 EUs= Rs. 10.50 Lakhs Total Rs. 54.00 Lakhs proposed as per recommendation of NPCC	
68.10.9.1	For DA Evalution unit	Per unit	150000	1.5	29	43.50	7	10.50	Proposal for FY 2025-26: 1. Rs. 1.50 lakhs per DA EU x 7 EUs= Rs. 10.50 Lakhs Total Rs. 10.50 Lakhs proposed as per recommendation of NPCC	
68.10.9.2	For IDA Evalution unit	Per unit	262500	2.625	4	10.50	0	-		
68.10.10	LY & Hy Survey in 350 dist.	Lumpsum		0		0.00		-	Not Proposed	
68.10.11	Mf Survey in Non- endemic dist.			0		0.00		-	Not Proposed	
68.10.12	ICT survey in 200 dist.			0		0.00		-	Not Proposed	
68.10.13	Post-MDA surveillance	Per District	70000	0.7	9	6.30	11	7.70	Ongoing Activity: Background: It is an important activity to access the MDA coverage by academic institutions such as medical colleges & RMRC. 9 districts under post MDA surveillance (Koraput, Kendrapada, Bodh, Puri, Malkangiri, Nabarangpur, Gajapati, Deogarh & Jagatsingpur) Proposal for FY 2024-25: Rs. 70,000/District x 9 districts = Rs. 6.30 Lakhs Proposal for FY 2025-26: 11 districts under post MDA surveillance (Koraput, Kendrapada, Bodh, Balasore, Bhadrak, Puri, Malkangiri, Nabarangpur, Gajapati, Deogarh & Jagatsingpur) @Rs. 70,000/ District x 11 districts = Rs. 7.70 Lakhs	
68.10.14	FTS Cost			0		0.00		-	Not Proposed	

2.2/4
15/3/2024

S.No.	Scheme/ Activity	Approval in 2024-26							
		Unit of Measure	Unit Cost (Rs)	Unit Cost (Rs. Lakhs)	FY 2024-25		FY 2025-26		State's Remarks
					Quantity/ Target	Budget (Rs. Lakhs)	Quantity/ Target	Budget (Rs. Lakhs)	
68.10.15	Sub-national Disease Free Certification: Lymphatic Filariasis	Lumpsum	1000000	10	1	10.00		-	Ongoing activity: Proposal for FY 2024-25: 1. Award 1: Rs. 5 lakh to the district for getting less than 1 MF rate in TAS 1 and stopping MDA - No qualifiers 2. Award 2: Rs. 5 lakh to the district for maintaining <1 MF rate for 3 and more consecutive years and clearing TAS2 (Qualified districts namely Deogarh & Jagatsinghpur) 3. Award 3: Rs. 50 Lakhs to the state for getting to <1% mf rate in TAS-3 (TAS 3 cleared districts are Boudh, Malkangiri, Gajapati, Puri, Nabarangpur. 50 lakhs per unit is proposed. To ensure 100% clearance of backlog hydrocele cases a special innovative proposal is submitted for approval) - Out of 27 identified LF endemic districts till date 7 districts have cleared TAS 3, hence State is yet to qualify.
68.11	Specific IEC/BCC for Lymphatic Filariasis at State, District, PHC, Sub-centre and village level including VHSC/GKs for community mobilization efforts to realize the desired drug compliance of 85% during MDA								Budget Revised as per recommendation of NPCC
68.11.1	Mass Media								Ongoing Activity:
68.11.1.1	Advertisement in TV (Local channels)	Per Minute	171100	1.711	8	13.69	8	13.69	Advertisement in the DD & 11 local channels @ Rs. 1.71 Lakhs per minute Telecast Time - 8 mins /Annum
68.11.1.2	Advertisement through AIR channels	Per Minute	60000	0.6	8	4.80	8	4.80	Airing time- 8 mins / Annum
68.11.1.3	Advertisement through FM Channels	Per Minute	6500	0.065	50	3.25	50	3.25	Airing Time - 50 mins / Annum
68.11.1.4	Advertisement through Community Radio	Per Minute	4500	0.045	50	2.25	50	2.25	Airing Time - 50 mins / Annum
68.11.1.5	Publicity through Print Media	Per paper advt.	110000	1.1	8	8.80	8	8.80	Cost of one time advertisement for color Quarter page In 1 leading news daily is Rs. 1.10 Lakhs Timing: 8 add per Annum
68.11.1.6	Banner	Per Banner	200	0.002	2058	4.12	2058	4.12	Proposed 2058 banners(@1 banner/block, 1 banner/subcenter, 5 banner/Urban)
68.11.1.7	GKS Sensitization	Per SC	600	0.006		0.00		-	To be met out of GKS/VHSNC fund
68.11.1.8	Sensitization of Civil Societies	Per District	10000	0.1	19	1.90	18	1.80	Proposal for FY 2024-25: @Rs. 10000/District for 19 Districts Proposal for FY 2025-26: @Rs. 10000/District for 18 Districts
68.11.1.9	Dynamic Hoarding	Per Hoarding	3000	0.03	252	7.56	149	4.47	Change of flex in existing hoarding at strategic locations Proposal for FY 2024-25: @Rs. 3000/Hoarding one for each IU in 252 Ius Proposal for FY 2025-26: @Rs. 3000/Hoarding one for each IU in 149 Ius
68.11.1.10	Miking for MDA	Per District	10000	0.1	19	1.90	18	1.80	Proposal for FY 2024-25: @Rs. 10000/District for 19 Districts Proposal for FY 2025-26: @Rs. 10000/District for 18 Districts
68.11.1.11	Media Sensitization							-	Proposal @Rs. 10000/District for 19 Districts & Rs. 50000 in State level
68.11.1.11.1	For State Level	Lumpsum	50000	0.5	1	0.50	1	0.50	
68.11.1.11.2	For District Level	Per District	10000	0.1	19	1.90	18	1.80	
68.11.1.12	Printing of leaflet	Per Leaflet	1	0.00001	604000	6.04	613000	6.13	

15/3/2024

S.No.	Scheme/ Activity	Approval in 2024-26							State's Remarks
		Unit of Measure	Unit Cost (Rs)	Unit Cost (Rs. Lakhs)	FY 2024-25		FY 2025-26		
					Quantity/ Target	Budget (Rs. Lakhs)	Quantity/ Target	Budget (Rs. Lakhs)	
68.11.1.13	Printing of poster	Per poster	6	0.00006	100000	6.00	100000	6.00	
68.11.1.14	Street Play at Block CHC & Prominent Places	Per Block	2000	0.02		0.00	499		Ongoing Activity: Not Approved Background: Community participation is the most important component in the ELF programme. Even after multiple rounds of MDA desired output has not achieved due to this sole reason. Under such circumstances alternative ways to spread the message on prevention of filariasis and morbidity management is the need of the hour. Lymphatic filariasis is detected from all 30 districts of the state. Lack of awareness towards the severity of LF and treatment methods are also prime reasons for ignorance of community towards health care. Under such circumstances activity is proposed in all blocks of 30 districts, UPHCs, NACs, Municipalities, Municipal Corporation. This has been proposed as per the revised guidelines of GoI regarding new implementation units(IUs). Proposal for FY 2024-25: Not Approved Budget Proposed Street Play at Block CHC, UCHCs, NACs, Municipalities & Prominent Places under ELF @ Rs. 2000 per play per unit x 499 prominent places= Rs. 9.98 Lakhs
68.11.1.15	Printing of forms/registers for Lymphatic Filariasis								Ongoing activity: Proposal for FY 2024-25: 1. Printing of Family Register Rs. 25/ Register per DA for 109439 DAs
68.11.1.15.1	Printing of Family Register	Per register	25	0.00025	109439	27.36	62628	15.66	2. Printing of Flash card Rs. 5/ card per DA for 109439 DAs 3. Printing of Patient Card Rs. 3 Rs / card for each lymphoedema and hydrocele patient for 74000 cases
68.11.1.15.2	Printing of Flash card	Per Card	5	0.00005	109439	5.47	62628	3.13	4. Printing of FAQs Rs. 25/ per FAQ per DA for 109439 DAs Proposal for FY 2025-26: 1. Printing of Family Register Rs. 25/ Register per DA for 62628 DAs
68.11.1.15.3	Printing of Patient Card	Per Card	3	0.00003	74000	2.22	69000	2.07	2. Printing of Flash card Rs. 5/ card per DA for 62628 DAs 3. Printing of Patient Card
68.11.1.15.4	Printing of FAQs	per FAQ	25	0.00025	109439	27.36	62628	15.66	Rs. 3 Rs / card for each lymphoedema and hydrocele patient for 69000 cases 4. Printing of FAQs Rs. 25/ per FAQ per DA for 62628 DAs
68.12	Planning and M&E								
68.12.1	State Task Force, State Technical Advisory Committee meeting, District coordination meeting, Block coordination meeting (Lymphatic Filariasis)								Ongoing Activity Proposal for FY 2024-25: 1. For State Level: @Rs. 50,000
68.12.1.1	For State Level	Lumpsum	50000	0.5	1		1		2. District Coordination Committee Meeting (@Rs. 10000/Meetings for 3 meetings). Budget proposed for 19 districts.= Rs. 5.70 Lakhs 3. Block Coordination Committee Meeting (@Rs. 500/Meetings for 3 meetings). Budget proposed for 252 IUs.= Rs. 3.78 Lakhs

2.2/4
15/3/2024

NDLP-2 NYBULP 2024-25									
S.No.	Scheme/ Activity	Approval in 2024-26							State's Remarks
		Unit of Measure	Unit Cost (Rs)	Unit Cost (Rs. Lakhs)	FY 2024-25		FY 2025-26		
					Quantity/ Target	Budget (Rs. Lakhs)	Quantity/ Target	Budget (Rs. Lakhs)	
68.12.1.2	For District Level	Per Meeting	10000	0.1	19		18		Proposal for FY 2025-26: 1. For State Level: @Rs. 50,000 2. District Coordination Committee Meeting (@Rs. 10000/Meetings for 3 meetings). Budget proposed for 18 districts.= Rs. 5.40 Lakhs 3. Block Coordination Committee Meeting (@Rs. 500/Meetings for 3 meetings). Budget proposed for 149 IUs.= Rs. 2.24 Lakhs Budget Shifted to HSS-11 SI No. 194
68.12.1.3	For Block Level	Per Meeting	500	0.005	252		149		
68.12.2	Monitoring & Supervision (Lymphatic Filariasis)								
68.12.2.1	Mobility support for Monitoring & Evaluation for MDA districts								Ongoing Activity: Proposal for FY 2024-25: 1.State Level: Rs. 1,52,000 (@ 10% of total cost) Hiring of Vehicles/TA/DA/POL/DOL etc. for Monitoring and supervision of MDA activities 2. District Level:@ Rs. 80,000/District for Hiring of Vehicles/TA/DA/POL/DOL etc. x 19 Districts= Rs. 15,20,000 for Monitoring and supervision of MDA activities Mobility support for the Rapid Response Team is the important activity to address the adverse events at the earliest and also for Monitoring and supervision of MDA activities Proposal for FY 2025-26: 1.State Level: Rs. 1,44,000 (@ 10% of total cost) Hiring of Vehicles/TA/DA/POL/DOL etc. for Monitoring and supervision of MDA activities 2. District Level:@ Rs. 80,000/District for Hiring of Vehicles/TA/DA/POL/DOL etc. x 18 Districts= Rs. 14,40,000 for Monitoring and supervision of MDA activities Mobility support for the Rapid Response Team is the important activity to address the adverse events at the earliest and also for Monitoring and supervision of MDA activities Budget Shifted to HSS-11 SI No. 194
68.12.2.1.1	For State Level	Lumpsum		0	1		1		
68.12.2.1.2	For District Level	Per District	80000	0.8	19		18		
68.12.3	Contingency support								
68.12.3.1	Contingency support								Ongoing Activity: Proposal 1: Contingency support for use of marker pen, chalk and formats Proposal 2: (Ivermetin + DEC + Albendazole)(IDA)



		Approval in 2024-26							
S.No.	Scheme/ Activity	Unit of Measure	Unit Cost (Rs)	Unit Cost (Rs. Lakhs)	FY 2024-25		FY 2025-26		State's Remarks
					Quantity/ Target	Budget (Rs. Lakhs)	Quantity/ Target	Budget (Rs. Lakhs)	
68.12.3.1.1	Contingency support for use of marker pen, chalk and formats	Per DA	75	0.00075	109439		62628		For ensuring maximum anti filaria drug compliance and supervision Odisha had done a pilot-based Endeavour of house marking and finger marking in MDA districts. This witnessed a great success in enhancing the drug compliance in the community. Since it was not a budgeted item, the same could not be implemented uniformly across all the MDA districts. Under such circumstances in the current PIP prevision for marker, chalk and printing of formats is proposed under contingency Rs. 75 per DA for use of marker pen, chalk and formats Proposal for 2024-25 Total 109439 DAs for covering 252 IUs of 19 districts Budget requirement: Rs. 75 x 109439 = 82.07 lakhs Proposal for 2025-26 Total 62628 DAs for of 18 districts Budget required: Rs. 75 x 62628 = 46.97 lakhs Budget Shifted to HSS-11 SI No. 194
68.12.3.1.2	Height based, collapsible coloured dose pole (Ivermetin + DEC + Albendazole)(IDA)	Per DA	125	0.00125	86628		36097		(Ivermetin + DEC + Albendazole)(IDA) Studies in India and elsewhere have shown a great impact in reducing the mF load drastically in the endemic areas with few rounds of IDA and moved hastily to elimination phase. As the administration of IDA is based on height based, collapsible colored dose pole to be provisioned for IDA IUs (@ 1 Dosepole/DA) are proposed at the rate of 125 rupees per pole. Proposal for 2024-25 Budget requirement: Rs. 125 x 86628 DAs =108.28 lakhs Total budget proposed for FY 2024-25: Rs.190.36 lakhs Proposal for 2025-26 Budget required: Rs. 125 x 36097 DAs =45.12 lakhs Total budget proposed for FY 2025-26: Rs.45.12 lakhs Budget Shifted to HSS-11 SI No. 194
	Grand Total					6911.11		3990.09	

D. B. G.
15/8/2024

NDCP-2 NVBDGP 2024-26

Sl. No.	Name of the District	Budget Approved		Total
		2024-25	2025-26	
1	Angul	118.34	96.49	214.83
2	Balasore	145.12	119.86	264.98
3	Baragarh	158.11	121.01	279.13
4	Bhadrak	54.84	51.18	106.02
5	Bolangir	167.88	168.87	336.76
6	Boudh	26.75	25.21	51.95
7	Cuttack	165.56	146.44	312.00
8	Deogarh	22.01	22.15	44.15
9	Dhenkanal	124.97	99.30	224.27
10	Gajapati	47.20	47.95	95.15
11	Ganjam	346.93	273.51	620.44
12	Jagatsinghpur	57.30	57.89	115.19
13	Jajpur	185.59	141.02	326.61
14	Jharsuguda	67.15	52.24	119.39
15	Kalahandi	132.30	128.16	260.45
16	Kandhamal	127.68	134.84	262.52
17	Kendrapara	57.09	55.86	112.95
18	Keonjhar	209.96	167.59	377.56
19	Khurda	162.92	149.17	312.09
20	Koraput	104.32	107.62	211.94
21	Malkangiri	82.97	84.45	167.42
22	Mayurbhanj	269.47	206.17	475.63
23	Nawarangpur	63.19	65.34	128.52
24	Nayagarh	87.25	82.19	169.44
25	Nuapada	40.80	38.97	79.76
26	Puri	90.50	92.59	183.09
27	Rayagada	138.50	137.43	275.93
28	Sambalpur	117.64	91.52	209.17
29	Sonepur	64.60	49.18	113.78
30	Sundargarh	257.85	209.80	467.65
31	State	3216.36	766.09	3982.46
Total		6911.11	3990.09	10901.21

20/11/24



NHM PIP

2024-26

Programme Implementation Plan

NDCP-3
NLEP

NDCP-3_NLEP_Odisha

S.No.	Scheme/ Activity	Approval in 2024-26							
		Unit of Measure	Unit Cost (Rs)	Unit Cost (Rs. Lakhs)	FY 2024-25		FY 2025-26		State's Remarks
					Quantity/ Target	Budget (Rs. Lakhs)	Quantity/ Target	Budget (Rs. Lakhs)	
	Total NLEP					761.22		704.32	
69	Case detection and Management					449.99		393.39	
69.1.1	Specific -plan for High Endemic Districts (Block level) LCDC (Leprosy Case Detection Campaign								Ongoing Activity: Background: As per Govt. of India National Strategic Plan (2023-27) Guideline LCDC will be conducted two times in a year in Highest & High Priority Blocks having ANCDR > 10 & or G2D % > 2. It is proposed to conduct LCDC once in a year and another round LCDC will be merged with integrated Campaign in all the villages support by State Budget LCDC will be conducted once in a year in 177 Blocks of 26 districts by 24000 ASHA/FLW. LCDC will be conducted once approximately 142 Blocks are expected to be high endemic in 2025-26 which is 20% less than 2024-25 by 19200 ASHA/FLW Proposal 2024-25: 1. Incentive to FLW: 24000 FLW x Rs 1000/ per FLW= Rs 240.00 Lakhs 2. Training to FLW & HW : (24000 + 4800 HW) x Rs. 100 per person = Rs 28.80 Lakhs 3. Advocacy / IEC activities during LCDC: 177 Blocks x Rs 4000/- per block= Rs 7.08 Lakhs 4. Printing of Reporting Forms: 24000 FLW x Rs 30/- per FLW= Rs 7.20 Lakhs 5. Monitoring & supervision cost : Rs 32.51 Lakhs (Shifted to HSS-11 SI No-194) Proposal 2025-26: 1. Incentive to FLW: 19200 FLW x Rs 1000/ per FLW= Rs 192.00 Lakhs 2. Training to FLW & HW : (19200 + 3840 HW) x Rs. 100 per person = Rs 23.04 Lakhs 3. Advocacy / IEC activities during LCDC: 142 Blocks x Rs 4000/- per block= Rs 5.68 Lakhs 4. Printing of Reporting Forms: 19200 FLW x Rs 30/- per FLW= Rs 5.76 Lakhs 5. Monitoring & supervision cost : Rs 26.66 Lakhs (Shifted to HSS-11 SI No-194) Detail proposal at NDCP-3 NLEP Write-up Annexure
69.1.1.1	Incentive to FLW	Per FLW	1000	0.01	24000	240.00	19200	192.00	
69.1.1.2	Training to FLW & HW	Per person	100	0.001	28800	28.80	23040	23.04	
69.1.1.3	Advocacy / IEC activities during LCDC	Per block	4000	0.04	177	7.08	142	5.68	
69.1.1.4	Printing of Reporting Forms	Per FLW	30	0.0003	24000	7.20	19200	5.76	
69.1.1.5	Monitoring & supervision cost								
69.1.1.5.1	State level	Lumpsum	50000	0.5	1		1		
69.1.1.5.2	District level	Lumpsum	10000	0.1	27		27		
69.1.1.5.3	Block level	Per block	3000	0.03	177		142		
69.1.1.5.4	Mobility support for monitoring & supervision by HW @ 10% of Incentive of ASHA	Lumpsum		0	24000		19200		



S.No.	Scheme/ Activity	Unit of Measure	Unit Cost (Rs)	Unit Cost (Rs. Lakhs)	FY 2024-25		FY 2025-26		State's Remarks
					Quantity/ Target	Budget (Rs. Lakhs)	Quantity/ Target	Budget (Rs. Lakhs)	
69.1.2	Focused Leprosy Mop up campaign in villages where new Grade 2 Disability (G2D) cases or Child cases detected	Lumpsum	1500	0.015	577	8.66	577	8.66	<p>Budget Shifted from NDGP-8, Implementation State Specific Initiatives & Innovation SL No. 86.3 as per recommendation of NPCC</p> <p>Ongoing Activity Background: As per NLEP mandate, the G2D % should be less than 2% among new cases. One of the ways to decrease G2D is early diagnosis of cases and complete treatment so that deformity can be prevented. A focused mop up for cases can be done in areas where G2D cases or child case are reported to find out any missing cases and break the transmission. To achieve the target, Mop up screening round will be conducted in the village population and slum/ peri urban areas where G2D cases are detected and any child case detected.</p> <p>Proposal: There are 195 G2D cases and 382 (5.3% of total new cases) child detected in our state in the year 2022-23. Approximately 577 (195+382) villages will be covered in the mop up round</p> <p>Budget proposed for FY 2024-26 i. Incentive to ASHA/FLW@ Rs 700/- per case x 577 nos. villages. = Rs.4,03,900/- ii. Mobility cost to 2nd member (HW/ BNLW/ block staffs) @ Rs 800/- per village x 577 nos. villages. = Rs.4,61,600/- Total Budget: 4,03,900/-+ 4,61,600/- = Rs.8.66 Lakhs for each year</p>
69.1.3	Suspects examination by MO after Campaign	lumpsum	4240000	42.4	2	84.80	2	84.80	<p>Budget Shifted from NDGP-8, Implementation State Specific Initiatives & Innovation SL No. 86.3 as per recommendation of NPCC</p> <p>New Activity: Background: Under Nation Leprosy Eradication Program (NLEP), national and state government has taken steps for early detection of cases by regular leprosy surveillance and campaign mode leprosy case detection. We have case confirmation rate between 4-5% among suspects found by field level workers, Suspects are being lost to follow up due to lack of proper post -campaign tracking, fear factor and inconvenient travel to long distance hospitals. To overcome these operational hindrances during Leprosy Case Detection Campaign, it is proposed to support case confirmation drive at nearest health facility level where a NLEP trained MO is there. This will be apart from district level officials visit during case detection drive.</p> <p>Proposal: For 177 high endemic Blocks: 1. Incentive to ASHA for bring the suspects to nearest PHC/CHC for confirmation by MO: Rs 200/- per ASHA x 19200 ASHA (80% of 24000 ASHA) = Rs 38.40 Lakhs. 2. Incentive to ASHA for bring the suspect for Slit Skin Smear test at SDH/DHH/ Medical Colleges (need higher facility referral): Rs 200/- per case for 2000 cases (in FY 2697 case sent for smear test so approximately 2000 cases budgeted for the campaign)) = Rs 4.00 Lakhs. Total Proposal for FY 2024-26: Rs 42.40 Lakhs per campaign x 2 campaign per year= Rs 84.80 Lakhs per year</p>

[Handwritten signature and date 15/8/2024]

S.No.	Scheme/ Activity	Unit of Measure	Unit Cost (Rs)	Unit Cost (Rs. Lakhs)	FY 2024-25		FY 2025-26		State's Remarks
					Quantity/ Target	Budget (Rs. Lakhs)	Quantity/ Target	Budget (Rs. Lakhs)	
69.2	Incentive for ASHA/AWW/Volunteer/etc for detection of Leprosy (Rs 250 for detection of an early case before onset of any visible deformity, Rs 200 for detection of new case with visible deformity in hands, feet or eye)	Per Case	250	0.0025	7000	17.50	7000	17.50	<p>Ongoing Activity Background: ASHA/AWW/Volunteer/etc will get Incentive for detection of Leprosy cases (Rs 250 for detection of an early case before onset of any visible deformity, Rs 200 for detection of new case with visible deformity in hands, feet or eye) Progress: 7197 new cases detected in the year 2022-23 from which 4460 was MB cases (62% of new cases) and 2737 (38% of new cases) PB cases. ASHA incentive for detection has been paid Rs 24.96 Lakhs for the year 2022-23. Budget proposed for FY 2024-26 Approx 7000 new cases detected per year from which about 62% MB Cases & 32% of PB Cases. The Budget proposed for all 7000 New Cases detected by ASHA@ Rs. 250/- per case= Rs. 17.50 Lakhs per year</p>
69.3	ASHA Incentive for Treatment completion of PB cases (@ Rs 400)	Per Case	400	0.004	2660	10.64	2660	10.64	<p>Ongoing Activity Background: ASHA has been paid incentive of Rs 400/- after Treatment completion of PB cases. Progress: 7197 new cases detected in the year 2022-23 from which 4460 was MB cases (62% of new cases) and 2737 (38% of new cases) PB cases. ASHA incentive for Treatment completion of PB cases has been paid Rs 8.64 Lakhs for the year 2022-23. Budget proposed for FY 2024-26 Budget proposed for 2660 PB cases (as per previous year data) for follow-up by ASHA to completion of treatment @ Rs. 400/- per case= Rs. 10.64 Lakhs per year</p>
69.4	ASHA Incentive for Treatment completion of MB cases (@ Rs 600)	Per Case	600	0.006	4340	26.04	4340	26.04	<p>Ongoing Activity Background: ASHA has been paid incentive of Rs 600/- after treatment completion of MB cases. Progress: 7197 new cases detected in the year 2022-23 from which 4460 was MB cases (62% of new cases) and 2737 (38% of new cases) PB cases. ASHA incentive for Treatment completion of MB cases has been paid Rs 12.65 Lakhs for the year 2022-23. Budget proposed for FY 2024-25 Budget proposed for 4340 MB cases (as per previous year data) for follow-up by ASHA to completion of treatment @ Rs. 600/- per case= Rs. 26.04 Lakhs</p>

D. B. / 15/8/2024

S.No.	Scheme/ Activity	Unit of Measure	Unit Cost (Rs)	Unit Cost (Rs. Lakhs)	FY 2024-25		FY 2025-26		State's Remarks
					Quantity/ Target	Budget (Rs. Lakhs)	Quantity/ Target	Budget (Rs. Lakhs)	
69.5	Equipment	Lumpsum	86900	0.869	5	4.35	5	4.35	Ongoing Activity: Background: NLEP mandate is there should be zero backlog of RCS cases. Essential additional instruments & equipments for Reconstructive Surgery (RCS) of deformed persons affected with Leprosy (PALs). These are required for conducting more number of RCS in different districts . Progress: The RCS Equipment & instruments has been purchased for 11 RCS centers for the Year 2022-23. The RCS centers are Bargarh, Bolangir Boudh, Dhenkanal, Ganjam, Mayurbhanj, Nawarangpur, Nuapada, Sonepur, Sambalpur, Jharsuguda & Leprosy Home & Hospital, Cuttack Proposal for 2024-25: Proposed for purchase of RCS Instruments & Equipments for the district RCS Centre Angul, Kalahandi, Keonjhar, Koraput & Sundargarh. Proposal for 2025-26: Proposed for purchase of RCS Instruments & Equipments for the district RCS Centre Bolangir, Puri, Nayagarh, Khordha & Deogarh. Detail proposal at NDCP-3 NLEP Write-up Annexure
69.6	Supportive drugs, lab. Reagents			0		0.00		0.00	No proposal for FY 24-26. To be met out of State Budget
69.7	Any other drugs & supplies (Procurement of Rifampicin, Prednisolone and other NLEP drugs)	Lump Sum	1493000	14.93	1	14.93	1	14.93	Ongoing Activity Background: Post Exposure Prophylaxis (PEP) with single dose of Rifampicin (SDR) is given to all contacts of all new cases to prevent spread of infection by M. Leprae. Approximately 20-30% of new cases may develop lepra reactions for management of these cases Prednisolone, Clofazimine & other NLEP drugs required. Progress: During 2022-23, 97950 contacts have been administered Single Dose of Rifampicin (SDR). Proposal: 1. Proposed to implement Post Exposure Prophylaxis (PEP) @ Rs 10/- per contact for 1,40,000 contacts of 7000 index cases for procurement of Rifampicine (450 mg / 300 mg/ 100 mg / Syrup) = Rs 14.00 Lakhs 2. Rs. 3000/- per districts for Clofazimine, Prednisolone & other NLEP drugs for 31 units = Rs.0.93 lakhs. Budget proposed for FY 2024-26 = Rs 14.00 Lakhs + Rs 0.93 Lakhs = Rs 14.93 Lakhs per year If not available in NIRAMAYA
69.8	Focused Leprosy Mop up campaign in villages where new Grade 2 Disability (G2D) cases or Child cases detected	Lumpsum	1500	0.015		0.00		0.00	Ongoing Activity Proposed in SI No. 69.1.2
69.9	Validation of silent villages where no cases detected in last 3 years			0		0.00		0.00	Budget dropped as ABSULS, LCDC & FLC are being conducted in the State.

D. B. / 15/3/2024

S.No.	Scheme/ Activity	Unit of Measure	Unit Cost (Rs)	Unit Cost (Rs. Lakhs)	FY 2024-25		FY 2025-26		State's Remarks
					Quantity/ Target	Budget (Rs. Lakhs)	Quantity/ Target	Budget (Rs. Lakhs)	
69.10	Support for implementation of NLEP	Lump Sum		0				0.00	DPMR Clinic at 10 UCHCs Progress Recurring Cost @ Rs40,000/- per DPMR Clinic for Dressing Material, Medicine, Creams, Globes, Socks etc. Total Budget : (Rs40,000/- x 10) = Rs 4.00 Lakhs Funded through State Budget
70	DPMR Services: Reconstructive surgeries					117.50		117.50	
70.1	Support to govt. institutions for RCS	Per Case	5000	0.05	55	2.75	55	2.75	Ongoing Activity Background: Reconstructive surgery (RCS) of eligible and fit cases are conducted free of cost in all District Head Quarter Hospitals. Provision made for procurement of drugs & consumables which are not available in NIRAMAYA during RCS. Progress: 179 Reconstructive surgeries have been conducted in the year 2022-23. 49 Reconstructive Surgeries completed from April 2023 to Aug 2023. There are no backlog of RCS till date in Odisha. Proposal: RCS will be conducted of 55 fit & willing cases for the year 2024-25. Budget proposed for FY 2024-26 @ Rs 5,000/- per case x 55 Cases/ Surgeries = Rs 2.75 Lakhs per year
70.2	Welfare allowance to patients for RCS	Per Case	13500	0.135	75	10.13	75	10.13	Ongoing Activity Background: Reconstructive surgery (RCS) of eligible and fit cases are conducted free of cost in all District Head Quarter Hospitals. Rs 12,000/- will be paid as welfare allowance to the patients undergoing RCS in three phases. Rs 1500/- per case will be provided towards Travel cost (To and fro journey) to the person going for Reconstructive Surgery. Progress: Rs 10.38 Lakhs welfare allowance to the patients paid in the Year 2022-23. 179 RCS conducted in the Year 2022-23. Budget proposed for FY 2024-26 Proposed cost norm per case: Rs.12000/- (Rs. 8000/- at the time of discharge & Rs. 4000/- at the time of follow up) Travel cost to RCS patients: @1500/- per case Targeted RCS cases at Govt. institutions: 55 Nos. Targeted RCS cases at Pvt. (NGO) institutions: 20 Nos Total: 75 nos of Cases per year
70.3	DPMR: At camps	Per Camp		-		-		0.00	Not Proposed

D. B. / 15/8/2024

S.No.	Scheme/ Activity	Unit of Measure	Unit Cost (Rs)	Unit Cost (Rs. Lakhs)	FY 2024-25		FY 2025-26		State's Remarks
					Quantity/ Target	Budget (Rs. Lakhs)	Quantity/ Target	Budget (Rs. Lakhs)	
70.4	MCR	Per Pair	500	0.005	9000	45.00	9000	45.00	<p>Ongoing Activity with revised unit cost</p> <p>Background: MCR Footwear (Grade I & Grade II) will be provided two times in a year to the patients who have ulcers in foot and who need it in weekly DPMR clinic</p> <p>Progress: Rs 19.11 Lakhs has been spent for procurement of MCR footwear in the Year 2022-23.</p> <p>Budget proposed for FY 2024-26 The unit cost of the MCR footwear was Rs 400/- per pair which is very difficult to procure. So Rs 500/- per pair (as per market rate) is proposed for procurement of 9000 MCR footwear's per year</p>
70.5	Aids/Appliance(Ulcer Kit)	Lumpsum	3900000	39	1	39.00	1	39.00	<p>Ongoing Activity</p> <p>Background: Gol approved Rs 500/- per kit for DPMR like Lymphoedema case under Morbidity Management & Disability Prevention (MMDP) Similar kit (Self Care ulcer kit) instead of ulcer kit is proposed to provide to the leprosy ulcer patients for regular dressing and ulcer care.</p> <p>Progress: Rs 19.27 Lakhs has been booked under this head in FY 2022-23. All the kits purchased in the Year 2022-23.</p> <p>Proposal: Provision of self care kit (Ulcer Kit) A) One time Cost per Year 1. Plastic Tub (Minimum 30 ltr volume and one ft height) 2. Plastic Mug (Minimum one ltr capacity) 3. Cotton towel (Minimum 1.5 ft x 1.5 ft) (two nos) Total Non Recurring Cost (approx) Rs.350/- B) Two times cost per year 1. Moisturizing cream / oil (Vaseline) 50gm, Foot Scraper (6 cm x 4 cm scrapping surface) and other drugs if required and not available in NIRAMAYA. Total Recurring Cost: (appx): Rs.150/- Total Ulcer Cases line listed: Approx 5950 as on March 2023 Budget for 6000 Ulcer cases. Budget proposed for FY 2024-26 A. One time Cost per year: Rs. 350/- X 6000 cases = Rs.21.00 lakhs B. Two times cost per year: Rs. 150/- X 6000 cases X 2 times= Rs.18.00 lakhs Total Budget: Rs 21.00 Lakhs + Rs 18.00 Lakhs = Rs 39 Lakhs per year</p>

D. B. / 15/3/2024

S.No.	Scheme/ Activity	Unit of Measure	Unit Cost (Rs)	Unit Cost (Rs. Lakhs)	FY 2024-25		FY 2025-26		State's Remarks
					Quantity/ Target	Budget (Rs. Lakhs)	Quantity/ Target	Budget (Rs. Lakhs)	
70.6	ASHA Incentive for referral for Reconstructive Surgery (RCS) @ Rs 500	Per ASHA	500	0.005	75	0.38	75	0.38	Ongoing Activity Background: ASHA counseled the patients having G2D and eligible for RCS and the family members to willing for surgery. So more number of cases undergone RCS. Progress: An amount of Rs. 2.00 Lakhs has been approved in FY 2022-24 for referral of 400 G2D fit cases for RCS. out of which 228 cases operated from April 2022 to August 2023. Budget proposed for FY 2024-26 It is proposed to conduct 75 RCS per year @ Rs. 500/- Incentive to ASHA for motivation to fit & eligible G2D cases for Reconstructive Surgery (RCS) and follow-up after RCS.
70.7	RCS Camp Cost	Per Camp	5000	0.05	19	0.95	19	0.95	Ongoing Activity: Background: NLEP mandate is there should be zero backlog of RCS cases. The RCS conducted in camp mode around 4 to 5 cases operated in a camp. TA/DA, accommodation will be provided to the operating surgeon for RCS, the physiotherapist / Asst. accompanying him for assistance. Progress: The State has completed 179 RCS cases (2022-23) in different districts of eligible and willing cases. RCS conducted till Aug 2023 (2023-24) is 49. RCS Surgery will be conducted in Camp mode. Budget proposed for FY 2024-26 TA/DA and accommodation cost of RCS Surgeon, assisting person & Miscellaneous expenses and refreshment cost@ Rs 5,000/- per camp. Total Budget: Rs 5000/- per camp x 19 camps = Rs 0.95 Lakhs per year
70.8	Management of existing DPMR clinics at DHH, SDH, CHC level.	Lumpsum	5000	0.05	386	19.30	386	19.30	Ongoing Activity: Background: Services like dressing of Ulcer, physiotherapy, medicines, MCR footwear etc. are provided in the DPMR clinics. Rs 5,000/- per year for management of DPMR Clinics in CHC, SDH & DHH like logistics, repair of furniture and display of self care IEC materials etc. Progress: Rs 30.74 Lakhs has been booked under this head in FY 2022-23. Budget proposed for FY 2024-26 Budget @ Rs. 5000/- per unit is proposed for 386 institutions (314 Block CHC +33 SDH +32 DHH+ 7 UCHC) = Rs 19.30 Lakhs per year
71	District Awards								
72	Other NLEP Components					193.73		193.43	

D. B. / 15/8/2024

S.No.	Scheme/ Activity	Unit of Measure	Unit Cost (Rs)	Unit Cost (Rs. Lakhs)	FY 2024-25		FY 2025-26		State's Remarks
					Quantity/ Target	Budget (Rs. Lakhs)	Quantity/ Target	Budget (Rs. Lakhs)	
72.1	Capacity building under NLEP					22.80		22.50	<p>Ongoing Activity</p> <p>Background: Training of trainers conducted at state level & Medical officers at district level so that they can easily detect the leprosy cases and accordingly treatment started. The Block Nodal Leprosy Worker (BNLW) will be trained at district level.</p> <p>Progress: 2 batches of Training of trainers at State level in the Year 2022-23 has been conducted . 101 Master trainer of 31 districts trained at state level and imparting training at district & sub district level. This year not proposed.. 2 batches LT training conducted at state level. This year not proposed.</p> <p>All the MO training (36 batches per year) and BNLW training (15 batches per year) are conducted at district level</p>
72.1.1	1 day sensitization/ reorientation meeting of Health Worker at district level	Per Batch	30000	0.30	16	4.80	15	4.50	<p>Proposal: Batch size-30. Training at district level. For 2024-25: 16 batches x Rs. 30,000/- = Rs 4.80 Lakhs For 2025-26: 15 batches x Rs 30,000/- x = Rs 4.50 Lakhs.</p>
72.1.2	1 day sensitization training of MBBS & AYUSH MO, LNO at district level	Per Batch	30000	0.30	29	8.70	29	8.70	<p>Proposal: Batch size-30. Training at district level. For 2024-25: 29 batches x Rs. 30,000/- = Rs 8.70 Lakhs For 2025-26: 29 batches x Rs 30,000/- x = Rs 8.70 Lakhs. One batch per district each year except Budh & Deogarh.</p>
72.1.3	1 day sensitization/ reorientation meeting of CHO at district level	Per Batch	30000	0.30	31	9.30	31	9.30	<p>New Activity: Background: Community Health Officers (CHOs) are very important in Primary Health Care. Starting from screening of leprosy cases to follow up of treatment, motivation of G2D cases for RCS, referring lepra reaction cases to higher centers etc. are the responsibilities of the CHOs. So a reorientation training on NLEP (National Leprosy Eradication Programme) to all CHOs in phased manner is very important for successful implementation of programme and achieving the target by 2027 as fixed by Govt. of India.</p> <p>Proposal: Batch size-30. Training at district level. For 2024-25: 31 batches x Rs. 30,000/- = Rs 9.30 Lakhs For 2025-26: 31 batches x Rs 30,000/- x = Rs 9.30 Lakhs. One batch per district each year.</p>
72.2	IEC/BCC: Mass media, Outdoor media, Rural media, Advocacy media for NLEP					30.39		30.39	<p>Budget Revised as per recommendation of NPCC</p> <p>Ongoing Activity Rs 98,000/- per district as per CLD norms for 31 districts Total Budget: Rs 98,000/- x 31 districts= Rs 30.38 Lakhs</p>
72.2.1	Mass Media Intervention								
72.2.1.1	Advertisement through DD & local channels (14 channels) once for 60 sec	per adv	171100	1.71	6	10.27	6	10.27	Timing: 1 minute per day for 6 days per year as per I&PR rates

D. B. Singh
15/3/2024

S.No.	Scheme/ Activity	Unit of Measure	Unit Cost (Rs)	Unit Cost (Rs. Lakhs)	FY 2024-25		FY 2025-26		State's Remarks
					Quantity/ Target	Budget (Rs. Lakhs)	Quantity/ Target	Budget (Rs. Lakhs)	
72.2.1.2	Advertisement in digital 83 cinema halls	per show	40577	0.41	0	0.00	0	0.00	
72.2.1.3	Advertisement in FM, VB, Rainbow in 6 channels	per adv	4354.2	0.04	17	0.74	17	0.74	Timing: 10 minutes per day for 17 times per year
72.2.1.4	Publicity through Print Media	per adv	100000	1.0	5	5.00	5	5.00	One time advertisement of Colour Quarter page in 2 newspaper for 5 days
72.2.2	Mid Media Intervention			0					
72.2.2.1	Anti Leprosy Day / SPARSH observation at State Level	Lumpsum	100000	1.00	1	1.00	1	1.00	Day observation at State level
72.2.2.2	Anti Leprosy Day / SPARSH observation at District Level	Lumpsum	10000	0.10	31	3.10	31	3.10	Observation of Anti Leprosy Day: Rs 10,000/- per district and including Bhubaneswar urban for observation of Anti Leprosy Day on 30th January.
72.2.2.3	Observation of SPARSH Leprosy Awareness Campaign at Block level	Per block	2700	0.03	381	10.29	381	10.29	314 block & 67 Urban units for conducting Gram/ Ward Sabhas, oath taking and quiz competition in SPARSH fortnight @ Rs 2700/- per Block / urban areas. Oath taking at block & urban areas. Major activities to be done . Messages by District Magistrate to be read by Block Administrator, Appeal from PRI members, Role play, messages on leprosy basing on reduction of stigma etc to be conducted on 30th January every year. Budget: Rs 2700/- per Block/ urban areas x 381 = Rs 10.29 Lakhs per year
72.2.2.4	Observation of SPARSH Leprosy Awareness Campaign at village level	Lump Sum	350	0.00		0.00		0.00	Oath taking at village level by Gramsabha. Major activities to be done. Messages by District Magistrate to be read by Gram sabha Pramukh, Appeal from Gram sabha Pramukh, PRI members, Role play, messages on leprosy basing on reduction of stigma etc to be conducted on 30th January every year. To be taken up out of GKS/ VHSND fund
72.3	Any other IEC/BCC activities (please specify)	0	0	0.00	0	15.95	0	15.95	0
72.3.1	Printing works	Lumpsum	20000	0.20	31	6.20	31	6.20	Budget Revised as per recommendation of NPCC Ongoing Activity Printing of Master Register, DPMR Register, Patient Treatment Card Any other Register, formats as required by district. Budget: apoprox. 250000/- per district as per CLD norm Total Budget: Rs 20,000/- x 31 districts = Rs 6.20 Lakhs
72.3.2	NGO - Scheme	Per Scheme	975000	9.75	1	9.75	1	9.75	Ongoing activity Scheme-1 Designated Referral Centres (DRC 1 C) 1. Operational from 2015 -16 at Bargarh for providing services to out patients, in patients and RCS Total RCS done : 181 (from 2015-16 to March 2023)
72.4	Planning and M&E					124.59		124.59	
72.4.1	NLEP Review Meetings	Per Meeting	100000	1.00	2	2.00	2	2.00	Ongoing activity Half yearly meeting planned. Participants 60
72.4.2	Travel expenses - Contractual Staff at State level	Lumpsum	100000	1.00	1	1.00	1	1.00	Ongoing Activity
72.4.3	Mobility Support: State Cell	Per Month	35000	0.35	12	4.20	12	4.20	Ongoing Activity: Rs. 4.20 lakhs has been approved in PIP 2022-24, hence same amount is proposed in 2024-26. Budget: (Monthly vehicle hiring & PoL cost @Rs 35,000/ per month- x 12) = Rs 4.20 Lakhs per year
72.4.4	Travel expenses - Contractual Staff at District level	Per District	25000	0.25	31	7.75	31	7.75	Ongoing activity

[Handwritten signature]
15/3/2024

S.No.	Scheme/ Activity	Unit of Measure	Unit Cost (Rs)	Unit Cost (Rs. Lakhs)	FY 2024-25		FY 2025-26		State's Remarks
					Quantity/ Target	Budget (Rs. Lakhs)	Quantity/ Target	Budget (Rs. Lakhs)	
72.4.5	Mobility Support: District Cell	Per District	100000	1.00	31	31.00	31	31.00	There are no govt. vehicles available in districts they should hire vehicles as per NHM norms.
72.4.6	Others: travel expenses for regular staff.	Lumpsum	300000	3.00		-		0.00	Budget dropped as per recommendation of NPCC
72.4.7	Office operation & Maintenance - State Cell	Lumpsum	75000	0.75	1	0.75	1	0.75	Ongoing activity
72.4.8	State Cell - Consumables	Lumpsum	50000	0.50	1	0.50	1	0.50	Ongoing activity
72.4.9	Office operation & Maintenance - District Cell	Per District	35000	0.35	31	10.85	31	10.85	Ongoing activity
72.4.10	District Cell - Consumables	Per District	30000	0.30	31	9.30	31	9.30	Ongoing activity
72.4.11	Office equipment maintenance State	Lumpsum	50000	0.50	1	0.50	1	0.50	Ongoing activity
72.4.12	Mobility Support to BNLW (Block Nodal Leprosy Worker) for urban & rural.	Per BNLW	18000	0.18	394	56.74	394	56.74	<p>Ongoing Activity</p> <p>Background:</p> <p>As there is no dedicated staff for NLEP activities, state has identified one Health worker as Block Nodal Leprosy Worker (BNLW) from the existing work force for NLEP activities for each CHC at Block & urban level.</p> <p>They move around all villages and wards to supervise the NLEP work, dispense MDT (Multi Drug Therapy) and motivate Grade-2 Deformity for Reconstructive Surgery.</p> <p>Progress:</p> <p>Rs 36.15 Lakhs has been spent under this head in the Year 2022-23.</p> <p>Proposal for FY 2024-25:</p> <p>For strengthening of different activities at field level, mobility support may be provided to the Block Nodal Leprosy Worker both at Rural & Urban areas. The BNLW will conduct at least 15 days visit per month @ Rs 100/- per day for 15 days total of Rs 1,500/- per month</p> <p>Unit Target: 394 (314 Block + 80 Urban Area)</p> <p>Budget proposed: Rs 1,500/- per BNLW x 394 unit x 12 months = Rs 70.92 Lakhs</p> <p>Budgeted 80% (Rs. 56.74 Lakh) looking into expenditure trend per year</p>
						761.22		704.32	

2.2/4
15/3/2024

NDCP-3_NLEP 2024-26

Sl. No.	Name of the District	Budget Approved		Total
		2024-25	2025-26	
1	Angul	29.09	25.62	54.71
2	Balasore	17.80	16.86	34.66
3	Baragarh	49.03	45.44	94.47
4	Bhadrak	17.46	16.44	33.91
5	Bolangir	47.90	43.51	91.40
6	Boudh	18.59	16.82	35.41
7	Cuttack	19.89	18.69	38.58
8	Deogarh	8.33	8.93	17.26
9	Dhenkanal	30.26	27.35	57.62
10	Gajapati	7.35	7.38	14.73
11	Ganjam	54.29	48.63	102.93
12	Jagatsinghpur	6.28	6.58	12.85
13	Jajpur	29.08	25.93	55.01
14	Jharsuguda	16.32	15.59	31.91
15	Kalahandi	32.20	28.03	60.24
16	Kandhamal	6.94	7.24	14.18
17	Kendrapara	7.45	7.75	15.21
18	Keonjhar	15.75	14.43	30.18
19	Khurda	21.49	20.92	42.41
20	Koraput	22.15	19.53	41.68
21	Malkanagiri	8.54	8.57	17.11
22	Mayurbhanj	59.98	54.04	114.02
23	Nawarangpur	37.90	33.71	71.61
24	Nayagarh	17.51	17.13	34.64
25	Nuapada	27.55	24.74	52.30
26	Puri	8.59	9.76	18.35
27	Rayagada	10.39	10.24	20.63
28	Sambalpur	23.95	22.09	46.04
29	Sonepur	19.83	18.08	37.91
30	Sundargarh	40.27	35.54	75.81
31	Capital Hospital, BBSR	7.71	7.41	15.11
32	RGH, Rourkella	0.05	0.05	0.10
33	SCB MCH, Cuttack	0.00	0.00	0.00
34	MKCG, MCH Berhampur	0.00	0.00	0.00
35	VIMSAR, MCH Burla	0.00	0.00	0.00
36	SVPPGIP, Cuttack	0.00	0.00	0.00
37	Bhubaneswar CHS	0.20	0.20	0.40
38	Cuttack CHS	0.10	0.10	0.20
39	Sambalpur CHS	0.05	0.05	0.10
40	Berhampur CHS	0.00	0.00	0.00
41	Rourkella CHS	0.05	0.05	0.10
42	FM MCH, Balasore	0.00	0.00	0.00
43	BB MCH, Bolangir	0.00	0.00	0.00
44	SLN MCH, Koraput	0.00	0.00	0.00
45	PRM MCH, Mayurbhanj	0.00	0.00	0.00
46	SJ MCH, Puri	0.00	0.00	0.00
47	AHRCC, Cuttack	0.00	0.00	0.00
48	MHI, Cuttack	0.00	0.00	0.00
49	State	40.89	40.89	81.77
Total		761.22	704.32	1465.54

2.2/4
15/2/24



NHM PIP

2024-26

Programme Implementation Plan


NDCP-4
NTEP

NDCP-4_NTEP_Odisha

Sl. No.	Scheme/ Activity	Approval in 2024-26							
		Unit of Measure	Unit Cost (Rs)	Unit Cost (Rs. Lakhs)	FY 2024-25		FY 2025-26		State's Remarks
					Quantity/ Target	Budget (Rs. Lakhs)	Quantity/ Target	Budget (Rs. Lakhs)	
	Total NTEP					9753.24		9285.51	
73	Drug Sensitive TB (DSTB)					2384.33		2294.40	
73.1	Treatment Supporter Honorarium	No. of TB patients (incl. INH res. TB) on treatment	1000	0.01	64350	514.80	64350	514.80	Total target for TB Notification in 2024-25 & 2025-26 is 65000 (64350 for DSTB + 650 for DRTB) Incentive proposed as per the CTD guideline D. O. No. z-28015/24/2017-TB dated 09-07-2019. Although target is 64350 patients. Budgeted 80%
73.2	Civil Works under NTEP (Refurbishment/ Up gradation)	Lumpsum	0	0	0	0.00	0	0.00	No proposal in 2024-25 & 2025-26
73.3	Procurement of Equipment					4.00		0.00	
73.3.1	Procurement of Office Equipment at STC, SDS, STDC, etc					4.00		0.00	
73.3.1.1	Procurement of desktop/ Laptop	Per unit	100000	1	1	1.00	0	0.00	New Activity Proposal is for equipping central drug store at State level (currently no computer section available). Laptop for DPC and STS to be met out of State budget.
73.3.1.2	Procurement of photocopier cum printer	Per unit	150000	1.5	2	3.00	0	0.00	New Activity Proposal is for State TB cell & ATD &TC, Cuttack
73.4	Equipment Maintenance & Management			0		14.90		14.90	Covered under Comprehensive Bio Medical Equipment Maintenance Programme under NHM. Hence no additional fund proposed
73.4.1	Maintenance & management office equipment at STC, SDS, STDC, DTC etc.					14.90		14.90	Ongoing Activity: Head of expenses: Maintenance of Office Equipment includes: (Repair and maintenance, AMC/CMC, Cartridges for printers, Internet expenses etc)
73.4.1.1	Maintenance of Office Equipment at STC	Per unit/ Per Annum	75000	0.75	1	0.75	1	0.75	1. State Level: 1.1. Maintenance of Office Equipment at STC: Rs. 0.75 Lakhs per annum (proposed as approved last year)
73.4.1.2	Maintenance of Office Equipment STDC,IRL	Per unit/ Per Annum	150000	1.5	1	1.50	1	1.50	1.2 Maintenance of Office Equipment STDC,IRL: Rs.1.50 lakhs per annum (Amount approved last year Rs. 50,000/-, proposed as per actual expenditure in previous year)
73.4.1.3	Maintenance of Office Equipment at State Drug Store	Per unit/ Per Annum	25000	0.25	1	0.25	1	0.25	1.3 Maintenance of Office Equipment at State Drug Store: Rs.0.25 lakhs per annum (proposed as approved last year) Total Budget: Rs.2.50 lakhs
73.4.1.4	Maintenance of Office Equipment of DTC	Per unit/ Per Annum	40000	0.4	31	12.40	31	12.40	2. District Level: Maintenance of Office Equipment of 31 DTC, @ Rs. 40,000/- per DTC per annum x 31 units= Rs. 12.40 Lakhs (proposed as approved last year)

D. B. / 15/8/2024

Sl. No.	Scheme/ Activity	Approval in 2024-26							
		Unit of Measure	Unit Cost (Rs)	Unit Cost (Rs. Lakhs)	FY 2024-25		FY 2025-26		State's Remarks
					Quantity/ Target	Budget (Rs. Lakhs)	Quantity/ Target	Budget (Rs. Lakhs)	
73.5	Procurement of Drugs	Lumpsum	29948000	299.48	1	299.48	1	299.48	Ongoing Activity Emergency procurement of drugs in case short supply from Gol Justification: Justification: There is interrupted supply of the drugs from the Central TB Division (CTD) since last few years. This is hampering patient care. To ensure uninterrupted supply of drugs to all the patients throughout the year and as suggested by CTD, 25% of the annual requirement of the drugs will be procured by the state. 1st line Drugs for DSTB, lumpsum amount: for 2024-25 =Rs.299.48 Lakhs & for 2025-26 = Rs.299.48 Lakhs Expenditure : 97.00 % of Budget in the FY 2022-23. Implementing Agency : OSMCL, Bhubaneswar Details at NTEP Write-up Annexure 3 -NTEP Drugs
73.6	Drug transportation charges (State)	Lumpsum	200000	2.00	1	2.00	1	2.00	Ongoing Activity 1. State to District : Budget proposed for transportation of drugs from State Drug Store (Cost of packaging & transportation etc. included) to District Warehouse and DTA to other States as per instructions from Gol
73.7	Drug transportation charges (District)	Per Unit	4621	0.05	322	14.88	322	14.88	Ongoing Activity: Proposed as approved last year Transportation charges from District Drug Store to periphery level (TUs & PHIs) @ 4,621/- per Annum x322 Units= Rs. 14.88 Lakhs:
73.8	Diagnostics, Consumables & Sample Transportation-Consumables/ Lab materials for Districts (DMCs) For Smear Microscopy and Fluorescent Microscopy					140.40	1	140.40	Ongoing Activity As proposed by State, 50% of total test to be conducted by upfront NAAT & 50% by microscopy Lab Consumables requirement for DMCs for Smear Microscopy and Fluorescent Microscopy: 1. Cost towards Lab consumables requirement for DMCs at PHC HWCs level to be met out of 15th Finance Commission funding for Primary Health care Services (expected 40% of total microscopic testing). 2. Lab Consumables for DMCs at TU and Higher Units to be proposed in PIP 2024-25. Number of pulmonary microbiologically confirmed cases = 60% of 65000 = 39000 cases Out of the 39000 cases, number to be diagnosed by microscope = 50% of 39000 = 19500 cases Considering 60% of 19500 to be diagnosed at TU & Higher Units (19500 x 60%= 11700)
74.8.1	For Detection of +Ve Case	Per Test	50	0.00	11700	46.80	11700	46.80	Budget Proposed: i. 11700 cases X 10 tests to Detect one +ve case X Rs.50/- per test)= Rs.58.50 lakhs ii. 39000 cases X 6 follow up tests X Rs.50/- per test= Rs.117.00 lakhs Total: Rs.58.50 lakhs +Rs. 117.00 Lakhs = Rs.175.50 lakhs (Budgeted 80%)
74.8.2	For follow up tests	Per Test	50	0.00	39000	93.60	39000	93.60	
73.9	Diagnostics, Consumables & Sample Transportation-Sample collection & transportation charges					173.64		173.64	



Sl. No.	Scheme/ Activity	Approval in 2024-26							
		Unit of Measure	Unit Cost (Rs)	Unit Cost (Rs. Lakhs)	FY 2024-25		FY 2025-26		State's Remarks
					Quantity/ Target	Budget (Rs. Lakhs)	Quantity/ Target	Budget (Rs. Lakhs)	
73.9.1	Sputum collection and transportation from Non DMC PHIs to DMC or DTC/ DMC/ Collection Centre to Molecular Lab (CBNAAT)/Culture &DST lab by non-salaried Treatment supporter/ Community Volunteer/govt staff without provision of TA/ Patient attendant/ courier agency within a pre decided time limit (Within the District)	Per Visit	400	0.004	50232	160.74	50232	160.74	Ongoing Activity Transportation through Volunteer/ Govt. Staff- As per actual cost per visit through public transport (Within district Rs. 400 per visit; Outside district upto Rs.1000 per visit) or norms approved by the State Health Society for such activity Through Human Carrier- As per actual Cost/ Human Carrier up to Maximum Rs.400/- Budget requirement: 322 TUs X 52 Weeks X 3 times per week X Rs.400/- Max per visit = Rs.200.93 Lakhs Budget proposed 80% as expecting UDST at the block level after saturating all blocks with NAAT machines.
73.9.2	Sputum collection and transportation from Non DMC PHIs to DMC or DTC/ DMC/ Collection Centre to Molecular Lab (CBNAAT)/Culture &DST lab by non-salaried Treatment supporter/ Community Volunteer/govt staff without provision of TA/ Patient attendant/ courier agency within a pre decided time limit (Outside the District)	Per Visit	1000	0.01	3224	12.90	3224	12.90	Ongoing Activity Background: Currently C&DST Lab be functional in IRL Cuttack & RMRC Bhubaneswar. 2 more C&DST Labs to be functional at VIMSAR Burla & AIIMS Bhubaneswar. Proposal: Transportation through Volunteer/ Govt. Staff- As per actual cost per visit through public transport (Outside district upto Rs.1000 per visit) or norms approved by the State Health Society for such activity. Through Human Carrier / Courier- As per actual Cost/ Human Carrier / Courier up to Maximum Rs.1,000/- Budget Requirement: 31 NTEP Districts X 52 Weeks X 2 times per week X Rs.1,000/- Max per visit = Rs.32.24 Lakhs Budget proposed: 40%
73.10	Capacity Building including Trainings					356.64		270.70	
73.10.1	State Level Training					45.39		34.06	
73.10.1.1	5 days Initial Training of MOTC on NTEP at ATD &TC, CTC.	20/ Batch	145813	1.46	5	7.29	0	0.00	Justification: As guideline has been revised so it is suggested to orient DTOs on Revised guideline. State load: MOTC-318 at CHC level Target for 2024-25: 100 person (5 batches) Target for 2025-26: No batches proposed Batch Size: 5 days training @20 per batch Implementing agency: ATD & TC , Cuttack . Provide 60% Accommodation. No RP fees for ATD&TC faculties.

D. B. / 15/8/2024

Sl. No.	Scheme/ Activity	Approval in 2024-26							
		Unit of Measure	Unit Cost (Rs)	Unit Cost (Rs. Lakhs)	FY 2024-25		FY 2025-26		State's Remarks
					Quantity/ Target	Budget (Rs. Lakhs)	Quantity/ Target	Budget (Rs. Lakhs)	
73.10.1.2	2 Days Training of Community Health Officers (TOT) At ATC CTC at State level	30/ batch	97875	0.98	2	1.96	0	0.00	Justification: The Community Health Officers are new to the Revised guideline of programme, hence Training is required. State load: 62 DPC & PMDT coordinator, HQ STS/ PPM Coordinator Approved load for 2 years: 62 person (2 batch (@ 30/ batch) Target for 2024-25: 2 batches (@ 30/ batch) Target for 2025-26: No batches Implementing agency: ATD & TC , Cuttack . Provide 60% Accommodation. No RP fees for ATD&TC faculties.
73.10.1.3	3 days State level Training on EQA Training for DTOs	30/ batch	141263	1.41	1	1.41	0	0.00	Justification: Some DTOs are newly posted, Hence the Training is required. State load: 31 DTOs Proposed load: 30 person (1 batch (2 days/Training @ 30/ batch) Target for 2024-25: 1 batches (@ 30/ batch) Target for 2025-26: Not Proposed Implementing agency: ATD & TC , Cuttack . Provide 60% Accommodation. No RP fees for ATD&TC faculties.
73.10.1.4	10 Days Training of LTs of DMCs- ZN Initial (Comprehensive) Govt.+ Non Govt. at ATD & TC , Cuttack .	15/ batch	183375	1.83	10	18.34	10	18.34	Justification: This is required only for Newly Joined LTs under NTEP. Training of LTs of DMCs- ZN Initial (Comprehensive) Govt.+ Non Govt. Implementing agency: ATD & TC , Cuttack . (Integrated Training of LTs for ZN Stain, LED FM) Duration of the training :10 days State load: 500 LTs to be recruited through SSSC during 2022-23 Approved load for 2 Years: 255 person (17 batches @15/ batch) Target for 2024-25: 10 Batches Target for 2025-26: 10 Batches
73.10.1.5	5 days comprehensive training of district Microbiologist on ZN microscopy, TruNAT, CBNAAT, IGRA/CyTB and EQA	15/batch	103125	1.03	5	5.16	5	5.16	New Activity Justification: This is required for ensuring quality of testing in the laboratory and will enhance capacity building of lab technicians. Microbiologists posted at DHH to be engaged in this activity. They will travel to laboratory and will supervise and monitor lab persons. In addition these microbiologists will train identified LTs from blocks on EQA (district will identify LTs from blocks who will be utilized as STLS for NTEP EQA activities at block and sub-block level laboratories) at district level. State Load: 75 microbiologists at district level Required load for 2024-25: 5 batches (15/batch) Duration of the training :5 days Required load for 2025-26: 5 batches (15/batch) Duration of the training :5 days Implementing agency: ATD & TC , Cuttack Provide 60% Accommodation. No RP fees for ATD&TC faculties.

D. B. S.
15/3/2024

Sl. No.	Scheme/ Activity	Approval in 2024-26							
		Unit of Measure	Unit Cost (Rs)	Unit Cost (Rs. Lakhs)	FY 2024-25		FY 2025-26		State's Remarks
					Quantity/ Target	Budget (Rs. Lakhs)	Quantity/ Target	Budget (Rs. Lakhs)	
73.10.1.6	3 days Refresher Training of STLS on EQA at ATD & TC , Cuttack	15/batch	67875	0.68	3	2.04	2	1.36	New Activity Justification: STLS need refresher training on EQA for ensuring quality component of laboratory STLS in place = 77 Required load for 2024-25 : 3 batches (15/batch) Required load for 2025-26 : 2 batches (15/batch) Implementing agency: ATD & TC , Cuttack Provide 60% Accommodation. No RP fees for ATD&TC faculties. Duration of the training :3 days
73.10.1.7	2 days state-level workshop of district NTEP team (DTO, DPC, PPM) on ACSM to address identified programatic gaps	per batch	324990	3.25	2	6.50	2	6.50	New Activity Justification: This state level workshop for district NTEP staffs (DTO, DPC, PPM) is required to strengthen district level ACSM activities by collaborative learning through workshop.
73.10.1.8	2 Days Re-Training of Capacity building workshop on Data Management (NIKSHAY/ NIKSHAY AUSADHI) at Academy of Broadcasting and Multimedia Prashar Bharati by State TB Cell	per batch	135220	1.35	2	2.70	2	2.70	Ongoing Activity Justification: This is required for staff under NTEP to increase their technical and managerial expertise in NIKSHAY /Nikshay Ausadhi. Implementing agency: State TB Cell Duration of the training :2 days State load : 62 (2 NTEP staffs from each district - DPC/HQ STS/any person handling Ni-kshay). In 2 batches (@30-32/batch) Target for 2024-25:2 Batches (@ 30-32/batch) Target for 2025-26:2 Batches (@ 30-32/batch)
73.10.2	District Level Training					194.41		119.82	
73.10.2.1	3 days Training of TB Champions	20 Per Batch	51493	0.51	37	19.05		0.00	Justification: TB Champions are being newly included in the Programme, hence Training is required. Districts to identify TB Champions for each HWCs & initiate TB Champion training for community engagement activities at districts level. Implementing Agency - DTC Duration of the training 3 days Total batch proposed : 37 batches (31 Dist x 1 batches each + 1 additional batch for Balasore, Cuttack, Ganjam, Keonjhar,Mayurbhanj & Sundargarh) Total batch proposed for 2024-25: : 37 @ Rs.0.51 lakh per batch for 1 sensitization Training.



Sl. No.	Scheme/ Activity	Approval in 2024-26							
		Unit of Measure	Unit Cost (Rs)	Unit Cost (Rs. Lakhs)	FY 2024-25		FY 2025-26		State's Remarks
					Quantity/ Target	Budget (Rs. Lakhs)	Quantity/ Target	Budget (Rs. Lakhs)	
73.10.2.2	1 day Training of Community Volunteers on NTEP Programme	30 Per Batch	25118	0.25	37	9.29	37	9.29	Ongoing Activity Training of Community Volunteers: (MPW, MPHS, Pharmacists, PHEOs at District level) Implementing agency: DTC Duration of the training :1 day Batch size:30 per batch State Load: 3060 volunteers involved in TB Activities Total batch approved for 2024-25 & 2025-26: 37 batches (31 Dist x 1 batches each + 1 additional batch for Balasore, Cuttack, Ganjam, Keonjhar,Mayurbhanj & Sundargarh)
73.10.2.3	1 Day Training of CHC LTs on EQA and Trunat at district level	10 Per Batch	9878	0.10	37	3.65	37	3.65	New Activity: Training of CHC LTs on EQA and Trunat at district level : Implementing agency: DTC Duration of the training :1 day Total State load: 300 person Batch size: 10 per batch Total batch proposed for 2024-25: 37 Batches Total batch proposed for 2025-26: 37 Batches Total batch: 37 batches (31 Dist x 1 batches each + 1 additional batch for Balasore, Cuttack, Ganjam, Keonjhar,Mayurbhanj & Sundargarh)
73.10.2.4	Any other (1 day Training of staff from Mobile Health Units (MHU,RBSK, RKSK, NRC))on case detection.	30 Per Batch	26693	0.27	31	8.27	31	8.27	Ongoing Activity Training of staff from Mobile Health Units (MO, ANM, pharmacist), MHU RBSK, RKSK, NRC have been engaged across the State for ensuring health services at village level State load : 314 x3= 942 persons (@ 3 person/ inst.) Implementing agency: DTC Duration of the training :1 day Batch size: 30 per batch Proposed load for 2 years: 62 batches Target for 2024-25 & 2025-26: 31 batches in each year Justification: Training will improve case notification across the State.
73.10.2.5	1 day Training to General Health Staffs and Different Cadres of NTEP on Risk Identification, Assessment, Referral and Management of High Risk TB Patients for Differentiated Care at District level.	20 Per Batch	19073	0.19	37	7.06	37	7.06	Ongoing activity Training of staff (MOs from DHH & Block, STS & TBHV Staffs at District level) State load: 1075 person (@1 from 322 TUs+ 109 STLS + @2 from 314 CHC staff) Approved load for 2 Years: 1075 persons Target for 2024-25 & 2025-26: 37 batches in each year (31 Dist x1 batch each + 1 batch extra for Balasore, Cuttack,Ganjam, Keonjhar,Mayurbhanj & Sundargarh) @ Rs.0.19 lakh per batch Justification: Training will improve case notification in tribal blocks.mplementing agency: DTC Duration of the training :1 day

D. B. Singh
15/3/2024

Sl. No.	Scheme/ Activity	Approval in 2024-26							
		Unit of Measure	Unit Cost (Rs)	Unit Cost (Rs. Lakhs)	FY 2024-25		FY 2025-26		State's Remarks
					Quantity/ Target	Budget (Rs. Lakhs)	Quantity/ Target	Budget (Rs. Lakhs)	
73.10.2.6	1 Day Block Level Training of CHOs & MOs PHC HWC on differentiated TB Care	20 Per Batch	16159	0.16	314	50.74		0.00	New activity Training Staffs: CHO, Medical officer of PHC-HWC Load: 4810 CHOs + 1394 MOs of PHC-HWC = 6204 Proposed Target: All 314 blocks to conduct one batch to orient all CHOs, MO-PHC-HWCs and HWC teams. Target for 2024-25 : 314 batches Justification: Training will improve case notification in tribal blocks.mplementing agency: DTC Duration of the training :1 day
73.10.2.7	1 day Orientation for Pvt. Practitioners on NTEP	30 Per Batch	26693	0.27	18	4.80	0	0.00	Ongoing Activity Training of staff (Pvt. Practitioners) Only districts where Medical Colleges are not there shall conduct this one day orientation for private practitioners. Implementing agency: DTC Duration of the training :1 day Proposal for 2024-25 : 18 (18 Dist x1 batches each DHH) Batch size: 30 per batch Proposal for 2025-26 : Nil Batch size: 30 per batch Total batch proposed : 31 @ Rs.0.27 lakh per batch Justification: Training will improve case notification in private sector
73.10.2.8	2 days District level Training of CHOs/Mos/HWC Team for Provision of TB Services and Outreach Activities	30 Per Batch	51735	0.52	160	82.78	160	82.78	Ongoing Activity Training of staff (CHOs/Mos/HWC Team): State load: 3510 CHOs by Mar'22 +1394 MOs PHC HWC=4904 person Approved target for 2 years: 4440 person (148 Batches @30/ batch) Implementing agency: DTC Target for 2024-25 & 2025-26: 160 batches in each year Justification: As guideline has been revised so it is suggested to orient the MOs on Revised guideline.
73.10.2.9	1 day Training at District level for MOs and STS of TUs on LTBI management (PMTPT)	30 / Batch	28268	0.28	31	8.76	31	8.76	Justification: PMTPT is entirely one newer initiative. State load: 644 person (MOs & STS) for 2 years Target for 2024-25 & 2025-26: 31 batches in each year Implementing Agency- DTC Duration of the training 1 day Batch size:30 per batch Total batch Approved : 31 (1 batch each for 31 TB DHH)
73.10.3	Any other (Specify) Training for Active Case Finding of TB Patients					116.83		116.83	

D. B. G.
15/3/2024

Sl. No.	Scheme/ Activity	Approval in 2024-26							
		Unit of Measure	Unit Cost (Rs)	Unit Cost (Rs. Lakhs)	FY 2024-25		FY 2025-26		State's Remarks
					Quantity/ Target	Budget (Rs. Lakhs)	Quantity/ Target	Budget (Rs. Lakhs)	
73.10.3.1	Training of TB Champions (TOT)	Per Batch	40000	0.40	0	0.00	0	0.00	Ongoing Activity Training of TB Champions (TOT): Implementing agency: ATD & TC , Cuttack Duration of the training :2 days Batch size:15 per batch Total batch Proposed : 2 batches in each year (@ Rs.0.40 lakh per batch) Justification: As guideline has been revised so it is suggested to orient DTOs on Revised guideline
73.10.3.2	Orientation & Training for ACF Activity District level one day Orientation training of Programme Officers	Per Batch/ Per Round	19073	0.19	36	13.73	36	13.73	Ongoing Activity: District level one day Orientation training of Programme Officers (20 POs) Fund proposed for 2024-25: Rs.19,073 per batch X 31 Districts and 5 Urban Areas x 2 rounds = Rs.13.73 Lakhs
73.10.3.3	Orientation & Training for ACF Activity One day Block Level Orientation training of Field level Service providers	Per Batch/ Per Round	16159	0.16	319	103.09	319	103.09	Ongoing Activity: One day Block Level Orientation training of Field level Service providers (50 persons) Fund proposed for 2024-25: @ Rs.16,159 per batch X 319 batches (in 314 blocks and 5 batches in 5 Municipal Corporation Area) x 2 rounds = Rs.103.09 Lakhs
73.11	CME (Medical Colleges)					18.54		18.54	
73.11.1	Faculty Members	30 Per Batch	32000	0.32	17	5.44	17	5.44	Ongoing Activity Sensitization of Faculty Members of Medical colleges: Duration of the training 1 day Batch size:30 per batch Total batch Proposed : 17 (one per MCH) @ Rs.0.32 lakh per batch 1. SCB MCH, 2. MKCG MCH, 3. VSS MCH, 4. SLN MCH Koraput, 5. PRM Mayurbhanj, 6. BB MCH, Bolangir, 7. FM MCH Balasore, 8. AIIMS, Bhubaneswar, 9. SUM Bhubaneswar, 10.KIIMS BBSR, 11. Hi-Tech MCH, BBSR, 12. SJMCH, Puri, 13. DDMCH Keonjhar, 14. GMC sundargarh, 15. PGIMER BBSR, 16. SRM MCH Kalahandi, 17. Hi-Tech MCH Rourkela

D. B. G.
15/3/2024

Sl. No.	Scheme/ Activity	Approval in 2024-26							
		Unit of Measure	Unit Cost (Rs)	Unit Cost (Rs. Lakhs)	FY 2024-25		FY 2025-26		State's Remarks
					Quantity/ Target	Budget (Rs. Lakhs)	Quantity/ Target	Budget (Rs. Lakhs)	
73.11.2	Residents & Interns	50 Per Batch	20000	0.20	37	7.40	37	7.40	Ongoing Activity Sensitization of Residents & Interns on RNTCP: Duration of the training 1 day Batch size:50 per batch (37 batches to be trained =1850 participants to be trained - 450 participants from SCB, MKCG & VSS and rest 1400 from rest all 14 MCH including PGIMER BBSR) Total batch proposed : 37 (3 per annum for SCB, MKCG & VSS and 2 per annum for rest 14 MCH including PGIMER BBSR) per MCH) @ Rs.0.20 lakh per batch 1. SCB MCH, 2. MKCG MCH, 3. VSS MCH, 4. SLN MCH Koraput, 5. PRM Mayurbhanj, 6. BB MCH, Bolangir, 7. FM MCH Balasore, 8. AIIMS, Bhubaneswar, 9. SUM Bhubaneswar, 10.KIIMS BBSR, 11. Hi-Tech MCH, BBSR, 12. SJMCH, Puri, 13. DDMCH Keonjhar, 14. GMC sundargarh, 15. PGIMER BBSR, 16. SRM MCH Kalahandi, 17. Hi-Tech MCH Rourkela
73.11.3	CME of Private Practitioners	30 Per Batch	30000	0.30	17	5.10	17	5.10	Ongoing Activity Sensitization of Private Practitioners on NTEP: Duration of the training 1 day Batch size:30 per batch Total batch Proposed : 17 (one per MCH) @ Rs.0.30 lakh per batch 1. SCB MCH, 2. MKCG MCH, 3. VSS MCH, 4. SLN MCH Koraput, 5. PRM Mayurbhanj, 6. BB MCH, Bolangir, 7. FM MCH Balasore, 8. AIIMS, Bhubaneswar, 9. SUM Bhubaneswar, 10.KIIMS BBSR, 11. Hi-Tech MCH, BBSR, 12. SJMCH, Puri, 13. DDMCH Keonjhar, 14. GMC sundargarh, 15. PGIMER BBSR, 16. SRM MCH Kalahandi, 17. Hi-Tech MCH Rourkela
73.11.4	Support to Conferences, Symposiums, Panel discussions and Workshops organized at National and state levels and at level of Medical college	Per Activity	100000	1	0	0.00	0	0.00	Ongoing Activity To be met out of HSS head.



Sl. No.	Scheme/ Activity	Approval in 2024-26							
		Unit of Measure	Unit Cost (Rs)	Unit Cost (Rs. Lakhs)	FY 2024-25		FY 2025-26		State's Remarks
					Quantity/ Target	Budget (Rs. Lakhs)	Quantity/ Target	Budget (Rs. Lakhs)	
73.11.5	1 day Operational Research Workshop for Medical Colleges (to be conducted in one Medical College)	Per workshop	60000	0.6	1	0.60	1	0.60	New Activity: Operational research is one of the key component in NTEP towards development of strategic plans towards TB elimination. So, it has been decided by the STF chair and STO to conduct one operational research workshop with involvement of at least one medical college staff from each medical colleges to review and discuss research activities conducted at the medical colleges. One day Operational Research workshop shall be conducted in one of the Medical College once in a year. Venue for the workshop will be provided by the medical college. Budget proposed for 2024-25: 1 batch @ Rs. 60000/-per batch Budget proposed for 2025-26: 1 batch @ Rs. 60000/-per batch 1. Travel cost for 20 participants @ Rs 2000/- per participant (Total Rs. 40000/-) The travel cost will be reimbursed on production of tickets by public transport. 2. Refreshment, Lunch for 30 participants @ Rs 500/- per person (Total Rs. 15000/-) 3. Other including meeting materials = Rs 5000/-
73.12	Community engagement activities					751.44		751.44	
73.12.1	TB Champions	Per month	3500	0.035	15456	324.58	15456	324.58	Ongoing Activity Proposal 2024-25: Patients support initiatives by TB Champions for improving treatment compliance of TB patients at 1288 PHC- HWCs (i.e. 100% of total 1288 PHC HWCs to be focused in 2024-25) Progress: 300 TB Champions out of 565 selected HWCs are already engaged. 1. Organizing support group meeting on fortnight basis: @Rs.500/- X 2 nos= Rs.1000/- 2. Home visit by TB champions for post treatment follow up: all patients who have completed TB treatment will be followed up for next 2 years to ensure there is no relapse of TB by following up TB screening among them.: weekly once: @Rs.500/- X 4 no= Rs.2000/- 3. Attending monthly meeting of TB Champions at district level: @ Rs. 500/- Total Budget for 2024-26: Rs. 3500/- per month x 12 months x 1288 HWCs = 378.67 Lakhs (Budgeted 60%) per year

D. B. / 15/8/2024

Sl. No.	Scheme/ Activity	Approval in 2024-26							
		Unit of Measure	Unit Cost (Rs)	Unit Cost (Rs. Lakhs)	FY 2024-25		FY 2025-26		State's Remarks
					Quantity/ Target	Budget (Rs. Lakhs)	Quantity/ Target	Budget (Rs. Lakhs)	
73.12.2	Payment of Incentive To ASHAs For Referral of TB Cases (Negative Cases)	Per Test	100	0.001	216500	216.50	216500	216.50	Ongoing Activity The presumptive TB examination rate increased remarkably in 2020-21 (1264 per lakh presumptive TB examination rate in 2020, increased to 1725 per lakh presumptive TB examination rate in 2021). For presumptive TB examination rate ASHAs as informants for negative cases plays a vital contributory roll. Proposed Budget for FY 2024-26: Assuming 21650 cases to be diagnosed through ASHAs effort (out of total 65000 cases, assuming 21667 cases (1/3 cases) diagnosed by the Medical Colleges and 50% (21666 cases) of the rest by Other Health Institutes). For 21650 cases to be diagnosed, required Nos. of Tests = 216500 (Expected 10 tests required to detect 1 +ve case) per year Details at NTEP Write-up Annexure 10 -ASHA negative incentive
73.12.3	ASHA incentive for Sunday ACF under comprehensive PHC services at model HWCs	Per ASHA Per Month	150	0.0015	32200	173.88	32200	173.88	Ongoing Activity ASHA incentive for Sunday ACF under comprehensive PHC services at 1288 PHC-HWCs to be focused in 2024-25 & 2025-26) Justification: ASHAs would conduct Active Case Finding on one Sunday in a month and cover all houses in her area in a quarter. Thus, ASHA is expected to visit each house 4 times in a year. Funds approved for ASHA's visit at 150 per Sunday with the assumption that there are 25 ASHAs in a PHC. She has to send at least 20 samples after active case finding to nearest DMC to get the incentive Budget proposed for FY 2024-25 : Rs.150/- per ASHA p.m. x 25 ASHAs per HWC x 1288 HWCs x 12 months = Rs.579.60 lakhs (Total budget)= Rs.173.88 lakhs (Budgeted 30%) Budget proposed for FY 2025-26 : Rs.150/- per ASHA p.m. x 25 ASHAs per HWC x 1288 HWCs x 12 months = Rs.579.60 lakhs (Total budget)= Rs.173.88 lakhs (Budgeted 30%) Expenditure : 28.00 % of Budget in the FY 2022-23.
73.12.4	Incentive for Community volunteers undertaking active case finding	Per day/ per round	100	0.001	45600	36.48	45600	36.48	Ongoing Activity: Total House hold to be covered =11.40 lakhs Households to be covered per day = 50 Nos Total days required to cover total house hold= 22800 days (11.40 lakhs / 50 nos.) to be covered in a round x 2 rounds= 45600 Days. Proposed Incentive for FY 2024-26= Rs.100/- per day per round x 45600 man days= Rs. 45.60 Lakhs per year, budgeted 80% looking into expenditure trend

D. B. / 15/8/2024

Sl. No.	Scheme/ Activity	Approval in 2024-26							
		Unit of Measure	Unit Cost (Rs)	Unit Cost (Rs. Lakhs)	FY 2024-25		FY 2025-26		State's Remarks
					Quantity/ Target	Budget (Rs. Lakhs)	Quantity/ Target	Budget (Rs. Lakhs)	
73.12.5	M& E for Active Case Finding of TB Patients	Per Round	3990000	39.90	2		2		Ongoing Activity Active Case finding for TB cases (RNTCP) Population Coverage: 57.00 Lakhs (51 Lakhs Population from rural and 6.00 Lakhs from urban slums & other vulnerable pockets-Targeted as per current year coverage) Approved Rounds: Twice (Tentatively in September & Feb) Approved Activity: Monitoring & Supportive Supervision 3.1. Mobility Support & POL for Active Case Finding: - Estimated Cost- Rs.28.50 Lakhs (@ Rs. 5,000/- for every 10,000 population) 3.2. Incidental Charges – Estimated Cost – Rs.11.40 Lakhs (@ Rs.2000/- per every 10000 population) 3.3. Other Logistics 3.3.1 Sputum Transportation – from existing head 3.3.2 Transportation of samples to CBNAAT Site – From Existing head Total Cost Per round : Rs.28.50 lakhs + Rs.11.40 lakhs = Rs.39.90 lakhs Budget Proposed for 2 rounds: Rs.39.90 lakhs x 2 =Rs.79.80 lakhs Budget Shifted to HSS-11 SL No 194

D. B. G.
15/8/2024

Sl. No.	Scheme/ Activity	Approval in 2024-26							
		Unit of Measure	Unit Cost (Rs)	Unit Cost (Rs. Lakhs)	FY 2024-25		FY 2025-26		State's Remarks
					Quantity/ Target	Budget (Rs. Lakhs)	Quantity/ Target	Budget (Rs. Lakhs)	
73.13	Vehicle Allowance	Per Annum/ Per person	12000	0.12	293		293		Ongoing Activity Proposal as per Gol norms: 2 wheeler for STS/ STLS/ Dist. PMDT & TBHIV Coordinator/ PPM Coordinator Justification: Replacement of 301 nos of vehicle is required as the vehicles have completed more than 6 years and covered more than 100000 Km./vehicles have become off-road. Changes made as per States decision: Justification for providing vehicle allowances instead of purchase of new vehicle for field staff (NTEP): As per Gol guidelines, used vehicles can be changed on completion of every 6 years term or running more than 1,00,000 KMs. As State is finding difficulty in maintenance of vehicles and condemnation/ disposal of old vehicles, following proposal has been placed for consideration. Providing Vehicle Allowance to Staff : Plan is to provide Rs.1000/- PM as vehicle allowances to concerned staff if s/he is using its own vehicle for field monitoring for recommended no of days as per the ToR and submit filed visit report to all concerned as per guidelines. This will be exclusive of POL cost claimed for field visits as per Society norms. Justification for arriving the cost norms for vehicle allowance: A new vehicle (Two Wheeler) is costing about Rs.70,000/- inclusive of all taxes etc. The age of vehicle for use is about 6 years as per Gol guidelines. So annual expenditure on the head is about Rs.12,000/- (Rs.70,000/ 6=11,666). Hence, as per the calculation, Rs.1000/- can be given spent on the head. Coverage: The provision will be applicable for those 293 Staff who has no vehicle / vehicle attained the age for condemnation. The same provision will be extended to others gradually. Budget: @Rs.1000/- per month per person X 12 months X 293 persons = Rs.35.16 lakhs
73.14	Printing					31.94		31.94	Ongoing activity proposed as approved last year Fund Approved for printing at 1. State Level : Rs. 3.00 Lakhs 2. Multi colored patient identity Card with awareness messages for availability of free diagnostics and anti TB drugs in health facilities upto HWC level, to achieve case notification and adherence. Budget: @ Rs. 5/- per card x 70,000 patients (in cluding 10 % buffer)= Rs. 3.50 Lakhs 3. DTC Level:@ Rs. 8000/- per block x 314 blocks+ (4 for urban areas Cuttack-1, Bhubaneswar-2, Rourkella-1) =Rs. 25.44 Lakhs. Printing Details at DTC level: a. 7 types of Registers b. 15 Types Formats c. Patient Information Booklet
73.14.1	State Level	Lumpsum	650000	6.50	1	6.50	1	6.50	Proposed as proposed last year approval
73.14.2	DTC Level	Per DTC	8000	0.08	318	25.44	318	25.44	Proposed as proposed last year approval

D. B. G.
15/3/2024

Sl. No.	Scheme/ Activity	Approval in 2024-26							
		Unit of Measure	Unit Cost (Rs)	Unit Cost (Rs. Lakhs)	FY 2024-25		FY 2025-26		State's Remarks
					Quantity/ Target	Budget (Rs. Lakhs)	Quantity/ Target	Budget (Rs. Lakhs)	
73.15	Hand Held Tablets								Tablets have been provided to STS, STLS, PPM Coordinator, PMDT Coordinator, DPC out of Supplies form CTD. No additional requirement proposed in the current year.
73.16	Sub-national Disease Free Certification: Tuberculosis	Per district	200000	2.00	8	16.00	8	16.00	Ongoing Activity: To claim the sub national disease free certification the districts are nominated based on indicators of 1. Nos. needed to Test (NNT) - Min-20% increase in comparison to 2015 Baseline Data. 2. TB Score - Min. 80% 3. Drug Consumption & Drugs Sale in Public & Pvt. sector - Decrease by 20% in comparison to 2015 Baseline Data. State is proposing 08 Nos. of districts to claim Bronze certification in the Year 2024-25 and 08 Nos. in the Fy 2025-26 along with State level claim for Bronze in 2024-26. Proposed in 2024-25 : 08 districts (to be decided based on prerequisites during Claim submission) Proposed in 2025-26: 08 districts (to be decided based on prerequisites during Claim submission)
73.17	Thesis / Studies for Medical Colleges	No. of thesis	30000	0.30	17	5.10	17	5.10	Ongoing Activity Financial support to PG Student in Govt. & Pvt. MCHs for preparation of Thesis on subject on TB Budget for 2024-26: @ Rs. 30000/- per thesis per MCH x 17 MC&H= Rs. 5.10 Lakhs per year Coverage (13 Govt, 3 Pvt & AIIMS): 1. SCB MCH, 2. MKCG MCH, 3. VSS MCH, 4. SLN MCH Koraput, 5. PRM Mayurbhanj, 6. BB MCH, Bolangir, 7. FM MCH Balasore, 8. AIIMS, Bhubaneswar, 9. SUM Bhubaneswar, 10.KIIMS BBSR, 11. Hi-Tech MCH, BBSR, 12. SJMCH, Puri, 13. DDMCH Keonjhar, 14. GMC sundargarh, 15. PGIMER BBSR, 16. SRM MCH Kalahandi, 17. Hi-Tech MCH Rourkela
73.18	Operational Research	No of Research	200000	2.00	3	6.00	3	6.00	Ongoing Activity: Research activities by MCHs/ Research institutes will play pivotal role for planning of different strategies towards TB elimination activities by 2025. Proposed Budget in 2024-26: Rs.2.00 Lakhs x 3 Research proposal = Rs. 6.00 Lakhs per year
73.19	CIE/ SIE/ ZSS Mission					25.60		25.60	
73.19.1	State Level					7.00		7.00	Proposed as approved last year approval
73.19.1.1	Expenditure for State internal evaluation, State Supervisory visit, Joint supervisory visit, OSE visit etc.	Lumpsum	300000	3	1	3.00	1	3.00	Ongoing Activity Expenditure in relation to State Internal Evaluation- 6 nos, Central Internal Evaluation by Gol- 1 nos & any other Central Govt. Monitoring.etc. Lumpsum Rs. 3.00 Lakhs
73.19.1.2	State level Review meeting	Per meeting	100000	1	4	4.00	4	4.00	Ongoing Activity State level Review meeting of NTEP @ Rs. 1.00 laks per meeting x 4 = Rs.4.00 Lakhs

D. B. S.
15/3/2024

Sl. No.	Scheme/ Activity	Approval in 2024-26							
		Unit of Measure	Unit Cost (Rs)	Unit Cost (Rs. Lakhs)	FY 2024-25		FY 2025-26		State's Remarks
					Quantity/ Target	Budget (Rs. Lakhs)	Quantity/ Target	Budget (Rs. Lakhs)	
73.19.2	District Level Review meeting	Per meeting	10000	0.1	186	18.60	186	18.60	Ongoing Activity Bi-Monthly Performance Monitoring meeting @ 6nos. Per DTC x 31 DTCs = 186 meetings Implementing agency: DTC
73.20	NTF/ ZTF/ STF					4.44		4.44	
73.20.1	Travel support for attending NTF, ZTF, STF meetings for Govt. Medical Colleges	Per Unit	20000	0.20	10		10		Ongoing Activity : 5 members x 2 nos (ZTF & NTF) of task force to attend ZTF and NTF meeting. Budget to be kept at STC. Proposed Budget for 2024-25: @Rs. 0.20 Lakhs x 5 members from MCH x 2 meetings (NTF & ZTF) = Rs. 2.00 lakhs Proposed Budget for 2025-26: @Rs. 0.20 Lakhs x 5 members from MCHs x 2 meetings (NTF & ZTF) = Rs. 2.00 lakhs Budget Shifted to HSS-11 SL No 194
73.20.2	Communication & other expenses	Per Unit	10000	0.10	13		13		Ongoing Activity: Proposed for Govt Medical College : 1. SCB MCH, 2. MKCG MCH, 3. VSS MCH, 4. SLN MCH Koraput, 5. PRM Mayurbhanj, 6. BB MCH, Bolangir, 7. FM MCH Balasore, 8. AIIMS, Bhubaneswar,9.SJMCH, Puri, 10. DDMCH Keonjhar, 11. GMC sundargarh, 12. PGIMER BBSR, 13. SRM MCH Kalahandi, Proposed Budget: @Rs.10000/- X 13 Govt. MCHs = Rs. 1.30 lakhs Budget Shifted to HSS-11 SL No 194
73.20.3	Organizational cost for STF Meeting	Per meeting	20000	0.2	4	0.80	4	0.80	Ongoing Activity Proposed as per 2023-24 Approval. STF meeting done in quarterly basis as per Gol Norm. Proposed Budget: Rs.0.20 lakh x 4 Nos = Rs.0.80 lakh
73.20.4	Core Committee Meeting	Per meeting	3000	0.03	68	2.04	68	2.04	Ongoing Activity Approved Medical College both Govt & private: 1. SCB MCH, 2. MKCG MCH, 3. VSS MCH, 4. SLN MCH Koraput, 5. PRM Mayurbhanj, 6. BB MCH, Bolangir, 7. FM MCH Balasore, 8. AIIMS, Bhubaneswar, 9. SUM Bhubaneswar, 10.KIIMS BBSR, 11. Hi-Tech MCH, BBSR, 12. SJMCH, Puri, 13. DDMCH Keonjhar, 14. GMC sundargarh, 15. PGIMER BBSR, 16. SRM MCH Kalahandi, 17. Hi-Tech MCH Rourkela Budget Proposed for 2024-26: Rs. 3000/- per meeting per Quarter x 17 Medical colleges = Rs.2.04 Lakhs per year
73.20.5	Monitoring visit of STF chair and Vice-chair	Per vist	20000	0.2	8	1.60	8	1.60	New activity: STF chair and Vice chair will visit to Medical colleges for monitoring to increase contribution of Medical colleges in various NTEP activities. STF chair and vice-chair shall visit one medical college in each quarter to assess and improve the performance in NTEP activities. Budget Proposed for 2024-2025: 8 x Rs 20000/- per visit (2 days) for travel (hired vehicle) and accommodation. Budget Proposed for 2025-26: 8 x Rs 20000/- per visit (2 days) for travel (hired vehicle) and accommodation.

D. B. G.
15/8/2024

Sl. No.	Scheme/ Activity	Approval in 2024-26							
		Unit of Measure	Unit Cost (Rs)	Unit Cost (Rs. Lakhs)	FY 2024-25		FY 2025-26		State's Remarks
					Quantity/ Target	Budget (Rs. Lakhs)	Quantity/ Target	Budget (Rs. Lakhs)	
73.21	State/District TB Forums					4.54		4.54	1. State level TB Forums: 2 meetings per annum @ Rs.10,000/- per meeting = Rs.0.20 lakhs 2. District level TB Forums: 2 meetings per annum @ Rs.7,000/- per meeting in 31 districts =Rs.4.34 lakhs
73.21.1	State level TB Forums	Per Meeting	10000	0.1	2	0.20	2	0.20	Ongoing Activity State TB Forum @ Rs 0.10 Lakh per meeting (Rs 0.05 lakh for Stationary, refreshment and venue. Rs 0.05 lakh for mobility & loss of wages of 10 nos. of non-govt members)
73.21.2	District level TB Forums	2 meetings Per district	7000	0.07	62	4.34	62	4.34	Ongoing Activity Dist. TB Forum @ Rs 0.07 Lakh per meeting (Rs 0.02 lakh for Stationary, refreshment and venue. Rs 0.05 lakh for mobility & loss of wages of 10 nos. of non-govt members)
74	Nikshay Poshan Yojana					1804.95		1804.95	
74.1	NPY for TB patients notified from public sector	No. of TB patients notified	3000	0.03	54350	1467.45	54350	1467.45	Ongoing Activity Budgeted 90% in 2024-25 & 90% in 2025-26 as per last year's achievement. (92.0% Notification)
74.2	NPY for TB patients notified from private sector	No. of TB patients notified	3000	0.03	10000	270.00	10000	270.00	Ongoing Activity Budgeted 90% as per last year's achievement. (99.0% Notification)
74.3	NPY for Drug Resistant TB patients	No. of DR-TB patients notified	6000	0.06	650	39.00	650	39.00	Ongoing Activity Budgeted 100%.
74.4	Provision of Incentive to ASHAs or Community Volunteers for ensuring seeding of bank account details of TB patitens in Ni-kshay portal for enabling DBT Payments under NTEP	Per ASHA/ Community volunteer	50	0.0005	57000	28.50	57000	28.50	Ongoing Activity Approved in Supplementary PIP 2022-24: Total target for TB Notification in 2024-25 & 2025-26 is 57000 (Out of 65000 Diagnosed cases 8000 cases to be contributed by the PPSA) Justification: Provision of incentive at rate of Rs.50/- to ASHA or community volunteer for facilitating seeding of bank account information of notified TB patient in Ni-kshay portal within 15 days of treatment initiation for enabling DBT payments under the National Tuberculosis Elimination Programme. Proposed as per Gol Letter No.D.ONo. V.11011/1/2022-NHM-II, Dtd. 26th October 2022
75	PPP					424.65		424.65	

D. B. G.
15/8/2024

Sl. No.	Scheme/ Activity	Approval in 2024-26							
		Unit of Measure	Unit Cost (Rs)	Unit Cost (Rs. Lakhs)	FY 2024-25		FY 2025-26		State's Remarks
					Quantity/ Target	Budget (Rs. Lakhs)	Quantity/ Target	Budget (Rs. Lakhs)	
75.1	Private Provider Incentive	Per patient	1000	0.01	10000	70.00	10000	70.00	Ongoing Activity Provider's Incentives for notification of TB patients and reporting treatment outcome to private practioners (PP), pharmacies, patients & any other informers Justification: Unit cost proposed as per the last years approval Provider's Incentives for notification of TB patients and reporting treatment outcome to private practioners (PP), pharmacies, patients & any other informers@ Rs. 1000/- per patient x 10000 cases (100% of annual target of 10000 cases from pvt. sector)= Rs. 100.00 Lakhs Expenditure: 64.00 % of Budget in the FY 2022-23, hence 70% of total estimated budget proposed.
75.2	Informants Incentive (for positive cases)	Per Case	500	0.005	22000	110.00	22000	110.00	Ongoing Activity: Incentive proposed @ Rs. 500/- per case as per CTD norms and basis of costing Incentive proposed vide D. O. No. z-28015/36/2017-TB (Pt-IV) dated 11-01-2019. Target 2024-26 : Targeted notified patients as per NIKSHAY is 65000 cases. of which 55000 from public sector. Provision has been made for 40% cases from public sector as about 60% patients comes suo moto without any informant. Provision is made for 22000 cases (40% of 55000) x Rs. 500/- per case = Rs.110.00 Lakhs per year
75.3	Any PPM-PP/NGO Support					240.00		240.00	PP/NGO Support - District level - Programme continued: 2024-25 1.ACSM Activities at community level 2.DMC (A) 3.Improving TB control in Urban slum 4.Treatment Services (TB Management Centre)
75.3.1	ACSM Activities at community level			0		0.00		0.00	Activity dropped. New ACSM activity proposed under TB Harega Desh Jeetega Campaign
75.3.2	ACSM activities at Urban Slums in Municipal Corporations of Odisha	Per One lakh	50000	0.5		0.00		0.00	Ongoing Activity: Approved in 2023-24 : State has decided to expand the activity to 05 Municipal Corporations of Odisha i.e Cuttack (129471), Ganjam (71211), Bhubaneswar MC (301611), Sambalpur (111628), Sundargarh (53541). Total Urban Slum population is 667462. (Say 6.67 lakh) Justification: Budget hiked to 50000 per Lakh population, due to difficulty in engaging local NGOs to implement this activity within existing budget approved last year(25000 per Lakh population) Budget requirement Rs.50,000/- per lakh population X 6.67 Lakhs population in 5 MCs = Rs.3.34 Lakhs To be met out of NUHM IEC budget

D. B. G.
15/3/2024

Sl. No.	Scheme/ Activity	Approval in 2024-26							
		Unit of Measure	Unit Cost (Rs)	Unit Cost (Rs. Lakhs)	FY 2024-25		FY 2025-26		State's Remarks
					Quantity/ Target	Budget (Rs. Lakhs)	Quantity/ Target	Budget (Rs. Lakhs)	
75.3.3	Public Private Support Agency (PPSA)	Per case	3000	0.03	8000	240.00	8000	240.00	Ongoing Activity Approved 7 NTEP districts with average budget is Rs. 2871/- per patient in FY 2022-24. 07 NTEP Districts are : Ganjam, Khurda, Bhubaneswar MC, Cuttack, Mayurbhanj, Sambalpur, Sundargarh. Proposed - Addition of one more district i.e. Baleswar district. because 1) the probability of detection of private sector TB notification may be 550 cases (approx.) per annum , 2) High urban population 3) More than 40 active private providers and 4) presence of medical college in the district. Modality of implementation: PPP mode Target - 8000 patients Present Status: Agencies has given PPSA contract {1. HLFPPT- (Ganjam, Khordha, Bhubaneswar MC, Cuttack), 2. IMTS- (Mayurbhanj & Sundargarh), 3. WHP- (Sambalpur)}. Performance status of the agencies from July'21 to June'23 = 13453 Nos. of patients A fresh RFP may be prepared with base price of Rs. 3000/- per case. The cost may include the TPT indicator with the previously approved 6 indicators.
75.4	Multi-sectoral collaboration activities					4.65		4.65	
75.4.1	Intersectoral Convergence								
75.4.1.1	1 day District level Sensitization of MOs and Concerned Health Staffs, Health Establishments under Railway, AYUSH, Defence,Labour ,ESI,Mining, Coal,Power,CGHS,ECHS, etc.	20 Per Batch	10000	0.10	31	3.10	31	3.10	Ongoing Activity Sensitization of staff (Sensitization of MOs from other sectors (Railway/ AYUSH/ Defense/Mining, etc.): Implementing agency: DTC Duration of the training :1 day Batch size: 20 per batch/ as per actual no. of participants. Budget Proposed for 2024-26 : 31 batches (@ 1 batch/ districts) per year Justification: Sensitization will improve intersectoral coordination
75.4.1.2	Convergence meetings	Per District	5000	0.05	31	1.55	31	1.55	Ongoing Activity The NTEP activities at the intersectoral level shall be reviewed by the Chairmanship of the District Magistrate in annually per district. 1 Convergence meetings with line department & industries per annum per district: Rs.5,000/- per meeting X 31 districts = Rs.1.55 Lakhs
76	Latent TB Infection (LTBI)					2102.55		1817.63	
76.1	Diagnosis and Management under Latent TB Infection Management					2102.55		1817.63	Scale up of TPT in adolescents, adult contacts at household & workplace of pulmonary TB patients & other risk group: Background: As per PMTPT guideline, in children HHC >5 years and adults, chest X ray and TBI testing would be offered wherever available. All efforts need to be made to ensure that CXR and TBI testing is made available. However, TPT must not be deferred in their absence. As of now, TPT services are expanded to HHC >5 years and adults.

D. B. S.
15/8/2024

Sl. No.	Scheme/ Activity	Approval in 2024-26							State's Remarks
		Unit of Measure	Unit Cost (Rs)	Unit Cost (Rs. Lakhs)	FY 2024-25		FY 2025-26		
					Quantity/ Target	Budget (Rs. Lakhs)	Quantity/ Target	Budget (Rs. Lakhs)	
76.1.1	Cost towards adopting In house model for PMTPT					765.00		1530.00	Ongoing Activity Proposal for 2024-25 & 2025-26: For 2024-25, beneficiaries for 6 month (45000 beneficiaries) and for 2025-26 all beneficiaries (90000 beneficiaries) to be provided TPT service. Budget for LTBI testing kit @ Rs.1,300/- Budget cost towards transportation, packaging and collection of sample = @ Rs. 400/- (Rs. 250 + Rs. 100 + Rs. 50) , Total = Rs. 1,700/- per Beneficiary Budget Proposed for 2024-25: @Rs.1,700 per beneficiary x 45000 beneficiaries = Rs.765.00 Lakhs Budget Proposed for 2025-26: @Rs.1,700 per beneficiary x 90000 beneficiaries = Rs.1,530.00 Lakhs
76.1.1.1	Cost for LTBI Test Kit	Per unit	1300	0.01	45000	585.00	90000	1170.00	
76.1.1.2	cost towards transportation, packaging and collection of sample	Per IGRA test	400	0.00	45000	180.00	90000	360.00	
76.1.2	Treatment of LTBI (3HP treatment for Adult contacts)					80.00		80.00	Ongoing Activity LTBI drugs: Justification: Assuming 30% people are infected in the community, so 30000 beneficiaries may be detected positive after IGRA testing to 90000 eligible beneficiaries. Expecting 70% beneficiaries may accept 3HP regimen, so budget may be proposed for 21000 courses. It is decided to budget for 25% of the patient course, i.e 5250 patients. Similarly, INH is budgets for 5750 beneficiaries (2000 to less than 5 years, 2250 for TPT for contacts of TB patients and 1500 for PLHIV) Budget: (3HP for 5250 beneficiaries x @ Rs. 1250 per course= Rs 65.63 Lakhs , Isoniazid for 5750 beneficiaries x @ Rs. 250 per course = Rs. 14.38 Lakhs) Budget Proposed for 2024-25: Total for LTBI drugs = (Rs 65.63 Lakhs + Rs. 14.38 Lakhs) = Rs.80.00 Lakhs Budget Proposed for 2025-26: Total for LTBI drugs = (Rs 65.63 Lakhs + Rs. 14.38 Lakhs) = Rs.80.00 Lakhs Details at NTEP Write-up Annexure 3 -NTEP Drugs
76.1.2.1	For 3HP treatment	Per Course	1250	0.01	5250	65.63	5250	65.63	
76.1.2.2	For INH Course	Per Course	250	0.00	5750	14.38	5750	14.38	



Sl. No.	Scheme/ Activity	Approval in 2024-26							
		Unit of Measure	Unit Cost (Rs)	Unit Cost (Rs. Lakhs)	FY 2024-25		FY 2025-26		State's Remarks
					Quantity/ Target	Budget (Rs. Lakhs)	Quantity/ Target	Budget (Rs. Lakhs)	
76.1.3	Provision to incentive to ASHA/ Community Health Volunteer for supporting treatment adherence and completion of TB Preventive Treatment among eligible individuals	Per ASHA/ Community volunteer	250	0.00	117619	176.43	117619	176.43	<p>Ongoing Activity Approved in Supplementary PIP 2022-24: Provision of financial incentive to ASHA/ Community Health Volunteer of Rs.250/- per individual for successful completion of TB Preventive Treatment Proposed as per Gol Letter No.D.ONo. V.11011/1/2022-NHM-II, Dtd. 26th October 2022 Total target population per annum: 117619 (details of beneficiaries calculation is at PMTPT Annexure) Budget Proposed for 2024-26: 117619 cases x Rs.250/- per case = Rs.294.05 Lakhs per year. Approved Rs.176.43 Lakhs per year (60% of total requirement)</p> <p>This has been calculated based on TPT scale up plan provided by the districts and assuming 71% positivity rate among household contacts. Assuming 40% infectivity rate in the state and also based on findings of 30% positivity in the community as per Prevalence survey, so 60% budget is proposed. Details at NTEP Write-up Annexure 4 Beneficiary calculation sheet -PMTPT Beneficiary Calculation for ASHA TPT Incentive</p>
76.1.4	Procurement of Handheld X-Ray Machine	Per machine	2700000	27.00	30	810.00	0	0.00	<p>New Activity: Proposal 1: Procurement of 30 Handheld X-ray machines (rest 15 Handheld X-ray machines procured under DMF & other district funding sources) for all districts. (District wise details in write-up justification annexure) Justification: 1. Referring the TB suspects is a challenge due to the difficult terrain and other factors. Offering testing at the doorstep would improve the diagnosis. 2. Addition of CXR during ACF activities would increase the yield of the ACF leading to increased early case detection and treatment initiation 3. Also increase case detection at health facility level 4. Additionally, it would also help in ruling out TB in symptomatic household contacts of TB patients as per PMTPT guidelines Total 30 Machines x Rs.27.00 Lakhs per Unit = Rs.810.00 lakhs (proposed in 2024-25) Proposal 2: Operational cost (proposed in 2025-26) Per machine @Rs.1000/- per day (inclusive of TA/DA & honorarium to HW (M) for conducting X-rays) x 2 days per week x 52 weeks in a year = Rs.1.04 lakhs For 30 machines = Rs. 1.04 x 30 = Rs.31.20 Lakhs Details at NTEP Write-up Annexure 11 -Handheld X-ray</p>
76.1.4.1	Operational Expenses of Handheld X-Ray Machine	Per machine	104000	1.04		0.00	30.00	31.20	

D. B. G.
15/3/2024

Sl. No.	Scheme/ Activity	Approval in 2024-26							
		Unit of Measure	Unit Cost (Rs)	Unit Cost (Rs. Lakhs)	FY 2024-25		FY 2025-26		State's Remarks
					Quantity/ Target	Budget (Rs. Lakhs)	Quantity/ Target	Budget (Rs. Lakhs)	
76.1.5	Adult BCG Vaccination	Lumpsum	38732000	387.32	1	271.12	0	0.00	Shifted from SI.No.79 as per NPCC Comments New Activity: MoHFW is planning to conduct an Implementation research of BCG vaccination in adults in close collaboration with ICMR/DHR. From our state, in 15 districts, BCG vaccination will be implemented and rest 16 NTEP districts will be control districts. Randomization of implementing districts and control districts has been done by ICMR. Budget proposed in 2024-25 only. Details at NTEP Write-up Annexure 1 - Adult BCG Vaccination Estimated Budget: Rs.387.32 lakhs. Budget proposed 70% of estimated budget i.e.Rs.271.12 lakhs as it is a new initiative and thus may take time for rollout.
77	Drug Resistant TB(DRTB)					2251.94		2221.42	
77.1	Treatment Supporter Honorarium	No. of MDR/RR-TB patients on treatment	5000	0.05	650	32.50	650	32.50	Ongoing Activity: Unit cost proposed as per the last years approval for 650 patients @ Rs.0.05 Lakh per patient. Proposed Budget: 650 DRTB Patients x Rs.0.05 Lakhs = Rs.32.50 Lakhs
77.2	Infrastructure- Civil works (I&C)								1. Infrastructure requirement at IRL & CDST Centre- saturated. 2. There is no plan expand CBNAT sites, Hence, no civil works cost required. 3. Infrastructure requirement at TureNat sites- To be mobilised from State, if required
77.3	NABL Certification renewal of IRL, Cuttack	Lumpsum	250000	2.5	1	2.50	1	2.50	New Activity Justification: FIND was supporting in NABL accreditation for IRL and already withdrawn. Since IRL is the tertiary level laboratory mechanism for NTEP and supervising all NTEP labs at district and sub-district level, so annual NABL certification is necessary. Budget Proposed for 2024-25 : Rs 2.5 Lakhs Budget Proposed for 2025-26: Rs 2.5 Lakhs Details at NTEP Write-up Annexure 2 - NABL Certification IRL Breakup
77.4	Maintenance & management for DRTB Centre, IRL & C&DST Lab & Molecular Diagnostic Equipments	Per Unit	250000	2.50	1	2.50	1	2.50	All equipment/ instruments except BSL3 lab at IRL Cuttack is managed & maintained under Comprehensive Biomedical Equipment Maintenance Programma- Supported under NHM. Hence budgeted for BSL3 lab only.
77.5	Procurement of essential Equipements for IRL, Cutttack	Lumpsum	3700000	37.00	1	37.00	0	0.00	GT Blot - 1 No, Twin Cubator - 1 No, Thermocycler- 1 No, Analytical Weighing Balance - 1 No, 10 KVA Online UPS- 2 Nos, 5 KVA Online UPS- 2 Nos, DG SET Machine (250 KVA including installation and Shed) - 1 No

D. B. / 15/3/2024

Sl. No.	Scheme/ Activity	Approval in 2024-26							
		Unit of Measure	Unit Cost (Rs)	Unit Cost (Rs. Lakhs)	FY 2024-25		FY 2025-26		State's Remarks
					Quantity/ Target	Budget (Rs. Lakhs)	Quantity/ Target	Budget (Rs. Lakhs)	
77.6	Maintenance of Office Equipment of Nodal DRTB centers	Per unit/ Per Annum	36000	0.36	3	1.08	3	1.08	Ongoing Activity: Maintenance of Office equipments and internet facility @ 3000/- per month per NDRTB Centre. Budget: Rs.3000/- per month X 12 months X 3 NDRTBC = Rs.1.08 Lakhs
77.7	Procurement of Drugs	Lumpsum	2000000	20.00	1	20.00	1	20.00	Ongoing Activity Emergency procurement of drugs in case short supply from CTD Justification: Fund proposed as per last year's approval All anti TB drugs supplied by CTD but at times local procurement of drugs for a period of 6 months is done when there is interruption of central supply Budget approved for procurement at State & district level for meting procurement gaps 1 .MDR Drugs, lumsum mount: Rs.10.00 Lakhs 2. XDR Drugs, lumsum mount: Rs.10.00 Lakhs Budget revised to 20Lakhs expecting 20% hke in DRTB patient. Details at NTEP Write-up Annexure 3 -NTEP Drugs
77.8	Procurement of sleeves and drug boxes					0.00		0.00	Ongoing Activity Justification: To ensure adherence DRTB Treatment use of IT technology in the form of MERM Drug boxes may be proposed in PIP 2024-25 and 2025-26.
77.8.1	New MERM Drug Boxes for DRTB Patients	Per Box	4000	0.04		0.00		0.00	To be taken up through Innovation fund placed in HSS13, sl-198
77.8.2	Old MERM boxes to be refurbished	Per Box	1500	0.02	0	0.00	0	0.00	Not proposed in 2024-25
77.9	Laboratory Materials and Consumables for IRLs, CDST & Molecular Diagnostics					2131.46		2131.46	Lab consumables for the State IRL (21 districts tagged) & NRL (10 districts tagged)



Sl. No.	Scheme/ Activity	Approval in 2024-26							
		Unit of Measure	Unit Cost (Rs)	Unit Cost (Rs. Lakhs)	FY 2024-25		FY 2025-26		State's Remarks
					Quantity/ Target	Budget (Rs. Lakhs)	Quantity/ Target	Budget (Rs. Lakhs)	
77.9.1	For LC and LC-DST tests	Lumpsum	14610840	146.11	1	36.53	1	36.53	<p>Ongoing Activity Background: Indicative cost of Lab consumables required for 1000 number of LC and LC-DST tests (excluding GST) is Rs 6,41,974. LC and LC DST ideally to be done for all RR MTB cases, H monopoly cases and Follow up cases of all DRTB cases. Considering scenario of only 21% interim FU and 31% final FU , it is proposed to do 50% FU by LC of all DRTB cases i.e at least 3 FUs of all DRTB cases. Total C&DST conducted in IRL and NRL in 2021 is around 7000.Expecting 20% more tests during 2022, total C&DST to be conducted in 2022 is 8400. Expected cost of Lab consumables required for 8400 number of LC and LC-DST tests is 8.4 x Rs.6,41,974= 53,92,582. Considering 5% GST and 5% inflation rate, total amount is 5392582 + 5% of 5392582 + 5% of 5392582 = Rs 59,31,840 (Say Rs. 59.32 Lakhs) Lab Consumables requirement Non proprietary items for CDST & LPA = Rs.86.79 Lakhs Total Budget requirement = Rs. 59.32 Lakhs + Rs.86.79 Lakhs =Rs.146.11 Lakhs Budget Proposed for 2024-26 :Rs. Rs.36.53 lakhs per year (25% of total budget requirement)</p>
77.9.2	For LPA tests	Lumpsum	6780334	67.80	1	16.95	1	16.95	<p>Ongoing Activity Background: Indicative cost of Lab consumables required for 1000 number of LPA tests (excluding GST) = Rs 3,08,197 LPA ideally to be done for all MTB detected in NAAT (both R sensitive and R resistant cases) and S LPA for all H monopoly cases. On an average 30,000 to 33,000 cases to be tested for LPA annually (Calculated based on data from CBNAAT Lab indicator report, Quarterly PMDT reporting Google spreadsheet and microbiologically confirmed cases from Nikshay). Around 50% RS MTB cases are sent for F LPA, 92% RR MTB cases are sent for S LPA and 73% of H monopoly cases are sent for S LPA. Considering only 2 C&DST Labs presently doing LPA (IRL Cuttack & NRL BBSR) and LPA conducted around 15,100 per annum in 2021 (around 46% of total load). It is proposed to do 60% LPA during this FY – for approx. 20,000 samples (60% of 33,000 =19800) Expected indicative cost of Lab consumables required for 20,000 number of LPA tests excluding GST = Rs 20 x 3,08,197 = Rs 61,63,940 (GST @5% of 61,63,940 = Rs 3,08,197 + Inflation@ 5% = Rs 3,08,197) Total Budget requirement = Rs 67,80,334 (Say Rs. 67.80 Lakhs) Funds to be kept at State Level Budget Proposed for 2024-26 : Rs. 16.95 Lakhs per year (25% of total budget requirement)</p>

D. B. Singh
15/3/2024

Sl. No.	Scheme/ Activity	Approval in 2024-26							State's Remarks
		Unit of Measure	Unit Cost (Rs)	Unit Cost (Rs. Lakhs)	FY 2024-25		FY 2025-26		
					Quantity/ Target	Budget (Rs. Lakhs)	Quantity/ Target	Budget (Rs. Lakhs)	
77.9.3	Cartridges CBNAAT / TrueNat machines					2068.89		2068.89	Ongoing Activity: Activity: 1 - Procurement of Cartridges CBNAAT: Proposed for 2024-25 & 2025-26 Justification for Costing: As CTD is providing CBNAAT Cartridges in trenches, it is decided to proposed for 25% of Annual requirement in PIP. Annual CBNAAT Cartridge requirement = 100000 Nos. Nos. to be proposed in PIP = 25 % of 100000 = 25000 Nos. Budget : 25000 nos X Rs.1100/- per unit = Rs.275.00 Lakhs
77.9.3.1	Procurement of Cartridges CBNAAT	Per unit	1100	0.01	25000	275.00	25000	275.00	Activity:2 -Procurement of TrueNAAT Chips: Proposed for 2024-25 & 2025-26 Justification for Costing: Based on national strategic plan, presumptive testing load is 3000 per lakh population. So presumptive testing requirement= 450 x 3000 = 13,50,000 Assuming 50% test to be conducted upfront NAAT, No. of tesining requirement by NAAT= 13,50,000 x 0.5=6,75,000 Thus requirement for TruNAT testing = 6,75,000 - 1,00,000 = 5,75,000 i. Requirement of TruNAT MTB chips= 5,75,000 Budget Proposed for purchase of 2.30 Lakhs TruNAT MTB chips (i.e 40% of total requirement) & rest shall be supplied by Gol= 2.30 lakhs xRs. 720/- per unit= Rs. 1656.00 Lakhs ii. Total Requirement of MTB Rif chips = 57,500 (10% of MTB chips) out of which 60% will be supplied by Gol and rest 40% (i.e. 23,000) is proposed by the State. Budget Proposed for 23,000 MTB Rif Chips X Rs.599.50/- per unit)= Rs.137.89 Lakhs
77.9.3.2	Procurement of TrueNAAT Chips	Per unit	720	0.01	230000	1656.00	230000	1656.00	ii. Total Requirement of MTB Rif chips = 57,500 (10% of MTB chips) out of which 60% will be supplied by Gol and rest 40% (i.e. 23,000) is proposed by the State. Budget Proposed for 23,000 MTB Rif Chips X Rs.599.50/- per unit)= Rs.137.89 Lakhs
77.9.3.3	Procurement of MTB Rif Chips	Per unit	600	0.01	23000	137.89	23000	137.89	Total Budget proposed for Fy 2024-26: Rs.275.00 Lakhs + Rs.1656.00Lakhs + Rs. 137.89 Lakhs = Rs.2068.89 Lakhs per year
77.9.4	Travel cost to DR TB patient to District DR TB Centre or Nodal DR TB Centre or to district for treatment initiation/ follow up/ADR management during treatment along with one accompanying person/attendant. Patient support for investigations will be reimbursed for tests which are not available in government hospital and on prior approval.	No. of patients	1400	0.01	650	9.10	650	9.10	Ongoing Activity: The Travel cost to the DRTB patients along with the attendant shall be reimbursed to attend the distinct and Nodal DRTB Center for initiation of Treatment, follow up and managing adverse drug reaction as per CTD norm. Budget: 650 Nos. of DRTB Patients X Rs.1400/- per DRTB Patients per annum = Rs.9.10 lakhs
77.10	Trainings for State & District Level					24.90		31.37	

D. B. / 15/3/2024

Sl. No.	Scheme/ Activity	Approval in 2024-26							
		Unit of Measure	Unit Cost (Rs)	Unit Cost (Rs. Lakhs)	FY 2024-25		FY 2025-26		State's Remarks
					Quantity/ Target	Budget (Rs. Lakhs)	Quantity/ Target	Budget (Rs. Lakhs)	
77.10.1	3 days state level training on TOG, RPMDT & PMTPT for district level newly joined NTEP Staffs	Per Batch	90636	0.91	1	0.91	1	0.91	New Activity Justification: All newly joined district level NTEP staffs to be trained on revised guidelines. State Load : 15 approx. Budget Proposed for 2024-25: 1 batch Budget Proposed for 2025-26 : 1 batch Implementing Agency : ATD &TC, Cuttack and Provide 60% Accommodation. No RP fees for ATD&TC faculties.
77.10.2	2 days Training of Medical Officer on TOG & RPMDT	30 Per Batch	62685	0.63	37	23.19	37	23.19	Ongoing Activity: Justification: As guideline has been revised so it is suggested to orient the MOs on Revised guideline. Training of MOs Revised PMDT, Delamanid , Bedaquiline and AIC : State load: 2 MOs from each TU (322x2) + 4 MOs from 33 SDHs and 32 DHHs including RGH & Capital Hospital (65x4) = Total 904 participants Proposed load for 2 years: 930 MOs(31 batches @30/ batch) Budget Proposed for 2024-25: 37 batches Budget Proposed for 2025-26: 37 batches
77.10.3	1 day Training of LTs of DMCs (Revised PMDT on Sample Collection & Transport) Govt. + Non Govt. at District Level.	20/ Batch	17498	0.17	0	0.00	37	6.47	Ongoing Activity Justification: This is required only for LTs under NTEP to increase their technical expertise State load: 685 person (LTs from Lab) Approved load for 2 years: 37 batches Target for 2025-26: 37 batches (@20/ batch) Budget Proposed for 2024-25: Nil Budget Proposed for 2025-26: 37 batches
77.10.4	PMDT, TB-comorbidity committee meeting expenditure	Per meeting	10000	0.10	8	0.80	8	0.80	Ongoing Activity Bi-annually Review meeting for PMDT, PMTPT, TB Co morbidity meeting and State Technical Working Group Committee meeting under NTEP. Budget Proposed for 2024-25: Rs.10000/- per meeting X 8 Meetings = Rs.0.80 Lakhs
78	TB Harega Desh Jeetega Campaign					472.08		409.73	
78.1	ACSM (State & district)					472.08		409.73	
78.1.1	Mass Media Interventions					47.28		47.28	Ongoing Activity
78.1.1.1	Advertisement through AIR channels	Per minute	47000	0.47	24	11.28	24	11.28	Proposed Budget @ 47,000/- per minutes for 1 minute per 24 days per year
78.1.1.2	Advertisement through FM Channels	Per 10 minutes	20000	0.20	120	24.00	120	24.00	Timing: 10 minutes per day / month for 120 minutes in a year

D. B. G.
15/3/2024

Sl. No.	Scheme/ Activity	Approval in 2024-26							
		Unit of Measure	Unit Cost (Rs)	Unit Cost (Rs. Lakhs)	FY 2024-25		FY 2025-26		State's Remarks
					Quantity/ Target	Budget (Rs. Lakhs)	Quantity/ Target	Budget (Rs. Lakhs)	
78.1.1.3	Publicity through Print Media	Per day	100000	1.00	12	12.00	12	12.00	Cost of one time advertisement for color Quarter page In 1 leading news daily is Rs. 1.00 Lakhs Timing: 1 day in a month for 12 months
78.1.2	Mid Media Interventions					5.37		5.37	Ongoing Activity
78.1.2.1	Change for hoarding	Per hoarding	1500	0.015	358	5.37	358	5.37	Change of flex of existing hoarding at District TB Center, TB Units, MCHs and District HQ Hospitals (314 + 32+ 12) = 358 Nos of Units
78.1.3	World TB Day			0.000		7.20		7.20	Ongoing Activity
78.1.3.1	TB Day observation at State level	lumpsum	120000	1.200	1	1.20	1	1.20	Approved activity: Community Mobilization, IEC material display, Signature campaign, Prize distribution (ASHA, Worker, best performing district, Best pvt. Practioner)
78.1.3.2	TB Day observation at District Level	Per District	20000	0.200	30	6.00	30	6.00	Approved activity: Community Mobilisation, IEC material display, Signature campaign at DTC level.
78.1.4	IPC Interventions					96.20		96.20	
78.1.4.1	ACSM Activities at community level	Per SC HWC	2000	0.02	4810	96.20	4810	96.20	New Activity Details at NTEP Write-up Annexure 5 - Proposal_IEC-BCC with Community Groups at SC-HWC
78.1.5	ADVOCACY (State level)					131.46		131.46	Ongoing Activity
78.1.5.1	Sensitisation of NGOs, PRIs etc.	Per meeting	4000	0.040	124	4.96	124	4.96	4 sensitization meetings per district per year planned X 31 districts = 124 meetings @ Rs.4000/- per meeting
78.1.5.2	One day state level CME for advocacy of IMA, IPHA, IAPSM, IAP members, etc.	per day	110000	1.100	1	1.10	1	1.10	New Activity 1 day program : 100 participants [Rs. 1000/- per person 1000 X 100 Nos. = 1 Lakh] + Meeting materials = Rs. 100/- x 100 nos = 10,000/-
78.1.5.3	Active Case Finding Campaign	Per round	6270000	62.700	2	125.40	2	125.40	Ongoing Activity Proposal: Active Case finding for TB cases (NTEP) Approved Rounds: Twice (Tentatively in September & Feb) Mid Media Activities: 2.1 Miking : Estimated Cost – Rs.34.20 Lakhs (@ Rs. 6,000/- (@Rs.1500/- per day X 4 days) for every 10,000 population) 2.2 Printing of Poster, Leaflets, Banner etc. – Estimated Cost- Rs.28.50 Lakhs (@ Rs. 5,000/- for every 10,000 population) Total : Rs.34.20 lakhs + Rs.28.50 lakhs = Rs.62.7 lakhs per round x 2 rounds = Rs.125.40 lakhs
78.1.6	Printing (ACSM)	Per TB Champion	2000	0.02	500	10.00	240	4.80	Ongoing Activity Background: Total TB Champions engaged - 714 Proposal: Apron & I Card to be provided to newly engaged TB Champions. Assuming 20% drop out of 1200 TB Champions, the requirement for the year 2025-26: 240

D. B. / 15/8/2024

Sl. No.	Scheme/ Activity	Approval in 2024-26							
		Unit of Measure	Unit Cost (Rs)	Unit Cost (Rs. Lakhs)	FY 2024-25		FY 2025-26		State's Remarks
					Quantity/ Target	Budget (Rs. Lakhs)	Quantity/ Target	Budget (Rs. Lakhs)	
78.1.7	TB Mukht Panchyat	Lumpsum			1	174.57	1	117.42	Budget Shifted from SI.No.79 as per NPCC Comments New Activity Details at NTEP Write-up Annexure 12 -TB Mukht Panchayat Estimated Budget for Fy 2024-25: Rs.249.38 lakhs. Budget proposed 70% of estimated budget i.e.Rs.174.57 lakhs as it is a new initiative and thus may take time for rollout. Estimated Budget 2025-26: Rs.167.75 lakhs. Budget proposed 70% of estimated budget i.e.Rs.117.42 lakhs as it is a new initiative and thus may take time for rollout.
79	State specific Initiatives and Innovations					312.74		312.74	
79.1	Tribal Patient Support and transportation charges	No. of patients	750	0.01	32886	197.32	32886	197.32	Ongoing Activity Approval for 14 notified Tribal districts @Rs. 750/- to cover travel cost of patients and attendant (Baleswar, Gajapati, Kalahandi, Kandhamal, Keonjhar, Koraput, Malkangiri, Mayurbhanj, Nabarangpur, Rayagada, Sambalpur, Sundargarh and Nuapada & Debagarh) Budgeted 80% looking into expenditure trend.
79.3	Procurement of Airborne Infection Control (AIC) kits	Per Kit	200	0.00	45500	91.00	45500	91.00	Ongoing Activity Proposal: Procurement of Airborne Infection Control (AIC) kits Budget proposed 2024-26: 45500 pulmonary microbiological confirmed cases & DRTB Cases (70 % of Target Notification) X Rs.200/- per kit per case = Rs. 91 Lakhs. per year Details at NTEP Write-up Annexure 8 -AIC Kit
79.4	Vulnerability Mapping			0.00		0.00		0.00	Ongoing Activity Proposal: Vulnerability mapping for 9 tribal districts, proposed under MOTA. Details at NTEP Write-up Annexure 6 -Vulnerability Assessment
79.5	Death audit of TB patient					24.42		24.42	New Activity Details at NTEP Write-up Annexure 7 - TB Death Audit
79.5.1	Community based TB death review – TU / DTC within 21 days of occurrence of TB death	Per Review	500	0.01	4000	20.00	4000	20.00	Assuming 4000 deaths in a year
79.5.2	Quarterly Facility based TB death review at TU	Per Review	250	0.00	322	3.22	322	3.22	Rs. 250/- per review for 322 TUs x 4 reviews in a year
79.5.3	TB death review by District Magistrate (at least 2 TB deaths to be reviewed in every six month)	Per Review	2000	0.02	30	1.20	30	1.20	Rs. 3000/- per review to be conducted under the chairmanship of district magistrate once in every 6 months.
79.5.4	TB death review by state (at least once in every six month)	Per Review		0.00		0.00		0.00	Review to be conducted under the chairmanship of Mission Director once in every 6 months.
79.5.5	State level Capacity building of District level NTEP staffs virtually	per Batch		0.00		0.00		0.00	Once a year.
79.5.6	Capacity building of Block level staffs, MO, CHO, ASHA	per Batch		0.00		0.00		0.00	Once a year. Training shall be conducted along with Differentiated TB Care training.
	Total NTEP					9753.24		9285.51	



NDCP-4_NTEP 2024-26

Sl. No.	Name of the District	Budget Approved		Total
		2024-25	2025-26	
1	Angul	124.69	127.97	252.67
2	Balasore	239.46	246.33	485.79
3	Baragarh	144.70	146.25	290.94
4	Bhadrak	117.18	118.89	236.07
5	Bolangir	158.69	158.81	317.50
6	Boudh	40.51	41.09	81.60
7	Cuttack	291.20	293.18	584.37
8	Deogarh	38.24	39.35	77.59
9	Dhenkanal	113.08	114.39	227.47
10	Gajapati	115.56	118.52	234.08
11	Ganjam	533.54	542.12	1075.66
12	Jagatsinghpur	77.34	75.74	153.08
13	Jajpur	162.01	163.82	325.84
14	Jharsuguda	69.98	71.75	141.72
15	Kalahandi	158.20	160.64	318.84
16	Kandhamal	134.25	133.98	268.23
17	Kendrapara	106.34	106.38	212.72
18	Keonjhar	284.20	290.97	575.16
19	Khurda	179.87	182.59	362.46
20	Koraput	213.90	215.72	429.61
21	Malkanagiri	105.13	105.58	210.71
22	Mayurbhanj	532.71	544.86	1077.57
23	Nawarangpur	156.27	159.58	315.85
24	Nayagarh	109.11	109.95	219.06
25	Nuapada	72.00	73.37	145.37
26	Puri	130.80	131.24	262.05
27	Rayagada	161.66	163.94	325.59
28	Sambalpur	183.81	187.24	371.05
29	Sonepur	54.59	54.00	108.59
30	Sundargarh	368.82	377.71	746.53
31	Capital Hospital, BBSR	201.54	204.18	405.72
32	RGH, Rourkella	0.00	0.00	0.00
33	SCB MCH, Cuttack	39.50	2.50	42.00
34	MKCG, MCH Berhampur	0.00	0.00	0.00
35	VIMSAR, MCH Burla	0.00	0.00	0.00
36	SVPPGIP, Cuttack	0.00	0.00	0.00
37	State	4334.35	3822.88	8157.23
Total		9753.24	9285.51	19038.75

Handwritten signature
15/8/24



NHM PIP

2024-26

Programme Implementation Plan

NDCP-5
NVHCP

NDCP-5_NVHCP_Odisha

S.No.	Scheme/ Activity	Approval in 2024-26							
		Unit of Measure	Unit Cost (Rs)	Unit Cost (Rs. Lakhs)	FY 2024-25		FY 2025-26		State's Remarks
					Quantity/ Target	Budget (Rs. Lakhs)	Quantity/ Target	Budget (Rs. Lakhs)	
	Total NVHCP					636.39		741.33	
80	Prevention					89.91		130.71	
80.1	Suggested Activities as per costing template					58.19		58.19	
80.1.1	Drugs (Cash Grant i.e Vaccination for Hep B)	Lumpsum	4219300	42.193	1	42.19	1	42.19	Budget proposed under cash grant: Rs. 42.193 Lakhs for vaccination HRG for Hep B Budget proposed as per calculation made in costing template by Gol
80.1.2	Vaccination for HBIG	Per dose	2000	0.02	800	16.00	800	16.00	Budget proposed under cash grant: Rs. 16.00 Lakhs for vaccination HBIG Budget proposed as per calculation made in costing template by Gol
80.2	Any other (please specify)					31.72		72.52	
80.2.1	Outreach for demand generation, testing and treatment of Viral Hepatitis through Mobile Medical Units/NGOs/CBOs/etc	Per camp	2200	0.022	810	17.82	810	17.82	Ongoing Activity: Revised on need basis the camp conducted by the Municipal corporation is reduced Screening at Jails / Sub Jails and Truckers Association (2022-2023) will continue As HBV and HCV incidence is high among Jail intimates and truckers, they need to be screened for HBV & HCV in camp mode as they cannot be brought generally to the facilities. Camp Breakup: For Truckers (Deliverable- minimum 50 cases will be screened in each camp) 1. One camps each in 5 Municipal Corporations area in every month x 12 months = 60 Camps 2. One camps each district (30 districts) per month for Truckers/other vulnerable groups x 12 months = 360 Camps For Jail inmates 1. One camp bi-monthly at 65 Jails X 6 camps per annum =390 Camps Budget Breakup for each camp: a.1 LT @ 850/- to be engaged on outsourced basis b. Refreshment cost @ 500/- c. Mobility cost @ 500/- per day per camp d. Other contingencies = 350/- Total cost:- Rs. 2200/- per camp x 810 Camps= Rs. 17.82 Lakhs
80.2.2	Incentives for Peer Educators	Per Peer Educator p.a.	120000	1.2		0.00	34	40.80	New Activity Background: A peer educator can be a person who was recovered from hepatitis or benified from the scheme or can be anyone who is working in the same objective like NGO personnel who will closely work with the TC for support in mobilisation of cases and other program related activity. Total 32 TCs and 2 MTCs total =34 Nos. Budget proposed : @ 10000 Rs per month i.e 120000 Rs per annum per educator(2025-26) for 34 TC/MTCs= Rs. 40.80 lakhs. Budget Revised as per NPCC recommendation
80.2.3	Training			-					Activity Dropped
80.2.4	IEC under NVHCP			0.00		0.00		0.00	Ongoing Activity

D. B. G.
15/3/2024

S.No.	Scheme/ Activity	Unit of Measure	Unit Cost (Rs)	Unit Cost (Rs. Lakhs)	FY 2024-25		FY 2025-26		State's Remarks
					Quantity/ Target	Budget (Rs. Lakhs)	Quantity/ Target	Budget (Rs. Lakhs)	
80.2.4.1	Advertisement through DD & local channels or scrolling					0.00		0.00	Activity Dropped: as the advertisement cost will be met from the IEC budget of the state
80.2.4.2	Advertisement through AIR channels					0.00		0.00	Activity Dropped: as the advertisement cost will be met from the IEC budget of the state
80.2.4.3	Advertisement through FM Channels	Per 10 minute	20000	0.20	12	2.40	12	2.40	Ongoing activity: Timing: 10 minutes per day for 20 days per year
80.2.4.4	Publicity through Print Media	Per day	100000	1.00	6	6.00	6	6.00	Ongoing activity: One time advertisement of Color Quarter page in 2 leading newspaper for 5 days
80.2.4.5	State Level Observation of the World Hepatitis Day	lump sum	100000	1.00	1	1.00	1	1.00	Ongoing activity: Observation of the World Hepatitis Day on 28th July
80.2.4.6	District Level Observation of the World Hepatitis Day	Per District	15000	0.15	30	4.50	30	4.50	1. At State Level: Rs. 1.00 Laths (lump sum) 2. At District Level: Rs. 15000/- per dist x 30= Rs. 4.50 Lakhs
80.2.4.7	Posters	For Health Facilities	6	0.00	16200			0.00	Activity: Taken up in the last FY
80.2.4.8	Sunboard for Subcenters	Per Subcenter	0	0.00	0	0.00	0	0.00	To be met out from the Ama Hospital initiative of State Budget.
81	Screening and Testing through facilities					449.45		504.62	
81.1	Suggested Activities as per costing template					429.98		500.58	
81.1.1	Diagnostics (Screening, Viral Load, Consumables)								Budget proposed for Consumables as per the costing template
81.1.1.1	Screening Test								
81.1.1.1.1	Hepatitis B	Per Screening	20	0.0002	42332	8.47	42332	8.47	Details at NVHCP Costing Template Annexure
81.1.1.1.2	Hepatitis C	Per Screening	20	0.0002	712720	142.54	712720	142.54	Details at NVHCP Costing Template Annexure
81.1.1.2	Confirmatory Test								
81.1.1.2.1	Hepatitis B								Details at NVHCP Costing Template Annexure
81.1.1.2.2	Hepatitis C	Per Test	1000	0.01	568	5.68	568	5.68	Details at NVHCP Costing Template Annexure
81.1.1.3	Viral Load								
81.1.1.3.1	Hepatitis B	Lumpsum	1000	0.01	8843	88.43	15608	156.08	Details at NVHCP Costing Template Annexure
81.1.1.3.2	Hepatitis C	Per Case	1000	0.01	284	2.84	284	2.84	Details at NVHCP Costing Template Annexure
81.1.1.4	Consumables								
81.1.1.4.1	Hepatitis B	Per Case	6	0.00006	51175	3.07	100272	6.02	Details at NVHCP Costing Template Annexure
81.1.1.4.2	Hepatitis C	Per Case	6	0.00006	713572	42.81	713572	42.81	Details at NVHCP Costing Template Annexure
81.1.1.5	ANC Screening								
81.1.1.5.1	Hepatitis B	Per Case	20	0.0002	665678	133.14	665678	133.14	Details at NVHCP Costing Template Annexure
81.1.1.5.2	Hepatitis C	Per Case							Details at NVHCP Costing Template Annexure (Budgeted at zero as there will not be any Hepatitis C screening for the ANCs)
81.1.2	Equipment & Instruments	Lump sum							Activity Dropped
81.1.3	Sample transportation cost under NVHCP	Per District	10000	0.10	30	3.00	30	3.00	Budget Shifted from SL NO. 83 as per recommendation of NPCC Ongoing activity: Rs.10000/- per district for emergency referral of samples to State Lab/ Other DPHL in case of exigency Revised as per recommendation of NPCC
81.2	Any other (please specify)					19.47		4.04	
81.2.1	State lab: Meeting Costs/Office expenses/Contingency	Per Annum	100000	1	1	1.00	1	1.00	Ongoing Activity i. Quarterly meeting Cost: @ Rs. 4000/- x 4= Rs. 16,000/- ii. Internet cost: Rs. 2000/- PM x 12= Rs. 24,000/- iii. Other Office Contingencies: Rs. 5000/- PM x 12= Rs. 60,000/-

D. B. / 15/3/2024

S.No.	Scheme/ Activity	Unit of Measure	Unit Cost (Rs)	Unit Cost (Rs. Lakhs)	FY 2024-25		FY 2025-26		State's Remarks
					Quantity/ Target	Budget (Rs. Lakhs)	Quantity/ Target	Budget (Rs. Lakhs)	
81.2.2	MTC: Meeting Costs/Office expenses/Contingency (photocopy, internet/communication/ Resistance testing in selected cases/ Printing M & E tools/ Tablets for M & E if needed) etc)	Per Annum	300000	3		0.00		0.00	Budget Shifted to SL NO. 83 as per recommendation of NPCC Ongoing Activity: Justification as in the year 2024-25 & 2025-26 MKCG Berhampur is going to be functionalise as MTC apart from SCB Cuttack which has approved by Gol earlier on following heads: i. Quarterly meeting Cost ii. Internet cost iii. Other Office Contingencies Revised as per recommendation of NPCC
81.2.3	Trainings for NVHCP								
81.2.3.1	Training of the lab technicians								Activity Dropped as the training has been conducted in the year 2023-24
81.2.3.2	Training for Community Volunteers								Dropped as not approved in the last year PIP
81.2.4	Training for State & District Microbiologists	Per Batch	127000	1.27	2	2.54	2	2.54	Ongoing activity: 2 days Refresher training for microbiologists of 32 DHHs at State Level. Batch size: 32 participants x 2 batch = 64 Microbiologist
81.2.5	1 day training of Medical Officers (District Level)	Per batch	42850	0.4285	36	15.43		0.00	Ongoing activity: Participants: One Medical Officer from all 384 CHCs, 33 SDHs & 32 DHHs (One batch for each district except Ganjam, Mayurbhanj, Keonjhar & Sundargarh who will conduct 2 batches for MOs) District level Batch Size: 30 Duration: 1 day
81.2.6	Half day sensitisation of ASHA / ANM regarding NVHCP	Per participants							Dropped. The content of NVHCP to be included in the 5 days training of ASHA Module to be imparted at Sector Level
81.2.7	Printing for formats/registers under NVHCP								Ongoing activity: Type of registers/ reporting formats to be printed for Hep b & Hep c are follows 1. Patient testing & treatment card @ Rs. 20/- x 10000 cards (total case 4300)= Rs. 2.00 Lakh 2. other Registers and formats like treatment register, patient referral register , stock & store register, dispensing register etc will be met out of office contingencies approved for treatment centres and labs at different levels, which will be printed at state level.
81.2.7.1	Patient testing & treatment card	Per Card	10	0.00	5000	0.50	5000	0.50	Ongoing activity: Colour coded cards for all Hepatitis patients (Yellow - Hepatitis B Positive / Blue for Hepatitis C Positive) Patient testing & treatment card @ Rs. 10/- x 5000 cards (Hep B expected cases 3772 + Hep C expected cases 568 = 4340 cases + Buffer) = Rs. 1.00 Lakh for the year 2024-25 & 2025-26 which will be printed at state level.
81.2.7.2	Other Registers and formats like treatment register, patient referral register , stock & store register, dispensing register etc								Not proposed as the same has been approved in the previous year PIP
82	Screening and Testing through NGOs					0.00		0.00	
82.1	PPP initiative under NVHCP								Not Proposed : Proposed activities are to be taken up through system mode.

D. B. G.
15/3/2024

S.No.	Scheme/ Activity	Unit of Measure	Unit Cost (Rs)	Unit Cost (Rs. Lakhs)	FY 2024-25		FY 2025-26		State's Remarks
					Quantity/ Target	Budget (Rs. Lakhs)	Quantity/ Target	Budget (Rs. Lakhs)	
82.2	Engagement with NGO CBO(Community Based Organizations) for outreach			-		-		-	Not Proposed. Proposed activities are to be taken up through system mode.
83	Treatment					97.03		106.01	
83.1	Suggested Activities as per costing template					59.13		72.11	
83.1.1	Drugs for Hep B & C treatment (Cash & Kind)	Lumpsum	5912750	59.13	1	59.13	1	72.11	Budget proposed as per calculation made in costing templates
83.2	MTC: Meeting Costs/Office expenses/Contingency (photocopy, internet/communication/ Resistance testing in selected cases/ Printing M & E tools/ Tablets for M & E if needed) etc)	Per Annum	300000	3	2	6.00	2	6.00	Budget Shifted from SL NO. 81.2.2 as per recommendation of NPCC Ongoing Activity: Justification as in the year 2024-25 & 2025-26 MKCG Berhampur is going to be functionalise as MTC apart from SCB Cuttack which has approved by GoI earlier on following heads: i. Quarterly meeting Cost ii. Internet cost iii. Other Office Contingencies Revised as per recommendation of NPCC
83.3	Any other					31.90		27.90	
83.3.1	MTC: Management of Hep A & E					-		0.00	Activity dropped as the MTC is conducting only Hep.B & C testing, treatment & management. Hep A & E is being managed at TC establish at DHH level.
83.3.2	TC: Management of Hep A & E	Per DHH	20000	0.20	32	6.40	32	6.40	Budget approved for 32 DHHs @Rs.20,000/- per TC, for management of Outbreaks / Vulnerable groups like PW / VHND Surveillance activities. However a TC may utilize maximum Rs. 1.00 Lakh per annum
83.3.3	2 days refresher training of Medical Officers of TCs at State Level	32/Per batch	127000	1.27	1	1.27	1	1.27	Ongoing activity: 2 days Refresher training of MOS of TCs to be conducted at State Level Batchsize:32 participants
83.3.4	Training of Peer support of the Treatment sites (MTC/TCs)					-		0.00	Dropped. The training has been conducted in the year 2022-23
83.3.5	Training of pharmacist of the Treatment sites (MTC/TCs)	32/Per batch	58000	0.58	1	0.58	1	0.58	Ongoing Activity: One day refresher training of Pharmacists of the Treatment sites (MTC/TCs) from 38 units to be trained in Hepatology department of SCBMCH / state level Batch size: 32 participants
83.3.6	Training of Hospital Manager	32/Per batch	65000	0.65	1	0.65	1	0.65	New Activity Hospital Managers plays a vital role in coordination for management of Hepatitis in the TCs the so can may be kindly approved.
83.3.7	Sample transportation cost under NVHCP	Per District	10000	0.10		-		0.00	Budget Shifted to SL NO. 81 as per recommendation of NPCC Ongoing activity: Rs.10000/- per district for emergency referral of samples to State Lab/ Other DPHL in case of exigency Revised as per recommendation of NPCC
83.3.8	Incentives under NVHCP					-		0.00	Activity Dropped: As state has decided not to give additional incentive from any scheme other than the remuneration approved under PIP.

D. B. / 15/3/2024

S.No.	Scheme/ Activity	Unit of Measure	Unit Cost (Rs)	Unit Cost (Rs. Lakhs)	FY 2024-25		FY 2025-26		State's Remarks
					Quantity/ Target	Budget (Rs. Lakhs)	Quantity/ Target	Budget (Rs. Lakhs)	
83.3.9	TC: Meeting Costs/Office expenses/Contingency	Per Unit	50000	0.50	32	16.00	32	16.00	Ongoing activity: Background: Other Registers and formats like treatment register, patient referral register , stock & store register, dispensing register etc Proposal: Quarterly meeting including other stake holders= 4 times per year / Internet cost / Other Office Contingencies: Paper / Printer Cartridge etc Total cost requirement for one unit: Rs.50,000/- (approved as per GoI norms)
83.3.10	SVHMU Meeting Costs/ Office expenses/ Contingency / miscellaneous &SVHMU: Non-recurring Equipment- (computer, printer photocopier scanner etc)					7.00		3.00	New Activity Background: The state HQ where one state nodal officer, one Consultant NVHCP, One Data Manager are working for the smooth & effective implementation of the program. For day to day office work a contingency amount is needed to meet the official operational requirement. Proposal: 1.One time procurement of 3 Laptop/Desktop/AIO along with printer & PICO projector in 2024-25 @Rs.4.00 lakhs. 2. Office contingency on need basis including minor purchase, internet cost etc. @Rs.0.30 lakhs p.a. for 2024-25 & 2025-26 3. Monitoring and supervision on need basis @Rs.0.70 lakhs p.a. for 2024-25 & 2025-26. 4. Mobility Support for National Level Meeting : Per annum Lumpsum Rs. 2.00 Lakhs- Proposed as suggested in NPCC
83.3.10.1	One time procurement of Laptop/Desktop/AIO along with printer & PICO projector	Lumpsum	400000	4.00	1	4.00	0	0.00	
83.3.10.2	Office contingency on need basis including minor purchase, internet cost etc	Per Annum	30000	0.30	1	0.30	1	0.30	
83.3.10.3	Monitoring and supervision on need basis	Per Annum	70000	0.70	1	0.70	1	0.70	
83.3.10.4	Mobility Support for National Level Meeting	Per Annum	200000	2.00	1	2.00	1	2.00	
GRAND						636.39		741.33	

D. B. / 15/3/2024

NDCP-5 NVHCP 2022-24

Sl. No.	Name of the District	Budget Approved		Total
		2022-23	2023-24	
1	Angul	1.91	2.68	4.58
2	Balasore	1.91	2.68	4.58
3	Baragarh	1.91	2.68	4.58
4	Bhadrak	1.77	2.55	4.32
5	Bolangir	1.91	2.68	4.58
6	Boudh	1.91	2.68	4.58
7	Cuttack	2.70	3.47	6.17
8	Deogarh	1.77	2.55	4.32
9	Dhenkanal	1.91	2.68	4.58
10	Gajapati	1.91	2.68	4.58
11	Ganjam	3.13	3.47	6.60
12	Jagatsinghpur	1.91	2.68	4.58
13	Jajpur	1.91	2.68	4.58
14	Jharsuguda	1.77	2.55	4.32
15	Kalahandi	1.91	2.68	4.58
16	Kandhamal	1.91	2.68	4.58
17	Kendrapara	1.77	2.55	4.32
18	Keonjhar	2.34	2.68	5.01
19	Khurda	1.91	2.68	4.58
20	Koraput	1.91	2.68	4.58
21	Malkanagiri	1.77	2.55	4.32
22	Mayurbhanj	2.34	2.68	5.01
23	Nawarangpur	1.91	2.68	4.58
24	Nayagarh	1.91	2.68	4.58
25	Nuapada	1.91	2.68	4.58
26	Puri	1.91	2.68	4.58
27	Rayagada	1.91	2.68	4.58
28	Sambalpur	2.17	2.94	5.11
29	Sonepur	1.91	2.68	4.58
30	Sundargarh	2.34	2.68	5.01
31	Capital Hospital, BBSR	1.52	2.30	3.82
32	RGH, Rourkella	1.52	2.30	3.82
33	SCB MCH, Cuttack	3.00	4.20	7.20
34	MKCG, MCH Berhampur	3.00	4.20	7.20
35	State	567.24	646.81	1214.06
Total		636.39	741.33	1377.72

2.2/4
15/2/24



NHM PIP

2024-26

Programme Implementation Plan

NDCP-6
NRCP

NDCP-6_NRCP_Odisha

S.No.	Scheme/ Activity	Approval in 2024-26							
		Unit of Measure	Unit Cost (Rs)	Unit Cost (Rs. Lakhs)	FY 2024-25		FY 2025-26		State's Remarks
					Quantity/ Target	Budget (Rs. Lakhs)	Quantity/ Target	Budget (Rs. Lakhs)	
	Total NRCP					1,315.07		1,315.13	
84	Implementation of NRCP					1,315.07		1,315.13	
84.1	Functionalisation of Anti Rabies Clinic					1,278.50		1,278.50	
84.1.1	Provision of Anti-Rabies Vaccine/Anti-Rabies Serum for animal bite victims	Lumpsum	126730000	1267.30	1	1,267.30	1	1,267.30	Background As per GOI mandate, provision of Anti-Rabies Vaccine/Anti rabies serum is mandatory for targeted health facilities. Ongoing Activity A. Anti-Rabies Vaccine/Anti-Rabies Serum 1.Anti-Rabies Vaccine (ARV) Approved rate - Rs.262/- (Rs.250/- + 5%tax, decided through competitive bidding process) Required quantity - 416112 as per the indent submitted by the district say 420000 Budget - Rs.262/- x 420000 = Rs.1100.40 lakhs 2.Inject. Equine Rabies Immunoglobulin Required quantity - 77202 as per the indent submitted by the district say 77200 Budget - Rs.149/- (as per tender rate including Tax) x 77200 = Rs.115.03 lakhs 3.Human Rabies Immunoglobulin Required quantity - 47814 as per the indent submitted by the district say 47800 Budget - Rs.4015/- (as per tender rate including Tax) x 47800 = Rs.1919.17 lakhs B. Consumables, IV fluids & emergency drugs for adverse reaction management - Out of State budget. Total Budget (A+b) - Rs.3134.60 lakhs Against this estimated budget, OSMCL has procured the same in 2022-23 with the budget amounting to Rs.1267.30 lakhs. Hence, a lumpsum of Rs.1267.30 lakhs proposed per year.
84.1.2	Establishment of Model Anti Rabies Clinic at DHH	Per Unit	70000	0.70	16	11.20	16	11.20	Revised as per NPCC Recommendation Background Rabies are highly infectious, fatal & can affect multiple organs. As per GOI guideline in 2022-2023, the existing DHHs/SDHs/CHCs are made functional as Anti Rabies Clinics. In last year 2 model units were proposed. However, no budget was sanctioned. Proposal : Model Anti Rabies Clinics shall be established in all DHHs and 2 major Hospitals i.e. Capital Hospital and RGH Rourkela. For the year 2024-25: - Angul, Balasore, Bhadrak, Jajpur, Jagatsinghpur, Kendrapara, Puri, Khurda, Koraput, Rayagada, Mayurbhanj, Sundergarh, Nayagarh, Jharsuguda & Kalahandi, Capital Hospital For the year 2025-26: - Nawarangpur, Balangir, Bargarh, Boudh, Cuttack, Deogarh, Dhenkanal, Gajapti, Ganjam, Kandhamal, Kendujhar, Malkangiri, Nuapada, Rayagada, Sopur, RGH Rourkela Details of proposal is at NRCP Write-up justification Annexure

D. B. J.
15/8/2024

S.No.	Scheme/ Activity	Unit of Measure	Unit Cost (Rs)	Unit Cost (Rs. Lakhs)	FY 2024-25		FY 2025-26		State's Remarks
					Quantity/ Target	Budget (Rs. Lakhs)	Quantity/ Target	Budget (Rs. Lakhs)	
84.2	Training & Capacity Building					20.63		20.63	
84.2.1	State ToT	Per batch	75000	0.75	2	1.50	2	1.50	Ongoing Activity Background/Current Status Name of the training: Training of Medical Officers Two Medical Officer from each district is to be trained as District ToT at the State level Batch Size: 32 x 2 = 64 participants Duration: 1 day
84.2.2	District Training	per Participant	1420	0.01	1347	19.13	1347	19.13	Ongoing Activity Refresher Training under National Rabies Control Programme (Training in cascade model) for strengthening functionalisation of ARCs Participants: One Medical Officer, One Pharmacist, One Staff Nurse from all 384 CHCs/UCHCs, 33 SDHs & 32 DHHS District level Batch Size: 30 per batch (May be vary according to the total participant of the district) Duration: 1 day The Participants of UCHCs, Capital Hospital & RGH are to be trained at respective District Head Quarter level Background/ Current Status New Proposal None of the pharmacists and Staff Nurses have been trained. However, ARV is generally administered by the Pharmacist and Staff nurse in the ARV clinic. Proposal Hence, Training of MOs / Staff Nurses / Pharmacist at the District Level will be trained on NRCP
84.3	IEC/BCC					14.94		15.00	
84.3.1	Publicity through Print Media	Per Qtr Page/ per paper	100000	1.00	2	2.00	2	2.00	Ongoing activity One-time advertisement of Colour Quarter page in 2 reputed newspapers for NRCP Day



S.No.	Scheme/ Activity	Unit of Measure	Unit Cost (Rs)	Unit Cost (Rs. Lakhs)	FY 2024-25		FY 2025-26		State's Remarks
					Quantity/ Target	Budget (Rs. Lakhs)	Quantity/ Target	Budget (Rs. Lakhs)	
84.3.2	Branding of Anti Rabbis Clinic	Per Unit	8000	0.08	123	9.84			<p>Revised as per NPCC Recommendation</p> <p>Ongoing Activity - scale up</p> <p>Background/Current Status</p> <p>As per the Gol mandate ARV clinic declaration and branding are to be done at 32 DHHs and 33 SDHs and 384 CHCs. In FY 2022-23, 94% of the institutions achieved the target.</p> <p>Justification of Proposal:</p> <p>It is to be observed that 60-65% of the animal bite cases are reported from the Urban areas. This FY the program is targeting to expand up to UPHC & UCHC level. Following branding materials to be developed for the ARV clinic in the 2nd phase.</p> <ol style="list-style-type: none"> 1.Visible signage at the entrance as well as outside the center 2.visible organisational Chart 3.Time Schedule (functional hrs of ARC) 4.Visible flow chart/ algorithm of "decision to treat" 5.Visible IEC message <p>For FY 2024-25: Branding @10000 per unit for (116 UPHC & 7 UCHC) X 123 = Rs. 12.30 Lakhs</p>
84.3.3	Observation of the World Rabbis Day on 28th Sept			-					<ol style="list-style-type: none"> 1. At State Level: Rs. 1.00 Lakhs 2. At District Level: Rs. 15000/- per dist x 30 dists= Rs. 4.50 lakhs
84.3.3.1	State Level	Lumpsum	100000	1.00	1	1.00	1	1.00	Ongoing Activity
84.3.3.2	District Level	Per District	20000	0.20		-	30	6.00	
84.3.4	Printing of formats for Monitoring and Surveillance under NRCP								
84.3.4.1	Printing of Animal Bite Register, Vaccination Cards for ARV & Formats for Monthly reporting	Lumpsum	600000	6.00		-	1	6.00	<p>Ongoing Activity</p> <p>Background</p> <p>To track, record, follow up & for standardized reporting system of animal bite cases, Printing of Animal Bite Register, Vaccination Cards for ARV & Formats for Monthly reporting is done for all districts.</p> <p>Current Status</p> <p>Printing of Animal Bite Magament guideline is done but only distributed to 5 Districts. So the available printing materials and guidelines will be adjusted for the FY 24-25</p> <p>Approved for 2022-23 & 2023-24: Printing of Animal Bite Register, Vaccination Cards for ARV & Formats for Monthly reporting.</p> <p>Proposal</p> <p>Proposal for FY 2024-25: Not proposed as already available from the budget of 2022-23.</p> <p>Proposal for FY 2025-26: Rs.6.00 lakhs</p>

D. B. G.
15/8/2024

S.No.	Scheme/ Activity	Unit of Measure	Unit Cost (Rs)	Unit Cost (Rs. Lakhs)	FY 2024-25		FY 2025-26		State's Remarks
					Quantity/ Target	Budget (Rs. Lakhs)	Quantity/ Target	Budget (Rs. Lakhs)	
84.3.4.2	Printing of Animal Bite Management guidelines	Per guideline	300	0.00	700	2.10			Ongoing Activity Background For smooth and hasslefree management of animal bite cases, guideline is printed for all districts. Current Status Printing of Animal Bite Management guideline is done but only distributed to 5 Districts. So the available printing materials and guidelines will be adjusted for the FY 24-25 Approved for 2022-23: Printing of Animal Bite Management guidelines for 449 institutions (say 500) / UCHC / UPHC / Municipal Corporation Proposal Proposal for 2024-25: Rs.300/- X 700 nos =Rs.2.10 lakhs
84.4	Planning and M&E					1.00		1.00	
84.4.1	Monitoring and Surveillance	Lumpsum	100000	1.00	1	1.00	1	1.00	Ongoing Activity Head of expenses : Monitoring & Supervision, Office & Miscellaneous Expenditure etc.
Total NRCP						1,315.07		1,315.13	


 15/8/2024

NDCP-6 NRCP 2024-26

Sl. No.	Name of the District	Budget Approved		Total
		2024-25	2025-26	
1	Angul	1.41	0.75	2.17
2	Balasore	1.83	1.01	2.84
3	Baragarh	0.88	1.62	2.51
4	Bhadrak	1.28	0.54	1.82
5	Bolangir	0.93	1.67	2.59
6	Boudh	0.26	1.16	1.41
7	Cuttack	1.06	1.88	2.94
8	Deogarh	0.21	1.11	1.33
9	Dhenkanal	0.63	1.45	2.09
10	Gajapati	0.46	1.28	1.75
11	Ganjam	1.41	2.31	3.71
12	Jagatsinghpur	1.37	0.71	2.08
13	Jajpur	1.41	0.75	2.17
14	Jharsuguda	1.32	0.50	1.82
15	Kalahandi	1.63	1.05	2.68
16	Kandhamal	0.76	1.58	2.34
17	Kendrapara	1.29	0.63	1.91
18	Keonjhar	1.17	1.75	2.92
19	Khurda	1.41	0.75	2.17
20	Koraput	1.74	0.92	2.67
21	Malkanagiri	0.46	1.28	1.75
22	Mayurbhanj	2.38	1.56	3.95
23	Nawarangpur	0.59	1.41	2.00
24	Nayagarh	1.30	0.80	2.09
25	Nuapada	0.30	1.20	1.50
26	Puri	1.87	0.97	2.83
27	Rayagada	1.49	0.75	2.25
28	Sambalpur	0.60	1.50	2.09
29	Sonepur	0.30	1.20	1.50
30	Sundargarh	1.88	1.14	3.01
31	Capital Hospital, BBSR	0.74	0.04	0.79
32	RGH, Rourkella	0.04	0.74	0.79
33	SCB MCH, Cuttack	0.00	0.00	0.00
34	MKCG, MCH Berhampur	0.00	0.00	0.00
35	VIMSAR, MCH Burla	0.00	0.00	0.00
36	SVPPGIP, Cuttack	0.00	0.00	0.00
37	Bhubaneswar CHS	2.25	0.17	2.42
38	Cuttack CHS	1.29	0.09	1.37
39	Sambalpur CHS	0.64	0.00	0.64
40	Berhampur CHS	0.64	0.00	0.64
41	Rourkella CHS	0.92	0.04	0.97
49	State	1274.90	1278.80	2553.70
Total		1315.07	1315.13	2630.19



NHM PIP

2024-26

Programme Implementation Plan

NDCP-7

**Programme for Prevention
and Control of
Leptospirosis (PPCL)**

NDCP-7_Programme for Prevention and Control of Leptospirosis (PPCL)_ Odisha

S.No.	Scheme/ Activity	Approval in 2024-26							
		Unit of Measure	Unit Cost (Rs)	Unit Cost (Rs. Lakhs)	FY 2024-25		FY 2025-26		State's Remarks
					Quantity/ Target	Budget (Rs. Lakhs)	Quantity/ Target	Budget (Rs. Lakhs)	
	Total PPCL					1.64		2.39	
85	Implementation of PPCL					1.64		2.39	New Programme & New Activity
85.1	Drugs and supplies under PPCL								
85.1.1	Procurement of drugs, diagnostic kits, supplies etc								Background/Current Status As per Govt. of India guideline, the test of Leptospirosis will be conducted at DPHLs/IPHLs. Testing facilities are available at all 32 DPHL/IPHL Proposal: Diagnostics : Budget to be met out of Recurring Cost of DPHL/IPHL Drugs: To be met out of state budget
85.2	State ToT	Per batch	88350	0.88	1	0.88	1	0.88	Ongoing Activity Background/Current Status Name of the training: ToT of Medical Officers One Medical Officer from each district is to be trained as District Master Trainer at the State level Justification of ToT:- As most of the Medical Officers who have trained in ToT have either promoted or retired. Batch Size: 32 participants Duration: 1 day
85.3	District level training	30/ Per batch	37690	0.3769	2	0.75	4	1.51	Ongoing Activity Proposal 1:- for 2024-2025 Participants: One Medical Officer from all 33 SDHs & 32 DHHs (One batch for each district except Ganjam, Mayurbhanj, Keonjhar & Sundargarh who will conduct 2 batches for MOs) District level Batch Size: 30 (Two batch) Duration: 1 day Proposal 2:- for 2025-2026 Target institutions all UPHC & UCHC = 123 Medical Officers Batch Size = 30 Total batches required:- 4
85.4	IEC / BCC								
85.4.1	Advertisement to be done on Quarterly basis								The activities is integrated with other programs IEC. Hence, not proposed
85.4.2	Printing of Posters for Institution level								The activities is integrated with other programs IEC. Hence, not proposed
85.4.3	Printing activities under PPCL								The activities is integrated with other programs IEC. Hence, not proposed
85.5	Review meetings under Programme for Prevention and Control of Leptospirosis								Integrated with NRCP, DPHO/ADPHO(DC)/Nodal officer review meeting
	Total PPCL					1.64		2.39	



NDCP-7 PPCL 2024-26

Sl. No.	Name of the District	Budget Approved		Total
		2024-25	2025-26	
1	Angul	0.00	0.00	0.00
2	Balasore	0.00	0.00	0.00
3	Baragarh	0.00	0.00	0.00
4	Bhadrak	0.00	0.00	0.00
5	Bolangir	0.38	0.00	0.38
6	Boudh	0.00	0.00	0.00
7	Cuttack	0.00	0.00	0.00
8	Deogarh	0.38	0.00	0.38
9	Dhenkanal	0.00	0.00	0.00
10	Gajapati	0.00	0.00	0.00
11	Ganjam	0.00	0.00	0.00
12	Jagatsinghpur	0.00	0.38	0.38
13	Jajpur	0.00	0.00	0.00
14	Jharsuguda	0.00	0.00	0.00
15	Kalahandi	0.00	0.00	0.00
16	Kandhamal	0.00	0.00	0.00
17	Kendrapara	0.00	0.00	0.00
18	Keonjhar	0.00	0.00	0.00
19	Khurda	0.00	0.38	0.38
20	Koraput	0.00	0.38	0.38
21	Malkanagiri	0.00	0.00	0.00
22	Mayurbhanj	0.00	0.00	0.00
23	Nawarangpur	0.00	0.00	0.00
24	Nayagarh	0.00	0.00	0.00
25	Nuapada	0.00	0.00	0.00
26	Puri	0.00	0.00	0.00
27	Rayagada	0.00	0.38	0.38
28	Sambalpur	0.00	0.00	0.00
29	Sonepur	0.00	0.00	0.00
30	Sundargarh	0.00	0.00	0.00
31	Capital Hospital, BBSR	0.00	0.00	0.00
32	RGH, Rourkella	0.00	0.00	0.00
33	SCB MCH, Cuttack	0.00	0.00	0.00
34	MKCG, MCH Berhampur	0.00	0.00	0.00
35	VIMSAR, MCH Burla	0.00	0.00	0.00
49	State	0.88	0.88	1.77
Total		1.64	2.39	4.03

20/11/24



NHM PIP

2024-26

Programme Implementation Plan

NDCP-8
State specific
Initiatives
and Innovations

NDCP.8_State specific Initiatives and Innovations

S.No.	Scheme/ Activity	Approval in 2024-26							
		Unit of Measure	Unit Cost (Rs)	Unit Cost (Rs. Lakhs)	FY 2024-25		FY 2025-26		State's Remarks
					Quantity/ Target	Budget (Rs. Lakhs)	Quantity/ Target	Budget (Rs. Lakhs)	
	Total					179.00		179.00	
86	Implementation of State specific Initiatives and Innovations					179.00		179.00	
86.1	IDSP			0.00		0.00		0.00	
86.2	NVBDCP			0.00		179.00		179.00	0.00
86.2.1	Involving Self Help Groups (SHGs) in Anti Malaria Campaign in high priority Blocks and IEC, BCC and Community Mobilization(NIDHI RATHA) Campaign					179.00		179.00	Ongoing Activity Proposal: Involving Self Help Groups (SHGs) in Anti Malaria Campaign in high priority Blocks and IEC, BCC and Community Mobilization(NIDHI RATHA) Campaign Total Fund Requirement: Rs.358.00 Lakhs Budget Proposed for PIP 24-25: Rs179.00 Lakhs Budget Proposed for PIP 25-26: Rs 179.00 Lakhs Detail proposal is placed at NVBDCP writeup Annexure- 2"SHG Involmtment in Malaria"
862.1.1	Management Cost for the SHG	per month per SHG	1000	0.01	9000	90.00	9000	90.00	
862.1.2	Programme Cost for SHG	per month per SHG	500	0.01	9000	45.00	9000	45.00	
862.1.3	NIDHI RATHA Campaign	Per CHC	40000	0.40	44	17.60	44	17.60	
862.1.4	Street play	Per Show	2500	0.03	1056	26.40	1056	26.40	24 No of Show per CHC
86.3	NLEP			0.00		0.00			0.00
86.3.1	Focused Leprosy Mop up campaign in villages where new Grade 2 Disability (G2D) cases or Child cases detected	Lumpsum	1500	0.015		0.00			Budget Shifted to NDCP-3_NLEP_SI.No.69
86.3.2	Validation of silent villages where no cases detected in last 3 years	Lumpsum	1854850	18.5485		0.00			Budget dropped as ABSULS, LCDC & FLC are being conducted in the State.
86.3.3	Suspects examination by MO after Campaign	lumpsum	4240000	42.40		0.00			Budget Shifted to NDCP-3_NLEP_SI.No.69
86.4	NTEP			0.00		0.00			



NDCP.8_State specific Initiatives and Innovations

Sl. No.	Name of the District	Budget Approved		Total
		2024-25	2025-26	
1	Angul	0.00	0.00	0.00
2	Balasore	0.00	0.00	0.00
3	Baragarh	0.00	0.00	0.00
4	Bhadrak	0.00	0.00	0.00
5	Bolangir	4.25	4.25	8.50
6	Boudh	6.15	6.15	12.30
7	Cuttack	0.00	0.00	0.00
8	Deogarh	0.00	0.00	0.00
9	Dhenkanal	0.00	0.00	0.00
10	Gajapati	2.35	2.35	4.70
11	Ganjam	2.35	2.35	4.70
12	Jagatsinghpur	0.00	0.00	0.00
13	Jajpur	0.00	0.00	0.00
14	Jharsuguda	0.00	0.00	0.00
15	Kalahandi	35.60	35.60	71.20
16	Kandhamal	29.50	29.50	59.00
17	Kendrapara	0.00	0.00	0.00
18	Keonjhar	0.00	0.00	0.00
19	Khurda	0.00	0.00	0.00
20	Koraput	18.05	18.05	36.10
21	Malkanagiri	39.40	39.40	78.80
22	Mayurbhanj	0.00	0.00	0.00
23	Nawarangpur	7.50	7.50	15.00
24	Nayagarh	4.60	4.60	9.20
25	Nuapada	2.35	2.35	4.70
26	Puri	0.00	0.00	0.00
27	Rayagada	22.30	22.30	44.60
28	Sambalpur	0.00	0.00	0.00
29	Sonepur	0.00	0.00	0.00
30	Sundargarh	4.60	4.60	9.20
31	Capital Hospital, BBSR	0.00	0.00	0.00
32	RGH, Rourkella	0.00	0.00	0.00
33	SCB MCH, Cuttack	0.00	0.00	0.00
34	MKCG, MCH Berhampur	0.00	0.00	0.00
35	VIMSAR, MCH Burla	0.00	0.00	0.00
36	SVPPGIP, Cuttack	0.00	0.00	0.00
49	State	0.00	0.00	0.00
Total		179.00	179.00	358.00

2.2/4
15/2/24



NHM PIP

2024-26

Programme Implementation Plan

NCD-1
NPCB+VI

NCD-1_NPCB & VI_Odisha

S.No.	Scheme/ Activity	Approval 2024-26							
		Unit of Measure	Unit Cost (Rs)	Unit Cost (Rs. Lakhs)	F.Y. 2024-25		F.Y. 2025-26		State's Remarks
					Quantity/ Target	Budget (Rs. Lakhs)	Quantity/ Target	Budget (Rs. Lakhs)	
	Total NPCB&VI					2232.36		2189.50	
87	Cataract Surgeries through facilities					174.50		174.50	
87.1	Drugs and consumables for Cataract Operation (at Govt. Sector)	Per Case	1000	0.01	17450	174.50	17450	174.50	Ongoing Activity 2022-23: Target- 332400; Achievement- 335121 (101%) [by Govt.- 20508 (6%), by NGO under NPCBVI- 136580 (41%), under BSKY- 178033 (53%)] 2023-24: Target- 398900; Ach (upto Sept 2023)- 139268 (35%) [by Govt.- 6853 (5%), by NGOs under NPCBVI & BSKY- 132415 (95%)] Likely achievement up to March 2024: 340000 (more) 2024-26: Total Target: 930800 [2024-25 (GoI)- 465400; 2025-26- 465400] 2024-25: Ach. by Govt sector: 69810 (i.e. 15% of 465400) Budget: For 17450 cases (i.e. 25% of 69810 cases targeted at Govt. Hospitals as less expenses are being incurred in case of bulk purchase of drugs, IOL etc. and some drugs also met from Niramaya and other reasons) 2025-26: Same, as targeted and budgeted under 2024-25. Proposed as per NPCC decision
87.2	Any other drugs & supplies			0.00		0.00		0.00	Eye Drops at PHC/UPHC/SC HWC (as per CPHC Guidelines): 1. Eye drops Methylcellulose- 2. Eye drops Sodium cromoglycate 2% 3. Eye drops Lignocaine 4% 4. Eye drops Ciprofloxacin 0.3% 5. Eye drops Tropicamide 1% Above drugs are proposed to be included in EDL under State Budget.

D. B. G.
15/8/2024

S.No.	Scheme/ Activity	Approval 2024-26							
		Unit of Measure	Unit Cost (Rs)	Unit Cost (Rs. Lakhs)	F.Y. 2024-25		F.Y. 2025-26		State's Remarks
					Quantity/ Target	Budget (Rs. Lakhs)	Quantity/ Target	Budget (Rs. Lakhs)	
88	Cataract Surgeries through NGOs					954.00		954.00	
88.1	Reimbursement to NGOs & Pvt. Practitioners	Per Case	2000	0.02	47700	954.00	47700	954.00	Ongoing Activity Target Vs. Achievement for 2022-24: For 2022-23: Target- 332400; Achievement- 335121 (101%) [by Govt.- 20508 (6%) , by NGO under NPCBVI- 136580 (41%) , under BSKY- 178033 (53%)] For 2023-24: Target- 398900; Ach (upto Jun 2023)- 59333 (15%) [by Govt.- 3041 (6%) , by NGO under NPCBVI- 21623 (36%) , under BSKY- 34669 (58%)] Likely achievement up to March 2024: 340000 (more) Proposal for 2024-26: Total Target- 9,30,800 Nos of Cataract Surgeries Target for 2024-25 as given by Gol is 465400 nos of cataract surgeries. the same target is also proposed for 2025-26 i.e. 465400 nos (expecting backlog cataract operation to be cleared by 2024-25) Proposed to be achieved by State through NGOs: 3,81628 (i.e. 41% of total target i.e.. 9,30,800 nos) (Out of which Cataract Operation will be done by NGO Sector for FY 2024-25 = 190814 Nos And the same no. of operation will be conducted in 2025-26 Budget Proposed For 25 % of 190814 (expected achievement) for each year: i.e. 2024-25: 47700 & 2025-26- 47700 (As most of the operated cases reimbursed under State Specific Scheme "Biju
89	Other Ophthalmic Interventions through facilities					80.00		80.00	
89.1	State level IEC for Minor State @ Rs. 10 lakh and for Major States @ Rs. 20 lakh under NPCB&VI								Ongoing Activities
89.2	Mass Media Interventions								
89.2.1	Publicity through Print Media during 3 designated days	Lumpsum	660000	6.60	1	6.60	1	6.60	Programme: Eye Donation Fortnight, World Sight Day, World Glaucoma Week. Media to be used- Advertisement in local news daily @ Rs. 1.10 Lakhs per paper (quarter size color print) x 2 news paper per programme x 3 programmes= Rs. 6.60 Lakhs
89.2.2	Pannel discussion at Doordarshan during 3 designated days	Per discussion	55000	0.55	3	1.65	3	1.65	Proposed for 3 above events in DD National channel
89.3	Mid Media Interventions								
89.3.1	Observance of 3 nos of Designated days(World sight day, World Glaucoma day and World Eye donation day) at State Level	Per event	25000	0.25	3	0.75	3	0.75	Sensitization meetings (for 3 events) will be organised at State level targeting nursing school/ college students
89.3.2	Observance of 3 nos of Designated days(World sight day, World Glaucoma day and World Eye donation day) at District Level	Per event	10000	0.10	90	9.00	90	9.00	Sensitization meetings (for 3 events) will be organised at District level targeting nursing school/ college students
89.3.3	Observation of World Eye donation fortnight.								Ongoing Activity

2.2/4
15/3/2024

S.No.	Scheme/ Activity	Approval 2024-26							
		Unit of Measure	Unit Cost (Rs)	Unit Cost (Rs. Lakhs)	F.Y. 2024-25		F.Y. 2025-26		State's Remarks
					Quantity/ Target	Budget (Rs. Lakhs)	Quantity/ Target	Budget (Rs. Lakhs)	
89.3.3.1	Observation at functional Eye Banks	Per unit	40000	0.40	5	2.00	5	2.00	Status of functional Eye Banks: 4 (SCB MCH, VIMSAR MCH, MKCG MCH & RGH Rourkella) at Govt facilities & 1 at Khurda managed by NGO @Rs.40000/- per unit Medium to be used for awareness: i.sensitization meeting with opinion leaders of the area ii. conducting ralies involving school students
89.3.3.2	Observation at functional Eye Donation Center	Per unit	10000	0.10	0	0.00		0.00	Status of functional Eye donation centers: DHH Sambalpur (Budget not proposed as Eye bank is also available at VIMSAR MCH, Burla)
89.3.4	Any other IEC/BCC activities (please specify)	Lumpsum	1500000	15.00		0.00		0.00	Not Approved Background: At present there is no any Hoardings, Posters etc. at the Health facilities for making aware the general public regarding services available under NPCB&VI. Proposal for 2024-25: Displaying of hoardings, banners, posters, wall paintings etc. at prominent places of all health facilities 1. 2 Hoardings each at 32 DHHs & 32 SDHs= 128 Nos 2. 2 Banners at each at 375 CHCs & 7 UCHCs= 764 Nos 3. 1 wall painting at each 1296 PHC(N)s & 116 UPHCs= 1412 Nos 4. 5 posters at each SC= 6688x5= 33,440 Nos Lumpsum amount Rs. 15.00 Lakhs proposed No new Proposal in 2025-26
89.4	Fixed Tele-ophthalmic Network Unit in Govt. set up (internet based ophthalmic consultation unit) @ Rs.25.00 lakh	Per Unit				0.00		0.00	E- Sanjeevani (tele consultation services) is implemented across HWCs (PHC/ SCs) in the State. The same platform is used for teleconsultation with ophthalmic surgeons at districts level on fixed day basis. DHH, Bolangir have proposed for a separate set up under E-Sanjeevani: 1 Computer set along with a camera, headphone, a table, internet connection etc.

D. B. G.
15/8/2024

S.No.	Scheme/ Activity	Approval 2024-26							
		Unit of Measure	Unit Cost (Rs)	Unit Cost (Rs. Lakhs)	F.Y. 2024-25		F.Y. 2025-26		State's Remarks
					Quantity/ Target	Budget (Rs. Lakhs)	Quantity/ Target	Budget (Rs. Lakhs)	
89.5	Treatment of Diabetic Retinopathy at Govt. Facility (Equipments for Treatment of Diabetic Retinopathy)	Per unit	3000000	30.00	2	60.00	2	60.00	On going activity: Background: The RoP training is being provided to the Ophthalmologists. Accordingly the respective districts are equipped for RoP treatment. Drugs are being provided under State Budget. Progress: Purchase of green laser equipment is in process with OSMCL and will be completed by Dec, 2023 Proposal 2024-25: Ophth. Equipment: Green Laser- 2 nos. @ Rs.30.00 lakh for 2 MCHs (MKCG MCH, BAM; DDMCH, Keonjhar). Proposal 2025-26: Ophth. Equipment: Green Laser- 2 nos. @ Rs.30.00 lakh for 2 DHHS (Mayurbhanj; VIMSAR, Burla).
89.6	Training of Ophth. Surg. on ROP Screening & Treatment of Pre-mature New Borns	Per inst	173800	1.74		-		0.00	Not Approved Ongoing Activity Background: For RoP screening and treatment of premature new borns the training of Ophth. Surg. is proposed at State level Progress: Target 2022-24: 12 Ophthalmologists Total trained : 2022-23: 3 nos., 2023-24 (upto Jul 2023): 3 nos. Likely to be trained by March 2024: 6 nos. more Proposal for 2024-26: 2024-25: 06 number of Ophthalmologist @ Rs.10.43 lakhs 2025-26: 06 number of Ophthalmologist @ Rs.10.43 lakhs Batch size: One participant per batch. Training Institution: LVPEI, Bhubaneswar & JPM Rotary Eye Hospital, Cuttack
90	Other Ophthalmic Interventions through NGOs/ Pvt. Sectors					111.50		111.50	
90.1	Diabetic Retinopathy	Per Case treated / managed	2000	0.02	1000	20.00	1000	20.00	Ongoing activity: Target 2022-24 at NGO/ Pvt Hospital level : 2000 cases. Total Achievement 2022-24: 17548 up to Jun, 2023 (NGO/ Pvt. Sector 13674 cases) Proposal for 2024-26: for NGO/ Pvt Hospital : 1000 cases each year as per expenditure trend
90.2	Childhood Blindness	Per Case treated / managed	2000	0.02	350	7.00	350	7.00	Ongoing activity: Target 2022-24 at NGO/ Pvt Hospital level : 350 cases. Total Achievement 2022-24: 4606 up to Jun, 2023 (NGO/ Pvt. Sector 3386 cases) Proposal for 2024-26: for NGO/ Pvt Hospital 2024-26: 350 cases each year as per expenditure trend

D. B. Singh
15/8/2024

S.No.	Scheme/ Activity	Approval 2024-26							
		Unit of Measure	Unit Cost (Rs)	Unit Cost (Rs. Lakhs)	F.Y. 2024-25		F.Y. 2025-26		State's Remarks
					Quantity/ Target	Budget (Rs. Lakhs)	Quantity/ Target	Budget (Rs. Lakhs)	
90.3	Glaucoma	Per Case treated / managed	2000	0.02	350	7.00	350	7.00	Ongoing activity: Target 2022-24 at NGO/ Pvt Hospital level : 350 cases. Total Achievement 2022-24: 10248 up to Jun, 2023 (NGO/ Pvt. Sector 5366 cases) Proposal for 2024-26: for NGO/ Pvt Hospital: 350 cases each year as per expenditure trend
90.4	Keratoplasty	Per Case treated / managed	7500	0.075	500	37.50	500	37.50	Ongoing activity: Target 2022-24 at NGO/ Pvt Hospital level : 500 cases. Total Achievement 2022-24: 1996 up to Jun, 2023 (NGO/ Pvt. Sector 2023 cases) Proposal for 2024-26: for NGO/ Pvt Hospital: 500 cases in each year as per expenditure trend
90.5	Vitreoretinal Surgery	Per Case treated / managed	10000	0.10	400	40.00	400	40.00	Ongoing activity: Target 2022-24 at NGO/ Pvt Hospital level : 450 cases. Total Achievement 2022-24: 1246 up to Dec, 21 (NGO/ Pvt. Sector 1705 cases) Proposal for 2024-26: for NGO/ Pvt Hospital: 400 cases in each year as per expenditure trend
91	Mobile Ophthalmic Units					198.00		198.00	
91.1	Operational Expenses for Mobile Ophthalmic Units (Govt. vehicle)	Per unit/ per annum	360000	3.60		-		0.00	Ongoing Activity Background & Progress: Total Mobile Ophthalmic Units approved: 35 nos for 30 Districts and 5 Municipal corporation (2 units running with existing vehicles procured by Govt & other 33 units proposed to run in hiring vehicle) Achievement: 10 (for others vehicle hiring process is under way) Approval for 2024-26: 1. Operational Expenses for 2 functional units running in Govt. vehicles (DHH Sundergarh & MKCG MCH Berhampur) @ 3.60 lakhs per annum x 2 = Rs. 7.20 Lakhs 2. For other 33 units run in vehicle hiring mode @Rs.50,000/- per unit per month X 33 units X 12 months = Rs. 198.00 lakhs. Branding of new vehicles may be met out of contingencies.
91.2	Operational Expenses for Mobile Ophthalmic Units (hired vehicle)	Per unit/ per Month	50000	0.50	33	198.00	33	198.00	Total: Rs.7.20 lakhs + Rs. 198.00 lakhs = Rs.205.20 lakhs per year Justification: This is an ongoing activity. It was approved in PIP 2022-24 (Extract of RoP for the same approved by Govt. of India is placed at Annexure) for kind reference. The budget proposed is for hiring of vehicle from the market by observing competitive bidding process. The selected agency will provide the vehicle along with the driver. The maintenance cost of the vehicle will also be borne by the agency. The POL/DOL is given as per the actual kilometers run.
92	Collection of eye balls by Eye Banks and Eye Donation Centres					34.00		36.00	

15/8/2024



S.No.	Scheme/ Activity	Approval 2024-26							State's Remarks
		Unit of Measure	Unit Cost (Rs)	Unit Cost (Rs. Lakhs)	F.Y. 2024-25		F.Y. 2025-26		
					Quantity/ Target	Budget (Rs. Lakhs)	Quantity/ Target	Budget (Rs. Lakhs)	
92.1	Recurring GIA to Eye Bank @ Rs.2,000/- per pair of eyes	Pair of corneas	2000	0.02	1700	34.00	1800	36.00	Ongoing Activity Target 2022-24: 2900 pairs Achievement 2022-24: 2306 pairs (up to Jun'2023) likely to be achieve more than 100% by March 2024 Proposal for 2024-26: Total 3500 pairs is proposed in 2024-26 as the grief counseling training is proposed for all the counselors of NHM For 2024-25: 1700 pairs For 2025-26: 1800 pairs Unit Cost: Rs. 2000/- per pair of Cornea (Rs. 1000/- for collection & Rs. 1000/- for preservation) Eye Bank will reimburse to Eye Donation Centres attached with it for eyes collected by them @ Rs.1,000/- per pair of eyes to meet the cost of consumables including preservation material and media, transportation / POL and contingencies if collected by Eye Donation Centres.
93	Free spectacles to school children	Pair of spectacles	350	0.0035	75000	262.50	75000	262.50	Ongoing Activity Background: Modalities adopted for improving coverage: Fixed day screening is planned at HWCs on rotation basis utilising existing Ophthalmic Asst. & Mobile Ophthalmic Units. ASHAs are involved for preliminary screening utilising the KITs provided to them under NPCBVI and mobilising school children to HWCs for screening. Also School Eye Health activity is being intensified under SUNETRA (a State Budget Programme) including teachers' training in mission mode. Steps taken for smoothening the gaps among indenting, supply and distribution of spectacles. Modalities for procurement of spectacles: Centralized procurement process is in place in the State from July 2019. Procurement is done through Odisha State Medical Corporation Limited Progress: Target 2022-24: 1,50,000 pairs of spectacles Achievement 2022-24 (upto June 2023): 35127 pairs Likely to be achieved by March 2024: 75000 pairs Proposal for 2024-26: Budget Proposed for 2024-25: 75000 pairs Budget Proposed for 2025-26: 75000 pairs



S.No.	Scheme/ Activity	Approval 2024-26							
		Unit of Measure	Unit Cost (Rs)	Unit Cost (Rs. Lakhs)	F.Y. 2024-25		F.Y. 2025-26		State's Remarks
					Quantity/ Target	Budget (Rs. Lakhs)	Quantity/ Target	Budget (Rs. Lakhs)	
94	Free spectacles to others	Pair of spectacles	350	0.0035	100000	350.00	100000	350.00	Ongoing Activity Background: Modalities adopted for improving coverage: Fixed day screening of elderly people is planned on various pension days including distribution of presbyopic glasses same day. Stock of presbyopic glasses to be maintained at District level. Various organised groups like SHG, ASHA etc. shall be targeted as per above fixed day approach. Modalities for procurement of spectacles: Centralized procurement process finalized from July 2019, procurement done through Odisha State Medical Corporation Limited Progress: Target 2022-24: 1,80,000 pairs of spectacles Achievement 2022-24 (upto June 2023): 63,884 pairs Likely to be achieved by March 2024: 100000 pairs Proposal for 2024-26: Budget Proposed for 2024-25: 100000 pairs Budget Proposed for 2025-26: 100000 pairs
95	Grant in Aid for the Health Institutions, Eye Bank, NGO, Private Practioners					44.86		0.00	
95.1	GIA for strengthening DHHs (Procurement of equipment, instrument etc.)			0.00		0.00		0.00	Ongoing Activity Background: Non-recurring assistance for procurement of the ophthalmic equipments like Operating Microscope, OT Table etc. proposed for strengthening Ophtalmic wing at DHHs. Progress: Target 2022-24- In process Proposal for 2024-26: Equiping Eye OTs / Wards at DHHs Justification: These equipment/ instruments have been provided to DHHs during 2013-14 which need to be replaced. Total Budget: Rs.617.82 lakhs Detail list of equipment is placed at write-up Annexure To be met out of State budget

D. B. S.
15/3/2024

S.No.	Scheme/ Activity	Approval 2024-26							State's Remarks
		Unit of Measure	Unit Cost (Rs)	Unit Cost (Rs. Lakhs)	F.Y. 2024-25		F.Y. 2025-26		
					Quantity/ Target	Budget (Rs. Lakhs)	Quantity/ Target	Budget (Rs. Lakhs)	
95.2	GIA for strengthening SDHs (Procurement of equipment, instrument etc.)			0.00		0.00		0.00	Ongoing Activity Background: Non-recurring assistance for procurement of the ophthalmic equipments like Operating Microscope, OT Table etc. proposed for strengthening Ophthalmic wing at SDHs. Progress: Target 2022-24- In process Proposal: Proposal for 2024-26: Equipping Eye OTs / Wards at SDHs Justification: These equipment/ instruments have been provided to SDHs during 2013-14 which need to be replaced. Total Budget: Rs.159.29 laths Detail list of equipment is placed at write-up Annexure To be met out of State budget
95.3	GIA for strengthening DHHs & SDHs (Procurement of furniture, excluding computers)			0.00		0.00		0.00	Justification: Furniture for smooth functioning of Ots, Wards, Offices. Total Budget: Rs.41.19 lakhs Detail list of equipment is placed at write-up Annexure To be met out of State budget
95.4	GIA for Vision Centre at Govt. Sector (Procurement of equipment, instrument etc.)	Per Unit	100000	1.00	0	0.00		0.00	Status: Total Vision Centers operational: 1. CHC level:183 (out of 377 CHCs) 2. PHC Level: 0 (out of 1288 PHC) 3. UPHC Level: 4 (out of 90 UPHC) Proposal for 2024-26: : NIL, as these are being strengthened under SUNETRA.
95.5	GIA for Eye Bank at Govt sector (Procurement of equipment, instrument etc.)	Per Unit	4000000	40.00	1	40.00		0.00	Ongoing activity Progress: 1. Functional 4 (SCB MCH, VIMSAR MCH, MKCG MCH & RGH Rourkella) 2. Under Process: 5 (PRM MCH-Baripada, Capital Hospital-Bhubaneswar, FM MCH- Balasore, BB MCH- Bolangir, SLN MCH- Koraput) Proposal for 2024-25: Rs.40.00 lakhs is proposed for 1 no. Eye Bank (including Cornea Transplantation Centre) at DHH Dhenkanal (for cornea collection, storage & transplantation) Proposal for 2025-26: Not proposed
95.6	GIA for Eye Donation Centres at Govt. Sector (Procurement of equipment, instrument etc.)	Per Unit	100000	1.00	2	2.00		0.00	Ongoing activity Progress: 1. Functional : 1 (DHH Sambalpur) 2. Under Process: 2 (DHH Bargarh & DHH Keonjhar) Proposal for 2024-25 Rs.1.00 lakhs per eye donation centre for one each at DHH Khordha & Sundergarh (for cornea collection; to be stored and transplanted in the nearby Eye Bank) Proposal for 2025-26: Not proposed

D. B. S.
15/3/2024

S.No.	Scheme/ Activity	Approval 2024-26							
		Unit of Measure	Unit Cost (Rs)	Unit Cost (Rs. Lakhs)	F.Y. 2024-25		F.Y. 2025-26		State's Remarks
					Quantity/ Target	Budget (Rs. Lakhs)	Quantity/ Target	Budget (Rs. Lakhs)	
95.7	GIA at Community Level (Procurement of equipment, instrument etc. For ASHAs & School Teachers as per HWC guideline)	Lumpsum	300	0.003	953	2.86		0.00	Ongoing activity Progress: Target 2022-24: 49037 ASHA kits Status 2022-24: Supplied to Districts Proposal For 2024-25: For 953 (49990-49037) nos. newly engaged ASHAs For 2025-26: Not Proposed 1. ASHA kit: 1.1 Vision screening card for 6/18 vision @ Rs.200/- per unit x 953 nos. 1.2 Measuring tape @ Rs.100/- per unit x 953 nos. 1.3 Register- supplied under printing (NHM) 1.4 Referral Card- supplied under printing (NHM) 2. Proposal for School Teacher Kit- Not Proposed. The said items are with RBSK team
96	Other NPCB&VI components					23.00		23.00	0.00
96.1	5 Days Refresher Training to PMOA	25/ batch	200000	2.00	1	2.00	1	2.00	Ongoing activity Background: 5 days induction / Refresher Training to Paramedical Ophthalmic Assts at MCH level. State Load: 265participants: Ophthalmic Assts in position at Public Health System= 197 (Govt Regular-150 + NHM- 47)+ newly Recruited 68 person (60 New + 8 existing vacancy) Progress: Target 2022-24: 2 batches (@ 1 batch per year) Ach 2022-24 (upto July 2023): 1 batch completed. 1 batch in-process Proposal: Proposed for 2024-26: 2 batches (Batch size: 25/ batch) @ 1 batch per year Budget Proposed: 2 batches @ Rs.2.00 Lakh per batch= Rs.4.00 Lakh
96.2	3 Days training to the Counselors of NHM on grief counseling for cornea collection	25 / batch	152000	1.52		0.00		0.00	Not Approved New Activity Background: This training is required for enhancing cornea collection through Hospital Cornea Retrieval Program (HCRP). Proposal: 3 Days training to the Counselors of NHM on grief counseling for cornea collection is proposed at State level Batch size: 25 per batch For Fy 2024-25: 1 Batch For Fy 2025-26: 1 Batch

D. B. G.
15/8/2024

S.No.	Scheme/ Activity	Approval 2024-26							
		Unit of Measure	Unit Cost (Rs)	Unit Cost (Rs. Lakhs)	F.Y. 2024-25		F.Y. 2025-26		State's Remarks
					Quantity/ Target	Budget (Rs. Lakhs)	Quantity/ Target	Budget (Rs. Lakhs)	
96.3	Other Trainings (15 days Induction Training to OAs)	10/ batch	411000	4.11		0.00		0.00	Not Approved New Activity Proposal: 15 days induction training to newly recruited OAs at Capital Hospital, BBSR/ LVPEI, BBSR for smooth service delivery Batch size: 10 per batch For Fy 2024-25: 1 Batch For Fy 2025-26: 1 Batch
96.4	Printing activities under NPCBVI								New Activity: Proposed following HWC guidelines 1. Proposal for ASHA kit 2024-26:
96.4.1	Printed Register	Per Register	150	0.00		0.00		0.00	1.1 Printed Register (200 pages)- @ Rs. 150/- per register: Not Approved 1.3 Referral Card (10 cards per month)- @ Rs. 40/- for 120 card required per annum x 49990 ASHAs (budgeted for 2024-26)
96.4.2	Referral Card	Per Card	40	0.00	49990	20.00	49990	20.00	2. Proposal for School Teacher Kit- Not Proposed. The said items are with RBSK team
96.5	Sub-national Disease Free Certification: Cataract/Blindness	No. of District / Block(s)	100000	1.00	1	1.00	1	1.00	New Activity: Background: Cataract Backlog Free (CBBF) Status: The District / Block(s) are to be declared as CBBF following GoI DO No.T.12020/10/2021-NPCBVI, Dt.25.05.2021 and those will be considered for award of the medal with cash incentive: First- Gold with cash Rs.5.00 lakhs, Second- Silver with cash Rs.3.00 lakhs, and Third- Bronze with cash Rs.2.00 lakhs. Once the whole district is declared CBBF by Center, it would be awarded a cash prize of Rs.10.00 lakhs and a certificate at Central level. Proposal: 1 District @ Rs.5.00 lakh p.a. for 2024-25 & 2025-26 The Blocks will be awarded with certificates.
96.6	Planning and M&E					0.00		0.00	
96.6.1	Management of Health Society (State to provide details of PM Staff in the remarks column separately)			-					Ongoing Activity, proposed as per last year approval.
96.6.2	Programme Management HR			-		0.00		0.00	Programme Management HR (Accounts Manager, Administrative Assistant, DEO & Support Staff- which has been projected in Line Item No. HSS-9_HRH)
96.6.3	Administrative Contingency at State Level	Lumpsum	500000	5.00	1		1		Budget Approved In Principle and Shifted to HSS-11_Planning and Programme Management _Sl.No.194 Administrative Contingency at State Level: @ 5.00 lakhs per annum (Amt reduced from 6.00 Lakhs to Rs.5.00 Lakhs in view of low expenditure trend.
96.6.4	Administrative Contingency at District Level	Per District	100000	1.00	30		30		Budget Approved In Principle and Shifted to HSS-11_Planning and Programme Management _Sl.No.194 Administrative Contingency at District Level: Rs.50000/- per annum x 30 district = Rs.15.00 lakhs

D. B. J.
15/3/2024

NCD-1_NPCB&VI_2024-26

Sl. No.	Name of the District	Budget Approved		Total
		2024-25	2025-26	
1	Angul	40.56	40.56	81.12
2	Balasore	68.69	68.69	137.38
3	Baragarh	46.12	46.12	92.24
4	Bhadrak	46.80	46.80	93.60
5	Bolangir	50.64	50.64	101.28
6	Boudh	18.15	18.15	36.30
7	Cuttack	79.85	79.85	159.70
8	Deogarh	14.70	14.70	29.40
9	Dhenkanal	38.38	38.38	76.76
10	Gajapati	21.84	21.84	43.68
11	Ganjam	98.67	99.17	197.84
12	Jagatsinghpur	36.87	36.87	73.74
13	Jajpur	55.42	55.42	110.84
14	Jharsuguda	21.89	21.89	43.78
15	Kalahandi	48.70	48.70	97.40
16	Kandhamal	26.01	26.01	52.02
17	Kendrapara	45.03	45.03	90.06
18	Keonjhar	54.75	54.75	109.50
19	Khurda	201.74	201.74	403.48
20	Koraput	43.40	43.40	86.80
21	Malkanagiri	22.79	22.79	45.58
22	Mayurbhanj	74.03	74.03	148.06
23	Nawarangpur	39.12	39.12	78.24
24	Nayagarh	32.18	32.18	64.36
25	Nuapada	22.72	22.72	45.44
26	Puri	51.96	51.96	103.92
27	Rayagada	32.32	32.32	64.64
28	Sambalpur	37.79	38.29	76.08
29	Subarnapur	22.70	22.70	45.40
30	Sundargarh	57.58	56.58	114.16
31	Capital Hospital, BBSR	0.00	0.00	0.00
32	RGH, Rourkella	2.40	2.40	4.80
33	SCB MCH, Cuttack	0.40	0.40	0.80
34	MKCG, MCH Berhampur	0.40	0.40	0.80
35	VIMSAR, MCH Burla	0.40	0.40	0.80
36	SVPPGIP, Cuttack	0.00	0.00	0.00
37	Bhubaneswar CHS	6.00	6.00	12.00
38	Cuttack CHS	6.00	6.00	12.00
39	Sambalpur CHS	6.00	6.00	12.00
40	Berhampur CHS	6.00	6.00	12.00
41	Rourkella CHS	6.00	6.00	12.00
58	State	747.36	704.50	1451.85
Total		2232.36	2189.50	4421.85



NHM PIP

2024-26

Programme Implementation Plan

NCD-2
NMHP

NCD-2_NMHP_Odisha

S.No.	Scheme/ Activity	Approval 2024-26							State's Remarks
		Unit of Measure	Unit Cost (Rs)	Unit Cost (Rs. Lakhs)	F.Y. 2024-25		F.Y. 2025-26		
					Quantity/ Target	Budget (Rs. Lakhs)	Quantity/ Target	Budget (Rs. Lakhs)	
	Total NMHP					386.87		375.74	
97	Implementation of District Mental Health Plan					386.87		375.74	Status: 30 district Mental Health wing at 30 districts are operational & 02 at Major Hospitals (CH, BBSR & RGH, Rourkela are under process for establishment)
97.1	DMHP Wing (HR)					-			
97.2	Operationalization of District Mental Health Unit at District Headquarter Hospital								1.Budgeted under HR Annexure Position sanctioned: Programme Officer (MO, MBBS)-3 sanctioned post, Clinical Psychologist-32, Psychiatric Social Worker-32, Psychiatric Nurse-32, Community Nurse-32, Case Registry Assistant-32 Position In-positioned: Programme Officer (MO, MBBS)-3 sanctioned post, Clinical Psychologist-26, Psychiatric Social Worker-28, Psychiatric Nurse-06, Community Nurse-28, Case Registry Assistant-26 2.Cost for operationalization under Miscellaneous/Travel
97.3	Outreach activities (Targeted Intervention)					50.52		50.52	
97.3.1	Screening Camp	Per camp	15000	0.15	278	41.70	278	41.70	Ongoing Activity: Background: Screening camps are conducted in outreach/distant areas for screening & providing psychological intervention, counseling & follow up services to the persons with mental illness & others by the District Mental Health unit team. In this year the screening camp will be conducted at PHC HWC level. Current Status: Target: In the year 2022-23 (117 camps) & 2023-24 (156 camps) Achievement: 2022-23 (117 camps) & till June, 2023 (58 camps) Proposal: I. Districts having <6 CHC -06 camps /per year (5 districts) II. Districts having 6-15 CHC -08 camps/per year (10 districts) III. Districts having 16-20 CHC -10 camps/per year (11 districts) IV. Districts having >20 CHC -12 camps/per year(4 districts) V. @5 camps /Per year *2 units=10 camps (CH, BBSR & RGH, Rourkela) Total 278 camps will be organised per year @15,000 per camp for 30 districts & Urban Mental Health Wing at BBSR & Rourkela Expenditure Heads: Psychotropic drugs, Refreshment cost of service providers, PwMI & their Caregivers, per diem to MOs/skilled mental health professionals/pharmacists/mobilizers of PwMI(ASHAs/AWWs) to the screening camp, awareness activity for screening camp. -Drugs out of EDL hence dropped -Mobility cost dropped



S.No.	Scheme/ Activity	Unit of Measure	Unit Cost (Rs)	Unit Cost (Rs. Lakhs)	F.Y. 2024-25		F.Y. 2025-26		State's Remarks
					Quantity/ Target	Budget (Rs. Lakhs)	Quantity/ Target	Budget (Rs. Lakhs)	
97.3.2	Life Skill Education for School teachers								Activity to be dropped & integrated with school health programme. However module for life skill education to be included in the curriculum of school health Ambassadors for which the cost of booklet is kept at FMR code 12.4.2
97.3.3	Work place Stress Management Sessions	Per Session	3000	0.03	294	8.82	294.00	8.82	<p>Ongoing Activity: Background: Work place stress management sessions to be organised at health care facilities, Colleges/School teachers, other Govt. offices., Municipal Corps, migrants, factory workers, orphanages, child care institutions, rehab homes, shelter homes , old age home, swadhar gruhas etc. Proposal for FY 2024-25 & 2025-26: -FAQs to be developed & shared with all HCF ,colleges/School teachers, other Govt. offices & the cost of FAQ is kept at FMR code 12.4.2 -The unit cost per session upto Rs.3000/- Sessions proposed for District having <10 CHCs= 8 Sessions per district /per year (10 districts) District having 10-20 CHCs--10 sessions per district /per year (18 districts) District having >20 CHC=12 sessions per district /per year (2 districts) For Urban mental health unit (CH, BBSR & RGH, Rourkela)= @5 sessions per inst./ per year =10 sessions (2 institutions) Total Sessions required per year= 294 Sessions Participants per session: for schools & colleges= 100 persons for Health Care Facilities= 50- 60 persons for Govt. Offices= 20-25 persons</p>
97.4	Training & capacity building					44.25		39.06	Training Budget Maximum as per guidelines is @ Rs.4.00 lakhs per district X 30 districts = Rs. 120.00 lakhs. But Total Training Budget proposed in 2024-25 is Rs. 44.25 lakhs only & Rs.39.06 lakhs proposed in 2025-26
97.4.1	One day training of District Public Health Officers on mental health	30/batch	60000	0.60	1	0.60		0.00	<p>Ongoing Activity: Proposal for 2024-25: 1 batch One day training of District Public Health Officers of 30 districts on mental health to strengthen the Mental Health Units. Not Proposed in 2025-26</p>

D. B. G.
15/3/2024

S.No.	Scheme/ Activity	Unit of Measure	Unit Cost (Rs)	Unit Cost (Rs. Lakhs)	F.Y. 2024-25		F.Y. 2025-26		State's Remarks
					Quantity/ Target	Budget (Rs. Lakhs)	Quantity/ Target	Budget (Rs. Lakhs)	
97.4.2	Training of Clinical Psychologist, Psychiatric Social Worker & Psychiatric Nurse								New Activity Proposal for 2024-25: 30 ongoing DMHP Units Clinical Psychologist, Psychiatric Social Worker & Psychiatric Nurse will be trained on mental health Act 2017 & National Mental Health Programme activities at MHI, SCBMCH, Cuttack & DMHP/DAC unit in the campus of MKCGMCH, Berhampur @30/batch for 2 days Proposal for 2025-26: 02 New Mental Health Wing Clinical Psychologist, Psychiatric Social Worker & Psychiatric Nurse , Community Nurse & Case Registry Assistant will be trained on mental health Act 2017 ,National Mental Health Programme activities & reporting format at MHI, SCBMCH, Cuttack & DMHP/DAC unit in the campus of MKCGMCH, Berhampur @3000/per person for 2 days
97.4.2.1	Training of Clinical Psychologist, Psychiatric Social Worker & Psychiatric Nurse in 2024-25	30/batch	97875	0.98	3	2.94		0.00	
97.4.2.2	Training of Clinical Psychologist, Psychiatric Social Worker & Psychiatric Nurse in 2025-26	Per Person	3000	0.03		0.00	10	0.30	
97.4.3	Training of Community Nurse & Case Registry Assistant	30/batch	97875	0.98	2	1.96		0.00	New Activity Proposal for 30 ongoing DMHP Units Community Nurse & Case Registry Assistant will be trained on National Mental Health Programme activities & reporting format at MHI, SCBMCH, Cuttack & DMHP/DAC unit in the campus of MKCGMCH, Berhampur @30/batch for 2 days
97.4.4	Training of Counselor	20/batch	97875	0.98	2	1.96	2	1.96	New Activity Proposal for 2024-25: Counselor will be trained on Counseling skills through counselor module & National Mental Health Programme activities at MHI, SCBMCH, Cuttack & DMHP/DAC unit in the campus of MKCGMCH, Berhampur @20 /batch for 3 days Proposal for 2025-26: Counselor will be trained(Refresher training) on Counseling skills & National Mental Health Programme activities at MHI, SCBMCH, Cuttack & DMHP/DAC unit in the campus of MKCGMCH, Berhampur @20 /batch for 3 days



S.No.	Scheme/ Activity	Unit of Measure	Unit Cost (Rs)	Unit Cost (Rs. Lakhs)	F.Y. 2024-25		F.Y. 2025-26		State's Remarks
					Quantity/ Target	Budget (Rs. Lakhs)	Quantity/ Target	Budget (Rs. Lakhs)	
97.4.5	One day Training of PHC Medical Officers/ Nurses/ Pharmacists from HWC/ PHEO/Paramedical Workers / Other Health Staff working / PRI Members/ NGO-PPP Members/ Traditional Healers	30/ batch	40000	0.40	92	36.80	92	36.80	Ongoing Activity: Background : Multigroup training for PHC Medical Officers/ Nurses/ Pharmacists from HWC/ PHEO/Paramedical Workers / Other Health Staff working / PRI Members/ NGO-PPP Members/ Traditional Healers with an average of 2-3 members from each group for early detection of mental health illness, timely referral of cases to DMHP unit. Current Status: Target: In the year 2022-23 (92 batches) & 2023-24 (120 batches) Achievement: 2022-23 (84 batches) & till June, 2023 (21 batches) Proposal for FY 2024-25 & 2025-26: Total 92 batches of training at district level is proposed @40,000 per batch per year
97.5	IEC/BCC & Printing					79.60		21.10	Proposal for 2024-25: Maximum Budget limit is Rs. 4.00 lakhs per district X 30 districts = Rs. 120.00 lakhs. But Total Budget proposed is Rs. 79.60 lakhs Proposal for 2025-26: Maximum Budget limit is Rs. 4.00 lakhs per district X 30 districts = Rs. 120.00 lakhs. But Total Budget proposed is Rs.21.10 lakhs
97.5.1	Mass Media								
97.5.1.2	Publicity through Print Media for Mental Health and TM Cell	Per Display	10000	0.10	12	1.20	12	1.20	Cost of one time advertisement for color Quarter page In 1 leading news daily is Rs. 1.00 Lakhs Timing: 12 advt. per Annum
97.5.2	Mid Media			-					
97.5.2.1	Observation of Mental Health Day at State & District Level	Lumpsum	740000	7.40	1	7.40	1	7.40	Ongoing Activity Activities to be taken up during observance of Mental Health Day: i. Sensitization meetings with students of schools/colleges ii. Quiz/essay competition among students of schools/colleges iii. Printing of annual reports iv. Sensitization meeting at orphanages, CCIs, rehab homes, old age homes v. Sensitization of judicial staffs, police, prison staffs , WCD staffs, SSEPD staffs, SHG groups, Zilla Parishad members. vi. Intersectoral meeting vii. NGO-PPP sensitization Proposal for 2024-26: 1. State Level: Rs.1.00 lakh 2. District Level: Rs.0.20 lakhs per DHH X 32 DHH= Rs.6.40 lakhs



S.No.	Scheme/ Activity	Unit of Measure	Unit Cost (Rs)	Unit Cost (Rs. Lakhs)	F.Y. 2024-25		F.Y. 2025-26		State's Remarks
					Quantity/ Target	Budget (Rs. Lakhs)	Quantity/ Target	Budget (Rs. Lakhs)	
97.5.2.2	Observation of Mental Health Day at CHC Level	Per CHC	2000	0.02	375	7.50	375	7.50	New activity: Proposal for Mental Health Day observation meeting at all CHCs Activities to be taken up during observance of Mental Health Day: i. Sensitization meetings with students of schools / colleges ii. Quiz/essay competition among students of schools/colleges iii. Sensitization of CHOs, ANM,ASHA, AWW regarding popularization of Tele MANAS number Budget Proposed for FY 2024-25 & 2025-26: Rs. 2,000 per CHC x 375 CHCs=Rs.7.50 Lakhs
97.5.3	Printing activities under NMHP			-					-
97.5.3.1	FAQs on mental illness	Per FAQ	20	0.00	80000	16.00		0.00	This has to be distributed among 4000 ST school students @20 /per school
97.5.3.2	Booklet on mental health awareness for CHOs and Schools	Booklet for CHOs and Teachers	425	0.00	10000	42.50		0.00	6,000 booklet on mental health to be printed & shared with CHOs in first phase @125/- per booklet for screening, diagnosis & referral of patient to DMHP Unit; Life Skill Education Booklet @300/- for 4000 ST Schools to educate the children regarding signs & symptoms & intervention on mental health disorders
97.5.3.3	Mental health treatment card	Lumpsum	20	0.00	25000	5.00	25000	5.00	In the previous year, the new case detection was around 26,000. Therefore, we propose 25000 Mental Health Treatment Card for new case detection Rs.20/- per card to be given at district level and for two new Mental Health Units at BBSR & Rourkella
97.6	Drugs and supplies					212.50		202.00	Cost Norm for 2024-25: @Rs.14.00 lakhs per district x 30 districts = Rs,420.00 lakhs. Budget proposed Rs.212.50 lakhs Cost Norm for 2025-26: @Rs.14.00 lakhs per district x 30 districts = Rs,420.00 lakhs. Budget proposed Rs.202.00 lakhs



S.No.	Scheme/ Activity	Unit of Measure	Unit Cost (Rs)	Unit Cost (Rs. Lakhs)	F.Y. 2024-25		F.Y. 2025-26		State's Remarks
					Quantity/ Target	Budget (Rs. Lakhs)	Quantity/ Target	Budget (Rs. Lakhs)	
97.6.1	Drugs	Lumpsum	20200000	202.00	1	202.00	1	202.00	Ongoing Activity: Non EDL items/drugs shall be procured & provided to patient with mental illness as per prescription out of this fund. Proposed amount for Drugs: 1. Districts having <6 CHC@ 4 Lakhs per district x 4 districts= Rs 16.00 Lakhs 2. Districts having 6-15 CHC @6 lakhs per district x 17 districts= Rs. 102.00 Lakhs 3. Districts having 16-20 CHC @ 8 lakhs per district x 7 districts= Rs. 56.00 Lakhs 4. Districts having >20 CHC @10 Lakhs per district x 2 districts= Rs. 20.00 Lakhs 5. Drugs for City Mental Health wing at two major hospitals at Capital Hospital & RGH Rourkela of Bhubaneswar MC & Rourkela MC @ Rs. 4.00 lakhs per unit x 2 units= Rs. 8.00 Lakhs Total budget proposal for FY 2024-25 & 2025-26: Rs. 202.00 Lakhs for all 30 districts.
97.6.2	Equipment (PICO projector & pendrive/CD)	Per unit	35000	0.35	30	10.50		0.00	Under District Mental Health programme, different activities are conducted like outreach camps, fixed day visit etc. For this, we need a PICO projector @ 35000/-/district
97.7	Planning and M&E			-		-		-	Activity Inprinciple Approved. Budget to be met out of HSS-11_Sl.No.194 Maximum Budget limit is Rs. 5.50 lakhs per district X 30 districts = Rs. 165.00 lakhs. But Budget proposed under Monitoring & Evaluation is Rs. 24.04 lakhs only.
97.7.1	Miscellaneous/ Travel	Lumpsum	2084000	20.84	1		1		Budget Approved In Principle and Shifted to HSS-11_Planning and Programme Management _Sl.No.194 Ongoing activity:. District MHP Cell Mobility Support, contingency& miscellaneous cost for District Mental Health Programme
97.7.2	Operational expenses of the district centre : rent, telephone expenses, website, catridge, tonner, minor repair of IT consumables etc.	Per District	10000	0.10	32		32		Budget Approved In Principle and Shifted to HSS-11_Planning and Programme Management _Sl.No.194 Ongoing activity Proposed @ Rs. 10,000/- per unit x 32 units (30 districts + 2 new Mental Health units at BBSR & Rourkela)= Rs. 3.20 lakhs. (Unit cost remain unchanged)

D. B. S.
15/8/2024

S.No.	Scheme/ Activity	Unit of Measure	Unit Cost (Rs)	Unit Cost (Rs. Lakhs)	F.Y. 2024-25		F.Y. 2025-26		State's Remarks
					Quantity/ Target	Budget (Rs. Lakhs)	Quantity/ Target	Budget (Rs. Lakhs)	
97.8	Any other activities			-		0.00		63.06	
97.8.1	ASHA incentives	Per case		-		0.00		0.00	ASHA incentive is included in the package of NCD for EPS
97.8.2	State Tele-Manas Cell			-		0.00		33.33	Budget for 8 months under NHM & rest from Tele-Manas, proposed as per GoI guidelines.
97.8.2.1	HR			-		0.00		0.00	Budgeted under HR
97.8.2.2	IVRS-AMC	Per Unit	466620	4.67		0.00	2	9.33	Amount proposed for State Tele Manas Cell i.e. MHI, Cuttack & MKCG MCH Berhampur. Details at Budget is palced at NMHP Write-up Annexure-1 "Budget Tele MANAS Cell (2024-26)"
97.8.2.3	Internet/ Telecom	Per Unit	799920	8.00		0.00	2	16.00	
97.8.2.4	Contingency/ Misc	Per Unit	399960	4.00		0.00	2	8.00	
97.8.3	Mentoring Institute			-		0.00		23.73	Budget for 8 months under NHM & rest from Tele-Manas
97.8.3.1	HR			-		0.00		0.00	Budgeted under HR
97.8.3.2	Contingency/ Telephone/ AMC	Lumpsum	1773156	17.73		0.00	1	17.73	Details at Budget is placed at NMHP Write-up Annexure-1 "Budget Tele MANAS Cell (2024-26)"
97.8.3.3	Travel/ Meeting/ Research	Lumpsum	599940	6.00		0.00	1	6.00	
97.8.4	DMHP Unit			-		0.00		6.00	Budget for 8 months under NHM & rest from Tele-Manas
97.8.4.1	Internet Charges	Lumpsum	599940	6.00		0.00	1	6.00	Details at Budget is placed at NMHP Write-up Annexure-1 "Budget Tele MANAS Cell (2024-26)"
98	State specific Initiatives and Innovations					-		-	Not proposed
98.1	NGO based activities under NMHP			-		-		0.00	Not proposed

D. B. / 15/3/2024

NCD-2_NMHP_2024-26

Sl. No.	Name of the District	Budget Approved		Total
		2024-25	2025-26	
1	Angul	10.68	8.76	19.44
2	Balasore	15.34	11.90	27.24
3	Baragarh	13.67	11.60	25.27
4	Bhadrak	11.80	9.48	21.28
5	Bolangir	12.59	10.34	22.93
6	Boudh	6.69	5.88	12.57
7	Cuttack	15.84	12.08	27.92
8	Deogarh	6.62	5.87	12.49
9	Dhenkanal	10.96	8.90	19.86
10	Gajapati	9.83	8.64	18.47
11	Ganjam	20.08	16.02	36.10
12	Jagatsinghpur	11.49	9.24	20.73
13	Jajpur	12.84	9.70	22.54
14	Jharsuguda	9.25	8.20	17.45
15	Kalahandi	13.73	11.64	25.37
16	Kandhamal	10.68	9.30	19.98
17	Kendrapara	11.82	9.03	20.85
18	Keonjhar	15.68	12.30	27.98
19	Khurda	11.81	9.34	21.15
20	Koraput	12.11	9.98	22.09
21	Malkanagiri	9.79	8.60	18.39
22	Mayurbhanj	20.46	15.72	36.18
23	Nawarangpur	10.97	9.14	20.11
24	Nayagarh	11.10	9.22	20.32
25	Nuapada	7.40	6.30	13.70
26	Puri	14.34	11.76	26.10
27	Rayagada	10.92	9.22	20.14
28	Sambalpur	10.64	8.84	19.48
29	Subarnapur	7.36	6.30	13.66
30	Sundargarh	15.47	12.22	27.69
31	Capital Hospital, BBSR	7.63	6.35	13.98
32	RGH, Rourkella	7.63	6.35	13.98
33	SCB MCH, Cuttack	0.00	0.00	0.00
34	MKCG, MCH Berhampur	0.00	16.67	16.67
35	VIMSAR, MCH Burla	0.00	0.00	0.00
36	SVPPGIP, Cuttack	0.00	0.00	0.00
37	Bhubaneswar CHS	0.00	0.00	0.00
38	Cuttack CHS	0.00	0.00	0.00
39	Sambalpur CHS	0.00	0.00	0.00
40	Berhampur CHS	0.00	0.00	0.00
41	Rourkella CHS	0.00	0.00	0.00
42	MHI, Cuttack	0.00	46.40	46.40
43	State	9.65	4.46	14.11
Total		386.87	375.74	762.61



NHM PIP

2024-26

Programme Implementation Plan

NCD-3
NPHCE

NCD-3_NPHCE_Odisha

S.No.	Scheme/ Activity	Approval 2024-26							State's Remarks
		Unit of Measure	Unit Cost (Rs)	Unit Cost (Rs. Lakhs)	F.Y. 2024-25		F.Y. 2025-26		
					Quantity/ Target	Budget (Rs. Lakhs)	Quantity/ Target	Budget (Rs. Lakhs)	
	Total NPHCE					1,506.62		919.92	
99	Geriatric Care at DH					186.72		186.72	A) Ten Bedded Geriatric Ward: During FY 22-23 , 32 Ten bedded Geriatric ward are functioning in all 32 DHH 1. Number of Elderly person attended in OPD : 13.50 Lakh 2. No of Elderly admitted in ward 1.25 Lakh 3.No of Elderly person Provided Home base Care 0.12 Lakh 4. No of Elderly received rehabilitative Service 0.42 Lakh B) Integrated Physiotherapy Unit (IPU): During FY 22-23, Integrated Physiotherapy is functioning in all 32 DHH, 115 CHCs/SDHs as per key Deliverable mandate of GoI. • Total in Position Physiotherapists at DHH level: 85 (2-3 Physiotherapists per DHH, 4 at PGIMER and Capital Hospital & 2 at RGH Rourkela) • Total in Position Physiotherapists at SDH/CHCs level: 17 (1 Physiotherapist per SDH/CHCs) & Recruitment already in process for 98 Physiotherapists. Under IPU, facility based Elderly Care, Musculoskeletal pain Management, Neuro & ortho Rehabilitation, Rehabilitation of Leprosy Cases (Pre & Post operative), Sports Injury Management and exercise and physical activity planning for diabetic, obesity and hypertensive patients, ergonomic consultations. More than 6 Lakhs physiotherapy sessions provided in existing IPUs.
99.1	Machinery & Equipment-Recurring GIA for DH @ 3 lakh/ CHC @ 0.50 lakh/ PHC @ 0.20 lakh					136.00		136.00	Ongoing Activity 1. For DHH: 1.1 Proposal for DHH with functional Geriatric Wards Budget: Rs.300000/- X 32 = Rs.96.00 lakhs (GoI norm - Rs.3.00 lakhs per annum)
99.1.1	Recurring Cost for Functional Geriatric Wards at DHH	Per DHH	300000	3.00	32	96.00	32	96.00	Ongoing Activity Recurring Equipments for Geriatric Wards at DHH are: a) Intermittent Cervical traction b) Walking Gait training equipment c) Walking Sticks d) Walking Sticks e) Shoulder wheels f) Pulley g) Walker (Ordinary) h) Cervical Traction (Manual) This will also include the recurring EIF as per guidelines.

D. B. S.
15/3/2024

S.No.	Scheme/ Activity	Unit of Measure	Unit Cost (Rs)	Unit Cost (Rs. Lakhs)	F.Y. 2024-25		F.Y. 2025-26		State's Remarks
					Quantity/ Target	Budget (Rs. Lakhs)	Quantity/ Target	Budget (Rs. Lakhs)	
99.1.2	Recurring Cost for for DHH with Physiotherapy Wing	Lumpsum	4000000	40.00	1	40.00	1	40.00	Ongoing Activity- may be consider for approval Operational Cost for Integrated Physiotherapy Unit (IPU) of DHHS Recurring cost proposed: i. @ Rs1.50 Lakh per DHH consists of >= 10 Blocks -16 DHHs ii @ Rs.1.00 lakhs for DHHs <= 10 Blocks- 16 DHHs (Capital Hospital & RGH included) Financial implication: Rs 40.00Lakh 16 DHH @1.5 Lakh X 16 DHHs= Rs. 24.00 Lakh 16 DHH @ Rs 1.00Lakh X 16 DHHs= Rs..16.00 Lakh
99.1.3	Drugs and supplies for NPHCE							0.00	State Supply. No new proposal under NHM. Gol norms- Rs.10.00 lakhs per District
99.2	Non- Recurring Cost					0.00		0.00	
99.2.1	Non-recurring GIA: Machinery & Equipment for DH	Lumpsum		0.00		0.00		0.00	
99.2.2	Non-recurring GIA: Furniture of Geriatrics Unit with 10 beds and OPD facilities at DH	Per DHH		0.00		0.00		0.00	No New Proposal in the current year, already saturated
99.3	Training & Capacity building					41.92		41.92	
99.3.1	Training of doctors and staff at DH level	Per DHH	3232000	32.32	1	32.32	1	32.32	Background: Status : 1. State level ToT for MOs & SNs completed at AIIMS , Bhubaneswar in 21-22. 2. 3 days Medical Officers Training at DHH level : All 64 batches of training of Doctors & staff nurse at District level completed in FY 2022-23 Proposal: a) Target for FY 2024-25: Two batches each purposed per district consists of >= 10 Blocks -16 DHH=4 batches (Rs 1.16 Lakh per district for 16 District Rs.18.56 Lakh b) One batch MO & 2 batches paramedic purposed for DHHs <= 10 Blocks- 16 DHH (Capital Hospital & RGH included)= 16 batches e batch MO & 32 batches paramedic total cost comes around Rs. 13.76 Lakh Duration- 1 day, Venue -DHH, MO Training Unit cost Rs 0.30 Lakh - and Paramedic Unit Cost Rs.0.28 Lakh No of Batches : Financial implication: Rs.32.32 Lakh 16 DHH @Rs.1.16 Lakh X 16 DHHs= Rs.18.56 Lakh (4 batches) 16 DHH @Rs.0.85Lakh X 16 DHHs= Rs.13.76 Lakh (3 batches)
99.3.2	Orientation cum Refresher Training of Programme Officers of Districts	30/ batch	90000	0.90	4	3.60	4	3.60	Ongoing activity: Proposal: One day orientation cum refresher training of DPHO, ADPHO (DC)/MO Geriatric ward, Epidemiologist & AM , NCD at State Level State Load: 120 person of 30 Districts Load for 2024-25: 4 batches (@30/batch) Load for 2025-26: 4 batches (@30/batch)

D. B. G.
15/3/2024

S.No.	Scheme/ Activity	Unit of Measure	Unit Cost (Rs)	Unit Cost (Rs. Lakhs)	F.Y. 2024-25		F.Y. 2025-26		State's Remarks
					Quantity/ Target	Budget (Rs. Lakhs)	Quantity/ Target	Budget (Rs. Lakhs)	
99.3.3	Any other (please specify)- State level training of physiotherapist on Elderly Care	30/ batch	200000	2.00	3	6.00	3	6.00	<p>Ongoing Activity Background: Training of physiotherapists of 4 batches each year was done in the FY 2022-24. Total 102 participants participated and training was conducted at PGIMER and Capital Hospital, Bhubaneswar. State Level For 2024-25 & 2025-26</p> <p>Proposal: Refresher Training of existing physiotherapists Integrated Physiotherapy Unit (IPU): During FY 22-23, Integrated Physiotherapy is functioning in all 32 DHH, 115 CHCs/SDHs as per key Deliverable mandate of Gol.</p> <ul style="list-style-type: none"> • Total in Position Physiotherapists at DHH level: 85 (2-3 Physiotherapists per DHH, 4 at PGIMER and Capital Hospital & 2 at RGH Rourkela) • Total in Position Physiotherapists at SDH/CHCs level: 17 (1 Physiotherapist per SDH/CHCs) & Recruitment already in process for 98 Physiotherapists. (Total Physiotherapist 85+17+98=200) <p>Integrated physiotherapy units (IPU) have been established at 147 public health facilities (32 DHHs & 115 SDHs/CHC). In these public health facilities 200 Physiotherapist have been engaged.</p> <p>State Load: 200 person Load for 2024-25: 3 batches (30/ Batch) Load for 2025-26: 3 batches (30/ Batch) Duration of Training-2 days</p>
99.4	Printing activities under NPHCE	Lumpsum	880000	8.80	1	8.80	1	8.80	<p>CGA - Comprehensive Geriatric Assessment Format printing and Fitness book printing in Odia (regional Language) for DHHs</p> <p>1. DHHs Recurring cost proposed @ Rs.0.30 Lakh per DHH consists of >= 10 Blocks -16 DHH=Rs 4.80 lakh</p> <p>2. DHHs recurring cost proposed @Rs.0.25 lakhs for DHHs <= 10 Blocks-16 DHH (Capital Hospital & RGH included)= Rs 4.00 Lakh</p> <p>Financial implication: Rs 8.80Lakh (To be met from Budget of Rs. 1.20 lakh per CHC for Training IEC and Printing activities as per guidelines)</p>
100	Geriatric Care at CHC/SDH					57.50		83.40	<p>Out of 33 SDHs, 17 SDHs already having physiotherapy facilities approved under NHM. The IPU at SDHs cater to geriatric population of its catchment area along with other patients like NCD, Leprosy etc.</p> <p>Average case load in above 16 SDH is 21 per day.</p> <p>New Proposal 2024-26: 299 (Establishment of Physiotherapy units at all CHCs for saturating based high case load of patients)</p>
100.1	Recurring GIA: Machinery & Equipment for DH @ 3 lakh/ CHC @ 0.50 lakh/ PHC @ 0.20 lakh								

D. B. Singh
15/3/2024

S.No.	Scheme/ Activity	Unit of Measure	Unit Cost (Rs)	Unit Cost (Rs. Lakhs)	F.Y. 2024-25		F.Y. 2025-26		State's Remarks
					Quantity/ Target	Budget (Rs. Lakhs)	Quantity/ Target	Budget (Rs. Lakhs)	
100.1.1	Recurring Cost for for SDH& CHC with physiotherapy wing								Proposal for 2024-25: Recurring Cost for Existing 115 IPUs operational as ongoing activities. 1. For 115 existing SDHs/CHCs IPU : @Rs.0.50 lakh per unit X 115 = Rs. 57.50 Lakhs (Gol Norm: Rs.0.50 lakhs) Proposal for 2025-26: Recurring Cost for Existing 115 IPUs & New 163 IPUs ongoing activities. 1. For 115 existing SDHs/CHCs IPU & 163 New IPUs: @Rs.0.30/- per unit X278 = Rs. 83.40 Lakhs (Gol Norm: Rs.0.50 lakhs)
100.1.1.1	Recurring Cost for SDH& CHC with physiotherapy wing 2024-25	Per SDH/CHC	50000	0.50	115	57.50		0.00	
100.1.1.2	Recurring Cost for for SDH& CHC with physiotherapy wing 2025-26	Per SDH/CHC	30000	0.30		0.00	278	83.40	
100.2	Non-recurring GIA: Machinery & Equipment for SDH & CHC	Lumpsum	300000	3.00	0	0.00		0.00	Shifted to State Specific initiatives
100.3	Training of doctors and staff at SDH/CHC level under NPHCE			0.00		0.00		0.00	Mentoring for skill upgradation of physiotherapist at CHC/ SDHs will be done by physiotherapist at DHH level, hence no additional training proposed.
101	Geriatric Care at PHC					713.40		181.80	
101.1	Aids and Appliances for Sub-Centre/HWC Sub Centre	per SC-HWC	10000	0.10	6020	602.00	668	66.80	Proposal: Essential supportive equipment/instruments for needy patients (for SC HWC level - For FY 2024-25: 6020 SC HWC & for FY 2025-26: 668 new SC HWC) As per NPHCE OG, the home bound/ bed ridden cases may require calipers (knee brace), walker, walking-stick, tripod stick, clutches (elbow & axillary), foldable wheel chair, weight cuff (various weights), bed pan, portable commode, air-bed and other supportive devices for making them ambulatory. A set of such equipments / instruments shall be kept at SC-HWC level. The devices are to be provided to home bound / bed ridden needy persons. Mode of Utilisation of EIF 1. A set of such equipments / instruments shall require and kept at SC-HWC level. 2. The devices are to be provided to needy persons as per advice of team (team consist of MO/ MO AYUSH Physiotherapist / CHO /HW-M) after due home visit to concerned person by respective service provider. 3. Proper stock, store and distribution register has to be maintained for record. Existing procedure and responsible person for the SC HWC will maintain the register and MO will verify the register accordingly. The recipient signature and detail clearly may be maintained. Proposal: @Rs.10,000/- per SC HWC(Gol norms-Rs10,000/- SC-HWC(recurring)


 15/3/2024

S.No.	Scheme/ Activity	Unit of Measure	Unit Cost (Rs)	Unit Cost (Rs. Lakhs)	F.Y. 2024-25		F.Y. 2025-26		State's Remarks
					Quantity/ Target	Budget (Rs. Lakhs)	Quantity/ Target	Budget (Rs. Lakhs)	
101.2	Non-recurring GIA: Machinery & Equipment for PHC	Per HWC	20000	0.20	557	111.40	575	115.00	<p>Background: Ongoing Activity:</p> <p>Kit for Physiotherapists (For delivery of extended Physiotherapy services)</p> <p>In the FY 2022-24 Fund has been approved for empanelled physiotherapists to take-up fixed day services for extended physiotherapy services for home bound & bedridden cases 280 nos of PHC-HWC</p> <p>Empanelled physiotherapists have been engaged and tagged for conducting both facility based & home based extended physiotrapy services. These physiotherapists are assigned for two days in a week for home- bound cases (Attending minimum 4 home bound/ bed ridden cases per visit) .</p> <p>Proposal: Out of total 1412 HWC(PHC/UPHC) in the State, kit procurement has been completed for 280 nos of HWC (PHC/UPHC) and for the balance 1132 HWC (PHC/UPHC) fund is proposed in 2024-26.</p> <p>FY 24-25- 557 ,FY 25-26-575</p> <p>Proposed Kit contains:(Non recurring)</p> <p>1. Tens:1 Nos/2. Tens + MST:1 Nos,3. Portable Ultrasound:1 Nos,4. Therabands Set:1 Nos,5. Hand Gripper:1 Nos,6. Portable Pulleys:1 Nos,7. Finger Extensor Band:1 Nos,8. Ultrasound Gel Bottle:1 Nos,9. Cotton Roll:1 Nos,10. Carry Bag:1 Nos</p> <p>For equipment budget proposed Rs 0.20 Lakh per HWC(Gol norms Rs 0.30 Lakh per PHC)</p>
101.3	Training of doctors and staff at PHC level under NPHCE			0.00		0.00		0.00	Not Proposed
102	Community Based Intervention					60.00		60.00	
102.1	Miscellaneous including Travel/ POL/ Stationary/ Communications/ Drugs etc.					-			
102.1.1	Mobility support cost for Home Visit to bed reddened and other home bound cases need Physiotherapy Services	Per day per worker	150	0.00		-		0.00	<p>In the FY 2022-24 Fund has been approved for empanelled physiotherapists to take-up fixed day services at PHC HWCs & extended home based services for home bound & bedridden cases have been approved under NHM PIP 2021-22.</p> <p>in the FY 22-23 home based elderly care provided to 12283 Nos of Elderly person</p> <p>Empanelled physiotherapists have been engaged and tagged to 2-3 PHC HWCs for conducting fixed day physiotrapy services. These physiotherapists are also assigned two days (Deliverable: Attending minimum 4 home bound/ bed ridden cases at their home per visit.) in a week for attend home bound cases. One Day Static Clinic at PHC-HWCs in a week for 2 Hours. Physiotherapy equipment/ instrument for fix day facility based physiotherapy services have already been approved & Equipment for 280 PHC HWC was approved in PIP 22-23.</p> <p>Fund proposed in CPHC -HSS-8.4.2 extended Physiotherapy Service</p>

D. B. S.
15/3/2024

S.No.	Scheme/ Activity	Unit of Measure	Unit Cost (Rs)	Unit Cost (Rs. Lakhs)	F.Y. 2024-25		F.Y. 2025-26		State's Remarks
					Quantity/ Target	Budget (Rs. Lakhs)	Quantity/ Target	Budget (Rs. Lakhs)	
102.1.2	Home based care for bed-ridden elderly under NPHCE			-		-			<p>In the FY 2022-24 Fund has been approved for empanelled physiotherapists to take-up fixed day services at PHC HWCs & extended home based services for home bound & bedridden cases have been approved under NHM PIP 2021-22.</p> <p>in the FY 22-23 home based elderly care provided to 12283 Nos of Elderly person</p> <p>Empanelled physiotherapists have been engaged and tagged to 2-3 PHC HWCs for conducting fixed day physiotherapy services. These physiotherapists are also assigned two days (Deliverable: Attending minimum 4 home bound/ bed ridden cases at their home per visit.) in a week for attend home bound cases. One Day Static Clinic at PHC-HWCs in a week for 2 Hours. Physiotherapy equipment/ instrument for fix day facility based physiotherapy services have already been approved & Equipment for 280 PHC HWC was approved in PIP 22-23.</p> <p>Fund proposed in CPHC -HSS-8.4.2 extended Physiotherapy Service</p>
102.2	IEC/BCC activities under NPHCE					60.00		60.00	Maximum Budget for IEC, Printing is Rs. 2.00 lakhs per district X 30 districts = Rs. 60.00 lakhs
102.2.1	IPC,Group activities and mass media for NPHCE								
102.2.1.1	Production of TV & AV Spot on geriatric care	Lumpsum	500000	5.00		0.00		0.00	Already completed in 2021-22
102.2.1.2	Telecast in DD & Local Channels			0.00		0.00		0.00	Activity dropped
102.2.1.3	Broadcast in FM Radio	Per day	19350	0.19	5	0.97	5	0.97	Timing: 10 minutes per day for 5 days per year
102.2.1.4	Sensitization programme at Old Age Home	Per District	5000	0.05	30	1.50	30	1.50	
102.2.2	Celebration of days-ie International Day for older persons								
102.2.2.1	Observance of International Day for Elderly at State Level			0.00		0.00		0.00	Activity dropped
102.2.2.2	Observance of International Day for Elderly at District Level								<p>Proposal-1 Observance of International Day for Elderly at District Level: @Rs.15000/- per district X 30 district= Rs.4.50 lakhs</p> <p>Proposal-2 IDOP will be observed for a period of 7 days in the month of Oct. Detail of Financial implication: 1. pre camp propaganda for 3 days prior to IDOP- Rs 3000 per block for 314 block.=Rs.9.42 Lakh 2. Organizing screening camp for 1394 PHC HWC (PHC & UPHC), @ Rs3000 per camp/HWC = Rs.41.82 Lakh Proposed 96%</p>

D. B. G.
15/8/2024

S.No.	Scheme/ Activity	Unit of Measure	Unit Cost (Rs)	Unit Cost (Rs. Lakhs)	F.Y. 2024-25		F.Y. 2025-26		State's Remarks
					Quantity/ Target	Budget (Rs. Lakhs)	Quantity/ Target	Budget (Rs. Lakhs)	
102.2.2.2.1	Observance at District Level	Per District	15000	0.15	30	4.32	30	4.32	
102.2.2.2.2	Observance at Block Level	Per Block	3000	0.03	314	9.05	314	9.05	
102.2.2.2.3	Observance at Block Level	Per PHC	3000	0.03	1394	40.16	1394	40.16	
102.2.3	HWC level IEC/BCC Activities			0.00		0.00		0.00	Funds under HWC IEC/BCC head
102.2.4	Advertisement in leading Local Dailies	Per Unit	100000	1.00	4	4.00	4	4.00	One time advertisement of Colour Quarter page in 2 newspaper for 2 days
103	State specific Initiatives and Innovations					489.00		408.00	
103.1	Non-recurring GIA: Machinery & Equipment for SDH & CHC	Lumpsum	300000	3.00	163	489.00	136	408.00	<p>Proposal: FY 2024-25 Non - Recurring Cost for Integrated Physiotherapy Units- Rs. 3.00 Lakhs for Equipments as per need based. List of the Equipment and estimated cost mentioned below: 1. Lumbar & Cervical traction with Bed: Rs. 50,000 2. Interferential Current therapy Unit (Combo) with trolley-Rs. 30,000 3. Trans-Coetaneous Electrical Nerve Stimulation Unit-Rs. Rs.15,000 4. Muscle Stimulator Unit (FC/GC)- Rs. 15,000 5. Therapeutic Ultrasound Unit (Dual Frequency) with trolley: Rs.40,000 6. Infra Red Therapy Unit with Stand: Rs. 15,000 7. Hydro Cooler with fomentation Unit: Rs. 15,000 8. Paraffin Wax Bath Unit: Rs, 15,000 9. Shoulder Wheel, Over head Pulley, Shoulder Ladder (Set): Rs.10,000 10. Treatment wooden beds with matters (2 units): Rs. 15,000/- 11. Parallel Bar, Stair Climber, Quadriceps Table: Rs. 20,000/- 12. Short wave Diathermy : Rs. 50,000/- 13. Diagnostic Set Like X-Ray Viewer,/Stethoscope/BP Apparatus, Inch tape/ Goniometer/Knee Hammer etc. : Rs. 10,000/- Total estimate cost of Equipment per unit is @ Rs. 3.0 Lakhs FY 2024-25: Expanded to 163 SDHs/CHCs : @Rs.3.00 Lakhs /- per unit X 163 units FY 2025-26: Expanded to 136 SDHs/CHCs : @Rs.3.00 Lakhs /- per unit X 136 units</p>
103.2	Research in the field of Geriatric health			-		-		0.00	No New Proposal in the current year
103.3	Planning and M&E								
103.3.1	Workshops, Conferences & review meetings under NPHCE			-		-		0.00	Integrated NCD Programme Review Planned . Hence not budgeted under this head.
GRAND TOTAL						1,506.62		919.92	

D. B. G.
15/3/2024

NCD-3_NPHCE_2024-26

Sl. No.	Name of the District	Budget Approved		Total
		2024-25	2025-26	
1	Angul	25.85	12.95	38.79
2	Balasore	41.84	21.34	63.18
3	Baragarh	31.62	17.12	48.74
4	Bhadrak	29.08	14.68	43.76
5	Bolangir	34.65	17.85	52.50
6	Boudh	13.33	8.03	21.35
7	Cuttack	46.70	22.20	68.89
8	Deogarh	10.01	7.21	17.22
9	Dhenkanal	26.22	13.32	39.54
10	Gajapati	21.23	10.23	31.46
11	Ganjam	68.28	30.18	98.45
12	Jagatsinghpur	27.96	13.46	41.42
13	Jajpur	38.34	18.64	56.98
14	Jharsuguda	14.64	9.44	24.09
15	Kalahandi	35.26	17.36	52.63
16	Kandhamal	28.39	15.29	43.68
17	Kendrapara	32.21	14.71	46.91
18	Keonjhar	48.73	21.53	70.25
19	Khurda	34.05	18.75	52.80
20	Koraput	41.77	18.77	60.53
21	Malkanagiri	24.30	11.80	36.10
22	Mayurbhanj	71.58	29.18	100.75
23	Nawarangpur	37.76	16.16	53.92
24	Nayagarh	27.12	14.12	41.24
25	Nuapada	16.73	9.43	26.16
26	Puri	36.38	18.08	54.46
27	Rayagada	33.06	15.76	48.82
28	Sambalpur	25.99	13.89	39.88
29	Subarnapur	17.24	9.94	27.19
30	Sundargarh	50.81	21.91	72.72
31	Capital Hospital, BBSR	5.10	5.10	10.20
32	RGH, Rourkella	5.10	5.10	10.20
33	SCB MCH, Cuttack	0.00	0.00	0.00
34	MKCG, MCH Berhampur	0.00	0.00	0.00
35	VIMSAR, MCH Burla	0.00	0.00	0.00
36	SVPPGIP, Cuttack	0.00	0.00	0.00
37	Bhubaneswar CHS	0.63	1.83	2.47
38	Cuttack CHS	0.35	0.95	1.29
39	Sambalpur CHS	0.23	0.23	0.46
40	Berhampur CHS	0.23	0.23	0.46
41	Rourkella CHS	0.29	0.59	0.88
42	State	503.57	422.57	926.14
Total		1506.62	919.92	2426.53



NHM PIP

2024-26

Programme Implementation Plan

NCD-4
NTCP

NCD-4_NTCP_Odisha

S.No.	Scheme/ Activity	Approval 2024-26							
		Unit of Measure	Unit Cost (Rs)	Unit Cost (Rs. Lakhs)	F.Y. 2024-25		F.Y. 2025-26		State's Remarks
					Quantity/ Target	Budget (Rs. Lakhs)	Quantity/ Target	Budget (Rs. Lakhs)	
	Total NTCP					423.20		483.99	
104	Implementation of COTPA - 2003					279.78		339.94	
104.1	Coverage of Public School and Pvt School								Ongoing activity: Proposal -1: New Tobacco Free Educational Institutions (ToFEI) Background: Since 2019 ToFEI is being implemented in the Govt High Schools of the State . Proposal for FY 2024-25: 1400 School FY 25-26 - 1600 Schools Budget: Rs.10450/- per unit/per High School Total Financial implication for FY 2024-25: Rs. 10450/- per School x 1400 Schools= Rs 146.30 Lakhs Total Financial implication for FY 2025-26: Rs. 10450/- per School x 1600 Schools= Rs 167.20 Lakhs Proposal -2 (New Activity): Tobacco Free Educational Institutions (for Follow up and Maintenance of already certified ToFEI) Total No of School - 4968 School FY- 24-25- 1988 FY- 25-26-2980 Budget: Rs.2500/- per High School Total Financial implication for FY 2024-25: Rs. 2500/- per School x 1988 Schools= -Rs 49.70 Lakh s Total Budget Proposed for FY 2024-25: Rs. 146.30 Lakhs + Rs. 49.70 Lakhs= Rs. 196.00 Lakhs Total Financial implication for FY 2025-26: Rs. 2500/- per School x 2980 Schools= -Rs 74.50 Lakh s Total Budget Proposed for FY 2025-26: Rs. 167.20 Lakhs + Rs. 74.50 Lakhs= Rs. 241.70 Lakhs Detail proposal at NCD-4 NTCP Write-up Justification Annexure
104.1.1	New Tobacco Free Educational Institutions (ToFEI)	Per Unit	10450	0.10	1400	146.30	1600	167.20	
104.1.2	Tobacco Free Educational Institution s(for Follow up and Maintenance of already certified ToFEI)	Per Unit	2500	0.03	1988	49.70	2980	74.50	

D. B. / 15/3/2024

S.No.	Scheme/ Activity	Approval 2024-26							State's Remarks
		Unit of Measure	Unit Cost (Rs)	Unit Cost (Rs. Lakhs)	F.Y. 2024-25		F.Y. 2025-26		
					Quantity/ Target	Budget (Rs. Lakhs)	Quantity/ Target	Budget (Rs. Lakhs)	
104.2	Sensitization campaign for college students and other educational institutions								<p>Ongoing activity</p> <p>Proposal-1:</p> <p>Tobacco free Tobacco Free Educational Institution (College-ToFEI)</p> <p>Background: Since 2019 ToFEI is being implemented in the Govt Colleges of the State .</p> <p>Proposal :</p> <p>2024-25:400 Colleges</p> <p>2025-26 : 477 Colleges</p> <p>Estimated Budget : Rs.15,000/-per unit</p> <p>Total Financial implication for FY 2024-25: Rs. 15000/- per unit x 400 colleges= Rs 60.00 Lakhs.</p> <p>Total Financial implication for FY 2025-26: Rs. 15000/- per unit x 477colleges= Rs 71.55 Lakhs.</p> <p>Proposal-2(New Activities):</p> <p>Tobacco Free Educational Institutions(for Follow up and Maintenance of ToFEI)</p> <p>Certification completed College -374</p> <p>FY 24-25-187 no of College</p> <p>FY 25-26--187 No of College</p> <p>Unit Cost Rs 2500/- per College</p> <p>Total Financial implication for FY 2024-25: Rs. 2500/- per colleges x 187 colleges= Rs 4.68 Lakhs</p> <p>Total Budget Proposed for FY 2024-25: Rs. 60.00 lakhs + Rs. 4.68 Lakhs= Rs. 64.68 lakhs</p> <p>Total Financial implication for FY 2024-25: Rs. 2500/- per colleges x 187 colleges= Rs 4.68 Lakhs</p> <p>Total Budget Proposed for FY 2024-25: Rs. 71.55 lakhs + Rs. 4.68 Lakhs= Rs. 76.23 lakhs</p> <p>Detail proposal at NCD-4 NTCP Write-up Justification Annexure</p>
104.2.1	Tobacco free Tobacco Free Educational Institution (College-ToFEI)	Per Unit	15000	0.15	400	60.00	477	71.55	
104.2.2	Tobacco Free Educational Institutions(for Follow up and Maintenance of ToFEI)	Per Unit	2500	0.03	187	4.68	187	4.68	

D. B. / 15/3/2024

S.No.	Scheme/ Activity	Approval 2024-26							State's Remarks
		Unit of Measure	Unit Cost (Rs)	Unit Cost (Rs. Lakhs)	F.Y. 2024-25		F.Y. 2025-26		
					Quantity/ Target	Budget (Rs. Lakhs)	Quantity/ Target	Budget (Rs. Lakhs)	
104.3	Training of PRI's representatives/ Police personnel/ Teachers/ Transport personnel/ NGO personnel/ other stakeholders	Per batch/ 30 per batch	28000	0.28	45	12.60	48	13.44	Proposal-1: Training of PRI members (Sarpanch) on NTCP and COTPA for Tobacco Free Villages:(On going activities) Background: For initiation of tobacco free village, the sensitization of PRI members is essential. Training of 4000 Sarapancha has already been planed in the FY 2022-24 out of 6802. The rest 2802 Srapanch will be trained in the FY: 2024-26. Present Status: 4000 Sarpanch will be trained by March 2024. Total batches to be trained in 2024-26: 2802 participants / 30 per batch= 93 Batches Proposal for 24-25: 45 Batches and 25-26: 48 Batches Budget requirement for 2024-25: @Rs.28000/- per batch X 45 Batches = Rs.12.60 Lakhs Budget requirement for 2025-26: @Rs..28000/- per batch X 48 Batches = Rs.13.44 Lakhs , Justification : Sensitisation of PRI very essential for COTPA and Tobacco free Village , Hence for better implementation all Sarapanch will be trained in next two years. Proposal-II: Imperlmentation of Tobacco Free Villages: Awareness, certification , Signage's to be met out from GKS Funds
104.4	Printing of Chillan Books under NTCP	Per Book	50	0.00		-	3140	1.57	Already available not proposed in 2024-25 Proposal for 2025-26 Ongoing Activity For Enforcement the Challan is essential Per Block 10 nos of book may be provided. 314 Block X 10 Per Block =3140 @ Rs 50 Per Book
104.5	Any Other (Case Record & Information Sheet for patients)	Per Card	10	0.00	65000	6.50	70000	7.00	Ongoing Activity Targeted Counseling as per Key Deliverable - 0.65 Lakh Case Record & Information Sheet for patients at TCC : Following documents required for maintaining case record of individual patient at facility level 1. Patient In-take with follow-up form (6 to7 pages) 2. Fagerstrom Scale for detection of level of nicotine dependence (1 pager) 3. Patient Referral Card (1 pager) 4. Awareness leaflet (1 pager) Total: 10 pages Total expected patients - 2000 per DHH per annum x 32 DHHs + Buffer
105	Implementation of ToEFI Guideline								
106	Tobacco Cessation					143.43		144.05	

15/8/2024

S.No.	Scheme/ Activity	Approval 2024-26							State's Remarks
		Unit of Measure	Unit Cost (Rs)	Unit Cost (Rs. Lakhs)	F.Y. 2024-25		F.Y. 2025-26		
					Quantity/ Target	Budget (Rs. Lakhs)	Quantity/ Target	Budget (Rs. Lakhs)	
106.1	Tobacco Cessation Centre (TCC): Weekly FGD with the tobacco users								
106.2	Procurement of bio-medical and other equipment: NTCP								
106.2.1	Non-recurring: Equipment for DTCC			0.00		0.00		-	District Tobacco Control Cell is integrated with district NCD cell. Hence, no additional budget proposed.
106.2.2	Non-recurring: Equipment for TCC	Per Unit	50000	0.50		0.00		-	
106.2.3	Procurement of medicine & consumables for TCC under NTCP	Lumpsum	6400000	64.00	1	64.00	1	64.00	Ongoing activity: Back Ground: Provision for Pharmacology treatment for Tobacco dependence at district Tobacco cessation Centre is a essential component of NTCP. Present Status : in the year 2022-23 , 1637 Pharmacotherapy sessions has been provided for Quitting the Tobacco use Proposal for 2024-25: 1. Procurement of medicine & Consumables at DHH Level: @Rs.2.00 lakhs X 32 DHHs= Rs.64.00 Lakhs(GoI norms @ 2 lakh per district for 32 DHH =Rs 64 Lakh The Fund may be distributed in following manner as per CHC & Population i. Recurring cost proposed @ Rs2.50 Lakh per DHH for districts consists of >= 10 CHCs= 16 DHHs li. Recurring cost proposed @ Rs.1.50 lakhs per DHH for districts consists of < 10 CHCs= 16 DHHs (Capital Hospital & RGH included) Financial implication for 2024-25: Rs 64.00 Lakh 16 DHH @2.5 Lakh X 16 DHHs= Rs. 40.00 Lakh 16 DHH @ Rs 1.50 Lakh X 16 DHHs= Rs..24.00 Lakh
106.3	Trainings under NTCP at District level								
106.3.1	Orientation of Stakeholder organizations	Lumpsum	50000	0.50	0.00	-		-	
106.3.2	Training of Health Professionals	Per Batch		0.00		-		-	Not Proposed
106.3.3	Orientation of Law Enforcers	50/ Batch	37500	0.38	30	11.25	30	11.25	Ongoing Activity Duration: 1 day (Non residential at district level) Batch Size: 50 Refresher Training of different enforcement officials. Target for 2024-25: 30 batches (1 batch per District) Target for 2023-24: 30 batches (1 batch per District)

D. B. / 15/3/2024

S.No.	Scheme/ Activity	Approval 2024-26							State's Remarks
		Unit of Measure	Unit Cost (Rs)	Unit Cost (Rs. Lakhs)	F.Y. 2024-25		F.Y. 2025-26		
					Quantity/ Target	Budget (Rs. Lakhs)	Quantity/ Target	Budget (Rs. Lakhs)	
106.3.4	Other Trainings/Orientations - sessions incorporated in other's training	50/ Batch	41250	0.41	36	14.85	42	17.33	Ongoing Activity Proposal for 2024-25: Total Schools targeted in 2024-25: 1400 Targeted college in 2024-25: 400 Participant in the training: 1 School Health Ambassadors of 1400 schools & one teaching representative from college 400 Total Participants: 1800 Duration of training: One day Batch Size: 50, No. of batch: 36 Unit Cost -Rs0.41 Lakh per Batch Proposal for 2025-26: Total Schools targeted in 2025-26: 1600 Targeted college in 2025-26: 477 Participant in the training: 1 School Health Ambassadors of 1600 schools & one teaching representative from college 477 Total Participants: 2077 Duration of training: One day Batch Size: 50, No. of batch: 42 Unit Cost -Rs0.41 Lakh per Batch
106.4	Trainings under NTCP at State level								Ongoing Activity
106.4.1	State Level Advocacy Workshop	Lumpsum	50000	0.50	1	0.50	1	0.50	One dat State level inter sectoral workshop
106.4.2	Training of Trainers, Refresher Trainings	Per batch	64000	0.64		-		-	Not proposed for 2024-25
106.4.3	Training on tobacco cessation for Health care providers	32/ Batch	70000	0.70	1	0.70	1	0.70	Ongoing Activity State Level Training of Medical Officers for operationalisation of Tobacco Cessation Centers Duration of training -1 day Batch Size-30 (1 MOs & In charge Counselors from Tobacco Cessation Centre) Target for 24-25: 1 Batch Target 25-26:1 Batch
106.4.4	Law enforcers training / sensitization Programme			0.00		-		-	No Separate proposal submitted , the activity has to be taken up as part of State level Advocacy workshop
106.4.5	Any other training to facilitate implementation of provisions of COTPA 2003, FSSA 2006, and WHO FCTC implementation	30/ batch	70000	0.70	3	2.10	3	2.10	State load : 120 person (DPHO, ADPHO(Lep),Epidemiologist, AM NCD of 30 DHH) Target for 2024-25: 3 batches (40/ batch) Target for 2025-26: 3 batches Venue: State level Duration: 1 day (Non residential at State level)
106.4.6	Baseline/End line surveys/ Research studies (DTCC)			-		-		-	Research studies & Capacity Building of NTCP at district level is already being conducted by AIIMS Bhubaneswar in collaboration with PGIMR Chandigarh & the UNION. Hence, no budget is proposed

D. B. S.
15/3/2024

S.No.	Scheme/ Activity	Approval 2024-26							State's Remarks
		Unit of Measure	Unit Cost (Rs)	Unit Cost (Rs. Lakhs)	F.Y. 2024-25		F.Y. 2025-26		
					Quantity/ Target	Budget (Rs. Lakhs)	Quantity/ Target	Budget (Rs. Lakhs)	
106.4.7	Baseline/End line surveys/ Research studies (STCC)			-		-		-	Research studies & Capacity Building of NTCP at State level is already being conducted by SCB Dental College, Cuttack in collaboration with the UNION. Hence, no budget is proposed
106.5	IEC/BCC for NTCP								Ongoing Activity
106.5.1	Mass Media								
106.5.1.1	Advertisement through DD & local channels	Per minute	171000	1.71	12	20.52	12	20.52	Cost proposed as per revised I&PR, GoO norm Timing: 1 minute per day for 12days per year as per I&PR rates
106.5.1.2	Advertisement through AIR channels	Per minute	60000	0.60	6	3.60	6	3.60	Cost proposed as per revised I&PR, GoO norm Timing: 1 minute per day for 6 days in a year as per I&PR rates
106.5.1.3	Advertisement through FM Channels	Per minute	20000	0.20	20	4.00	20	4.00	Cost proposed as per revised I&PR, GoO norm Timing: 10 minutes per day for 20 days per year
106.5.1.4	Publicity through Print Media	Per day	110000	1.10	10	11.00	10	11.00	Cost proposed as per revised I&PR, GoO norm One time advertisement of Colour Quarter page in 2 newspaper for 5 days
106.5.1.5	Panel discussion at Doordarshan	Per Unit	185000	1.85	1	1.85	0	-	on going activities: awareness on ill effect of Tobacco may be organised by SIHFW in consultation with State Tobacco Control Cell
106.5.1.6	Screening cum awareness camp at slum area	Per camp	10000			-		-	
106.5.2	Observation of World Tobacco day								
106.5.2.1	State level Media awareness & observation	Lump sump	100000	1.00	1	1.00	1	1.00	Funds kept at State Level
106.5.2.2	District Level	Per Dist	20000	0.20	32	6.40	32	6.40	Observation of World No Tobacco Day on 31st May at DHH level @ Rs.20000/- X 32 DHH = 6.40 Lakhs
106.5.2.3	Block Level	Per Block				-		-	
106.5.3	IPC								
106.5.3.1	Flip Book for counseling at Integrated Counseling Centre	Per Flip Book	400	0.00	414	1.66	414	1.66	414 @ 1/SDH/CHC/UHC
106.5.3.2	Brochure for tobacco users	Per brochure	5	0.00		-		-	Not proposed this year
106.5.3.3	Development of IEC Material video spot (Translation & Development of Audio visual documents on Tobacco control for School Health Programme and awareness programme at slums)	Lump sump	500000	5.00		-		-	Already completed in 2021-22, Funds Not proposed this year
106.6	Planning and M&E								Budget Approved in Principle and Shifted to HSS-11_Planning and Programme Management _SI.No.194
106.6.1.	Monthly meeting with the hospital staff, Weekly FGD with the tobacco users			-		-		-	Non Budgeted activity
106.6.2	State Tobacco Control Cell (STCC): Mobility Support								Activity Inprinciple Approved. Budget approved under HSS-11_Sl.No.194
106.6.2.1	Hiring of Operational Vehicle under NTCP	Lumpsum	150000	1.50	1		1		Ongoing Activity with revised unit cost Budget proposed for local hiring & TA/DA support for consultant and Programme Officers at State level

S.No.	Scheme/ Activity	Approval 2024-26							State's Remarks
		Unit of Measure	Unit Cost (Rs)	Unit Cost (Rs. Lakhs)	F.Y. 2024-25		F.Y. 2025-26		
					Quantity/ Target	Budget (Rs. Lakhs)	Quantity/ Target	Budget (Rs. Lakhs)	
106.6.2.2	Enforcement Squads	Per Squad/ Per Visit	3000	0.03	864		864		Ongoing Activity Support cost for movement of enforcement squad: Background: The Enforcement Squad constituting of enforcement officials like Food safety Officer, Drug Inspector, Sub Inspector of Police & Excise Inspector. The squad will move to block for look into the violation of the COTPA. This flying squad will take-up at least 1 enforcement per month. The TA/ DA and DOL for this squad shall be met out of this fund. Present Status: 688 Enforcement Squad has been moved in the year 2022-23 and around Rs 11.00 Lakh fines had been collected from the violators for Violating of COTPA 2003 in different places of odisha. It is expected to achieve the target for FY 23-24 as per approved PIP. Financial Implication: Budget proposed for 30 district & 5 Municipal Corporation Areas and Puri urban areas Total Budget proposed for FY 2024-25 & 2025-26: 36 places x 24 per annum toal 864 visits @ Rs 3000/- per visit=Rs25.92 lakh Mobility support for NTCP staff will also be met out of this head.
106.6.2.3	Tobacco Cessation Centre (TCC): Office Expenses	Per District	12000	0.12	32		32		Proposed as per last year approval Ongoing Activity for DHH Budget Proposed for FY 2024-25: 1. TCC at DHHs @ 12,000 per DHH: 0.12 Lakh X 32 DHHs = Rs. 3.84lakhs In CHC level dental wing are operational Total: Rs.3.84Lakhs
106.6.3	State Tobacco Control Cell (STCC): Misc./Office Expenses			-					Activity Inprinciple Approved. Budget approved under HSS-11_Sl.No.194
106.6.3.1	Misc/ Office Expenses of State Tobacco Control Cell (STCC)	Lumpsum	72000	0.72	1		1		Ongoing activity Proposed as per last year approval
106.6.3.2	State-level Coordination Committee Meeting	Per Meeting	5000	0.05	4		4		Frequency: Quarterly Budget: Rs.5000/- Per meeting X 4 Qtr = Rs.0.20 lakhs Proposed as per last year approval Ongoing Activity
106.6.4	District Tobacco Control Cell (DTCC): Misc./Office Expenses			-					Activity Inprinciple Approved. Budget approved under HSS-11_Sl.No.194
106.6.4.1	Misc./Office Expenses (DTCC)	Per District	36000	0.36	30		30		District Tobacco Control Cell (DTCC): Misc./Office Expenses Budget: @Rs.36000/- X 30 =Rs.10.80 lakhs Ongoing activity Proposed as per last year approval

D. B. G.
15/3/2024

S.No.	Scheme/ Activity	Approval 2024-26							State's Remarks
		Unit of Measure	Unit Cost (Rs)	Unit Cost (Rs. Lakhs)	F.Y. 2024-25		F.Y. 2025-26		
					Quantity/ Target	Budget (Rs. Lakhs)	Quantity/ Target	Budget (Rs. Lakhs)	
106.6.4.2	District level Coordination Committee Meeting	Lumpsum	711000	7.11	1		1		Proposal-1: Ongoing activity The district level coordination committee scheduled on quarterly basis. Approved @4 meetings per district per year. Proposed Unit cost @2000/- per Meeting Budget requirement: @Rs.2000/- per Meeting X 4 meeting X 30 District = Rs.2.40 lakhs Proposed as per last year approval Proposal-2: New Activity Block Level Co ordination Committee shall be constituted as per operational Guidelines of NTCP .AM,NCD may co ordinate it in consultation with BPMU and MO I/C. one BLCC may be organised in a year . Budget requirement : @Rs.1500/- per Meeting X 1 meeting in a FY X 314 blocks = Rs.4.71 lakhs Budget Proposed for FY 2024-25:(Prop-1+Prop-2) =Rs 7.11 Lakh
106.5	Setting up of STCC		120000	1.20	0		0		
Grand Total						423.20		483.99	


 15/8/2024

NCD-4_NTCP_2024-26

Sl. No.	Name of the District	Budget Approved		Total
		2024-25	2025-26	
1	Angul	11.80	13.12	24.92
2	Balasore	23.51	27.65	51.16
3	Baragarh	11.40	12.96	24.35
4	Bhadrak	10.31	12.46	22.77
5	Bolangir	12.44	14.82	27.26
6	Boudh	6.30	6.58	12.87
7	Cuttack	12.54	15.49	28.03
8	Deogarh	8.54	9.48	18.02
9	Dhenkanal	15.09	17.56	32.65
10	Gajapati	9.12	10.54	19.65
11	Ganjam	28.49	33.83	62.31
12	Jagatsinghpur	9.39	10.85	20.24
13	Jajpur	20.66	24.64	45.29
14	Jharsuguda	5.68	5.69	11.36
15	Kalahandi	13.71	16.25	29.96
16	Kandhamal	12.24	14.15	26.39
17	Kendrapara	14.82	17.43	32.24
18	Keonjhar	12.29	14.98	27.27
19	Khurda	13.86	16.29	30.15
20	Koraput	10.61	12.34	22.95
21	Malkanagiri	6.47	7.29	13.75
22	Mayurbhanj	26.25	31.25	57.50
23	Nawarangpur	12.56	14.31	26.87
24	Nayagarh	8.93	10.29	19.22
25	Nuapada	8.57	9.37	17.94
26	Puri	11.11	12.65	23.77
27	Rayagada	11.87	13.39	25.26
28	Sambalpur	7.07	8.68	15.74
29	Subarnapur	6.34	7.71	14.05
30	Sundargarh	12.18	14.69	26.87
31	Capital Hospital, BBSR	1.90	1.92	3.82
32	RGH, Rourkella	1.90	1.92	3.82
33	SCB MCH, Cuttack	0.00	0.00	0.00
34	MKCG, MCH Berhampur	0.00	0.00	0.00
35	VIMSAR, MCH Burla	0.00	0.00	0.00
36	SVPPGIP, Cuttack	0.00	0.00	0.00
37	Bhubaneswar CHS	0.01	0.01	0.02
38	Cuttack CHS	0.00	0.00	0.00
39	Sambalpur CHS	0.00	0.00	0.00
40	Berhampur CHS	0.00	0.00	0.00
41	Rourkella CHS	0.00	0.00	0.00
42	State	45.27	43.42	88.69
Total		423.20	483.99	907.19

20/11/24



NHM PIP

2024-26

Programme Implementation Plan

NCD-5
NPCDCS

NCD-5_NPCDCS_Odisha

S.No.	Scheme/ Activity	Approval 2024-26							State's Remarks
		Unit of Measure	Unit Cost (Rs)	Unit Cost (Rs. Lakhs)	F.Y. 2024-25		F.Y. 2025-26		
					Quantity/ Target	Budget (Rs. Lakhs)	Quantity/ Target	Budget (Rs. Lakhs)	
	Total NPCDCS					5251.05		5604.42	
107	NCD Clinics at DH					250.60		250.60	State's Mandate : Operationalise NCD Clinics at all DHHs, SDHs & Block CHCs
107.1	District NCD Clinic: Mobility, Miscellaneous & Contingencies			-		250.60		250.60	Status: Functional NCD clinic at DHH 32 27 contractual MO post sanctioned (8 in position) for District NCD clinic., in absence of contractual post dedicated medical officers from regular carder have been deployed to manage NCD clinic .
107.1.1	Recurring cost for NCD clinic at DHHs	Lumpsum	2560000	25.60	1	25.60	1	25.60	Ongoing activities: Proposed as approved last year 1. Recurring cost proposed @ Rs1.00 Lakh per DHH consists of >= 10 CHCs -16 DHH & Rs.0.60 lakhs for DHHs <= 10 CHCs- 16 DHH (Capital Hospital & RGH included) Financial implication: Rs 25.60 Lakh 16 DHH NCD Clinic @1 Lakh X 16 DHHs= Rs. 16.00 Lakh 16 DHH NCD Clinic @ Rs 0.60 Lakh X 16 DHHs= Rs..9.60 Lakh
107.1.2	Non recurring cost for establishment of new NCD clinics at DHHs	Per unit	100000	1.00		-			NCD Clinics have been made functional at all DHHs, so no new proposal in the current year
107.1.3	Non-recurring: Equipment at District NCD clinic			0.00		0.00			Recommended equipment/ instruments are available at all DHHs NCD Clinics as per Gol guideline
107.1.4	Drugs & consumables for NCD management (includes Diabetes, Hypertension, Stroke, etc) for whole district	Per District	750000	7.50	30	225.00	30	225.00	Ongoing activities: Requirement for entire 30 districts Drugs and consumable for NCD management including diabetes, hypertension, & stroke care @ Rs. 7.50Lakhs per district (Gol norm @12.00 lakhs per districts) x 32 districts(30 Districts)= Rs. 225.00 Lakhs Status: Currently NCD drugs & consumables worth about Rs.1500.00 lakhs is being procured from State budget for all Public Health Facility across the State as per the indent from districts. Proposal to contribute about 846 (Rs.225 lakhs for DHH Level & Rs.621 lakhs for 414 CHC & SDH Level= Rs.846 lakhs) of total cost out of NHM fund.
107.1.5	Diagnostics Services for NCD management (includes Diabetes, Hypertension, etc) for whole district			0.00		0.00		-	Funds met out of State specific scheme called NIDAN- Free Diagnostic Services, Hence no additional cost proposed under this head
107.1.6	Referral cost for District NCD Clinic			0.00		0.00		-	108 emergency ambulance services is operation in the state. Hence, no additional fund proposed under this head
107.1.7	PPP at District NCD Cell / Clinic			-		-		-	Programme implemented through system mode

D. B. G.
15/3/2024

S.No.	Scheme/ Activity	Approval 2024-26							
		Unit of Measure	Unit Cost (Rs)	Unit Cost (Rs. Lakhs)	F.Y. 2024-25		F.Y. 2025-26		State's Remarks
					Quantity/ Target	Budget (Rs. Lakhs)	Quantity/ Target	Budget (Rs. Lakhs)	
108	NCD Clinics at CHC/SDH					463.68		463.68	NCD Clinics have been established at all CHCs, UCHCs & SDH- (414). These NCD Clinics are managing by the State Health System. No additional HR proposed under NHM for the same. However, One time cost for establishment and other recurring cost is proposed under NHM.
108.1	SDH/ CHC level NCD Clinic: Mobility, Miscellaneous & Contingencies								
108.1.1	Recurring Cost for CHC NCD Clinic: Mobility , Miscellaneous & Contingencies	Per institution	12000	0.12	414	49.68	414	49.68	Ongoing Activity The amount @ Rs.12000/ per year for 414 CHC, UCHCs & SDH is proposed towards management of IT Cost (Internet & Other Consumables) for managing MO portal at SDH/CHC/UCHC level, meeting cost, data validation , day to day NCD monitoring , Printing of NCD Programmes reports & referral slip etc. Gol Norms @1.00 lakh per clinic per annum per unit
108.1.2	Non recurring cost for establishment of new NCD clinics at SDH/ CHCs	Per institution	100000	1.00	0	-		-	Proposal: IT, Renovation / Refurbishing Budgeted previous year and provided to all CHC/SDH No new proposal for this year Gol Norms @1.00 lakh per SDH/CHC clinic
108.1.3	Non-recurring cost for SDH/ CHC NCD Clinic (Equipment/ Instrument at SDH/ CHCs	Lumpsum		0.00	0	0.00			Proposal: Lab equipment & instrument Budgeted Previous Year. - No new proposal for this year Gol Norms @8.00 lakh per SDH/CHC clinic
108.1.4	Drugs & consumables for NCD management (includes Diabetes, Hypertension, Stroke, etc) at SDH/ CHCs	Per unit	100000	1.00	414	414.00	414	414.00	Ongoing activities Gol norms @Rs.2.00 lakhs per unit Proposed: @1.00 lakhs per unit
108.1.5	Diagnostics Services for NCD management (includes Diabetes, Hypertension, etc) at SDH/ CHCs			0.00		0.00		-	Funds met out of State specific scheme called NIDAN- Free Diagnostic Services, Hence no additional cost proposed under this head
108.1.6	Referral cost for CHC NCD Clinic			0.00		0.00		-	108 emergency ambulance services is in operation in the State. Hence, no additional fund proposed under this head
108.1.7	PPP at CHC NCD Clinic			-		-		-	Programme is being implemented through system mode
109	Cardiac Care Unit (CCU/ICU) including STEMI					445.28		533.48	Details of Critical Care Health Blocks approved under PM-Abhim is placed at Detail proposal at NCD-5 NPCDCS Write-up annexure A . Total CCHB approved at DHH - 20 (Approval accorded from Gol for all CCHBs from 2021-26)

15/3/2024

S.No.	Scheme/ Activity	Approval 2024-26							State's Remarks
		Unit of Measure	Unit Cost (Rs)	Unit Cost (Rs. Lakhs)	F.Y. 2024-25		F.Y. 2025-26		
					Quantity/ Target	Budget (Rs. Lakhs)	Quantity/ Target	Budget (Rs. Lakhs)	
109.1	Non-recurring: Equipping Cardiac Care Unit (CCU)/ICU	Lumpsum		0.00		0.00			Proposal for CCU/ ICU: Currently operational at 18 DHHs & expected to be made functional at all DHHs by March 2024. Established/ proposed through funding under NHM- 10 Funding Under State Budget- 8nos Funding Under ECRP-II/ PM-Abhim- 14nos Hence, there is no new proposal in the current year. Detail proposal at NCD-5 NPCDCS Write-up Annexure- A "CCHB (DHH)"
109.2	Drugs & Diagnostics for Cardiac care	Per District	500000	5.00	10	50.00	10	50.00	Ongoing Activity As per NPCDCS Operational Guidelines, Rs. 5.00 Lakh per CCU is proposed (Rs. 5.00 Lakhs x 10 CCUs, refer annexure1). Rest to be met out of CCHB budget. Gol norms Rs.5.24 lakhs per district
109.3	STEMI Programme								Ongoing Activity Detail proposal at NCD-5 NPCDCS Write-up Annexure B "STEMI" Estimated Budget for 2024-25: Rs.3557.13 lakhs, budgeted 70% as expansion of activities will take time. Estimated Budget 2025-26: Rs.3403.58 lakhs, budgeted 70%. Additional fund required shall be proposed in supplementary PIP
109.3.1	Stemi Kit	Per unit	100000	1.00	27	27.00		-	Unit Cost- Rs 1 Lakh per Kit Proposal 2024-25: 1 Kit per for 27 New DHH (5 DHHs have been already been provided with STEMI kit in previous year.) Proposal 2025-26: Not proposed
109.3.2	PCI/Thrombolysis - rTPA	Per unit	18000	0.18	1600	288.00	2240	403.20	2024-25: For all 32 DHH @50 per DHH Spoke 2025-26: for all 32 DHH @70 per DHH Spoke
109.3.3	PCI/Thrombolysis - rTPA	Per unit	18000	0.18	446	80.28	446	80.28	2024-25: Total cases - 446 cases SDH Spoke @ 2 per case - 32 SDHs x 2 = 64 cases CHC Spoke @ 1 per case - 382 CHCs x 1 = 382 cases 2025-26: Total cases - 446 cases SDH Spoke @ 2 per case - 32 SDHs x 2 = 64 cases CHC Spoke @ 1 per case - 382 CHCs x 1 = 382 cases
110	Other NPCDCS Components					2,157.21		1,351.41	
110.1	Population Based Screening Programme (PBS)/ Universal health check-up and screening of NCDs			-		-		-	Detail proposal at NCD-5 NPCDCS Write-up Annexure-C "PBS"

D. B. G.
15/3/2024

S.No.	Scheme/ Activity	Approval 2024-26							State's Remarks
		Unit of Measure	Unit Cost (Rs)	Unit Cost (Rs. Lakhs)	F.Y. 2024-25		F.Y. 2025-26		
					Quantity/ Target	Budget (Rs. Lakhs)	Quantity/ Target	Budget (Rs. Lakhs)	
110.2	Non recurring: Equipment for Cancer Care					174.88		43.90	Ongoing activities: Ongoing Programmes/ Proposals: 1. Day Care Chemo Therapy Cancers: Supported & maintained under State budget. 2. Strengthening Screening & Services for facility based Breast Cancer & Cervical Cancer program In Odisha 2.1. Status of Breast Cancer Programme at DHH level- Procurement of equipment/ instruments required for diagnosis by True Cut Biopsy, Ultrasound Probe for Breast Cancer, lump size determination in screening & Humanoid Model for Training on CBE/SBE is in process for 10 DHHs 2.2. Status of Cervical Cancer Programme at DHH level: Procurement of equipment/ instruments required i.e. Hand Held Colposcop, Biopsy Forceps & Thermo coagulator etc. for 10 DHHs is in process. Proposal: Same set of equipment/instruments proposed for rest 10 districts for Breast Cancer Programme & Cervical Cancer Programme . (Total DHH-32, Total Proposal Till 2022-24-20)
110.2.1	Non Recurring Expenses for Cervical Cancer	Per DHH	854800	8.55	10	85.48		-	Ongoing Activity (proposal for 3rd phase 10 additional districts - Bolangir, Baleswar, Boudh, Cuttack, Deogarh, Ganjam, Keonjhar, Koraput, Mayurbhanj, Sambalpur) 1. Digital Video Colposcope @ Rs. 5.00 Lakhs per unit x 10 DHHs = Rs. 50.00 Lakhs 2. Biopsy Forceps @ Rs. 2400 per unit x 2 per DHH x 10 DHHs= Rs. 0.48 Lakhs 3. Thermo coagulator @ Rs.3.50 Lakhs per unit x 10 DHHs= Rs. 35.00Lakhs
110.2.2	Recurring Expenses for Cervical Cancer	Per case	40	0.00	100000	40.00	100000	40.00	Ongoing for 3rd phase districts (30DHHs) Disposable plastic Cusco’s speculum for Screening by VIA Test @ Rs. 40/- per unit for 100000 cases per year.



S.No.	Scheme/ Activity	Approval 2024-26							State's Remarks
		Unit of Measure	Unit Cost (Rs)	Unit Cost (Rs. Lakhs)	F.Y. 2024-25		F.Y. 2025-26		
					Quantity/ Target	Budget (Rs. Lakhs)	Quantity/ Target	Budget (Rs. Lakhs)	
110.2.3	Non Recurring Expenses for Breast Cancer								Revised as per NPCC Recommendation Proposal for 2024-25: Ongoing Activity (proposal for 3rd phase 10 additional districts - Bolangir, Baleswar, Boudh, Cuttack, Deogarh, Ganjam, Keonjhar, Koraput, Mayurbhanj, Sambalpur) 1. Biopsy Gun (30 Disposable Needles) @ Rs.2.05 Lakhs per unit x 10 units= Rs. 20.50 Lakhs 2. 7.5 mhz Linear probe/transducer (adjunct to existing USG machine) for Breast cancer detection @ Rs.2.50 Lakhs per unit x 10 units= Rs. 25.00 Lakhs 3. Vernier caliper @ Rs.260 per unit x 1500 units (150 per DHH)= Rs. 3.90 Lakhs Proposal for 2025-26: Ongoing Activity 1. Biopsy Gun 2. Vernier caliper @ Rs.260 per unit x 1500 units (50 per DHH)= Rs. 3.90 Lakhs
110.2.3.1	Biopsy Gun	Per Unit	205000	2.05	10	20.50		-	
110.2.3.2	7.5 mhz Linear probe/transducer	Per Unit	250000	2.50	10	25.00		-	
110.2.3.3	Vernier caliper	Per Unit	260	0.00	1500	3.90	1500	3.90	
110.2.4	Recurring Expenses for Brest Cancer								Not proposed
110.3	Any other equipment (Procurement of COPD & CKD Equipment)					1000.00		360.00	
110.3.1	Non Recurring Equipment/ instrument for COPD & CKD	Per unit	500	0.01	0	0.00		-	Proposal 1 (COPD): Peak flow meter already procured for all health institution up to PHC level @one per each Health Institution as per COPD GoI Guidelines. No new proposal for this year. Proposal 2 (PMNDP): Proposed under PMNDP PIP.
110.3.2	COPD Drugs and Consumables	Per District	1200000	12.00	30	360.00	30	360.00	Ongoing Activity Drugs and consumable for COPD @ Rs. 12.00 Lakhs per dist (Gol norm @25.00 lakhs per district). Drugs to be procured centrally at State level through OSMCL
110.3.3	Non-Alcoholic Fatty Liver Diseases (NAFLD)								
110.3.3.1	Non Recurring Equipment/ instrument for NAFLD	Per machine	8000000	80.00	8	640.00		0.00	Unit Cost & Unit No. Revised as per NPCC Recommendation Procurement of Equipment & Instrument for Diagnostic Services at District Head Quarters Hospital for Non- Alcoholic Fatty Liver Diseases (NAFLD) has been proposed. Detail proposal at NCD-5 NPCDCS Write-up Annexure-D "NAFLD"
110.3.3.2	Recurring cost for NAFLD								To be met out of State specific NIDAN Scheme

D. B. G.
15/3/2024

S.No.	Scheme/ Activity	Approval 2024-26							State's Remarks
		Unit of Measure	Unit Cost (Rs)	Unit Cost (Rs. Lakhs)	F.Y. 2024-25		F.Y. 2025-26		
					Quantity/ Target	Budget (Rs. Lakhs)	Quantity/ Target	Budget (Rs. Lakhs)	
110.4	Training & Capacity Building					139.42		113.02	
110.4.1	Training for Screening of Breast Cancer								<p>Ongoing Activity: Background: Capacity building of all categories of health staff is important for successful implementation of Programme activities under NP-NCD. Under NP- NCD, the major diseases are Hypertension, Diabetes, Oral, Breast and Cervical Cancers, Cardiovascular Diseases and Stroke for which Screening of the 30+ aged population is carried out, and the diagnosed cases are put under treatment, and followed up.</p> <p>Current Status: 1. Cancer trainings: a) Cancer care programme was initiated first in 10 districts and further 10 districts were included for which the following trainings have been held: 180 OG specialists have been trained on PAP smear - Cervical cancer screening. 10 OG specialists trained on Colposcopy & Thermo-coagulation for Cervical cancer, during 2022-24. 14 Pathologists/Surgery Specialists & LTs trained on screening of cervical cancers in 2022-24. 11 Surgery specialists trained on Tru-cut biopsy for breast cancer in 2022-24. ToT of District Level Medical Officers on CBE/SBE, is completed in January 2023 – 16 trained.</p> <p>a) Now Cancer programme is to be implemented in all 30 districts of the State. Hence the same trainings are planned for Specialists, MOs and paramedical staff in the 10 remaining districts, namely Balangir, Balasore, Boudh, Cuttack, Deogarh, Ganjam, Keonjhar, Koraput, Mayurbhanj and Sambalpur.</p>
110.4.1.1	Training on True Cut Biopsy and CBE on Humanoid Model	Per Person	8000	0.08	10	0.80	10	0.80	<p>Ongoing Activity Training of Surgery Specialists from rest 10 DHH has been planr FY: 24-25: 10person form DHH Level (@5/ Batch), Duration : 3 days Batch Size: 5 per batch Batch- 2 Batch Target FY 2024-25-2 Batch FY 2025-26- 2 batch</p>

D. B. / 15/3/2024

S.No.	Scheme/ Activity	Approval 2024-26							
		Unit of Measure	Unit Cost (Rs)	Unit Cost (Rs. Lakhs)	F.Y. 2024-25		F.Y. 2025-26		State's Remarks
					Quantity/ Target	Budget (Rs. Lakhs)	Quantity/ Target	Budget (Rs. Lakhs)	
110.4.1.2	Centralized District Level Trainings for Block level trainers on CBE/SBE	Per batch	70000	0.70		0.00		-	Ongoing Activity State Level Training (ToT) for Training on CBE/SBE. 15 districts covered during previous years. Proposed One Surgery specialist/lady Medical Officer from rest 15 Districts. Duration One day Batch Size: 15 per batch Batch-1 Batch Target FY 2024-25-1 Batch FY 2025-26- Not proposed
110.4.2	Training for Screening of Cervical Cancer								
110.4.2.1	Training On Colposcopy, Biopsy and thermo coagulation for doctors by hybrid training model	Per Person	8000	0.08	10	0.80	10	0.80	Ongoing Activity Training of OG Spl from remaining 10 DHH.(@5/Batch) Duration 3days Batch Size: 5 per batch Batch-2 Batch Target FY 2024-25-2 Batch FY 2025-26- 2 batch
110.4.2.2	Training for pathologists/surgery specialist/technicians from DHH	Per Batch	40000	0.40	4	1.60	0	-	Ongoing Activity Training for pathologists/surgery specialist/technicians from remaining 10 DHH (2 persons per districts) i.e. Total 20 participants Batch Size: 5 per batch Batch- 4 Batch Target FY 2024-25-4 Batch FY 2025-26- Not proposed



S.No.	Scheme/ Activity	Approval 2024-26							State's Remarks
		Unit of Measure	Unit Cost (Rs)	Unit Cost (Rs. Lakhs)	F.Y. 2024-25		F.Y. 2025-26		
					Quantity/ Target	Budget (Rs. Lakhs)	Quantity/ Target	Budget (Rs. Lakhs)	
110.4.3	2 days State level Training of MOs of DHH Level NCD Clinic	30/ Batch	124000	1.24	3	3.72			Ongoing Activity Background:: Training is necessary for orientation of the DHH, SDH & CHC MOs on NCD programmes, and MO portal reporting. NCD clinics were established in all DHHs. Now, NCD Clinics have been established in all SDH and CHCs of the State with designated Medical Officers to manage them, as part of key deliverables. 74 MOs had been trained previously (Both contractual and Regular). - Proposal: Training is necessary for orientation of the DHH & SDH MOs on NCD programmes, and MO portal reporting. Training of DHH & SDH NCD Clinic Mos One Batch-20/Batch, Duration 2days Target : Batch Size: 30 per batch Batch- 3 Batch FY 2024-25: 3 Batch & FY 2025-26- Not proposed
110.4.4	Three months ICU case management training of Medical officer	Per Batch	3175000	31.75	2	63.50	2	63.50	Ongoing Activity: Back Ground : Critical care Case Management is essential for treatment of Critical cases, at the earliest. It is the mandate of the State government to establish ICUs/CCUs in all DHHs of the State, RGH Rourkela and Capital Hospital Bhubaneswar. They have already been established in 17 DHH and Capital Hospital, Bhubaneswar. Trained manpower is required for smooth functioning of the ICUs. Over the years, 155 numbers of Medical Officers and Paramedical staff have undergone ICU training. However, due to high levels of attrition and establishment of new ICUs, three months training on Critical care case management is an on-going process and 56 numbers of Medical Officers and Nursing staff have undergone training during 2022-24. Proposal: Further training is required to operationalize the newly established ICUs to deal with critical cases of cardiovascular diseases and Stroke. Total 4 batches of Medical Officers and Nursing Officers are planned at SCB MCH Cuttack / Govt. MCH in FY 2024-26. Three months ICU case management training of Medical officer & Nursing Officers Batch size: 20, 2 batches in 24-25 and 2 batches in 25-26 Target Batch Size: 20 per batch Batch- 4 Batch FY 2024-25-2 Batches FY 2025-26- 2 Batches

D. B. G.
15/8/2024

S.No.	Scheme/ Activity	Approval 2024-26							
		Unit of Measure	Unit Cost (Rs)	Unit Cost (Rs. Lakhs)	F.Y. 2024-25		F.Y. 2025-26		State's Remarks
					Quantity/ Target	Budget (Rs. Lakhs)	Quantity/ Target	Budget (Rs. Lakhs)	
110.4.5	Two days State level Training of Nodal Officers / Programme Managers on NCD Programmes	30/ batch	140000	1.40	5	7.00	3	4.20	Ongoing Activity. Programme Officers (DPHO/ADPHO(DC) /ADPHO(lep))/ Epidemiologist/AM, NCD s need orientation on various NCD Programmes. State level two days training will be conducted for the Programme Officers Target State load: 150 person, Duration 2days-30/Batch, Batch Size: 5 batches Target for 2024-25: 2 batch (@30/batch) Target for 2025-26: 3 batch (@30/batch)
110.4.6	Two Days Orientation training of NCD and NTCP Counselor at state level	25/batch	116000	1.16	1	1.16	2	2.32	Ongoing Activity. State load: 67 Counselor Target for 2024-25: 1 Batch (@30/ Batch) Target for 2025-26: 2 batch (@30/batch)
110.4.7	District level cascade training on COPD for Block level Medical Officers	30/batch	30000	0.30	7	2.10	-	-	Ongoing Activity. Two new programmes have been included under NP-NCD, namely COPD and NAFLD, as they contribute to a large number of NCD Cases. State level TOTs for both have been completed. Under COPD 60 nos of TB & Chest / Medicine Specialists & under NAFLD 30 nos of Medicine Specialists were trained. Proposal: It is now planned to have district level cascade trainings for Medical Officers /specialists of district and block level. One day State level training of SDH and CHC MOs on COPD. 7 batches, Batch size-30. Target for 2024-25: 7 batch (@30/batch) Target for 2025-26: Not proposed
110.4.8	State level ToT on NAFLD for District level Medical Officers	30/batch	140000	1.40	7	9.80	7	9.80	Ongoing Activity: New programme to be implemented ToT for Medicine Specialists/Medical Officer & DPHOs who will be the master trainers for block level Medical Officers of all SDHs & CHCs at MCH Level. Batch size-30. Duration of Training- 1 days. FY- 2024-25 - 7 Batches FY - 2025-26- 7 Batches

D. B. / 15/3/2024

S.No.	Scheme/ Activity	Approval 2024-26							
		Unit of Measure	Unit Cost (Rs)	Unit Cost (Rs. Lakhs)	F.Y. 2024-25		F.Y. 2025-26		State's Remarks
					Quantity/ Target	Budget (Rs. Lakhs)	Quantity/ Target	Budget (Rs. Lakhs)	
110.4.9	Training of MO on Cancer Chemotherapy	10 / batch	762000	7.62	2	15.24	-	New Activity Day Care Cancer Chemotherapy Centres are functioning in all DHH, RGH Rourkela and Capital Hospital Bhubaneswar where chemotherapy cycles are administered by trained Medical and Nursing officers. 36 MOs and 57 Nursing Officers have been trained previously. b) Due to transfers and attrition, there is a felt need for training of more Staff for the DCCCCs. So, it is proposed to train 10 Medical Officers and 10 Nursing Officers during 2024-26. Batch size: 10 ,Duration of Training: 4 weeks Venue of Training: Sarvodaya Hospital, Faridabad, Haryana Unit Cost: No of Batch training: 2 FY 2024-25; 2 Batch FY 2025-26: Not proposed	
110.4.10	District Level Training on VIA for CHOs & ANMs.	30/Batch	45000	0.45	60	27.00	60	27.00	New Activity VIA Training is essential for Cervical Cancer screening at Sub-Centre Level. CHOs /ANMs need to be trained on VIA by O&G Spl/MO at District Level. Duration of training 2days. Batch size-30. Duration of Training- 2days. FY- 2024-25 - 60 Bacthes FY - 2025-26- 60 Batches
110.4.11	2 Days State level ToT on Stroke & STEMI for Medicine Specialist & DPHO	30 / batch	140000	1.40	2	2.80	-	New Activity: New programme to be implemented ToT for Medicine Specialists/Medical Officer & DPHOs who will be the master trainers for block level Medical Officers of all SDHs & CHCs. Batch size-30. Duration of Training- 2days. FY- 2024-25 - 2 Batches FY - 2025-26- Not proposed	
110.4.12	Any other CME/Symposium/Plenary Session on NCD programmers	Per MCH	30000	0.30	13	3.90	13	3.90	Ongoing Activity: CME/Symposium/Plenary Session on NCD programmers for updating of knowledge of NPCDCS Programmes and technical input for implementation of Program in State specific. Participant-faculty of the concern dept of MCH Level of implementation at MCH level
110.4.13	State level one Day Training of FLCs	per batch	70000	0.70		0.00	1	0.70	Ongoing Activity: Not proposal in FY 2024-25 Proposal for 2025-26: State level training of of FLCs Batch Size:30, venue : State Level ,Cost per Batch: Rs 0.70 Lakh

D. B. G.
15/3/2024

S.No.	Scheme/ Activity	Approval 2024-26							State's Remarks
		Unit of Measure	Unit Cost (Rs)	Unit Cost (Rs. Lakhs)	F.Y. 2024-25		F.Y. 2025-26		
					Quantity/ Target	Budget (Rs. Lakhs)	Quantity/ Target	Budget (Rs. Lakhs)	
110.5	PHC level: Mobility, Miscellaneous & Contingencies	Per HWC	9000	0.09	1412	127.08	1412	127.08	Ongoing Activity Proposed for all functional PHC/ UPHC HWCs:to be taken up following activities 1.Review of NCD Activities in sector meeting 2.Meeting of ASHA/ANM/MO PHC meeting Revalidation by BDM in NCD Application, NCD TB/NTEP co morbidity. 3. Monitoring of Screening Camp by MO & AYUSH MO conducted by ANM(each month two visit/month 4. Quarterly Patient network meeting at PHC HWC on Health Promotion 5. outreached activity for uncovered population & any other related NCD Screening 6.All NCD Day observation- fund from HWC 7. Any other activities as special drive, campaign,& innovation, special time base need, reporting format, register , other need base requirement Gol norms @0.30 lakhs per annum per unit
110.6	Sub-Centre level: Mobility , Miscellaneous & Contingencies	Per HWC	3000	0.03		-		-	Not Approved Ongoing activity CHOs have been engaged/ engaged at 5400 SC HWCs . Hence, to monitor the field activities under NCD component budget to the tune of Rs. 6000/- per month has been proposed. 1. Review of NCD Activities in sector meeting 2. Data Validation meeting at SC HWCs 3. Outreached activity for uncovered population & any other related NCD Screening 4. Any other activities as special drive, campaign,& innovation, special time base need, reporting format, register , other need base requirement Gol norms @0.60 lakhs per annum per unit
110.7	IEC/BCCat State level					52.32		52.32	Ongoing Activity
110.7.1	Advertisement through DD & local channels or scrolling	Per minute	171000	1.71	12	20.52	12	20.52	Timing: 1 minute per day for 12 days per year as per I&PR rates
110.7.2	Advertisement through AIR channels	Per minute	60000	0.60	12	7.20	12	7.20	Timing: 1 minute per day for 12 days in a year as per I&PR rates
110.7.3	Advertisement through FM Channels	Per 10 minutes	20000	0.20	30	6.00	30	6.00	Timing: 10 minutes per day for 30 days per year
110.7.4	Publicity through Print Media	Per day Per paper	100000	1.00	12	12.00	12	12.00	One time advertisement of Color Quarter page in 2 newspaper for 6 days
110.7.5	Day Celebration	Per Unit	110000	1.10	6	6.60	6	6.60	Day Celebration with Media briefing and district performance appraisal : Observance of World Diabetics Day (14 Nov) /World Hypertension Day (17 May)/ World Cancer Day (4 Feb)/Stroke Day (29 Oct)/World Heart Day (29 Sep), COPD Day at State Level @Rs.100000/- per day X 6 days= Rs.6.00 lakhs

D. B. G.
15/3/2024

S.No.	Scheme/ Activity	Approval 2024-26							
		Unit of Measure	Unit Cost (Rs)	Unit Cost (Rs. Lakhs)	F.Y. 2024-25		F.Y. 2025-26		State's Remarks
					Quantity/ Target	Budget (Rs. Lakhs)	Quantity/ Target	Budget (Rs. Lakhs)	
110.8	IEC/BCC for District Level					160.32		160.32	Revised as per NPCC Recommendation Ongoing Activity
110.8.1	Dynamic hoarding	Per Flex	3000	0.03		0.00		0.00	Change of flex for hoarding on NCD in strategic locations @Rs.3000/- per flex X 449 (Targeted Institution:32 DHH,33 SDH, 377 CHC, 7 UCHCs)= Rs.13.47 lakhs
110.8.2	Day Celebration	Per District	120000	1.20	30	36.00	30	36.00	Observance of World Diabetics Day (14 Nov) /World Hypertension Day (17 May)/ World Cancer Day (4 Feb)/Stroke Day (29 Oct)/ World Heart Day (29 Sep) at District Level: @Rs.20 000/- Per Designated Day X 6 days X 30 districts = Rs.36.00 lakhs
110.8.3	IEC/BCC activities for Universal Screening of NCDs	Lumpsum	3402000	34.02	1	34.02	1	34.02	Target: State has set target for reaching out 174 lakhs population in 2024-25 across the State Proposal: Proposed to organize Poster campaign in the villages to be taken as preparatory initiatives before initiation of NCD campaign and distribution of leaflets during Universal Screening to intended beneficiaries (One per family) 1. Poster: @Rs.5/- per poster X 6 posters per villages X 60000 villages = Rs.18.00 lakhs 2. Leaflets: @Rs.1/- per leaflet X 1000000 leaflets (4000000 / 4.3 is family size) = Rs.10.00 lakhs 3. Banner: @Rs.100/- per banner X 6020 HWC = Rs.6.02 lakhs
110.8.4	Involvement of Community Institutions/ Groups/ Individuals in Behavior Change Communication at SC HWC level	Per SC-HWC	1500	0.02	6020	90.30	6020	90.30	Detail proposal at NCD-5 NPCDCS Write-up Annexure-E "Community engagement at SC-HWC for NCD"
110.9	Printing activities under NPCDCS					480.66		432.66	Ongoing Activity
110.9.1	Printing at PHC Level	Lumpsum	5	0.00	500000	25.00	500000	25.00	Proposal: Printing of Patient Treatment and Referral Cards PBS is now being conducted through out the State, The Screening Target for 2024-25 is 174.00 Lakh and screening target for 2025-26 is 175.00 Lakh .So it is expected that 10% of Screened population will be referred to higher facility for confirmation and treatment. Hence, printing proposed for 17.5 lakhs Treatment & referral cards (5 lakh at PHC level and 12.5 Lakhs at SC level)
110.9.2	Printing at SC Level	Per unit	5	0.00	1250000	62.50	1250000	62.50	Proposal: Printing of Patient Treatment and Referral Cards PBS is now being conducted through out the State, The Screening Target for 2024-25 is 174.00 Lakh and screening target for 2025-26 is 175.00 Lakh .So it is expected that 10% of Screened population will be referred to higher facility for confirmation and treatment. Hence, printing proposed for 17.5 lakhs Treatment & referral cards (5 lakh at PHC level and 12.5 Lakhs at SC level)

D. B. G.
15/8/2024

S.No.	Scheme/ Activity	Approval 2024-26							
		Unit of Measure	Unit Cost (Rs)	Unit Cost (Rs. Lakhs)	F.Y. 2024-25		F.Y. 2025-26		State's Remarks
					Quantity/ Target	Budget (Rs. Lakhs)	Quantity/ Target	Budget (Rs. Lakhs)	
110.9.3	Printing activities for Universal Screening of NCDs - printing of cards and modules	Per format	1	0.00	37600000	376.00	32900000	329.00	Proposal: Printing of CBAC form Proposed Screening in CBAC form : 174.00 Lakhs(2024-25) and 175.00 Lakhs (2025-26) Printing of CBAC format; 4.70 crore population (total States Population) Revised CBAC- The amount proposed for All Population 4 crores. CBAC forms were previously being filled up by ASHAs for the population above 30 years of age, to screen for common NCDs, as per Gol guidelines. Currently CBAC forms have been revised to include other diseases like TB, Leprosy visual defects and Mental Health. Many of these ailments effort persons of age groups below 30 years of age. Any suspected detected from the CBAC forms are referred to higher centres for early diagnosis and treatment. Keeping in view the above and Gol guidelines for enrolment of the total population of all age, the revised CBAC forms are now being filled for the total population of the State. From 2021-22, districts have already started using the revised CBAC forms. Hence during 2024-25, printing of 3.76 crore CBAC forms is proposed to cover the total population.(80% proposed excluding 20% migration & other reasons) The same number is proposed for printing in 2025-2026 Budgeted 80%
110.9.4	Printing of Operational Guidelines on NCDs	Per unit	250	0.00	400	1.00		-	1. Operational Guidelines for NP-NCD -250 copies @ 400 Per copies-Rs1.00 Lakh

D. B. / 15/8/2024

S.No.	Scheme/ Activity	Approval 2024-26							State's Remarks
		Unit of Measure	Unit Cost (Rs)	Unit Cost (Rs. Lakhs)	F.Y. 2024-25		F.Y. 2025-26		
					Quantity/ Target	Budget (Rs. Lakhs)	Quantity/ Target	Budget (Rs. Lakhs)	
110.9.5	Printing of Patient Tracking & Follow-up Register	Per Register	200	0.00	8082	16.16	8082	16.16	Proposal: Registers will be printed for 6688 SCs, 1288 PHCs & 106 UPHCs Justification for Printing of NCD Registers: State has planned to screen 40 Lakhs population during the year 2022-23 and 70 lakhs population during the year 2023-24 as per the key deliverable. For capturing above data NCD screening register is highly required for following reasons 1. It is the mandate of Gol to maintain register. 2. For line listing & follow up of the patients up to down the line. 3. Periodic Distribution of medicine/drugs under free drugs distribution of Diabetes and HTN drugs. 4. Proper &correct monthly reporting. 5. Proper Supervision & Monitoring of common NCDs.ASHA of respective village will monitor periodically at least twice a year. In this context state also providing incentive to ASHA in a package manner. 6. Validation of NCD reportings.The MO portal entry is in initial stage so it is essential to capture the data in black and white. 7. In the year 2016-17 NCD screening register have supplied partially but now Odisha is targeting 100% of PBS
110.10	Strengthening Screening & Services For Breast Cancer			-		5.38		5.38	Ongoing Activity (proposal for 3rd phase 10 additional districts - Bolangir, Baleswar, Boudh, Cuttack, Deogarh, Ganjam, Keonjhar, Koraput, Mayurbhanj, Sambalpur)
110.10.1	ASHA booklet on CBE/SBE	Per Booklet	20	0.00	20000	4.00	20000	4.00	On going activity: Printing of ASHA book let : 14 Sheets, Multicolour both the side offset printing with laminated
110.10.2	ANM Job Aids in odia	Per unit	30	0.00	4600	1.38	4600	1.38	On going activity: 1/2 demy with one fold , Multicolor both the side offset printing with laminated
110.11	Strengthening Screening & Services For Cervical Cancer			-		12.75		12.75	Ongoing Activity (proposal for 3rd phase 10 additional districts - Bolangir, Baleswar, Boudh, Cuttack, Deogarh, Ganjam, Keonjhar, Koraput, Mayurbhanj, Sambalpur)
110.11.1	ASHA Booklet on Screening for Cervical Cancer	Per Booklet	20	0.00	20000	4.00	20000	4.00	on going activities : Printing of ASHA book let : Multicolour both the side offset printing with laminated
110.11.2	ANM JOB AIDS – Flash cards for VIA	Per unit	250	0.00	3500	8.75	3500	8.75	On going activity: 300 GSM Art paper (Glossy finish) , Brightness-80 minimum ,

D. B. G.
15/8/2024

S.No.	Scheme/ Activity	Approval 2024-26							
		Unit of Measure	Unit Cost (Rs)	Unit Cost (Rs. Lakhs)	F.Y. 2024-25		F.Y. 2025-26		State's Remarks
					Quantity/ Target	Budget (Rs. Lakhs)	Quantity/ Target	Budget (Rs. Lakhs)	
110.12	Planning and M&E					-		-	Budget Approved In Principle and Shifted to HSS-11_Planning and Programme Management _Sl.No.194
110.12.1	Mobility, Miscellaneous, TA/DA & Contingencies for State NCD Cell	per State	1000000	10.00		-		-	On going activity Gol norms State NCD Cell :Rs 10.00 Lakh
110.12.2	Mobility, Miscellaneous, TA/DA & Contingencies for District NCD Cell	Lumpsum	10500000	105.00		-		-	Ongoing activities with revised Unit cost 1. Recurring cost proposed @ Rs4.00Lakh per DHH consists of >= 12 CHCs -15 DHH Rs 3.00 Lakh for DHHs <= 12 CHCs- 15 DHH Financial implication: Rs 105.00Lakh 15 District NCD Cell @4.00Lakh X 15 DHHs= Rs. 60.00 Lakh 15 District NCD Cell @ Rs 3.00Lakh X 15 DHHs= Rs..45.00Lakh Gol norms District NCD Cell : Rs 6.00 Lakh
110.13	Renovation and furnishing, furniture, computers, office equipment (fax, phone, photocopier etc.)					4.40		-	New Activity
110.13.1	State NCD Cell	Lumpsum	140000	1.40	1	1.40		-	A) Previously one photo copier was procured for State NCD Cell during 2011, as the work load is increasing day by day and it is highly essential for a new photo copier.
110.13.2	District NCD Cell	Lumpsum	60000	0.60	5	3.00		-	In 1st phase 5 districts NCD programme was implemented i.e. Bolangir, Nuapada, Koraput, Malkanagiri , Nabarangpur in FY 2011-12. So one time additional cost @ Rs 60,000/- may be proposed for computer &accessories. Gol norms Rs 1.00 lakh per district
110.14	Excess Balance Amount Kept at State Level	Lumpsum	4397600	43.98			1	43.98	
111	State specific Initiatives and Innovations					1934.27		3005.25	
111.1	Kidney Care on Wheels in Priority District of Odisha	Lumpsum	6000000	60.00	1	60.00	1	60.00	Ongoing Activity Detail proposal at NCD-5 NPCDCS Write-upAnnexure-F"NP-NCD"
111.2	Vaccination for Human Papilloma Virus (HPV) for prevention of Cervical Cancer among girls student of residential schools	Lumpsum	100000000	1000.00		0.00	1	1,000.00	Ongoing Activity Re proposed in 2025-26 Detail proposal at NCD-5 NPCDCS Write-up Annexure-G"NP-NCD"

D. B. J.
15/3/2024

S.No.	Scheme/ Activity	Approval 2024-26							State's Remarks
		Unit of Measure	Unit Cost (Rs)	Unit Cost (Rs. Lakhs)	F.Y. 2024-25		F.Y. 2025-26		
					Quantity/ Target	Budget (Rs. Lakhs)	Quantity/ Target	Budget (Rs. Lakhs)	
111.3	ECG Interpretation & Tele reporting by Agency								Budget shifted from NCD-5_NPCDCS, Sl.No.109 Ongoing Activity Programme: • Implementation of a Time Bound System of ECG, Interpretation & Tele-Reporting in an Outsourced Hub & Spoke Model for Diagnosis of Patients STEMI. • Rs.175/- (Rupees One hundred & Seventy Five only) per each ECG and it's Interpretation & Tele-reporting costs for providing the Equipment (ECG machine/ Equipment, Communication Devices etc), Analytic Software (Dashboard) / Application Software as mentioned in technical specification at each hub & spoke hospital, maintenance charges of the equipment, recurring internet cost, recurring consumables related to ECG (Thermal Paper rolls, Gel etc.) but excludes any manpower deployment and consumables required for treatment at the hub / spoke hospitals. Proposal: 2024-26: Approximately ECG Calculation: (Budgeted) • Per Hub: Average-30 ECG per day per MCH Hub i.e. (4*30*365=43800) • Per DHH: 20 ECG Per day per DHH Hub i.e. (32*20*365=233600) • Per SDH/ CHC: 3 ECG per day per spoke (SDH & CHCs) (32*5*365=58400) & (382*5*365=697150) • Per PHC & UPHC: 4 ECG per week per spoke i.e. FY-2024-25: (183*4*52=38064), FY-2025-26: (378*4*52=78,624) A. FY 2024-25= (43,800+2,33,600+58,400+697150+38,064)=1071014* Rs.175= Rs. 1874.27 Lakhs B. FY 2025-26: (43,800+2,33,600+58,400+697150+78,624)= 1111574* Rs.175= Rs. 1945.25 Lakhs
111.3.1	Medical College Hospital (MCH)	Per Case	175	0.00	43800	76.65	43800	76.65	
111.3.2	District Head Quarter Hospital (DHH)	Per Case	175	0.00	233600	408.80	233600	408.80	
111.3.3	SDH/ CHC	Per Case	175	0.00	755550	1322.21	755550	1322.21	
111.3.4	PHC/ UPHC	Per Case	175	0.00	38064	66.61	78624	137.59	
	Grand Total					5,251.05		5,604.42	



NCD-5_NPCDCS_2024-26

Sl. No.	Name of the District	Budget Approved		Total
		2024-25	2025-26	
1	Angul	77.67	76.08	153.75
2	Balasore	132.20	135.27	267.47
3	Baragarh	99.97	100.22	200.18
4	Bhadrak	68.63	70.06	138.70
5	Bolangir	110.85	105.69	216.54
6	Boudh	48.68	45.14	93.82
7	Cuttack	143.74	142.08	285.83
8	Deogarh	38.15	34.39	72.54
9	Dhenkanal	107.50	106.36	213.86
10	Gajapati	55.78	55.34	111.12
11	Ganjam	188.77	185.35	374.12
12	Jagatsinghpur	73.33	71.53	144.86
13	Jajpur	96.04	95.64	191.69
14	Jharsuguda	47.24	46.80	94.05
15	Kalahandi	135.48	134.62	270.11
16	Kandhamal	85.85	86.31	172.16
17	Kendrapara	73.93	73.98	147.91
18	Keonjhar	119.02	114.29	233.31
19	Khurda	101.39	108.54	209.94
20	Koraput	103.04	98.19	201.23
21	Malkanagiri	57.89	56.81	114.70
22	Mayurbhanj	185.77	184.57	370.34
23	Nawarangpur	79.77	77.99	157.76
24	Nayagarh	80.49	81.70	162.19
25	Nuapada	47.72	45.92	93.63
26	Puri	105.03	105.77	210.80
27	Rayagada	78.46	77.21	155.67
28	Sambalpur	88.21	86.80	175.01
29	Subarnapur	47.40	46.56	93.96
30	Sundargarh	132.90	132.91	265.82
31	Capital Hospital, BBSR	38.54	37.54	76.08
32	RGH, Rourkella	19.38	18.38	37.75
33	SCB MCH, Cuttack	21.16	20.86	42.03
34	MKCG, MCH Berhampur	21.16	20.86	42.03
35	VIMSAR, MCH Burla	21.16	20.86	42.03
36	SVPPGIP, Cuttack	0.00	0.00	0.00
37	Bhubaneswar CHS	10.67	9.47	20.14
38	Cuttack CHS	0.56	0.56	1.13
39	Sambalpur CHS	0.02	0.02	0.03
40	Berhampur CHS	0.02	0.02	0.03
41	Rourkella CHS	0.02	0.02	0.04
42	FM MCH, Balasore	2.00	1.70	3.70
43	BB MCH, Bolangir	0.60	0.30	0.90
44	SLN MCH, Koraput	2.00	1.70	3.70
45	PRM MCH, Mayurbhanj	0.30	0.30	0.60
46	SJ MCH, Puri	0.30	0.30	0.60
47	AHRCC, Cuttack	15.54	0.30	15.84
48	DD, MCH, Keonjhar	0.30	0.30	0.60
49	MCH Talcher, Angul	0.30	0.30	0.60
50	MCH Jajpur	0.30	0.30	0.60
51	PGIMER, Capt. Hosp,Bbsr	0.60	0.30	0.90
52	State	2285.18	2687.92	4973.10
Total		5251.05	5604.42	10855.47



NHM PIP

2024-26

Programme Implementation Plan

NCD-6
PMNDP

NCD-6_PMNDP_Odisha

S.No.	Scheme/ Activity	Approval 2024-26							State's Remarks
		Unit of Measure	Unit Cost (Rs)	Unit Cost (Rs. Lakhs)	F.Y. 2024-25		F.Y. 2025-26		
					Quantity/ Target	Budget (Rs. Lakhs)	Quantity/ Target	Budget (Rs. Lakhs)	
	Total PMNDP					2459.19		2588.59	
112	Haemodialysis Services					2327.19		2390.59	Status: All districts saturated- At least one Haemodialysis Center available per district (Total Centers Operational-33, Total District-30) Total Machines Available: 296 Management: Management of Haemodialysis Centers are through PPP mode. Details at PMNDP Write-up Justification Annexure
112.1	Hemo-Dialysis Services under PMNDP			-		-		-	Not Proposed
112.2	Medical devices as per National Dialysis Programme	Per machine		0.00		0.00		-	No proposal on procurement of Medical devices in the current year
112.3	Drugs & Consumables for Haemodialysis (Erythropoietin, iron, vitamin, etc) & Peritoneal dialysis (refer page 17 of guideline)	Lumpsum	19310544	193.11	1	193.11	1	193.11	Ongoing Activity Proposal 2024-25 & 2025-26: A. 33 Existing Dialysis Unit: Total Session 213120 i) EPO (4000IU) : @Rs.119/- x 117216 nos. (50% of total session) EPO for the required sessions + 10% Additional Buffer) = Rs.139.79 lakhs ii) Iron Sucrose (20 mg) : @Rs.8/- x 117216 nos. (50% of total session) EPO for the required sessions + 10% Additional Buffer): Rs.9.38 lakhs iii) Hep-B Vaccination : @Rs. 180/- per 10ml vial X 400 vial = Rs.0.72 lakhs B. 32 New Dialysis Unit: Total Session 61920 i) EPO (4000IU) : @Rs.119/- x 34056 nos. (50% of total session) EPO for the required sessions + 10% Additional Buffer) = Rs.40.53 lakhs ii) Iron Sucrose (20 mg) : @Rs.8/- x 34056 nos. (50% of total session) EPO for the required sessions + 10% Additional Buffer)= Rs.2.72 lakhs iii) Hep-B Vaccination : @Rs. 180/- per 10ml vial X 150 vial = Rs.0.27 lakhs Details of Calculation is at PMNDP Write-up Annexure
112.4	Training for Nurse, medical officer, Nephrologists, ANM/ASHA, patients & bystanders on peritoneal dialysis/Haemodialysis			0.00		0.00		-	Regularly conducted by PPP service agency, with their fund
112.5	IEC/BCC - National Dialysis Programme (Haemodialysis and Peritoneal Dialysis)	Per Unit	172000	1.72	12	20.64	12	20.64	Cost proposed as per revised I&PR, GoO norm Budget proposed for Advertisement on National Dialysis Programme (One time advertisement for Colour Quarter page is @1.72 lakhs X 2 news paper X 12 times/ one time per month)

D. B. Singh
15/3/2024

S.No.	Scheme/ Activity	Unit of Measure	Unit Cost (Rs)	Unit Cost (Rs. Lakhs)	F.Y. 2024-25		F.Y. 2025-26		State's Remarks
					Quantity/ Target	Budget (Rs. Lakhs)	Quantity/ Target	Budget (Rs. Lakhs)	
112.6	Printing activities under PMNDP			-		-		-	Managed by PPP Service Agency
112.7	Dialysis services under PMNDP					2,113.44		2,176.85	Ongoing Activity
112.8	Existing Dialysis Machine	Per Session	1038	0.01	213120	1,770.16	213120	1,823.26	<p>Background: Existing Dialysis Centers-33 @60 sessions per machine per month Total Machine available: 296 Total Session for 12months: 2,13,120 (60 sessions x 296machines x 12 months)</p> <p>Budget Proposed for 2024-25: @ Rs.1038.24 per session (3% increment of session cost @1008) x 213120 sessions = Rs.2212.70 lakhs, budgeted 80% i.e. Rs.1770.16 lakhs</p> <p>Budget Proposed for 2025-26: @ Rs.1069.38 per session (3% increment of session cost @1069.38/-) x 213120 sessions = Rs.2279.06 lakhs, budgeted 80% i.e. Rs.1823.25 lakhs</p> <p>Budgeted 80% looking into expenditure trend.</p>
112.9	New Dialysis Machine	Per Session	792	0.01	61920	343.28	61920	353.58	<p>Background: Currently 33 Dialysis Centers are functional & 32 New Centers at SDH/CHC (selected) level to be operational by end of 2024. Contract has been signed with new PPP service provider.Procurement of Dialysis machine of 129nos are finalized at OSMCL. Average Session @40 session per machine per month as per the Gol Guideline Total Machine: 129 Total Sessions for 12months: 61,920 (40 sessions x 129machines x 12 months)</p> <p>Budget Proposed for 2024-25: @ Rs.792/- per session x 61920 sessions =Rs.490.40 lakhs, budgeted 70% i.e. Rs.343.28 lakhs</p> <p>Budget Proposed for 2025-26: Budget proposed for 12 months in 2025-26 @ Rs.815.76/- per session (3% increment of session cost @Rs.815.76) x 61920 sessions =Rs.505.12 Lakhs, budgeted 70% i.e. Rs.353.58 lakhs</p> <p>Budgeted 70% due to following reasons: 1.Rollout at SDH level may take time 2.Paitent turnover may be less in initial period</p>
113	Peritoneal Dialysis Services					132.00		198.00	

D. B. / 15/8/2024

S.No.	Scheme/ Activity	Unit of Measure	Unit Cost (Rs)	Unit Cost (Rs. Lakhs)	F.Y. 2024-25		F.Y. 2025-26		State's Remarks
					Quantity/ Target	Budget (Rs. Lakhs)	Quantity/ Target	Budget (Rs. Lakhs)	
113.1	Peritoneal Dialysis Services under PMNDP	Per Patient	22000	0.22	100	132.00	150.00	198.00	Background: Pradhan Mantri National Dialysis Programme (PMNDP) is being implemented in all 30 districts under PPP Mode. Peritoneal Dialysis is being implemented in SCB MCH which will be expanded to MKCG & VIMSAR in 2024. for the FY 2022-24 budgeted as following Estimated cost for Peritoneal Dialysis per patient (As per PMNDP Guidelines): a) Catheter Initial kit including transfer set and adaptor: Rs. 11,000.00 b) One time Patient Support for Monitoring tools (BP apparatus, IV stand, weighing scale): 3000/- c) Quarterly replacement of transfer set: 2000/- (Three per year) d) PD bag (including training support): Between Rs.200.00-Rs. 220.00 e) Monthly requirement: 90-120 bags per patient Monthly per patient cost (range) INR 18,000-INR26,400 say Rs. 22,000/- For covering 200 patients in 1st year (2022-23) estimated cost will be Rs. 22,000/- per month X 6 month = Rs. 264.00 lakhs For covering 300 patients in 2nd year (2023-24) estimated cost will be Rs. 22,000/- per month X 12 month = Rs. 792.00 lakhs Budgeted 50% Current Status: Total 75 cases peritoneal dialysis done at CB MCH Cuttack. Training of Medical Officers at Medical College and DHH is a new activity. Peritoneal Dialysis is being implemented in SCB MCH which will be expanded to MKCG & VIMSAR in 2024. Proposal: Target for 2024-25 is 100 & 2025-26 is 150 Budget will be proposed. It is now envisaged to train Nephrologists/ Surgery Specialists/ Medical Officers from MKCG, VIMSAR and all 30 DHH on Peritoneal Dialysis to provide services at DHH level. Dialysis to provide services at DHH level.
113.2	RO water testing (Bacteriological, endotoxin, Chemical) and tank/pipes disinfection (peracetic acid) for Dialysis			-		-		-	
GRAND TOTAL						2,459.19		2,588.59	

D. B. G.
15/8/2024

NCD-6_PMNDP_2024-26

Sl. No.	Name of the District	Budget Approved		Total
		2024-25	2025-26	
1	Angul	139.58	143.77	283.34
2	Balasore	100.35	103.36	203.71
3	Baragarh	52.51	54.08	106.59
4	Bhadrak	65.78	67.76	133.54
5	Bolangir	81.09	83.52	164.62
6	Boudh	29.90	30.80	60.70
7	Cuttack	99.03	102.00	201.04
8	Deogarh	29.90	30.80	60.70
9	Dhenkanal	81.09	83.52	164.62
10	Gajapati	29.90	30.80	60.70
11	Ganjam	79.78	82.17	161.94
12	Jagatsinghpur	65.78	67.76	133.54
13	Jajpur	65.78	67.76	133.54
14	Jharsuguda	71.76	73.92	145.68
15	Kalahandi	52.51	54.08	106.59
16	Kandhamal	40.55	41.76	82.31
17	Kendrapara	76.43	78.72	155.15
18	Keonjhar	128.93	132.80	261.74
19	Khurda	13.31	13.70	27.01
20	Koraput	77.74	80.08	157.82
21	Malkanagiri	63.15	65.05	128.20
22	Mayurbhanj	79.78	82.17	161.94
23	Nawarangpur	40.55	41.76	82.31
24	Nayagarh	65.78	67.76	133.54
25	Nuapada	46.53	47.92	94.45
26	Puri	41.86	43.12	84.98
27	Rayagada	46.53	47.92	94.45
28	Sambalpur	63.15	65.05	128.20
29	Subarnapur	40.55	41.76	82.31
30	Sundargarh	52.51	54.08	106.59
31	Capital Hospital, BBSR	125.59	129.35	254.94
32	RGH, Rourkella	65.78	67.76	133.54
33	SCB MCH, Cuttack	79.20	118.80	198.00
34	MKCG, MCH Berhampur	26.40	39.60	66.00
35	VIMSAR, MCH Burla	26.40	39.60	66.00
36	SVPPGIP, Cuttack	0.00	0.00	0.00
37	Bhubaneswar CHS	0.00	0.00	0.00
38	Cuttack CHS	0.00	0.00	0.00
39	Sambalpur CHS	0.00	0.00	0.00
40	Berhampur CHS	0.00	0.00	0.00
41	Rourkella CHS	0.00	0.00	0.00
42	State	213.75	213.75	427.49
Total		2459.19	2588.59	5047.78



NHM PIP

2024-26

Programme Implementation Plan

NCD-7
NPPCHH

NCD-7_NPCCHH_Odisha

S.No.	Scheme/ Activity	Approval 2024-26							State's Remarks
		Unit of Measure	Unit Cost (Rs)	Unit Cost (Rs. Lakhs)	F.Y. 2024-25		F.Y. 2025-26		
					Quantity/ Target	Budget (Rs. Lakhs)	Quantity/ Target	Budget (Rs. Lakhs)	
	Total NPCCHH					281.50		314.60	Budget Shifted to respective heads as per NPCC Recommendation
114	Implementation of NPCCHH					281.50		314.60	To be implemented in all 30 districts with focus on selected districts for Green & Climate Resilient Health Care measures
114.1	Infrastructure civil works (climate resilient healthcare facilities)					0.00			
114.1.1	Retrofitting Health Care Facility Infrastructure(Climate/Disaster resilient)								Identified facilities of 60 % Districts (Cumulative 20) have been targeted to upgrade as Climate Resilient Health Care Facilities. Fund to be met out of State Budget.
114.2	Capacity building including training					4.60		4.60	
114.2.1	Capacity building of health professionals and health workers					4.60		4.60	
114.2.1.1	2 days training of DNO and Epidemiologists at state level on NPCCHH and preparation of DAPCCHH	30/ batch	120000	1.20	2	2.40	2	2.40	Participants:DNO and Epidemiologist from 30 districts Target: Total 2 numbers of batches(30 persons/batch) for 30 districts Budget:Rs.1.20 Lakhs *2=2.40 Lakhs
114.2.1.2	2 days training of Specialists on diagnosis and management of ARI and HRI including HRI surveillance and certification of Heat deaths	30/ batch	120000	1.20	1	1.20	1	1.20	Participants: Medical Officers from 30 districts Target:1 batch consisting 30 Medical officers Budget:Rs.1.20 Lakhs*1=1.20 Lakhs
114.2.1.3	2 days training of Sentinel Surveillance Nodal Officers on ARI	26/ batch	100000	1.00	1	1.00	1	1.00	Participants:2 persons from 13 Medical officers Target:1 batch of training consisting 26 persons Budget:Rs.1 Lakh*1=1 Lakh
114.2.1.4	1 day Training of CHO on NPCCHH at district level			0.00		0.00		0.00	District has to integrate with CHO training package
114.2.1.5	1 day Training of ASHA, AWW on NPCCHH at block level			0.00		0.00		0.00	District has to integrate with ASHA sector meeting
114.2.1.6	1 day Training of PRI on NPCCHH			0.00		0.00		0.00	To be integrated with training of Panchayati Raj deptt.
114.2.2	Foster partnerships to create synchrony/ synergy with other health programmes, missions, and departments					0.00		0.00	
114.2.2.1	Jan Arogya Samiti (JAS) and Panchayats sensitized on NPCCHH			0.00		0.00			To be conducted by CHO in the existing platform
114.2.2.2	Schools/colleges in a district sensitized on Climate Change and Health			0.00		0.00			School Health & Wellness Ambassadors will be sensitized to take up this activity. Budgeted under RKSK programme.

D. B. S.
15/3/2024

S.No.	Scheme/ Activity	Unit of Measure	Unit Cost (Rs)	Unit Cost (Rs. Lakhs)	F.Y. 2024-25		F.Y. 2025-26		State's Remarks
					Quantity/ Target	Budget (Rs. Lakhs)	Quantity/ Target	Budget (Rs. Lakhs)	
114.3	Other operating costs (green measures in healthcare facilities)					261.10		294.20	
114.3.1	Strengthening of the Health System					217.10		294.20	
114.3.1.1	Greening of health care facilities and maintenance of greening health care sector								Activities proposed as per Gol guideline 1. Plantation 2. Conversion lighting system to LED 3. Rain Water Harvesting Structure 4. Solar lighting system of Public Health Facilities 5. Energy Auditing Facilities DHH/SDH/CHC/UCHC have been targeted as per Govt. of India PIP guidance note for FY-2024-26 mentioned at Annexure 6:Unit Costs for Green & Climate Resilient Health Care Infrastructure Measures. The cost plan in this category is based on the vulnerability mapping on climate change for 14 districts in terms of flood/cyclone/drought/heat/air pollution
114.3.1.2	LED Replacement								Proposal :40% of the district in which 10% of the Health Care Facilities have to be undergone for LED replacement Detail proposal at NCD-7 NPCCHH Write-up Annexure
114.3.1.2.1	DHH/SDH								
114.3.1.2.2	CHC/UCHC	Per unit	75000	0.75	20	15.00	44	33.00	
114.3.1.2.3	PHC/UPHC								
114.3.1.3	Energy Auditing								Proposal for 2024-25:40% of the district in which 20% of the Health Care Facilities have to be undergone for Energy Auditing. District/ Facility. Proposal for 2025-26: 40% of the district in which 35% of the Health Care Facilities (Cumulative)have to be undergone for Energy Auditing. Detail proposal at NCD-7 NPCCHH Write-up Annexure
114.3.1.3.1	DHH/SDH	Per unit	100000	1.00	27	27.00		0.00	Background: Energy auditing is a major component to find out exact energy requirement for proper functioning of an institution. As per Gol guidance it can be done per institution in every 3 years interval.
114.3.1.3.2	CHC/UCHC	Per unit	30000	0.30	17	5.10	74	22.20	
114.3.1.3.3	PHC/UPHC								
114.3.1.4	Installation of Solar Panels (With battery back up)								Proposal for 2024-25: 45% of the district in which 5% of the Health Care Facilities have to be undergone for Solar System. Proposal for 2025-26: 45% of the district in which 10% of the Health Care Facilities (Cumulative)have to be undergone for Solar System Detail proposal at NCD-7 NPCCHH Write-up Annexure

D. B. S.
15/3/2024

S.No.	Scheme/ Activity	Unit of Measure	Unit Cost (Rs)	Unit Cost (Rs. Lakhs)	F.Y. 2024-25		F.Y. 2025-26		State's Remarks
					Quantity/ Target	Budget (Rs. Lakhs)	Quantity/ Target	Budget (Rs. Lakhs)	
114.3.1.4.1	DHH/SDH	Per unit	1000000	10.00	14	140.00	16	160.00	Background: Health care system contributes 5% of carbon emission globally. By changing it to more renewable sources like solar or wind the burden of carbon foot print can be reduced in long run and provide a sustainable green environment.
114.3.1.4.2	CHC/UCHC	Per unit	500000	5.00		-	7	35.00	
114.3.1.4.3	PHC/UPHC					-		0.00	
114.3.1.5	RWH Installation								Proposal for 2024-25: 30% of the district in which 5% of the Health Care Facilities have to be undergone for RWH System . Proposal for 2025-26 : 30% of the district in which 10% of the Health Care Facilities (Cumulative)have to be undergone for RWH System Detail proposal at NCD-7 NPCCHH Write-up Annexure
114.3.1.5.1	DHH/SDH	Per unit	300000	3.00	10	30.00	12	36.00	
114.3.1.5.2	CHC/UCHC	Per unit	200000	2.00		-	4	8.00	
114.3.1.5.3	PHC/UPHC					-		0.00	
114.3.2	Effluent treatment plant (ETP)			-		-		0.00	To be met out of State budget. Plan already taken up
114.3.3	Installation of AQI monitors	Per unit	100000	1.00	44	44.00		0.00	Installation of 44 AQI monitors (30 DHHs & 14 Sentinel Hospitals (12 MCHs, Capital Hospital & RGH Rourkela)) Background The AQI monitor will be use full to track the air pollutants level like SO2, CO, H2S, NO2, ground level O3, temp., humidity & other harm full air pollutants. The diseases like COPD, Pulmonary disease, Hypertension, long term damage to kidney, liver & brain, heart attack & stroke disease burden in general population can be correlated with AQI information which will help in identification of disease burden projection in long run.
114.4	IEC & Printing, e-planning, Monitoring & Evaluation					15.00		15.00	
114.4.1	General Awareness					15.00		15.00	
114.4.1.1	Observation of Important days			-		-			Days to be observed 1. World Water Day (22nd March) 2. World Health Day (7th April) 3. World Environmental Day (5th June) 4. International Day for Clean Air and Blue Skies (7th September) 5. International Day for Disaster Risk Reduction (13th October) 6. National Pollution Control Day (2nd December)

D. B. Singh
15/3/2024

S.No.	Scheme/ Activity	Unit of Measure	Unit Cost (Rs)	Unit Cost (Rs. Lakhs)	F.Y. 2024-25		F.Y. 2025-26		State's Remarks
					Quantity/ Target	Budget (Rs. Lakhs)	Quantity/ Target	Budget (Rs. Lakhs)	
114.4.1.1.1	At State level	Per day observation	100000	1.00	6	6.00	6	6.00	The special days as mentioned above are to be observed at state
114.4.1.1.2	At District level	Per dist per day observation	15000	0.15	120	9.00	120	9.00	The special days as mentioned above are to be observed by 30 districts
114.4.1.1.3	At Village level	Per day observation	1000	0.01		-		0.00	The special days as mentioned above are to be observed at village level through VHSNC/GKS funds
114.5	Statutory Meetings and Planning					0.00		0.00	Budget Approved In Principle and Shifted to HSS-11_Planning and Programmed Management _SI.No.194
114.5.1	State Governing Body meeting (1/6 months)	Per meeting	5000	0.05		0.00		0.00	Gol mandate : Governing Body meeting are to be organized twice in a year
114.5.2	Quarterly State Task Force Meetings	Per meeting	3000	0.03		0.00		0.00	Gol Mandate : Task Force meeting are to be organized quarterly
114.5.3	Quarterly District Task Force Meetings	Per dist per qtr	1000	0.01		0.00		0.00	Gol Mandate : District Task Force meeting are to be organized quarterly (30 Districts*4=120)
114.5.4	District Action Plan on Climate Change and Human Health (DAPCCHH)	Per dist	5000	0.05		0.00		0.00	State has planned to take up District Action Plan & Budget on Climate Change(DAPCCHH) for all 30 districts
114.5.5	Monitoring, supervision & office contingency	Per annum	600000	6.00		0.00		0.00	State Level : Rs.1.50 Lakhs per Annum District Level : Rs.4.50 Lakhs (Rs.15000/- per district X 30 Districts)
114.6	Surveillance, Research, Review, Evaluation (SRRE)					0.80		0.80	
114.6.1	Operational research on climate change and health	Per study	20000	0.20	4	0.80	4	0.80	Research topic: 1.Population based vulnerability health assessment for two districts (1 Urban and 1 rural) will be done as per the Gol Key deliverables guidance's.@ 20000 Rs per study=40000 Rs 2.A paper on best practice of community based intervention on climate change health 2 reports.@ 20000 Rs per paper=40000 Rs The above mentioned studies will be carried out by the Community medicine department of the selected Govt Medical colleges. Total budget proposed =80000 Rs per FY
114.7	HR					0.00		0.00	
114.7.1	HR for NPCCHH								Existing HR under other scheme to manage
Grand Total						281.50		314.60	

D. B. / 15/3/2024



NCD-7_NPCCHH_2024-26

Sl. No.	Name of the District	Budget Approved		Total
		2024-25	2025-26	
1	Angul	20.35	42.75	63.10
2	Balasore	15.40	20.40	35.80
3	Baragarh	1.30	0.30	1.60
4	Bhadrak	13.35	7.70	21.05
5	Bolangir	1.30	0.30	1.60
6	Boudh	1.30	0.30	1.60
7	Cuttack	21.15	34.75	55.90
8	Deogarh	1.30	0.30	1.60
9	Dhenkanal	1.30	0.30	1.60
10	Gajapati	1.30	0.30	1.60
11	Ganjam	22.45	60.55	83.00
12	Jagatsinghpur	16.35	8.30	24.65
13	Jajpur	17.05	4.05	21.10
14	Jharsuguda	1.30	0.30	1.60
15	Kalahandi	1.30	0.30	1.60
16	Kandhamal	1.30	0.30	1.60
17	Kendrapara	14.05	13.00	27.05
18	Keonjhar	1.30	0.30	1.60
19	Khurda	19.40	7.10	26.50
20	Koraput	11.30	5.30	16.60
21	Malkanagiri	1.30	0.30	1.60
22	Mayurbhanj	1.30	0.30	1.60
23	Nawarangpur	1.30	0.30	1.60
24	Nayagarh	14.35	19.05	33.40
25	Nuapada	1.30	0.30	1.60
26	Puri	17.40	10.40	27.80
27	Rayagada	14.30	20.30	34.60
28	Sambalpur	1.30	0.30	1.60
29	Subarnapur	1.30	0.30	1.60
30	Sundargarh	20.40	21.75	42.15
31	Capital Hospital, BBSR	1.00	13.00	14.00
32	RGH, Rourkella	4.00	10.00	14.00
33	SCB MCH, Cuttack	1.00	0.00	1.00
34	MKCG, MCH Berhampur	0.00	0.00	0.00
35	VIMSAR, MCH Burla	0.00	0.00	0.00
36	SVPPGIP, Cuttack	0.00	0.00	0.00
37	Bhubaneswar CHS	0.00	0.00	0.00
38	Cuttack CHS	0.00	0.00	0.00
39	Sambalpur CHS	0.00	0.00	0.00
40	Berhampur CHS	0.00	0.00	0.00
41	Rourkella CHS	0.00	0.00	0.00
42	FM MCH, Balasore	1.00	0.00	1.00
43	MCH Talcher, Angul	1.00	0.00	1.00
44	AIIMS, Bhubaneswar	1.00	0.00	1.00
45	State	14.40	11.40	25.80
Total		281.50	314.60	596.10



NHM PIP

2024-26

Programme Implementation Plan

NCD-8
NOHP

NCD-8_NOHP_Odisha

S.No.	Scheme/ Activity	Approval 2024-26							State's Remarks
		Unit of Measure	Unit Cost (Rs)	Unit Cost (Rs. Lakhs)	F.Y. 2024-25		F.Y. 2025-26		
					Quantity/ Target	Budget (Rs. Lakhs)	Quantity/ Target	Budget (Rs. Lakhs)	
	Total NOHP					166.63		168.23	
115	Implementation at DH					64.00		64.00	Position of Dental Surg. (Regular from Govt. have been created at DHH, SDH, CHCs & across the State , (sanctioned post -584) of which 374 are already inducted in the system. Present Status : FY 2022-23 Around 25,000 OPD services on oral care has already been provided.3000 dental extractions done,200 minor oral surgery & 250 oral prophylaxis services has been provided.
115.1	Dental Chair, Equipment			0.00		0.00		0.00	Background: 153 dental Chairs are already their at facility level and 296 are in process of procurement by OSMCL. As the requirement has already been saturated for 32 DHH ,32SDH and 375 CHC & 7 UCHC,there is no new proposal on this head.
115.2	Consumables for DHHs	Lumpsum	6400000	64.00	1	64.00	1	64.00	Ongoing Activityoperational Cost for dental wing: Dental wing Consumable of DHHs Recurring cost proposed i. Rs 2.50 Lakh per DHH consists of >= 10 Blocks =16 DHHs ii. Rs.1.50 lakhs per DHH consists of < 10 Blocks= 16 DHH (Capital Hospital & RGH included) 16 DHH @1.5 Lakh X 16 DHHs= Rs. 24.00 Lakh 16 DHH @ Rs 2.5Lakh X 16 DHHs= Rs..40.00 Lakh Total Budget Proposed for FY 2024-25 & 2025-26: Rs 64.00Lakh in each year GOI Norms :Rs 5.00 lakh per DHH
116	Implementation at CHC/SDH					82.80		82.80	
116.1	Dental Chair, Equipment			0.00		0.00		0.00	Background: 153 dental Chairs are already their at facility level and 296 are in process of procurement by OSMCL. As the requirement has already been saturated for 32 DHH ,32SDH and 375 CHC & 7 UCHC,there is no new proposal on this head.
116.2	Consumables for SDHs & CHCs	Per unit/ Annum	20000	0.20	414	82.80	414	82.80	Ongoing Activity Proposal for FY 2024-25 & 2025-26: @ Rs. 20,000/- per institution x 414 existing institutions (SDH-32+ CHCs& UCHC-382) Additional Dental Material & Instruments and consumables for the clinic

22/4
15/3/2024

S.No.	Scheme/ Activity	Unit of Measure	Unit Cost (Rs)	Unit Cost (Rs. Lakhs)	F.Y. 2024-25		F.Y. 2025-26		State's Remarks
					Quantity/ Target	Budget (Rs. Lakhs)	Quantity/ Target	Budget (Rs. Lakhs)	
117	Mobile Dental Units/Van								Not Proposed
118	State specific Initiatives and Innovations					19.83		21.43	
118.1	2 days orientation on National Oral Health at State level for MO Dental	30/batch	124000	1.24	1	1.24	1	1.24	Ongoing Activity: Present Status: 300 dentist were trained at SCB MCH , Cuttack . Proposal : State Govt. Sanctioned all position of Dentist at CHC level. 584 Out of which 374 are in-positioned. Vacancy of the rest positions will be recruited shortly through OPHC.Two batches proposed for balance 60 positions (374-300) . If recruitment process will complete in 23-24 , the funds will be proposed in Supplementary PIP 24-26. Batch Size: 30 State Load: 60 Total Batch 2024-25 & 2025-26: 1 batch each year (left out)
118.2	One day refresher training at State Level	30/batch	80000	0.80	5	4.00	7	5.60	Ongoing Activity Proposal: One day refresher training on NOHP at State Level State Load: 360 for 2 years Total Batch 2024-25: 5batches Target for 2025-26: 7 batches
118.3	IEC/BCC under NOHP								Observation of Oral Health Day on 20th March State Level: (before 7 days)
118.3.1	Mass Media Campaign for NOHP								
118.3.1.1	Advertisement in the DD & local channels	Per minute	171100	1.71	4	6.84	4	6.84	Timing: 1 minute per day for 4days per year as per I&PR rates
118.3.1.2	TV (Local channels)- Advertisement in the DD & local channels	Per minute	30000	0.30	0	0.00	0	0.00	
118.3.1.3	Advertisement through All India Radio	Per minute	60000	0.60	6	3.60	6	3.60	as per norms/state tariff
118.3.1.4	Advertisement through FM Channels & Community Radio	Per Advertisement	4354	0.04	70	3.05	70	3.05	as per norms/state tariff
118.3.2	State / District Level Observation	Lumpsum	110000	1.10	1	1.10	1	1.10	State level Observance along with media briefing
GRAND TOTAL						166.63		168.23	

D. B. S.
15/3/2024

NCD-8_NOHP_2024-26

Sl. No.	Name of the District	Budget Approved		Total
		2024-25	2025-26	
1	Angul	3.90	3.90	7.80
2	Balasore	6.10	6.10	12.20
3	Baragarh	5.90	5.90	11.80
4	Bhadrak	2.90	2.90	5.80
5	Bolangir	5.90	5.90	11.80
6	Boudh	2.50	2.50	5.00
7	Cuttack	6.70	6.70	13.40
8	Deogarh	2.30	2.30	4.60
9	Dhenkanal	3.90	3.90	7.80
10	Gajapati	3.10	3.10	6.20
11	Ganjam	8.90	8.90	17.80
12	Jagatsinghpur	3.70	3.70	7.40
13	Jajpur	4.90	4.90	9.80
14	Jharsuguda	2.70	2.70	5.40
15	Kalahandi	6.10	6.10	12.20
16	Kandhamal	5.50	5.50	11.00
17	Kendrapara	3.30	3.30	6.60
18	Keonjhar	6.30	6.30	12.60
19	Khurda	4.90	4.90	9.80
20	Koraput	5.70	5.70	11.40
21	Malkanagiri	3.10	3.10	6.20
22	Mayurbhanj	8.70	8.70	17.40
23	Nawarangpur	4.70	4.70	9.40
24	Nayagarh	3.90	3.90	7.80
25	Nuapada	2.70	2.70	5.40
26	Puri	5.70	5.70	11.40
27	Rayagada	4.90	4.90	9.80
28	Sambalpur	4.10	4.10	8.20
29	Subarnapur	2.70	2.70	5.40
30	Sundargarh	6.70	6.70	13.40
31	Capital Hospital, BBSR	1.50	1.50	3.00
32	RGH, Rourkella	1.50	1.50	3.00
33	SCB MCH, Cuttack	1.24	1.24	2.48
34	MKCG, MCH Berhampur	0.00	0.00	0.00
35	VIMSAR, MCH Burla	0.00	0.00	0.00
36	SVPPGIP, Cuttack	0.00	0.00	0.00
37	Bhubaneswar CHS	0.80	0.80	1.60
38	Cuttack CHS	0.40	0.40	0.80
39	Sambalpur CHS	0.00	0.00	0.00
40	Berhampur CHS	0.00	0.00	0.00
41	Rourkella CHS	0.20	0.20	0.40
42	State	18.59	20.19	38.78
Total		166.63	168.23	334.86

2.2/24
15/2/24



NHM PIP

2024-26

Programme Implementation Plan

NCD-9
NPPC

NCD-9_NPPC_Odisha

S.No.	Scheme/ Activity	Approval 2024-26							State's Remarks
		Unit of Measure	Unit Cost (Rs)	Unit Cost (Rs. Lakhs)	F.Y. 2024-25		F.Y. 2025-26		
					Quantity/ Target	Budget (Rs. Lakhs)	Quantity/ Target	Budget (Rs. Lakhs)	
119	Implementation of NPPC					177.60		177.60	
119.1	Facility based Services			-		-			
119.1.1	Palliative Care Unit at facility level								Progress overview Facility Based interventions- 10 bedded palliative care wards at all DHHs are functional- Funded under State Budget. No additional budget proposed.
119.2	Home Based Palliative Care Unit					177.60		177.60	
119.2.1	Training & Capacity Building			-					Cost Norm: Maximum of Rs. 2.00 lakhs per district X 30 Districts = Rs.60.00 lakhs as per guidelines for District level Training). Budget Proposed is Rs. 27.60 lakhs only for both the trainings for MO and CHOs Background: Palliative Care services are imperative to alleviate the suffering of elderly persons, and persons suffering from Cancers, Paralysis, stroke or other chronic conditions. Under National Program for Palliative care (NPPC), palliative care is provided in 6 bedded Palliative Care units, in all DHH. Capacity building of all categories of health staff is important for successful implementation of Programme activities under NPPC. Current Status: A total of 176 numbers of Medical Officers, Nursing Officers, Consultants, Physiotherapists and Paramedical staff have undergone training (ToT) on Facility based and Home-based palliative care at Karunashray Hospice Trust Bengaluru. Further 40 Urban Medical Officers and Program Managers trained on Facility based and Home-based Palliative Care at Karunashray Bhubaneswar. Proposal: It is now envisaged to train Medical Officers, Nursing Officers, Physiotherapists and Paramedical staff from Block level on Facility based and Home-based palliative care, to provide services at ground level. The funds proposed for CHO.
119.2.2.1	Training of MO	30/ batch	30000	0.30	20	6.00	20	6.00	New Activity One day refresher training and Skill development training for 1412 PHC/UPHC HWC MO on palliative care at district level Batch Size-30, 1412/30 = 47 batches No of batch-FY2024-25-20 batches No of batch-FY2025-26-20 batches

D. B. G.
15/8/2024

S.No.	Scheme/ Activity	Unit of Measure	Unit Cost (Rs)	Unit Cost (Rs. Lakhs)	F.Y. 2024-25		F.Y. 2025-26		State's Remarks
					Quantity/ Target	Budget (Rs. Lakhs)	Quantity/ Target	Budget (Rs. Lakhs)	
119.2.2.2	Training of CHO	30/ batch	27000	0.27	80	21.60	80	21.60	New Activity One day refresher training and Skill development training for 4810 in position CHOs at SC HWC on palliative care at district level Batch Size-30, 4810/30 = 160 batches No of batch-FY2024-25-80 batches No of batch-FY2025-26-80 batches
119.2.2	Other Miscellaneous cost for Home Based Palliative Care	Per District	500000	5.00	30	150.00	30	150.00	Cost Norm: As per Guidelines, Budget under following components are proposed for Home Based Palliative Care: a) Mobility Support, b) Travel, c) IEC for awareness in community, d) Health Education materials for Care givers , e) Formats and referral cards, f) Consumables, Drugs if any , g) Communication , h) Stationeries and Miscellaneous etc. (Maximum Budget allowed as per guidelines is Rs. 8.00 lakhs per district 30 districts= Rs. 240.00 lakhs) Total Budget proposed is Rs. 150.00 lakhs only



NCD-9_NPPC_2024-26

Sl. No.	Name of the District	Budget Approved		Total
		2024-25	2025-26	
1	Angul	5.54	5.54	11.08
2	Balasore	6.11	6.11	12.22
3	Baragarh	6.11	6.11	12.22
4	Bhadrak	6.11	6.11	12.22
5	Bolangir	5.84	5.84	11.68
6	Boudh	5.27	5.27	10.54
7	Cuttack	6.38	6.38	12.76
8	Deogarh	5.27	5.27	10.54
9	Dhenkanal	5.84	5.84	11.68
10	Gajapati	5.54	5.54	11.08
11	Ganjam	7.22	7.22	14.44
12	Jagatsinghpur	5.84	5.84	11.68
13	Jajpur	6.11	6.11	12.22
14	Jharsuguda	5.57	5.57	11.14
15	Kalahandi	6.11	6.11	12.22
16	Kandhamal	6.11	6.11	12.22
17	Kendrapara	5.81	5.81	11.62
18	Keonjhar	6.38	6.38	12.76
19	Khurda	6.11	6.11	12.22
20	Koraput	6.11	6.11	12.22
21	Malkanagiri	5.27	5.27	10.54
22	Mayurbhanj	7.22	7.22	14.44
23	Nawarangpur	5.81	5.81	11.62
24	Nayagarh	5.54	5.54	11.08
25	Nuapada	5.27	5.27	10.54
26	Puri	6.11	6.11	12.22
27	Rayagada	5.81	5.81	11.62
28	Sambalpur	5.54	5.54	11.08
29	Subarnapur	5.27	5.27	10.54
30	Sundargarh	6.38	6.38	12.76
31	Capital Hospital, BBSR	0.00	0.00	0.00
32	RGH, Rourkella	0.00	0.00	0.00
33	SCB MCH, Cuttack	0.00	0.00	0.00
34	MKCG, MCH Berhampur	0.00	0.00	0.00
35	VIMSAR, MCH Burla	0.00	0.00	0.00
36	SVPPGIP, Cuttack	0.00	0.00	0.00
37	Bhubaneswar CHS	0.00	0.00	0.00
38	Cuttack CHS	0.00	0.00	0.00
39	Sambalpur CHS	0.00	0.00	0.00
40	Berhampur CHS	0.00	0.00	0.00
41	Rourkella CHS	0.00	0.00	0.00
42	State	0.00	0.00	0.00
Total		177.60	177.60	355.20

2.2/4
15/2/24



NHM PIP

2024-26

Programme Implementation Plan

NCD-10
NPPCF

NCD-10_NPPCF_Odisha

S.No.	Scheme/ Activity	Approval 2024-26							State's Remarks
		Unit of Measure	Unit Cost (Rs)	Unit Cost (Rs. Lakhs)	F.Y. 2024-25		F.Y. 2025-26		
					Quantity/ Target	Budget (Rs. Lakhs)	Quantity/ Target	Budget (Rs. Lakhs)	
	Total NPPCF					9.00		9.00	
120	Implementation of NPPCF					9.00		9.00	The NPPCF Programme is focusing in three districts of the state, namely Nuapada, Nayagarh and Angul.
120.1	Recurring Grant-in-aid (For newly selected districts): Medical Management including Treatment, surgery and rehab			-					To be met out of State budget
120.2	Recurring Grant-in-aid (For ongoing selected districts): Medical Management including Treatment, surgery and rehab			-					To be met out of State budget
120.3	Grant-in-aid (For newly selected districts under NPPCF): Laboratory Diagnostic facilities	Per District	400000	4.00		0.00		0.00	New districts: Kalahandi and Bolangir districts will be added in the current year. Ionometre and Auxiliary equipments will be procured for water testing to estimate fluoride level in water.
120.4	Grant-in-aid (For ongoing selected districts under NPPCF): Laboratory Diagnostic facilities	Per District	400000	4.00		0.00		0.00	Dropped as per NPCC Recommendation Proposal for procurement of diagnostics equipments like ionometre in three districts, which are not functional and cannot be repaired. Budget to be met out of State Budget
120.5	Training & Capacity Building							0.00	Dropped as per NPCC Recommendation
120.5.1	Two Days Training of Medical Officers at State Level for treatment with supplement / referral for surgery / management at DHH level / Physiotherapy	Per Batch	97875	0.98		0.00		0.00	State level training Training - 2 days Batch size - 30
120.5.2	Training of Lab Technicians at NIN, Hyderabad on water and urine testing for fluosis.	Per LT	50000	0.50		0.00		0.00	Training at NIN Hyderabad for two newly selected districts
120.5.3	Training of RBSK team members for improving School level screening for fluorosis	Per batch	29000	0.29		0.00		0.00	District level training Training - 1 days Batch size - 30
120.5.4	Consumables and transportation Cost of urine samples for diagnosis of suspected cases among children	Lumpsum	100000	1.00		0.00		0.00	To be met out of 15th FC fund
120.6	IEC/BCC			0.00				0.00	
120.6.1	IEC/ Health Education and Publicity including printing	Per District	300000	3.00	3	9.00	3	9.00	Revised as per NPCC Recommendation
120.7	Printing activities			0.00		0.00		0.00	Not proposed this year
120.8	Planning & ME			0.00		0.00		0.00	To be met out of State budget

D. B. Singh
15/3/2024

NCD-10_NPPCF_2024-26

Sl. No.	Name of the District	Budget Approved		Total
		2024-25	2025-26	
1	Angul	3.00	3.00	6.00
2	Balasore			0.00
3	Baragarh			0.00
4	Bhadrak			0.00
5	Bolangir			0.00
6	Boudh			0.00
7	Cuttack			0.00
8	Deogarh			0.00
9	Dhenkanal			0.00
10	Gajapati			0.00
11	Ganjam			0.00
12	Jagatsinghpur			0.00
13	Jajpur			0.00
14	Jharsuguda			0.00
15	Kalahandi			0.00
16	Kandhamal			0.00
17	Kendrapara			0.00
18	Keonjhar			0.00
19	Khurda			0.00
20	Koraput			0.00
21	Malkanagiri			0.00
22	Mayurbhanj			0.00
23	Nawarangpur			0.00
24	Nayagarh	3.00	3.00	6.00
25	Nuapada	3.00	3.00	6.00
26	Puri			0.00
27	Rayagada			0.00
28	Sambalpur			0.00
29	Subarnapur			0.00
30	Sundargarh			0.00
31	Capital Hospital, BBSR			0.00
32	RGH, Rourkella			0.00
33	SCB MCH, Cuttack			0.00
34	MKCG, MCH Berhampur			0.00
35	VIMSAR, MCH Burla			0.00
36	SVPPGIP, Cuttack			0.00
37	Bhubaneswar CHS			0.00
38	Cuttack CHS			0.00
39	Sambalpur CHS			0.00
40	Berhampur CHS			0.00
41	Rourkella CHS			0.00
42	State			0.00
Total		9.00	9.00	18.00



NHM PIP

2024-26

Programme Implementation Plan

NCD-11
NPPCD

NCD-11_NPPCD_Odisha

S.No.	Scheme/ Activity	Approval 2024-26							State's Remarks
		Unit of Measure	Unit Cost (Rs)	Unit Cost (Rs. Lakhs)	F.Y. 2024-25		F.Y. 2025-26		
					Quantity/ Target	Budget (Rs. Lakhs)	Quantity/ Target	Budget (Rs. Lakhs)	
	Total NPPCD					37.95		17.65	
121	Screening of Deafness					24.80		0.00	NPPCD programme is being implemented in all 30 districts .In the year 2022-23 ,20631 person screened for hearing impairment at DHH level. Hearing aids are distributed to both RBSK and Adult cases.
121.1	Procurement of bio-medical and other Equipment: NPPCD								Ongoing activity
121.1.1	Procurement of equipment	Per HWC	20000	0.20	124	24.80		0.00	Unit cost Revised as per NPCC Recommendation Background: 1. Provisioned for DHH Deafness Wing: All DHHs have been equipped during 2018-19 with the funding under NHM.(Otoscope,Audio meter(Pure tone & impedance),OAE machine, ENT Examination set) and procured through OSMCL. 2. Provisioned of EIF for PHC HWCs/UPHC HWC: a) 565 PHCs have been covered during 2020-21, b) In 2022-23 for 400 PHC HWCs ,c) In 2023-24: PHC HWCs - 323 (total 1288 PHC HWC covered) 3. All CHC/SDH have been equipped during 2021-22 with the funding under NHM.(375 CHCs & 32 SDHs) (Head light, Ear Speculas , Ear Syringes , Jobson Horne Probes d) Tuning forks of 256, 512, 1024 Hz. e) otoscope Approved for FY 2024-25 : Provisioned for rest 124 PHC HWCs& UPHC for EIF (Total HWC 1412-1288) @ Rs. 20000/- per HWC Equipment/ instrument to be procured- a) Ear Speculas b) Ear Syringes c) Jobson Horne Probes d) Tuning forks of 256, 512, 1024 Hz. e) otoscope. Proposal for FY 2025-26: Not proposed
121.1.2	Any other equipment (please specify)			0.00		0.00		0.00	
122	Management of Deafness					4.00		4.00	
122.1	Congenital Deafness -for supply of digital & programmable hearing aids	Per Case	8000	0.08		0.00		0.00	Dropped as per NPCC Recommendation
122.2	IEC activities								Ongoing activity
122.2.1	Mass Media	Per Adv.	100000	1.00	4	4.00	4	4.00	Advertisement for service Coverage in Print media
122.2.2	Mid Media Interventions							-	
122.2.3	Day celebration : World Hearing Day(3rd March)							-	

D. S. Singh
15/3/2024

S.No.	Scheme/ Activity	Unit of Measure	Unit Cost (Rs)	Unit Cost (Rs. Lakhs)	F.Y. 2024-25		F.Y. 2025-26		State's Remarks
					Quantity/ Target	Budget (Rs. Lakhs)	Quantity/ Target	Budget (Rs. Lakhs)	
123	State Specific Initiatives					9.15		13.65	
123.1	Trainings at District Hospital								Progress: 3days training of ENT surgeons & 2 days training of Audiologists have been completed
123.1.1	Two days refresher training of ENT doctors & Audiologist	30batch	140000	1.40		0.00	2	2.80	Level of training: State level Batches: 2 (One for Audiologist & One for ENT) Load of 2024-25: Not proposed Load of 2025-26: 2 batches proposed
123.1.2	One day sensitization training of Pediatrician & Obstetrician	30/ Batch	85000	0.85		0.00	2	1.70	Level of training: State level Load of 2024-25: Not proposed Load of 2025-26: 2 batches (One for Pediatrician & One for Obstetrician)
123.1.3	Trainings at CHC/Sub-Divisional Hospital	20/ Batch	20000	0.20	33	6.60	33	6.60	One day district level Training of Medical Officers on common ENT services & hearing AID: One batch per district (one batch for small districts & 2 batch for 3 bigger districts) with batch size of 20 participant. Load of 2024-25: 33 batches Load of 2025-26: 33 batches
123.2	Trainings at PHC								To be met out of HWC budget
123.3	Any other (please specify)								
123.3.1	One month hands on training on Functional Endoscopic Sinus Surgery (FESS) of ENT Specialist	Per batch	255000	2.55	1	2.55	1	2.55	Ongoing activities: Status: One month hands on training on Functional Endoscopic Sinus Surgery (FESS) of ENT Specialist is a highly essential training for better service delivery for ENT patients as decided by technical committee. Accordingly one batch completed in FY 21-22 and 2 batches was completed in FY 2023-24 in Dept of ENT, AIIMS, Bhubaneswar. 6 NOS of ENT spl from DHH Khordha, Capital Hospital, Keonjhar, Sundergarh, Bolangir district. Approved for FY 2024-25 & 2025-26: 1 batch in each year 1. One month hands on training on Functional Endoscopic Sinus Surgery (FESS) of ENT Specialist at SCB MCH, Cuttack / AIMS Bhubaneswar 2.Hands on training on Functional Endoscopic Sinus Surgery (FESS) of ENT Specialist at SCB MCH, Cuttack / AIMS Bhubaneswar at integrated manner as both of the training are similar in nature. Batch Size- 2 ENT Spl, Duration- 30 days Load of 2024-25: 1 batch Load of 2025-26: 1 batch
123.3.2	One month hands on training on Micro ear Surgery (Tympanoplasty & Mastoidectomy) of ENT Specialist	Per batch	255000	2.55		0.00		0.00	Integrated with FESS of ENT Training.
GRAND TOTAL						37.95		17.65	

D. B. / 15/3/2024

NCD-11_NPPCD_2024-26

Sl. No.	Name of the District	Budget Approved		Total
		2024-25	2025-26	
1	Angul	0.40	0.20	0.60
2	Balasore	1.00	0.20	1.20
3	Baragarh	0.80	0.20	1.00
4	Bhadrak	0.80	0.20	1.00
5	Bolangir	0.60	0.20	0.80
6	Boudh	0.20	0.20	0.40
7	Cuttack	3.00	0.20	3.20
8	Deogarh	0.20	0.20	0.40
9	Dhenkanal	0.40	0.20	0.60
10	Gajapati	0.40	0.20	0.60
11	Ganjam	2.00	0.40	2.40
12	Jagatsinghpur	0.40	0.20	0.60
13	Jajpur	0.80	0.20	1.00
14	Jharsuguda	0.80	0.20	1.00
15	Kalahandi	0.40	0.20	0.60
16	Kandhamal	0.40	0.20	0.60
17	Kendrapara	0.40	0.20	0.60
18	Keonjhar	0.80	0.20	1.00
19	Khurda	5.20	0.20	5.40
20	Koraput	1.00	0.20	1.20
21	Malkanagiri	0.40	0.20	0.60
22	Mayurbhanj	1.20	0.40	1.60
23	Nawarangpur	0.40	0.20	0.60
24	Nayagarh	0.20	0.20	0.40
25	Nuapada	0.20	0.20	0.40
26	Puri	1.20	0.20	1.40
27	Rayagada	0.80	0.20	1.00
28	Sambalpur	1.60	0.20	1.80
29	Subarnapur	0.20	0.20	0.40
30	Sundargarh	3.00	0.40	3.40
31	Capital Hospital, BBSR	0.00	0.00	0.00
32	RGH, Rourkella	0.00	0.00	0.00
33	SCB MCH, Cuttack	0.00	0.00	0.00
34	MKCG, MCH Berhampur	0.00	0.00	0.00
35	VIMSAR, MCH Burla	0.00	0.00	0.00
36	SVPPGIP, Cuttack	0.00	0.00	0.00
37	Bhubaneswar CHS	1.20	0.00	1.20
38	Cuttack CHS	1.00	0.00	1.00
39	Sambalpur CHS	0.00	0.00	0.00
40	Berhampur CHS	0.00	0.00	0.00
41	Rourkella CHS	0.00	0.00	0.00
42	State	6.55	11.05	17.60
Total		37.95	17.65	55.60



NHM PIP

2024-26

Programme Implementation Plan

**National
Urban Health
Mission**

Health System Strengthening (HSS) - Urban

S.No.	Scheme/ Activity	Approval in 2024-26							
		Unit of Measure	Unit Cost (Rs)	Unit Cost (Rs. Lakhs)	FY 2024-25		FY 2025-26		State's Remarks
					Quantity/ Target	Budget (Rs. Lakhs)	Quantity/ Target	Budget (Rs. Lakhs)	
Total Health System Strengthening (HSS) - Urban						8682.03		7853.81	
127	Development and operations of Health & Wellness Centers - Urban					0.00		23.20	
127.1	Multiskilling activities of Health Service Providers at Health & Wellness Centres (H &WC)	Per ANM	4000	0.04	0	0.00	580.00	23.20	Background: Revised as per NPCC Recommendation. 548 MPWs from Urban HWCs will be imparted refresher training on expanded package of services. Proposal - 4 Days Refresher Training of MPWs (F) on newer programmatic needs as per the 12 package od services will be given once in two years. Budget: @ Rs.4000 (Rs.1000 per person/Day X 4 Days) per HWCs for 580 HW (F) Rs.4000 X 580 = Rs.23,20,000/-
127.2	Drugs & Supplies for Health & Wellness Centres (H&WC)								Are being met out of state budget & XV-FC
127.3	IT equipment for Health & Wellness Centres (H&WC)								Requirements of IT equipment have been satuarated as per need from previous year
127.4	Asha incentives for Ayushman Bharat Health & Wellness Centers (H&WC)								Projected under CPHC (Rural Component)
128	Wellness activities at HWCs- Urban					106.72		106.72	
128.1	Yoga Sessions at UPHCs	Per session	500	0.005	13920	48.72	13920.00	48.72	Ongoing Activity: Yoga Sessions at UPHCs Revised as per NPCC Recommendation. Norms : At least 10 sessions are to be conducted per month at each UPHC HWC Approved 2024-26 Rs.5000/- per HWC per month. Sessions per UPHC per month = 10 Session Total Sessions = 116 UPHC X 10 Sessions x 12 Month = 13920 Session Budget Proposed 2024-26 = 13920 Session x Rs 500/- = Rs.69,60,000- Budgeted : 70% as may not be conducted as per mandate
128.2	IEC activities for Health & Wellness centre (H&WC)	Per HWC	50000	0.5	116	58.00	116.00	58.00	Ongoing Activity: Approval for 2024-26 1- IEC at HWC @ Rs.50,000/- Per UPHC for 116 UPHC as per GOI Norm for taking up wellness activities as per annual calendar. (Rs.50,000 x 116 UPHC = Rs.58,00,000/-)
129	Teleconsultation facilities at HWCs-Urban					11.60		11.60	
129.1	Miscellaneous cost	Per HWC							Computer and accessories have already been procured as per the to all UPHC HWCs
129.2	Internet connectivity charges	Lumpsum	10000	0.1	116	11.60	116.00	11.60	Approval for 2024-26 Proposed for IT support for strengthening tele consultation services at UPHC Level: = Rs. 10000/- x 116 UPHC) =Rs11,60,000/-

S.No.	Scheme/ Activity	Approval in 2024-26							
		Unit of Measure	Unit Cost (Rs)	Unit Cost (Rs. Lakhs)	FY 2024-25		FY 2025-26		State's Remarks
					Quantity/ Target	Budget (Rs. Lakhs)	Quantity/ Target	Budget (Rs. Lakhs)	
130	ASHA (including ASHA Certification and ASHA benefit package)					83.77		84.76	There are 2160 nos. of ASHAs in 47 cities / towns. Status 2024-26 In the meantime, 60 nos.of ASHA have been added from Rural due to merger of Rural towns / subcentre with urban areas. Additional 131 nos. of ASHA in 15 Cities / Towns are proposed due to expansion of slums and to cater the peri urban areas / other high priority areas. Total ASHA for 2024-25 is 2160+ 60+131 = 2351 in 50 Cities / Towns.
130.1	ASHA incentive for regular MAS meeting	Per Month	100	0.001	3407	40.88	3489.00	41.87	Ongoing Activity : Incentive of Rs 100/- for facilitating MAS meeting & update the required records. No of existing MAS 3407.
130.2	ASHA incentive for supporting for Ward Kalyan Samiti Meeting.	Per Month	150	0.0015	2351	42.32	2351.00	42.32	Ongoing Activity : Rs 150/- for Sharing of local issues for discussion in Ward Kalyan Samiti meeting & updation of Swasthya Kantha (Health Bulletin Board) Approval for 2024-26 = 2351 ASHA. (Including New ASHA) X 150 X 12m = Rs 42,31,800/-.
130.3	Special incentive for ASHAs for preventive action during special events (i.e. Car festival)	Per ASHA	1000	0.01	57	0.57	57.00	0.57	Ongoing Activity as proposed last year: Special incentive for ASHAs for preventive action during special events (i.e. Car festival) @ Rs. 1,000/- per ASHA for 57 ASHAs for Puri town
131	MAS					0.00		94.20	There are 3407 nos of MAS have been formed across 50 Cities. 82 nos of additional MAS shall be formed in 2024-26 at 13 Cities /Towns due to expansion of Slums.
131.1	Field Level Training (Refresher) for MAS members	Per MAS	2700	0.027		0.00	3489.00	94.20	Ongoing Activity : Field Level Training (Refresher) of MAS Batch Size - 30 participants Duuration - 2 days Unit Cost = Rs2,700/- per MAS No of MAS = 3489 Approval for 2025-26 = 3489 MAS X Rs2,700/- = Rs. 94,20,300/-
132	JAS					3.48		3.48	JAS formed in 114 UPHCs out of 116 UPHCs till Jun'2023. The remiaining 2 nos. of JAS shall be formed by December 2023.
132.1	Training/ Orientation of JAS	Per RKS	3000	0.03	116	3.48	116.00	3.48	Ongoing Activity: Refresher training has been proposed for all 116 UPHCs Batch size: 15-20 members per JAS. Duuration - 1 day Unit cost @ Rs. 3,000/- per JAS Total Budget 2024-25 = 116 x 3000 = Rs.3,48,000/- Total Budget 2025-26 = 116 x 3000 = Rs.3,48,000/-
133	RKS					0.35		0.35	Untied fund for UPHCs / UCHCs are proposed under Old FMR Code HSS(U).9 - Untied Grants- 149

D. B. / 15/8/2024

S.No.	Scheme/ Activity	Approval in 2024-26							State's Remarks
		Unit of Measure	Unit Cost (Rs)	Unit Cost (Rs. Lakhs)	FY 2024-25		FY 2025-26		
					Quantity/ Target	Budget (Rs. Lakhs)	Quantity/ Target	Budget (Rs. Lakhs)	
133.1	Training/ Orientation of RKS	Per RKS	5000	0.05	7	0.35	7.00	0.35	Ongoing Activity: Refresher training has been proposed for all 7 UCHCs Batch size: 25-30 members per RKS. Duaration - 1 day Unit cost @ Rs. 5,000/- per RKS Approved Budget 2024-25 = 7 x 5000 = Rs.35,000/- Approved Budget 2025-26 = 7 x 5000 = Rs.35,000/-
134	Outreach activities					172.77		172.77	Foucus of outreach activity are on Organization of UHND sessions, (50 Cities) camp at Cities without UPHCs (5 Cities) and regualr field visit by ANMs
134.1	UHND Sessions in the NUHM Cities/towns	Per session	250	0.0025	4640	125.28	4640.00	125.28	Ongoing Activity: for 50 NUHM Cities/ towns Session Planned: 8 Session Per Month per ANM Unit cost - Rs. 250/- per session No of UHND Session pm = 4640 UHNDs (580 ANMs x 8 Session P.M) Approval 2024-25 = 4640 Session x Rs250/- x 12m = Rs1,39,20,000.00 (Budgeted 90%) Rs1,25,28,000.00 Approval 2025-26 = 4640 Session x Rs250/- x 12m = Rs1,39,20,000.00 (Budgeted 90%) Rs1,25,28,000.00
134.2	UHND in other ULB towns	Per session	100	0.001	592	6.39	592.00	6.39	Ongoing Activity: Session Organizing cost Targeted on ULB not covered under NUHM Cties / Towns 65 other ULBs. (Session cost proposed as per rural VHND session Unit cost) Total other ULB towns : 65 Session Cost of 34 other ULB towns covered under Rural VHND cost Total ANM available in remaining 31 other ULB towns : 74 Nos. Total expected Session: 74 x 8 Nos. = 592 Nos. Budget approved 2024-25 & 2025-26 : Rs.100/- per session x 592 sessions x 12 = Rs.7,10,400/- (Budgeted 90%)
134.3	Mobility support for ANM/LHV	Per ANM Per Annum	6000	0.06	580	27.84	580.00	27.84	Ongoing Activity: Budgeted Rs.500/- per ANMX 12 months = Rs. 6000 per ANM. Budget Approved 2024-25 & 2025-26 = 580 ANM X Rs.6000/- = Rs.34,80,000/- Budgeted: 80% as beacuse of existing vacancy. Deliverables: Conducting all fixed day sessions and assure at least 4 Days home visit in a month.
134.4	Special outreach camps	Per City per month	10000	0.1	5	6.00	5.00	6.00	Ongoing Activity: Special outreach camps ` proposed in 5 Towns where UPHCs/ MHUs are not proposed Unit Cost = Rs.10,000 P.M per camp Budget Approved 2024-25 & 2025-26 = Rs10,000/- x 12m x 5 Cities = Rs6,00,000.00



S.No.	Scheme/ Activity	Approval in 2024-26							
		Unit of Measure	Unit Cost (Rs)	Unit Cost (Rs. Lakhs)	FY 2024-25		FY 2025-26		State's Remarks
					Quantity/ Target	Budget (Rs. Lakhs)	Quantity/ Target	Budget (Rs. Lakhs)	
134.5	Health check up of sanitary workers (City With UPHC)	Per UPHC	6000	0.06	116	6.96	116.00	6.96	Ongoing Activity: Budgeted Rs.3000/- per Camp per UPHC for 116 UPHCs Annual 2 camps shall be organised for the sanitary workers in the month of July & Feb. Approved budget 2024-25 & 2025-26 = 116 UPHC X Rs3000/- x 2 Camp = Rs6,96,000.00
134.6	Health check up of sanitary workers (City Without UPHC)	Per City	6000	0.06	5	0.30	5.00	0.30	Ongoing Activity: 5 NUHM towns are not having UPHCs. However sanitary workers are working in the ULBs. Hence health Checkup Camp for sanitary workers are working in the ULBs are proposed and attached to any of the existing health facility. Budgeted Rs.3000/- per camp per Towns without UPHC for 5 Towns Annual 2 camps shall be organised for the sanitary workers in the month of July & Feb. Approved budget 2024-25 & 2025-26 = 5 City X Rs3000/- x 2 Camp = Rs30,000.00
134.7	Mobile Medical Units (MMU) / Mobile Health Units (MHU)	Per MHU P.a		0	9	0.00	9.00	0.00	Revised as per NPCC Recommendation. Proposed Under HSS-7 182-MHU
135	Mapping of slums and vulnerable population								As there is no new proposal for inclusion of new cities hence not proposed. Vulnerability Mapping of existing cities have been completed.
136	Other Community Engagement Components					327.12		329.16	
136.1	MAS Convention (City Level)	Per City	140000	1.4	5	7.00	5.00	7.00	Ongoing Activity: Background: Annual event for sharing of ideas, experiences and best practices and to felicitate the best performing MAS MAS Convention (City Level) MAS convention: Rs. 1.40 lakhs per city Budget Approved 2024-25 & 2025-26 = Rs1,40,000/- x 5 MCs = Rs.7.00 lakhs
136.2	MAS Convention (District Level)	Per City	11500	0.115	45	5.18	45.00	5.18	Ongoing Activity: MAS Convention (District Level) MAS convention: Rs. 11,500/- per non-corporation cities x 45 cities/ towns Budget Approved 2024-25 & 2025-26 = Rs11,500/- x 45 Cities = Rs.5, 17,500/-
136.3	Award to better performing MAS	Per MAS	3000	0.03	1362	40.86	1395.00	41.85	Ongoing activity: Awards given to MAS as per grading (Details guideline at annexure) Budget Approved 2024-25 - Rs. 3,000/- x 1362 MAS (40% of 3407 MAS) = Rs.40,86,000/- Budget Approved 2025-26 - Rs. 3,000/- x 1395 MAS (40% of 3489 MAS) = Rs.41,85,000/-



S.No.	Scheme/ Activity	Approval in 2024-26							
		Unit of Measure	Unit Cost (Rs)	Unit Cost (Rs. Lakhs)	FY 2024-25		FY 2025-26		State's Remarks
					Quantity/ Target	Budget (Rs. Lakhs)	Quantity/ Target	Budget (Rs. Lakhs)	
136.4	Monitoring, supportive supervision & quarterly review meeting of MAS	Per MAS/Per Qtr	400	0.004	3407	43.61	3489.00	44.66	Ongoing activity: Budgeted for Monitoring, supportive supervision& quarterly review meeting of MAS Cost per MAS per Qtr in PIP 2022-24 = Rs.400/- Budget Approved 2024-25 = 3407 (Functional MAS) x 4 qtr x Rs.400/- =Rs.54,51,200/- x 80% = Rs43,60,960/- Budget Approved 2025-26 = 3489 MAS x 4 qtr x Rs.400/- =Rs.55,82,400/- x 80% = Rs44,65,920/- Budgeted 80%
136.5	City Coordination Committee	Per Meeting/ per qr.	3000	0.03	14	1.68	14.00	1.68	Ongoing Activity: Quarterly Meeting Proposed in 14 Cities / Towns (5 Corporation cities + 9 other cities with more than 2 Nos. UPHC) Unit Cost = Rs3000/- per Meeting. Budget Approved 2024-25 & 2025-26 = Rs.3000/- x 4 qrs. X 14 = Rs.1,68,000/-
136.6	IEC/ BCC activities under NUHM	Lump Sum	27350000	273.5	1	218.80	1.00	218.80	Ongoing Activity: Budget Proposed as per the 2021 Population: Cost norm - Rs.5/- per person & total urban population 54.7 lakhs say 55 lakhs for all 50 cities. Detail activity breakup communicated separately Budgeted 80% looking into expenditure trend
136.7	Printing of registers (MAS) Guidelines, Forms & Formats (CBAC, CAH, MAS Grading Format) etc.	Lump Sum	1000000	10	1	10.00	1.00	10.00	Ongoing Activity: Printing of registers (MAS) Guidelines, Forms & Formats (CBAC, CAH, MAS Grading Format) etc. (proposed as approved last year)
137	Urban PHCs					1253.86		146.47	
137.1	Mobility support for UPHCs	Lump Sum	24000	0.24	116	27.84	116.00	27.84	Ongoing Activity: Mobility support for strengthening supportive supervision & Montoring: Unit Cost = Rs2000/- per month per UPHC No of UPHC = 116 Approved budget 2024-25 & 2025-26 = Rs. 2000/- p.m X 12m x 116 UPHC = Rs. 27,84,000/-
137.2	Office Expenses for UPHCs	Lump Sum	60000	0.6	116	69.60	116.00	69.60	Ongoing Activity: Office Expenses for report returns & review etc. Unit Cost = Rs5000/- per month per UPHC No of UPHC = 116 Approved budget 2024-25 & 2025-26 = Rs. 5000/- p.m X 12m x 116 UPHC = Rs. 69,60,000/-

D. B. / 15/3/2024

S.No.	Scheme/ Activity	Approval in 2024-26							
		Unit of Measure	Unit Cost (Rs)	Unit Cost (Rs. Lakhs)	FY 2024-25		FY 2025-26		State's Remarks
					Quantity/ Target	Budget (Rs. Lakhs)	Quantity/ Target	Budget (Rs. Lakhs)	
137.3	Rent for UPHC	Lumsum	2880000	28.8	1	28.80	1.00	24.00	Cost proposed in Ongoing Rate:- Total UPHCs = 116 UPHCs approved in rented building 2024-25 = for 12 UPHCs UPHCs approved in rented building 2025-26 = for 10 UPHCs Approved Cost = Rs 20,000/- Per UPHC per Month Budget Approved 2024-25 = Rs20,000 x 12 UPHC x 12 Month = Rs.28,80,000/- Budget Approved 2025-26 = Rs20,000 x 10 UPHC x 12 Month = Rs.24,00,000/-
137.4	Ongoing/Spillover Works	Lumsum	72600000	726	1	726.00		0.00	Details at Civil Annexure
137.5	Upgradation of UPHC	Lumsum	40162000	401.62	1	401.62		0.00	Details at Civil Annexure
137.6	One day orientation of WKS at district/city level	Per WKS	1450	0.0145		0.00	1147.00	16.63	Batch Size -For 20-25 members Unit cost - Rs. 1450/- per WKS Budget Approved 2025-26 = Rs. 1450/- x 1147 WKS = Rs. 16,63,150/-
137.7	Three days training of Public Health Manager on health care services delivery at state level	Per Participant	5000	0.05		0.00	45.00	2.25	No. of person - 45 Cost per participant = Rs.5,000/- Budget Approved 2025-26 = 45 Participant x Rs.5,000/-= Rs. 2,25,000/-
137.8	Training / orientation on HMIS/ICT	Per Participant	5000	0.05		0.00	123.00	6.15	1. Three days refresher training of Data Assistant cum Accountant on Finance and Data management at state level No. of person - DAA- 123 Cost per Participant - Rs. 5,000/- Budget Approved 2025-26 = Rs.5,000/- x 123 Person = Rs. 6,15,000/-
138	Urban CHCs and Maternity Homes					12.60		12.60	
138.1	Mobility support for UCHCs	Lump Sum	60000	0.6	7	4.20	7.00	4.20	Ongoing Activity: Mobility support for strengthening supportive supervision: UHC = 7 Unit Cost = Rs 5000/- Budget Approved 2024-25 & 2025-26 = Rs.5000/- p.m per UHC x 12 months x 7 UHC = Rs.4,20,000/-
138.2	Office Expenses for UCHCs	Lump Sum	60000	0.6	7	4.20	7.00	4.20	Ongoing Activity: Office Expenses for report returns review etc. UHC = 7 Unit Cost = Rs 5000/- Budget Approved 2024-25 & 2025-26 = Rs.5000/- p.m per UHC x 12 months x 7 UHC = Rs.4,20,000/-



S.No.	Scheme/ Activity	Approval in 2024-26							
		Unit of Measure	Unit Cost (Rs)	Unit Cost (Rs. Lakhs)	FY 2024-25		FY 2025-26		State's Remarks
					Quantity/ Target	Budget (Rs. Lakhs)	Quantity/ Target	Budget (Rs. Lakhs)	
138.3	Supplies for facilities other than AB-HWCs (including UPHCs, UCHCs, Maternity Homes, etc)	Per UCHC per annum	60000	0.6	7	4.20	7.00	4.20	Ongoing Activity as proposed last year Diagnostic Consumables for UCHCs: 7 UCHC for 12 months. UCHC = 7 Unit Cost = Rs 5000/- Budget Approved 2024-25 & 2025-26 = Rs.5000/- p.m per UCHC x 12 months x 7 UCHC = Rs.4,20,000/-
139	Quality Assurance Implementation & Mera Aspataal					170.55		113.22	Background: 1 - Quality Ceritication of UPHCs Total UPHCs = 116 NQAS Certified =25 UPHC expected by Mar 30 UPHCs State Certified =1 Cumulative Target 2024-25 - 58 (50% of total Facility) 2025-26 - 81 (60% of total Facility) 2- Quality Certications of UCHCs Total UCHCs = 7 NQAS Certified = Nil Cumulative Target 2024-25 - 3 (50% of total Facility) 2025-26 - 4 (60% of total Facility)
139.1	Quality Ceritication of UPHCs					158.56		107.48	
139.1.1	Quality Assurance Implementation (for traversing gaps)	Per Unit	50000	0.5	91	45.50		0.00	Ongoing Activity: Facility based QA Interventions - Ongoing activity with revised unit nos. Proposed for 91 (116 -25) existing UPHCs (for NQAS certification) @ Rs. 50,000/- per facility = Rs. 45,50,000/- to maintain statutory requirements like Fire Safety and essential needs like Pest Control, and consumables required Conducting Patient satisfaction survey etc. Budget Approved 2024-25 = Rs50,000 x 91 UPHC = Rs45,50,000/-



S.No.	Scheme/ Activity	Approval in 2024-26							State's Remarks
		Unit of Measure	Unit Cost (Rs)	Unit Cost (Rs. Lakhs)	FY 2024-25		FY 2025-26		
					Quantity/ Target	Budget (Rs. Lakhs)	Quantity/ Target	Budget (Rs. Lakhs)	
139.1.2	QA committees at city level (meetings, workshops, etc.)	Per Meeting	500	0.005	123	1.72	123.00	1.72	Ongoing Activity: Facility level QA committee meeting - 1 meeting per qtr @ Rs. 500/- per meeting - Proposed for 116 UPHCs & 7 UCHCs for 4 quarter (expected meeting 70%) = 123 x 4 meeting x 70% = 345 meetings Approved Budget 2024-25 & 2025-26 = Rs.500/- x 345 Meeting = 1,72,500/-
139.1.3	Training on Quality Assurance	Per participant	4000	0.04	178	7.12	228.00	9.12	Ongoing Activity: 2024-25 Total UPHC = 116 UPHC got NQAS Certification by Mar-23 = 30 Target for NQAS Certification 2024-25 = 58 (50% OF 116 UPHC) Targeted facilities for training - 28 (58 -30) + 6 (20% of 28 targeted facilities added as because of all targeted facilities may not be qualified for state certification) = 34 Target for state certification =34 Target for National Certification = 28 Participants per UPHC - (3 participants – Doctor/ Phar./ LT/ Nurse) from 34 selected institution targeted for NQAS certification & CPM/APM- 39 Nos. Approval: Total no. of participants from UPHC= 34 UPHCs x 3 participants per UPHC + 37 PHM + 39 CPM/APM = 178 Total participants = 178 Nos. Cost per Participant= Rs.4000/- Total cost proposed - Rs. 4,000- x 178 Participant = Rs.7,12,000/- 2025-26 Total UPHC = 116 UPHC got NQAS Certification by Mar-23 = 30 Target for NQAS Certification 2025-26 = 70 (70% of 116 UPHC) Targeted facilities for training - 40 (70 -30) + 8 (20% of 40 targeted facilities added as because of all targeted facilities may not be qualified for state certification) = 48 Target for state certification =48 Target for National Certification = 40 Participants per UPHC - (3 participants – Doctor/ Phar./ LT/ Nurse) from 34 selected institution targeted for NQAS certification & CPM/APM- 39 Nos. Approval: Total no. of participants from UPHC= 48 UPHCs x 3 participants per UPHC + 45 PHM + 39 CPM/APM = 228 Total participants = 228 Nos.


 15/8/2024

S.No.	Scheme/ Activity	Approval in 2024-26							
		Unit of Measure	Unit Cost (Rs)	Unit Cost (Rs. Lakhs)	FY 2024-25		FY 2025-26		State's Remarks
					Quantity/ Target	Budget (Rs. Lakhs)	Quantity/ Target	Budget (Rs. Lakhs)	
139.1.4	NQAS external assessment for State Certification	Lump Sum	43000	0.43	34	14.62	48.00	20.64	<p>Ongoing Activity: Total UPHC = 116 UPHC got NQAS Certification by Mar-23 = 30 Target for NQAS Certification 2024-25 = 58 (50% OF 116 UPHC) Targeted facilities for training - 28 (58 -30) + 6 (20% of 28 targeted facilities added as because of all targeted facilities may not be qualified for state certification) = 34 Target for state certification =34 Target for National Certification = 28 2024-25 Budget proposed Rs. 43,000/- per facility = Rs. 14,62,000/-</p> <p>2025-26 Total UPHC = 116 UPHC got NQAS Certification by Mar-23 = 30 Target for NQAS Certification 2025-26 = 70 (70% of 116 UPHC) Targeted facilities for training - 40 (70 -30) + 8 (20% of 40 targeted facilities added as because of all targeted facilities may not be qualified for state certification) = 48 Target for state certification =48 Target for National Certification = 40 2024-25 Budget proposed Rs. 43,000/- per facility = Rs. 20,64,000/-</p>

D. B. G.
15/8/2024

S.No.	Scheme/ Activity	Approval in 2024-26							
		Unit of Measure	Unit Cost (Rs)	Unit Cost (Rs. Lakhs)	FY 2024-25		FY 2025-26		State's Remarks
					Quantity/ Target	Budget (Rs. Lakhs)	Quantity/ Target	Budget (Rs. Lakhs)	
139.1.5	NQAS external assessment for National Certification	Lump Sum	120000	1.2	28	33.60	40.00	48.00	Ongoing Activity: Total UPHC = 116 UPHC got NQAS Certification by Mar-23 = 30 Target for NQAS Certification 2024-25 = 58 (50% OF 116 UPHC) Targeted facilities for training - 28 (58 -30) + 6 (20% of 28 targeted facilities added as because of all targeted facilities may not be qualified for state certification) = 34 Target for state certification =34 Target for National Certification = 28 2024-25 Budget proposed Rs. 1,20,000/- per facility for 28 UPHCs = Rs.33,60,000/- 2025-26 Ongoing Activity: Revised as per NPCC Recommendation. Total UPHC = 116 UPHC got NQAS Certification by Mar-23 = 30 Target for NQAS Certification 2025-26 = 70 (70% of 116 UPHC) Targeted facilities for training - 40 (70 -30) + 8 (20% of 40 targeted facilities added as because of all targeted facilities may not be qualified for state certification) = 48 Target for state certification =48 Target for National Certification = 40 2024-25 Budget proposed Rs. 1,20,000/- per facility for 40 UPHCs = Rs. 48,00,000/-
139.1.6	Quality Assurance incentives	Per Unit	5600000	56	1	56.00	1.00	28.00	Ongoing Activity: Revised as per NPCC Recommendation. Separate communication is to be given after the facility got NQAS Certification for release of award money.
139.2	Quality Ceritication of UCHCs					11.99		5.74	
139.2.1	Quality Assurance Implementation (for traversing gaps)	Per Unit	100000	1	7	7.00		0.00	Ongoing Activity: Facility based QA Interventions - Ongoing activity with revised unit nos. Proposed for existing 7 UCHCs (for NQAS certification) @ Rs. 1,00,000/- per facility = Rs. 7,00,000/- to maintain statutory requirements like Fire Safety and essential needs like Pest Control, and consumables required Conducting Patient satisfaction survey etc. 2025-26 The activities not proposed as the same is proposed during 2024-25



S.No.	Scheme/ Activity	Approval in 2024-26							
		Unit of Measure	Unit Cost (Rs)	Unit Cost (Rs. Lakhs)	FY 2024-25		FY 2025-26		State's Remarks
					Quantity/ Target	Budget (Rs. Lakhs)	Quantity/ Target	Budget (Rs. Lakhs)	
139.2.2	Training on Quality Assurance	Per participant	4000	0.04	41	1.64	44.00	1.76	Ongoing Activity: Participants per UCHC - (5 participants – Doctor/ Phar./ LT/ Nurse) from 3 selected institution targeted for NQAS certification & CPM/APM- 9 Nos. Approval: Total no. of participants from UPHC= 3 UCHCs x 3 participants per UPHC + 23 PHM + 9 CPM/APM = 41 Total participants = 41 Nos. Cost per Participant= Rs.4000/- Total cost proposed - Rs. 4,000- x 41 Participant = Rs1,64,000/- 2025-26 Ongoing Activity: Participants per UCHC - (5 participants – Doctor/ Phar./ LT/ Nurse) from 34 selected institution targeted for NQAS certification & CPM/APM- 9 Nos. Approval: Total no. of participants from UPHC= 4 UCHCs x 3 participants per UPHC + 23 PHM + 9 CPM/APM = 44 Total participants = 44 Nos. Cost per Participant= Rs.4000/- Total cost proposed - Rs. 4,000- x 44 Participant = Rs1,76,000/-
139.2.3	NQAS external assessment for State Certification	Lump Sum	63000	0.63	3	1.89	4.00	2.52	Ongoing Activity: 2024-25 Total UCHC = 7 Target for NQAS Certification 2024-25 = 3 (50% of 7 UCHC) Target for state certification = 3 Target for National Certification = 1 2024-25 Budget proposed Rs. 63,000/- per facility = Rs. 1,89,000/- 2025-26 Total UCHC = 7 Target for NQAS Certification 2024-25 = 4 (60% of 7 UCHC) Target for state certification = 4 Target for National Certification = 1 2025-26 Budget proposed Rs. 63,000/- per facility = Rs. 2,52,000/-

D. B. / 15/8/2024

S.No.	Scheme/ Activity	Approval in 2024-26							
		Unit of Measure	Unit Cost (Rs)	Unit Cost (Rs. Lakhs)	FY 2024-25		FY 2025-26		State's Remarks
					Quantity/ Target	Budget (Rs. Lakhs)	Quantity/ Target	Budget (Rs. Lakhs)	
139.2.4	NQAS external assessment for National Certification	Lump Sum	146000	1.46	1	1.46	1.00	1.46	Ongoing Activity: 2024-25 Total UCHC = 7 Target for NQAS Certification 2024-25 = 3 (50% of 7 UCHC) Target for state certification =3 Target for National Certification = 1 2024-25 Budget proposed Rs. 1,46,000/- per facility = Rs. 1,46,000/- 2025-26 Total UCHC = 7 Target for NQAS Certification 2024-25 = 4 (60% of 7 UCHC) Target for state certification =4 Target for National Certification = 1 2025-26 Budget proposed Rs. 1,46,000/- per facility = Rs. 1,46,000/-
140	Kayakalp					71.20		74.30	Total UPHC = 116 UPHC got Kayakalpa Award in 2022-23 = 96 UPHC & 6 UCHC
140.1	Kayakalp Awards	Lumsum	5950000	59.5	1	59.50	1.00	62.00	Ongoing Activity: Kayakalp award 2024-25 Budget Approved - Winner @ Rs. 2,00,000/- for 1 UPHC = Rs. 2,00,000/- 1st runner up @ Rs.1,50,000/- for 1 UPHC = Rs. 1,50,000/- 2nd runner up @ Rs. 1,00,000/- for 1 UPHC = Rs. 1,00,000/- Commendation award @ Rs. 50,000/- per facility for 102 UPHCs = Rs.51,00,000/- Total = 55,50,000/- Commendation award to UCHC @ Rs.100000/- per UCHC x 4 UCHC = Rs.4,00,000/- 2025-26 Budget Approved - Winner @ Rs. 2,00,000/- for 1 UPHC = Rs. 2,00,000/- 1st runner up @ Rs.1,50,000/- for 1 UPHC = Rs. 1,50,000/- 2nd runner up @ Rs. 1,00,000/- for 1 UPHC = Rs. 1,00,000/- Commendation award @ Rs. 50,000/- per facility for 107 UPHCs = Rs.53,50,000/- Total = 58,00,000/- Commendation award to UCHC @ Rs.100000/- per UCHC x 4 UCHC = Rs.4,00,000/-



S.No.	Scheme/ Activity	Approval in 2024-26							
		Unit of Measure	Unit Cost (Rs)	Unit Cost (Rs. Lakhs)	FY 2024-25		FY 2025-26		State's Remarks
					Quantity/ Target	Budget (Rs. Lakhs)	Quantity/ Target	Budget (Rs. Lakhs)	
140.2	Kayakalp Assessments	Per Unit	10000	0.1	117	11.70	123.00	12.30	Ongoing Activity: Cost for Kayakalp external assessment- Cost includes TA, DA & resource person fees of external assessors. Budget Approved - Rs. 10,000/- per facility for 117 (110 UPHC & 7 UCHC) expected those shall secure min 70% marks in peer assessment. 2025-26 Cost includes TA, DA & resource person fees of external assessors. Budget Approved - Rs. 10,000/- per facility for 123 (116 UPHC & 7 UCHC) expected those shall secure min 70% marks in peer assessment.
141	Swacch Swasth Sarvatra					0.00		0.00	
141.1	Swachh Swasth Sarvatra (UPHC)	Per UPHC	50000	0.5	0	0.00	0.00	0.00	Already Saturated
141.2	Swachh Swasth Sarvatra (UCHC)	Per UCHC	1000000	10	0	0.00	0.00	0.00	
142	Remuneration for all NHM HR					4735.14		4955.61	
142.1	ANMs/LHVs								ANM Existing: 407 New proposed:
142.1.1	UPHC	Lumpsum	1.13E+08	1127.141	1	1014.43	1.00	1065.11	Base 2023-24 - Rs.16,301/- Revised base for 2024-25- 17,116/- including Increment 5% of Base remuneration + Performance incentive Upto 25%. Budgeted for 12 Month. Details at HR Annexure Budgeted 90% looking into expenditure trend (reported expenditure 86%)
142.2	Staff nurse								Staff Nurse Existing: 232 Nos. at UPHC + 17 Nos. at UCHC New proposed:
142.2.1	UPHC	Lumpsum	76551648	765.5165	1	688.96	1.00	723.42	Base 2023-24 - Rs.20,949/- Revised base for 2024-25- 21,996/- including Increment 5% of Base remuneration + Performance incentive Upto 25%. Details at HR Annexure Budgeted for 12 Month. Budgeted 90% looking into expenditure trend (reported expenditure 86%)
142.2.2	UCHC	Lumpsum	32666436	326.6644	1	294.00	1.00	308.70	Base 2023-24 - Rs.20,949/- Revised base for 2024-25- 21,996/- including Increment 5% of Base remuneration + Performance incentive Upto 25%. Details at HR Annexure Budgeted for 12 Month. Budgeted 90% looking into expenditure trend (reported expenditure 86%)
142.3	Lab Technicians								Lab Technicians Existing: 116 Nos. at UPHC + 23 Nos. at UCHC New proposed:



S.No.	Scheme/ Activity	Approval in 2024-26							
		Unit of Measure	Unit Cost (Rs)	Unit Cost (Rs. Lakhs)	FY 2024-25		FY 2025-26		State's Remarks
					Quantity/ Target	Budget (Rs. Lakhs)	Quantity/ Target	Budget (Rs. Lakhs)	
142.3.1	UPHC	Lumpsum	30810528	308.1053	1	277.29	1.00	291.15	Base 2023-24 - Rs.16,864/- Revised base for 2024-25- Rs17,707/- including Incremnt 5% of Base remuneration + Performance incentive Upto 25%. Details at HR Annexure Budgeted for 12 Month. Budgeted 90% looking into expenditure trend (reported expenditure 86%)
142.3.2	UCHC	Lumpsum	6108984	61.08984	1	54.98	1.00	57.73	Base 2023-24 - Rs.16,864/- Revised base for 2024-25- Rs17,707/- including Increment 5% of Base remuneration + Performance incentive Upto 25%. Details at HR Annexure Budgeted for 12 Month. Budgeted 90% looking into expenditure trend (reported expenditure 86%)
142.4	Pharmacists								Pharmacist Existing: 76 Nos. at UPHC + 2 Nos. at UCHC New proposed:
142.4.1	UPHC	Lumpsum	20186208	201.8621	1	181.68	1.00	190.75	Base 2023-24- Rs.16,864/- Revised base for 2024-25- Rs17,707/- including Increment 5% of Base remuneration + Performance incentive Upto 25%. Details at HR Annexure. Budgeted for 12 Month. Budgeted 90% looking into expenditure trend (reported expenditure 86%)
142.4.2	UCHC	Lumpsum	531216	5.31216	1	4.78	1.00	5.02	Base 2023-24- Rs.16,864/- Revised base for 2024-25- Rs17,707/- including Increment 5% of Base remuneration + Performance incentive Upto 25%. Details at HR Annexure. Budgeted for 12 Month. Budgeted 90% looking into expenditure trend (reported expenditure 86%)
142.5	Specialists (at UCHC)								Specialist Existing: 0 Nos. at UPHC + 2 Nos. at UCHC New proposed:
142.5.1	Obstetrician / Gynaecologist								
142.5.2	Paediatrician	Lumpsum	1519728	15.19728	1	13.68	1.00	14.36	Base 2023-24- Rs.96,489/- Revised base for 2024-25=Rs.1,01,313/- including Increment 5% of Base remuneration + Performance incentive Upto 25%. Budgeted for 12 months Details at HR Annexure Budgeted 90% looking into expenditure trend (reported expenditure 86%)

D. B. / 15/3/2024

S.No.	Scheme/ Activity	Approval in 2024-26							
		Unit of Measure	Unit Cost (Rs)	Unit Cost (Rs. Lakhs)	FY 2024-25		FY 2025-26		State's Remarks
					Quantity/ Target	Budget (Rs. Lakhs)	Quantity/ Target	Budget (Rs. Lakhs)	
142.5.3	Pathologist	Lumpsum	2592000	25.92	1	23.33	1.00	23.33	Approved 3 position of pathologist-Part time for 12 month in principle. Engagement of 1 Nos. part time Pathology Spl. each for 3 HUB -Lab at UCHCs Budget : Rs.3,000/- per session for 6 session per week Total Cost : (Rs.3000x 6 Session x 4 Week) x 3 Pathologist) x 12m = Rs.25,92,000/- Budgeted 90% looking into expenditure trend (reported expenditure 86%)
142.5.4	Other Specialists	Lumpsum	1519728	15.19728	1	13.68	1.00	14.36	Base 2023-24- Rs.96,489/- Revised base for 2024-25=Rs1,01,313/- including Increment 5% of Base remuneration + Performance incentive Upto 25%. Budgeted for 12 months Details at HR Annexure Budgeted 90% looking into expenditure trend (reported expenditure 86%)
142.6	Medical Officers								Medical Officers (Full time) Existing: 75 Nos. at UPHC + 3 Nos. at UCHC New proposed:
142.6.1	MO at UPHC								
142.6.1.1	Full-time	Lumpsum	92621700	926.217	1	833.60	1.00	874.62	Base 2023-24 - Rs.77,189/- Revised base for 2024-25 - Rs.81,049/- including Increment 5% of Base remuneration + Performance incentive Upto 25%. Budgeted for 12 Month Details at HR Annexure Budgeted 90% looking into expenditure trend (reported expenditure 86%)
142.6.1.2	Part-time								
142.6.2	MO at UCHC								
142.6.2.1	Full-time	Lumpsum	3647268	36.47268	1	32.83	1.00	34.47	Base 2023-24 - Rs.77,189/- Revised base for 2024-25 - Rs81,049/- including Increment 5% of Base remuneration + Performance incentive Upto 25%. Budgeted for 12 Month Details at HR Annexure Budgeted 90% looking into expenditure trend (reported expenditure 86%)
142.6.2.2	Part-time								
142.7	EPF for Service Delivery HR (Employer's contribution) @ 13.36% for salaries <= Rs.15,000 pm	Lumpsum	7642454	76.42454	1	76.42	1.00	76.42	Ongoing Activity: Less Budget Proposed in compared to last year because of regularization of paramedic category
142.8	Public Health Manager/Facility Manager								Public Health Manager Existing: 37 Nos. New proposed:

D. B. / 15/3/2024

S.No.	Scheme/ Activity	Approval in 2024-26							
		Unit of Measure	Unit Cost (Rs)	Unit Cost (Rs. Lakhs)	FY 2024-25		FY 2025-26		State's Remarks
					Quantity/ Target	Budget (Rs. Lakhs)	Quantity/ Target	Budget (Rs. Lakhs)	
142.8.1	UPHC	Lumpsum	21366924	213.6692	1	202.99	1.00	213.12	2023-24 Base – Rs.31,496/- Revised base for 2024-25 - Rs.33,071/- including Increment 5% of Base remuneration + Performance incentive Upto 25%. Budgeted for 12 months Details at HR Annexure. Budgeted 95% looking into expenditure trend (reported expenditure 91%)
142.9	Support Staff for Health Facilities								Support Staff Existing: 130 Nos. New proposed:
142.9.1	Other Support staff	Lumpsum	19908720	199.0872	1	179.18	1.00	179.18	Ongoing Activity with revised target Approved in 2023-24 - 130 Nos. Proposed 2024-25- 130 Nos. Budgeted for 12 months @ Rs.12,762/- per month as per minimum wages act. (Engaged through Outsourced basis) Details at Human Resource Annexure for PIP Budgeted 90% looking into expenditure trend (reported expenditure 86%)
142.9.2	DEO cum Accountant	Lumpsum	34776036	347.7604	1	330.37	1.00	346.89	2023-24 Base - Rs.17,951/- Revised base for 2024-25 - Rs.18,849/- including Increment 5% of Base remuneration + Performance incentive Upto 25%. Budgeted for 12 months Details at HR Annexure. Budgeted 95% looking into expenditure trend (reported expenditure 91%)
142.9.3	Other-Specialist Services in UPHC/UHC								
142.10.1	State PMU								
142.10.1.1	Human Resources	Lump Sum	6214008	62.14008	1	59.03	1.00	61.98	Budgeted for 12 months Details at Annexure Budgeted 95% looking into expenditure trend (reported expenditure 91%)
142.10.1.2	Salaries for staff on deputation	Lump Sum	2367972	23.67972	1	22.50	1.00	23.62	Budgeted for 12 months Details at Annexure Budgeted 95% looking into expenditure trend (reported expenditure 91%)
142.10.2	District PMU								
142.10.2.1	Human Resources	Lumpsum	18236448	182.3645	1	173.25	1.00	181.83	Budgeted for 12 months Details at Annexure Budgeted 95% looking into expenditure trend (reported expenditure 91%)
142.10.3	City PMU								
142.10.3.1	Human Resources	Lumpsum	23936460	239.3646	1	227.40	1.00	238.77	Revised as per NPCC Recommendation. Budgeted for 12 months Details at Annexure Budgeted 95% looking into expenditure trend (reported expenditure 91%)

D. B. / 15/8/2024

S.No.	Scheme/ Activity	Approval in 2024-26							
		Unit of Measure	Unit Cost (Rs)	Unit Cost (Rs. Lakhs)	FY 2024-25		FY 2025-26		State's Remarks
					Quantity/ Target	Budget (Rs. Lakhs)	Quantity/ Target	Budget (Rs. Lakhs)	
142.10.3.2	EPF for Programme Management HR (Employer's contribution) @ 13.36% for salaries <= Rs.15,000 pm	Lumpsum	3078144	30.78144	1	30.78	1.00	30.78	Ongoing Activity: Less Budget Proposed in compared to last year because of regularization of paramedic category
143	Incentives(Allowance, Incentives, staff welfare fund)								
144	Incentives under CPHC					174.00		174.00	
144.1	Performance linked Payment/ Team based incentives for Ayushman Bharat Health & Wellness Centres (H&WC)	Lumsum	23200000	232	1	174.00	1.00	174.00	Ongoing Activity: GoI Norms : Rs.2.00 Lakhs Per UPHC Budget break-up 1. Paramedics -4 (Staff Nurse-2, LT-1,Pharmacist-1) @ Rs.1500/- PM X 4X 12 months + Rs.72000/- 2. MO - 1 @ Rs.3000/- PM X 12 = Rs.36000/- Total : 1,08,000 Virtual SCs attached to PHC-HWC- Rs.1500/- PM X 5 Virtual SCs X 12 months = 90,000/- Additional ASHA Incentive - Projected under HSS. Total =1,98,000/- Say Rs.2 lakhs (Budgeted Rs.200000/- for existing 116 UPHCs) Total Budget = Rs.2,32,00,000/- Budgetd:75%
145	Costs for HR Recruitment and Outsourcing								
146	Planning and Program Management					95.49		92.49	F.Y. 2024-25: Rs. 95.49 lakhs (Permissible amount Rs.76.39 lakhs) F.Y. 2025-26: Rs. 92.49 lakhs (Permissible amount Rs.73.99 lakhs) Permissible amount is 80% of total sanctioned budget. In case of any additional requirement on the same head over & above the permissible amount, district has to take due approval from MD NHM for booking of expenses.
146.1	Mobility support for SPMU	Lumpsum	878000	8.78	1	8.78	1.00	9.98	Ongoing Activity proposed as approved in last year 1.Hiring of vehicles with POL (1 for Addl MD /Nodal Officer and 1 for Urban Health Cell) @Rs.25,000/- p.m. x 2 vehicle x 12 months = Rs.6,00,000/- 2.Travel cost of inside / outside state/Exposure Visit (including TA / DA) - Rs.4.00 lakhs Budget limited in 2024-25: Rs.8.78 lakhs & Rs.9.98 lakhs in 2025-26.
146.2	Mobility support for DPMU	per annum	36000	0.36	28	10.08	28.00	10.08	Ongoing Activity proposed as approved in last year Rs. 3000/- per month including TA/DA (for existing 28 DPMUs) = Rs.10,08,000/-
146.3	Mobility support for CPMU	per annum	300000	3	5	15.00	5.00	15.00	Ongoing Activity proposed as approved in last year Approved for 5 CPMUs for hiring of 5 vehicles with DOL/ POL @ Rs.25,000/- PM X 5 CPMUs X 12 Month = Rs.15,00,000/-

D. B. G.
15/3/2024

S.No.	Scheme/ Activity	Approval in 2024-26							
		Unit of Measure	Unit Cost (Rs)	Unit Cost (Rs. Lakhs)	FY 2024-25		FY 2025-26		State's Remarks
					Quantity/ Target	Budget (Rs. Lakhs)	Quantity/ Target	Budget (Rs. Lakhs)	
146.4	Administrative expenses (including Review meetings, workshops, etc.) for SPMU	per annum	700000	7	1	7.00	1.00	7.00	Ongoing Activity proposed as approved in last year Office expenses includes stationery, contingency, meeting, telephone , expenses - Rs. 7,00,000/- Proposed as approved in last year
146.5	Administrative expenses (including Review meetings, workshops, etc.) for DPMU	per annum	60000	0.6	28	16.80	28.00	16.80	Ongoing Activity proposed as Approved last year for Administrative expenses-Rs.60,000/- per DPMU per annum x 28 DPMU (28 existing DPMU) = Rs.16.80 Lakh
146.6	Administrative expenses (including Review meetings, workshops, etc.) for CPMU	Per CPMU	1980000	19.8	1	19.80	1.00	19.80	Ongoing Activity= Approved for Rs19.80 Lakh Office expenses includes stationery, contingency, meeting, telephone, support staff, CUG expenses 1. Rs. 45000/- p.m. for Bhubaneswar CPMU for 12 month = Rs5.40 Lakh 2. Rs. 30,000/- x 4 other CPMUs for 12 month = Rs14.40 Lakh
146.7	Hardware & Connectivity	Per Computer	70000	0.7	6	4.20	0.00	0.00	Proposal for 6 UPHCs namely UPHC Pattamundai, UPHC Jholasahi, UPHC Jagatsinghpur, UPHC Annandpur, UPHC Byasanagr newly notified in the year 2023-24 Proposal = Computer For DDC Approval received for Computer for DDC = 110 UPHC. One time Cost proposed - for 6 UPHCs Computer, printer & scanner = Rs. 70,000/- Total UPHC= Computer for 6 DDC @ Rs.70,000/- Per Computer.
146.8	Bharat Net Connection	Lumpsum	943	0.00943	116	1.09	116.00	1.09	1- UPHC HWCs are being supported under head Diagnostic services of XV-FC. Hence not budgeted. 2- Approved Non-recurring Cost for Bharat-Net for 116 Operational UPHC-HWC
146.9	Any Other	Per month	105	0.00105	12132	12.74	12132.00	12.74	Mission Connect - CUG SIMs have been provided under Mission connect to staff under NUHM for promoting interaction among service providers and facilitate monitoring in the field. Telecom Provider: BSNL/Airtel/Jio as per availability of Network in the area. Ongoing Activity: Proposal for 2024-25: Budget approved is (Rs. 105/- inclusive of GST x 1011 officers x 12 months = Rs.12,73,860/-
147	PPP					100.01		94.01	
147.1	Management cost for NGOs managing UPHCs in PPP Mode	Lumsum	10445696	104.457	1	94.01	1.00	94.01	Ongoing Activity: A total 32 UPHCs have been managed by NGOs across 25 Cities/Towns Budget= 32 UPHC (32x Rs 81,607/- x 4 Qtr) =Rs1,04,45,696.00 Total Budget Proposed= Rs1,04,45,696/- Detail Calculation is at annexure Budgeted 90% looking into expenditure trend

D. B. S.
15/8/2024

S.No.	Scheme/ Activity	Approval in 2024-26							
		Unit of Measure	Unit Cost (Rs)	Unit Cost (Rs. Lakhs)	FY 2024-25		FY 2025-26		State's Remarks
					Quantity/ Target	Budget (Rs. Lakhs)	Quantity/ Target	Budget (Rs. Lakhs)	
147.2	External Assessment of UPHC (HWC) managed through PPP Mode	Per UPHC	100000	1	6	6.00	0.00	0.00	Ongoing Activity: Total no. of UPHC Managed in PPP Mode= 32 UPHCs PPP Projects Due for mid term evaluation (After Completion of 3 year term)= 6 UPHC Budget proposed 1 lakh per UPHC (As approved in 2021-22) Total Budget 1 lakh x 6 UPHC = 6 lakhs (Assessment is made through external evaluating agency, to be selected through competitive bidding process)
148	State specific Programme Innovations and Interventions					959.90		959.90	AMA Clinic is the state innovation started in the year Dec-2017 to provide specialist services in all UPHCs/UCHCs for availing expanded range of services Engagement of Part-Time Specialist Doctors.
148.1	AMA Clinic Part time Specialist Services at UPHCs	Lumpsum	92428800	924.288	1	924.29	1.00	924.29	Ongoing Activity as proposed last year with revised target for UPHCs: Budget : Total UPHC = 116 Total UPHCs proposed for Specialist Services under NHM = 116 No of Part-Time Specialist Doctors proposed under AMA Clinic - 10 (O&G, Pediatric, Medicine, Skin VD,ENT, Ophthalmology, Psychiatric, Dental, Surgery, Orthopaedic) Frequency of services - 1 Day in a Week for each stream of service Cost for 9 Spl. Services= 116 UPHCs x 4 Days per month x 9 Services x 12 Month x Rs.3000/- Per day= Rs.15,03,36,000/- Cost for Dental Services= 116 UPHCs x 4 Days per month x 12 Month x Rs.2500/- Per day= Rs.1,39,20,000/- Other Specialsit Services at UPHC (Physiotherapist & Nutritionist) Frequency of services - 4 Days in a Week. Total Cost = 116 UPHCs x 16 Days in a month x 2 Services x 12 Months x Rs.1500/- Per day= Rs.6,68,16,000/- As all specialists are not available in all the Cities, hence keeping on the availability of the specialist in different UPHCs, 40% budget are proposed in PIP. Budget Proposed = Rs.15,03,36,000/- + Rs.1,39,20,000/- + 6,68,16,000/- = Rs.21,77,08,800/- x 40% = Rs.9,24,28,800/-

D. B. / 15/8/2024

S.No.	Scheme/ Activity	Approval in 2024-26							
		Unit of Measure	Unit Cost (Rs)	Unit Cost (Rs. Lakhs)	FY 2024-25		FY 2025-26		State's Remarks
					Quantity/ Target	Budget (Rs. Lakhs)	Quantity/ Target	Budget (Rs. Lakhs)	
148.2	AMA Clinic Part time Specialist Services at UCHCs	Lumpsum	3561600	35.616	1	35.62	1.00	35.62	Ongoing Activity as proposed last year with revised target for UCHCs : AMA Clinic is the state innovation started in the year Dec-2019 to provide specialist services in all UPHCs/UCHCs for reduction of out of pocket Expenditure of the Patients. For Part-Time Medical Doctor. Total UCHC = 7 Specialist Doctor proposed for UCHCs - 5 (Skin VD, ENT, Ophthalmology, Psychiatric, Dental) as O&G, Pediatric & Medicine Specialists shall be mobilized from regular system. Cost for 4 Spl. Services = 7 UCHC x 4 Day x 4 Services x 12 Month x Rs.3000/- Per day= Rs.40,32,000/- Cost for Dental Services = 7 UCHC x 4 Day x 12 Month x Rs.2500/- Per day= Rs.8,40,000/- Other Specialsit Services at UPHC (Physiotherapist & Nutritionist) Frequency of services - 4 Day in a Week. Total Cost = 7 UCHC x 16 Day in a month x 2 Services x 12 Month x Rs.1500/- Per day= Rs.40,32,000/- As all the specialists proposed are not available in the City, hence keeping on the availability of the specialist in different UPHCs,40% budget are proposed in PIP. Budget Proposed: Rs.40,32,000/-+ Rs.8,40,000/- + Rs. 40,32.000 /- = Rs.89,04,000/- x 40% = Rs.35,61,600/-
149	Untied Fund					403.45		404.95	
149.1	Untied grants to UPHCs								
149.1.1	UPHCs run in Government Building	Lumpsum	175000	1.75	104	182.00	106.00	185.50	Ongoing Activity: Budgeted Rs.1,75,000/- per UPHC operated in Own Building Approval in 2023-24 = 90 UPHC Proposal for 2024-25 = 104 UPHC (14 UPHC to be functional in Govt . Building) Budget Proposed Rs.1,75,000 x 104 UPHC =Rs.1,82,00,000/- 2025-26 Budgeted Rs.1,75,000/- per UPHC operated in Own Building Proposedl in 2024-25 = 104 UPHC Proposal for 2025-26 = 106 UPHC (2 UPHC to be functional in Govt . Building) Budget Proposed Rs1,75,000 x 106 UPHC =Rs.1,85,50,000/-
149.1.2	UPHCs run in Rented Building	Lumpsum	100000	1	12	12.00	10.00	10.00	Ongoing Activity: Budgeted Rs.1,00,000/- for the UPHCs functioning in Rented Building. Approval in 2023-24 = 26 UPHC Proposal for 2024-25 = 12 UPHC (14 UPHC functional in rented Building to be functional in Govt . Building) Total Budget = 12 UPHC X Rs.1,00,000/- = Rs.12,00,000/-
149.1.3	Untied grants to UCHCs	Per UCHC per annum	500000	5	7	35.00	7.00	35.00	Ongoing Activity: Budgeted Rs.5,00,000/- per UCHC
149.1.4	Untied grants to MAS	per MAS	5000	0.05	3489	174.45	3489.00	174.45	Ongoing Activity: Budgeted Rs.5,000/- per MAS.
NUHM Sub-Total						8682.03		7853.81	

D. B. G.
15/3/2024

District Wise PIP 2024-26 (NUHM)			
Sl. No	District/ MC	Approved Budget 2024-25	Approved Budget 2025-26
1	Angul	181.62	119.84
2	Balasore	210.67	199.59
3	Bargarh	81.46	85.56
4	Bhadrak	177.80	127.25
5	Bolangir	113.51	118.36
6	Boudh	11.39	12.67
7	Cuttack	57.21	60.26
8	Deogarh	11.69	13.25
9	Dhenkanal	37.55	39.81
10	Gajapati	47.34	49.50
11	Ganjam	18.97	20.19
12	Jagatsinghpur	179.62	119.16
13	Jajpur	169.76	105.90
14	Jharsuguda	276.57	191.40
15	Kalahandi	63.16	67.20
16	Kandhamal	42.25	43.64
17	Kendrapara	182.99	121.90
18	Keonjhar	252.81	195.05
19	Khordha	97.82	86.68
20	Koraput	284.81	203.48
21	Malkangiri	56.59	58.90
22	Mayurbhanj	197.44	204.89
23	Nawarangpur	44.97	46.61
24	Nayagarh	11.05	12.00
25	Nuapada	0.69	0.69
26	Puri	268.66	210.26
27	Rayagada	144.14	150.15
28	Sambalpur	0.35	0.35
29	Sonepur	11.69	12.83
30	Sundargarh	173.27	182.92
31	Bhubaneswar CHS	1412.39	1209.82
32	Cuttack CHS	772.00	660.45
33	Sambalpur CHS	371.47	358.36
34	Berhampur CHS	424.84	443.70
35	Rourkela CHS	634.71	603.58
36	SPMU	1658.76	1717.62
	Total	8682.03	7853.81

City Wise PIP 2022-24 (NUHM)

Sl. No	District	City	Approved Budget 2024-25	Approved Budget 2025-26
1	Angul	Angul	58.75	61.07
2	Angul	Talcher	122.87	58.77
3	Balasore	Balasore	152.61	138.90
4	Balasore	Soro	58.06	60.69
5	Bargarh	Bargarh	81.46	85.56
6	Bhadrak	Bhadrak	177.80	127.25
7	Bolangir	Bolangir	113.51	118.36
8	Boudh	Boudh	11.39	12.67
9	Cuttack	Choudwar	56.87	59.91
10	Cuttack	Cuttack	772.00	660.45
11	Deogarh	Deogarh	11.69	13.25
12	Dhenkanal	Dhenkanal	37.55	39.81
13	Gajapati	Paralakhemundi	47.34	49.50
14	Ganjam	Berhampur	424.84	443.70
15	Ganjam	Chhatrapur	18.20	19.41
16	Jagatsinghpur	Jagatsinghpur	122.78	58.38
17	Jagatsinghpur	Paradip	56.84	60.77
18	Jajpur	Byasanagar	114.04	49.68
19	Jajpur	Jajpur	55.71	56.23
20	Jharsuguda	Belpahara	36.94	38.40
21	Jharsuguda	Brajarajnagar	43.89	47.77
22	Jharsuguda	Jharsuguda	195.74	105.24
23	Kalahandi	Bhawanipatna	63.16	67.20
24	Kandhamal	Phulabani	42.25	43.64
25	Kendrapara	Kendrapara	63.32	66.73
26	Kendrapara	Pattamundai	119.67	55.17
27	Keonjhar	Anandapur	94.02	28.35
28	Keonjhar	Barbil	55.37	58.00
29	Keonjhar	Joda	62.80	65.91
30	Keonjhar	Keonjhar	40.63	42.78
31	Khordha	Bhubaneswar	1412.39	1209.82
32	Khordha	Jatani	52.67	55.36
33	Khordha	Khordha	45.15	31.32
34	Koraput	Jeypore	142.65	103.03
35	Koraput	Koraput	108.18	65.16
36	Koraput	Sunabeda	33.98	35.29

22/12/24

City Wise PIP 2022-24 (NUHM)

Sl. No	District	City	Approved Budget 2024-25	Approved Budget 2025-26
37	Malkangiri	Malkangiri	56.59	58.90
38	Mayurbhanj	Baripada	145.13	150.56
39	Mayurbhanj	Rairangpur	52.32	54.34
40	Nawarangpur	Nawarangpur	44.97	46.61
41	Nayagarh	Nayagarh	11.05	12.00
42	Puri	Puri	268.66	210.26
43	Rayagada	Gunupur	54.34	56.77
44	Rayagada	Rayagada	89.80	93.38
45	Sambalpur	Sambalpur	371.47	358.36
46	Sonepur	Sonepur	11.69	12.83
47	Sundargarh	Biramitrapur	56.05	58.98
48	Sundargarh	Rajgangpur	51.92	54.65
49	Sundargarh	Rourkela	634.71	603.58
50	Sundargarh	Sundargarh	65.30	69.29
51	Cuttack	Cuttack-dist	0.35	0.35
52	Ganjam	Ganjam	0.78	0.78
53	Nuapara	Nuapara	0.69	0.69
54	Sambalpur	Sambalpur-dist	0.35	0.35
55	SPMU	SPMU	1658.76	1717.62
	Total		8682.03	7853.81

Head Wise NUHM PIP 2024-26			127		128		129		130		131		132		133		134	
Sl. No.	District	City/ Town	Development and operations of Health & Wellness Centers - Urban		Wellness activities at HWCs- Urban		Teleconsultation facilities at HWCs- Urban		ASHA (including ASHA Certification and ASHA benefit package)		MAS		JAS		RKS		Outreach activities	
			2024-25	2025-26	2024-25	2025-26	2024-25	2025-26	2024-25	2025-26	2024-25	2025-26	2024-25	2025-26	2024-25	2025-26	2024-25	2025-26
1	Angul	Angul	0	0.2	0.92	0.92	0.1	0.1	0.59	0.59	0.00	0.59	0.03	0.03	0	0	1.55	1.55
2	Angul	Talcher	0	0.2	0.92	0.92	0.1	0.1	0.62	0.62	0.00	0.70	0.03	0.03	0	0	1.38	1.38
3	Balasore	Balasore	0	0.72	2.76	2.76	0.3	0.3	1.97	1.97	0.00	2.70	0.09	0.09	0	0	5.10	5.10
4	Balasore	Soro	0	0.2	0.92	0.92	0.1	0.1	0.56	0.56	0.00	0.86	0.03	0.03	0	0	1.38	1.38
5	Bargarh	Bargarh	0	0.4	1.84	1.84	0.2	0.2	2.25	2.25	0.00	2.03	0.06	0.06	0	0	3.62	3.62
6	Bhadrak	Bhadrak	0	0.6	2.76	2.76	0.3	0.3	1.23	1.23	0.00	1.67	0.09	0.09	0	0	4.14	4.14
7	Bolangir	Bolangir	0	0.4	1.84	1.84	0.2	0.2	1.39	1.54	0.00	1.67	0.06	0.06	0	0	3.54	3.54
8	Boudh	Boudh	0	0.12	0	0	0	0	0.38	0.45	0.00	0.32	0	0	0	0	2.05	2.05
9	Cuttack	Choudwar	0	0.2	0.92	0.92	0.1	0.1	0.74	0.76	0.00	0.97	0.03	0.03	0	0	1.38	1.38
10	Cuttack	Cuttack	0	2.36	11.96	11.96	1.3	1.3	8.03	8.03	0.00	7.26	0.39	0.39	0.1	0.1	16.36	16.36
11	Deogarh	Deogarh	0	0.12	0	0	0	0	0.38	0.52	0.00	0.49	0	0	0	0	2.05	2.05
12	Dhenkanal	Dhenkanal	0	0.28	0.92	0.92	0.1	0.1	0.82	0.82	0.00	0.92	0.03	0.03	0	0	2.17	2.17
13	Gajapati	Paralakhemundi	0	0.2	0.92	0.92	0.1	0.1	0.77	0.77	0.00	0.92	0.03	0.03	0	0	1.38	1.38
14	Ganjam	Berhampur	0	1.68	7.36	7.36	0.8	0.8	4.09	4.09	0.00	4.59	0.24	0.24	0	0	11.57	11.57
15	Ganjam	Chhatrapur	0	0.12	0	0	0	0	0.35	0.36	0.00	0.16	0	0	0	0	2.05	2.05
16	Jagatsinghpur	Jagatsinghpur	0	0.16	0.92	0.92	0.1	0.1	0.49	0.49	0.00	0.46	0.03	0.03	0	0	1.12	1.12
17	Jagatsinghpur	Paradip	0	0.28	0.92	0.92	0.1	0.1	1.97	1.97	0.00	2.40	0.03	0.03	0	0	1.91	1.91
18	Jajpur	Byasanagar	0	0.24	0.92	0.92	0.1	0.1	0.82	0.82	0.00	0.78	0.03	0.03	0	0	1.64	1.64
19	Jajpur	Jajpur	0	0.2	0.92	0.92	0.1	0.1	0.61	0.61	0.00	0.51	0.03	0.03	0	0	1.38	1.38
20	Jharsuguda	Belpahara	0	0.2	0.92	0.92	0.1	0.1	0.76	0.76	0.00	0.70	0.03	0.03	0	0	1.38	1.38
21	Jharsuguda	Brajarajnagar	0	0.32	0.92	0.92	0.1	0.1	2.69	2.69	0.00	3.05	0.03	0.03	0	0	2.17	2.17
22	Jharsuguda	Jharsuguda	0	0.48	1.84	1.84	0.2	0.2	2.75	2.75	0.00	2.75	0.06	0.06	0	0	3.29	3.29
23	Kalahandi	Bhawaniapatna	0	0.28	0.92	0.92	0.1	0.1	2.23	2.23	0.00	1.89	0.03	0.03	0	0	2.34	2.34
24	Kandhamal	Phulabani	0	0.16	0.92	0.92	0.1	0.1	0.62	0.62	0.00	0.51	0.03	0.03	0	0	1.29	1.29
25	Kendrapara	Kendrapara	0	0.2	0.92	0.92	0.1	0.1	1.04	1.04	0.00	1.49	0.03	0.03	0	0	1.38	1.38
26	Kendrapara	Pattamundai	0	0.2	0.92	0.92	0.1	0.1	0.55	0.55	0.00	0.43	0.03	0.03	0	0	1.38	1.38
27	Keonjhar	Anandapur	0	0.2	0.92	0.92	0.1	0.1	0.46	0.50	0.00	0.32	0.03	0.03	0	0	1.38	1.38
28	Keonjhar	Barbil	0	0.28	0.92	0.92	0.1	0.1	0.92	0.92	0.00	1.19	0.03	0.03	0	0	1.91	1.91
29	Keonjhar	Joda	0	0.24	0.92	0.92	0.1	0.1	0.97	0.97	0.00	1.38	0.03	0.03	0	0	1.64	1.64
30	Keonjhar	Keonjhar	0	0.28	0.92	0.92	0.1	0.1	0.94	0.94	0.00	1.11	0.03	0.03	0	0	2.17	2.17
31	Khordha	Bhubaneswar	0	3.56	20.24	20.24	2.2	2.2	10.96	10.96	0.00	14.90	0.66	0.66	0.2	0.2	24.82	24.82
32	Khordha	Jatani	0	0.28	0.92	0.92	0.1	0.1	0.76	0.79	0.00	1.16	0.03	0.03	0	0	1.91	1.91
33	Khordha	Khordha	0	0.24	0.92	0.92	0.1	0.1	0.53	0.53	0.00	0.62	0.03	0.03	0	0	1.64	1.64

D. B. J.
15/3/2024

Head Wise NUHM PIP 2024-26			127		128		129		130		131		132		133		134	
Sl. No.	District	City/ Town	Development and operations of Health & Wellness Centers - Urban		Wellness activities at HWCs- Urban		Teleconsultation facilities at HWCs- Urban		ASHA (including ASHA Certification and ASHA benefit package)		MAS		JAS		RKS		Outreach activities	
34	Koraput	Jeypore	0	0.32	1.84	1.84	0.2	0.2	0.72	0.72	0.00	0.49	0.06	0.06	0	0	2.23	2.23
35	Koraput	Koraput	0	0.24	0.92	0.92	0.1	0.1	0.52	0.52	0.00	0.65	0.03	0.03	0	0	1.64	1.64
36	Koraput	Sunabeda	0	0.16	0.92	0.92	0.1	0.1	0.47	0.47	0.00	0.65	0.03	0.03	0	0	1.12	1.12
37	Malkangiri	Malkangiri	0	0.2	0.92	0.92	0.1	0.1	0.64	0.64	0.00	0.76	0.03	0.03	0	0	1.38	1.38
38	Mayurbhanj	Baripada	0	0.48	2.76	2.76	0.3	0.3	1.50	1.50	0.00	2.00	0.09	0.09	0	0	4.13	4.13
39	Mayurbhanj	Rairangpur	0	0.2	0.92	0.92	0.1	0.1	0.49	0.49	0.00	0.54	0.03	0.03	0	0	1.38	1.38
40	Nawarangpur	Nawarangpur	0	0.16	0.92	0.92	0.1	0.1	0.57	0.57	0.00	0.59	0.03	0.03	0	0	1.46	1.46
41	Nayagarh	Nayagarh	0	0.12	0	0	0	0	0.23	0.26	0.00	0.22	0	0	0	0	2.05	2.05
42	Puri	Puri	0	0.96	4.6	4.6	0.5	0.5	2.80	2.80	0.00	2.70	0.15	0.15	0	0	6.64	6.64
43	Rayagada	Gunupur	0	0.2	0.92	0.92	0.1	0.1	0.74	0.74	0.00	0.89	0.03	0.03	0	0	1.38	1.38
44	Rayagada	Rayagada	0	0.32	1.84	1.84	0.2	0.2	1.19	1.19	0.00	0.97	0.06	0.06	0	0	2.23	2.23
45	Sambalpur	Sambalpur	0	1.36	7.36	7.36	0.8	0.8	6.64	6.70	0.00	6.29	0.24	0.24	0	0	9.46	9.46
46	Sonepur	Sonepur	0	0.12	0	0	0	0	0.41	0.44	0.00	0.38	0	0	0	0	2.05	2.05
47	Sundargarh	Biramitrapur	0	0.2	0.92	0.92	0.1	0.1	1.02	1.14	0.00	1.03	0.03	0.03	0	0	1.38	1.38
48	Sundargarh	Rajgangpur	0	0.2	0.92	0.92	0.1	0.1	1.04	1.10	0.00	1.11	0.03	0.03	0	0	1.38	1.38
49	Sundargarh	Rourkela	0	2.16	9.2	9.2	1	1	9.52	9.52	0.00	12.07	0.3	0.3	0.05	0.05	14.86	14.86
50	Sundargarh	Sundargarh	0	0.2	0.92	0.92	0.1	0.1	1.01	1.25	0.00	1.35	0.03	0.03	0	0	1.38	1.38
51	Cuttack	Cuttack-dist	0	0	0	0	0	0	0.00	0.00	0.00	0.00	0	0	0	0	0.35	0.35
52	Ganjam	Ganjam	0	0	0	0	0	0	0.00	0.00	0.00	0.00	0	0	0	0	0.78	0.78
53	Nuapara	Nuapara	0	0	0	0	0	0	0.00	0.00	0.00	0.00	0	0	0	0	0.69	0.69
54	Sambalpur	Sambalpur-dist	0	0	0	0	0	0	0.00	0.00	0.00	0.00	0	0	0	0	0.35	0.35
55	SPMU	SPMU	0	0	0	0	0	0	0.00	0.00	0.00	0.00	0	0	0	0	0.00	0.00
Total			0.00	23.20	106.72	106.72	11.60	11.60	83.77	84.76	0.00	94.20	3.48	3.48	0.35	0.35	172.77	172.77

D. B. / 15/3/2024

Head Wise NUHM PIP 2024-26			135		136		137		138		139		140		141		142	
Sl. No.	District	City/ Town	Mapping of slums and vulnerable population		Other Community Engagement Components		Urban PHCs		Urban CHCs and Maternity Homes		Quality Assurance Implementation & Mera Aspataal		Kayakalp		Swacch Swasth Sarvatra		Remuneration for all NHM HR	
			2024-25	2025-26	2024-25	2025-26	2024-25	2025-26	2024-25	2025-26	2024-25	2025-26	2024-25	2025-26	2024-25	2025-26	2024-25	2025-26
1	Angul	Angul	0	0	0.67	0.67	0.84	1.17	0.00	0.00	0.51	0.01	0.10	0.10	0.00	0.00	37.21	38.90
2	Angul	Talcher	0	0	0.75	0.75	69.24	3.54	0.00	0.00	0.51	0.01	0.00	0.10	0.00	0.00	36.84	38.63
3	Balasore	Balasore	0	0	2.72	2.72	22.52	2.94	0.00	0.00	1.04	0.04	0.30	0.30	0.00	0.00	73.23	76.67
4	Balasore	Soro	0	0	0.91	0.91	3.24	3.52	0.00	0.00	0.51	0.01	0.10	0.10	0.00	0.00	38.22	40.01
5	Bargarh	Bargarh	0	0	2.10	2.10	1.68	1.96	0.00	0.00	0.53	0.03	0.20	0.20	0.00	0.00	41.82	43.72
6	Bhadrak	Bhadrak	0	0	1.78	1.78	57.52	2.96	0.00	0.00	1.54	0.04	0.30	0.30	0.00	0.00	70.39	73.63
7	Bolangir	Bolangir	0	0	1.48	1.78	1.68	1.98	0.00	0.00	1.03	0.03	0.20	0.20	0.00	0.00	69.70	72.73
8	Boudh	Boudh	0	0	0.25	0.42	0.00	0.25	0.00	0.00	0.00	0.00	0.00	0.00	0.00	0.00	7.15	7.50
9	Cuttack	Choudwar	0	0	0.98	1.00	0.84	1.12	0.00	0.00	0.01	0.01	0.10	0.10	0.00	0.00	34.83	36.41
10	Cuttack	Cuttack	0	0	8.20	8.20	145.32	14.18	3.60	3.60	6.71	0.21	1.40	1.50	0.00	0.00	370.74	387.81
11	Deogarh	Deogarh	0	0	0.25	0.56	0.00	0.16	0.00	0.00	0.00	0.00	0.00	0.00	0.00	0.00	7.15	7.50
12	Dhenkanal	Dhenkanal	0	0	0.97	0.97	0.84	1.17	0.00	0.00	0.01	0.01	0.10	0.10	0.00	0.00	17.70	18.43
13	Gajapati	Paralakhemundi	0	0	0.97	0.97	0.84	1.07	0.00	0.00	0.51	0.01	0.10	0.10	0.00	0.00	27.83	29.14
14	Ganjam	Berhampur	0	0	5.74	5.74	6.72	7.33	0.00	0.00	0.11	0.11	0.80	0.80	0.00	0.00	264.87	276.85
15	Ganjam	Chhatrapur	0	0	0.24	0.25	0.00	0.20	0.00	0.00	0.00	0.00	0.00	0.00	0.00	0.00	14.30	15.00
16	Jagatsinghpur	Jagatsinghpur	0	0	0.54	0.54	69.24	3.52	0.00	0.00	0.51	0.01	0.00	0.10	0.00	0.00	36.84	38.65
17	Jagatsinghpur	Paradip	0	0	2.33	2.33	0.84	1.14	0.00	0.00	0.51	0.01	0.10	0.10	0.00	0.00	32.45	33.90
18	Jajpur	Byasanagar	0	0	0.85	0.85	69.24	3.62	0.00	0.00	0.51	0.01	0.00	0.10	0.00	0.00	27.31	28.64
19	Jajpur	Jajpur	0	0	0.60	0.60	3.24	1.10	0.00	0.00	0.51	0.01	0.10	0.10	0.00	0.00	35.84	37.53
20	Jharsuguda	Belpahara	0	0	0.75	0.75	0.84	1.12	0.00	0.00	0.51	0.01	0.10	0.10	0.00	0.00	19.02	19.80
21	Jharsuguda	Brajarajnagar	0	0	2.91	2.91	0.84	1.17	0.00	0.00	0.51	0.01	0.10	0.10	0.00	0.00	16.74	17.41
22	Jharsuguda	Jharsuguda	0	0	2.77	2.77	97.68	2.03	0.00	0.00	0.53	0.03	0.20	0.20	0.00	0.00	54.97	57.38
23	Kalahandi	Bhawaniapatna	0	0	1.85	1.85	0.84	1.13	0.00	0.00	0.01	0.01	0.10	0.10	0.00	0.00	36.12	37.69
24	Kandhamal	Phulabani	0	0	0.60	0.60	0.84	1.03	0.00	0.00	0.51	0.01	0.10	0.10	0.00	0.00	24.09	25.12
25	Kendrapara	Kendrapara	0	0	1.48	1.48	0.84	1.14	0.00	0.00	0.51	0.01	0.10	0.10	0.00	0.00	41.98	43.90
26	Kendrapara	Pattamundai	0	0	0.50	0.50	69.24	3.53	0.00	0.00	0.51	0.01	0.00	0.10	0.00	0.00	34.46	36.14
27	Keonjhar	Anandapur	0	0	0.31	0.42	66.84	1.07	0.00	0.00	0.51	0.01	0.00	0.10	0.00	0.00	10.94	11.46
28	Keonjhar	Barbil	0	0	1.22	1.22	0.84	1.06	0.00	0.00	0.51	0.01	0.10	0.10	0.00	0.00	32.45	33.90
29	Keonjhar	Joda	0	0	1.37	1.37	0.84	1.04	0.00	0.00	0.51	0.01	0.10	0.10	0.00	0.00	39.60	41.39
30	Keonjhar	Keonjhar	0	0	1.12	1.12	0.84	1.14	0.00	0.00	0.51	0.01	0.10	0.10	0.00	0.00	19.66	20.62
31	Khordha	Bhubaneswar	0	0	15.19	15.19	261.18	19.45	7.20	7.20	13.36	0.36	2.60	2.60	0.00	0.00	721.61	755.31
32	Khordha	Jatani	0	0	1.12	1.18	0.84	1.17	0.00	0.00	0.51	0.01	0.10	0.10	0.00	0.00	30.06	31.40
33	Khordha	Khordha	0	0	0.68	0.68	15.84	1.16	0.00	0.00	0.51	0.01	0.10	0.10	0.00	0.00	11.45	11.95

D. B. J.
15/3/2024

Head Wise NUHM PIP 2024-26			135		136		137		138		139		140		141		142	
Sl. No.	District	City/ Town	Mapping of slums and vulnerable population		Other Community Engagement Components		Urban PHCs		Urban CHCs and Maternity Homes		Quality Assurance Implementation & Mera Aspataal		Kayakalp		Swacch Swasth Sarvatra		Remuneration for all NHM HR	
34	Koraput	Jeypore	0	0	0.68	0.68	44.18	2.09	0.00	0.00	1.03	0.03	0.20	0.20	0.00	0.00	62.29	64.95
35	Koraput	Koraput	0	0	0.72	0.72	46.86	1.14	0.00	0.00	0.01	0.01	0.10	0.10	0.00	0.00	40.94	42.75
36	Koraput	Sunabeda	0	0	0.72	0.72	0.84	1.17	0.00	0.00	0.51	0.01	0.10	0.10	0.00	0.00	16.74	17.41
37	Malkangiri	Malkangiri	0	0	0.80	0.80	0.84	1.12	0.00	0.00	0.51	0.01	0.10	0.10	0.00	0.00	34.74	36.31
38	Mayurbhanj	Baripada	0	0	2.08	2.08	4.92	5.33	0.00	0.00	1.54	0.04	0.30	0.30	0.00	0.00	86.98	91.02
39	Mayurbhanj	Rairangpur	0	0	0.61	0.61	3.24	3.46	0.00	0.00	0.51	0.01	0.10	0.10	0.00	0.00	33.45	35.02
40	Nawarangpur	Nawarangpur	0	0	0.67	0.67	0.84	1.09	0.00	0.00	0.51	0.01	0.10	0.10	0.00	0.00	26.48	27.62
41	Nayagarh	Nayagarh	0	0	0.25	0.31	0.00	0.19	0.00	0.00	0.00	0.00	0.00	0.00	0.00	0.00	7.15	7.50
42	Puri	Puri	0	0	2.72	2.72	70.20	4.66	0.00	0.00	2.07	0.07	0.50	0.50	0.00	0.00	116.40	121.88
43	Rayagada	Gunupur	0	0	0.93	0.93	0.84	1.12	0.00	0.00	0.51	0.01	0.10	0.10	0.00	0.00	35.91	37.47
44	Rayagada	Rayagada	0	0	1.12	1.12	1.68	2.03	0.00	0.00	0.53	0.03	0.20	0.20	0.00	0.00	55.54	57.99
45	Sambalpur	Sambalpur	0	0	7.17	7.26	34.12	7.31	0.00	0.00	4.11	0.11	0.80	0.80	0.00	0.00	193.45	202.59
46	Sonepur	Sonepur	0	0	0.42	0.47	0.00	0.22	0.00	0.00	0.00	0.00	0.00	0.00	0.00	0.00	7.15	7.50
47	Sundargarh	Biramitrapur	0	0	0.80	1.05	0.84	1.00	0.00	0.00	0.51	0.01	0.10	0.10	0.00	0.00	37.21	38.89
48	Sundargarh	Rajgangpur	0	0	1.00	1.12	3.24	3.53	0.00	0.00	0.51	0.01	0.10	0.10	0.00	0.00	31.07	32.52
49	Sundargarh	Rourkela	0	0	12.61	12.61	68.20	11.34	1.80	1.80	4.65	0.15	1.10	1.10	0.00	0.00	352.04	368.04
50	Sundargarh	Sundargarh	0	0	0.86	1.36	0.84	1.12	0.00	0.00	0.51	0.01	0.10	0.10	0.00	0.00	41.93	43.85
51	Cuttack	Cuttack-dist	0	0	0.00	0.00	0.00	0.00	0.00	0.00	0.00	0.00	0.00	0.00	0.00	0.00	0.00	0.00
52	Ganjam	Ganjam	0	0	0.00	0.00	0.00	0.00	0.00	0.00	0.00	0.00	0.00	0.00	0.00	0.00	0.00	0.00
53	Nuapara	Nuapara	0	0	0.00	0.00	0.00	0.00	0.00	0.00	0.00	0.00	0.00	0.00	0.00	0.00	0.00	0.00
54	Sambalpur	Sambalpur-dist	0	0	0.00	0.00	0.00	0.00	0.00	0.00	0.00	0.00	0.00	0.00	0.00	0.00	0.00	0.00
55	SPMU	SPMU	0	0	228.80	228.80	0.00	8.40	0.00	0.00	117.83	111.50	59.50	62.00	0.00	0.00	1217.96	1277.11
Total			0.00	0.00	327.12	329.16	1253.86	146.47	12.60	12.60	170.55	113.22	71.20	74.30	0.00	0.00	4734.99	4955.52

D. B. / 15/8/2024

Head Wise NUHM PIP 2024-26			143		144		145		146		147		148		149		Total	
Sl. No.	District	City/ Town	Incentives(Allowance, Incentives, staff welfare fund)		Incentives under CPHC		Costs for HR Recruitment and Outsourcing		Planning and Program Management		PPP		State specific Programme Innovations and Interventions		Untied Fund			
			2024-25	2025-26	2024-25	2025-26	2024-25	2025-26	2024-25	2025-26	2024-25	2025-26	2024-25	2025-26	2024-25	2025-26	2024-25	2025-26
1	Angul	Angul	0.0	0.00	1.50	1.50	0.0	0.00	1.0	0.97	2.94	2.94	7.97	7.97	2.85	2.85	58.75	61.07
2	Angul	Talcher	0.0	0.00	1.50	1.50	0.0	0.00	0.7	0.01	0.00	0.00	7.97	7.97	2.30	2.30	122.87	58.77
3	Balasore	Balasore	0.0	0.00	4.50	4.50	0.0	0.00	1.0	0.99	2.94	2.94	23.90	23.90	10.25	10.25	152.61	138.90
4	Balasore	Soro	0.0	0.00	1.50	1.50	0.0	0.00	0.0	0.01	0.00	0.00	7.97	7.97	2.60	2.60	58.06	60.69
5	Bargarh	Bargarh	0.0	0.00	3.00	3.00	0.0	0.00	1.0	0.98	0.00	0.00	15.94	15.94	7.25	7.25	81.46	85.56
6	Bhadrak	Bhadrak	0.0	0.00	4.50	4.50	0.0	0.00	1.0	0.99	0.00	0.00	23.90	23.90	8.35	8.35	177.80	127.25
7	Bolangir	Bolangir	0.0	0.00	3.00	3.00	0.0	0.00	1.0	0.98	5.88	5.88	15.94	15.94	6.60	6.60	113.51	118.36
8	Boudh	Boudh	0.0	0.00	0.00	0.00	0.0	0.00	1.0	0.96	0.00	0.00	0.00	0.00	0.60	0.60	11.39	12.67
9	Cuttack	Choudwar	0.0	0.00	1.50	1.50	0.0	0.00	1.0	0.97	2.94	2.94	7.97	7.97	3.55	3.55	56.87	59.91
10	Cuttack	Cuttack	0.0	0.00	19.50	19.50	0.0	0.00	7.4	6.72	11.75	11.75	113.76	113.76	45.45	45.45	772.00	660.45
11	Deogarh	Deogarh	0.0	0.00	0.00	0.00	0.0	0.00	1.0	0.96	0.00	0.00	0.00	0.00	0.90	0.90	11.69	13.25
12	Dhenkanal	Dhenkanal	0.0	0.00	1.50	1.50	0.0	0.00	1.0	0.97	0.00	0.00	7.97	7.97	3.45	3.45	37.55	39.81
13	Gajapati	Paralakhemundi	0.0	0.00	1.50	1.50	0.0	0.00	1.0	0.97	0.00	0.00	7.97	7.97	3.45	3.45	47.34	49.50
14	Ganjam	Berhampur	0.0	0.00	12.00	12.00	0.0	0.00	6.7	6.68	17.63	17.63	63.74	63.74	22.50	22.50	424.84	443.70
15	Ganjam	Chhatrapur	0.0	0.00	0.00	0.00	0.0	0.00	1.0	0.96	0.00	0.00	0.00	0.00	0.30	0.30	18.20	19.41
16	Jagatsinghpur	Jagatsinghpur	0.0	0.00	1.50	1.50	0.0	0.00	1.7	0.97	0.00	0.00	7.97	7.97	1.85	1.85	122.78	58.38
17	Jagatsinghpur	Paradip	0.0	0.00	1.50	1.50	0.0	0.00	0.0	0.01	0.00	0.00	7.97	7.97	6.20	6.20	56.84	60.77
18	Jajpur	Byasanagar	0.0	0.00	1.50	1.50	0.0	0.00	0.7	0.01	0.00	0.00	7.97	7.97	2.45	2.45	114.04	49.68
19	Jajpur	Jajpur	0.0	0.00	1.50	1.50	0.0	0.00	1.0	0.97	0.00	0.00	7.97	7.97	1.95	2.70	55.71	56.23
20	Jharsuguda	Belpahara	0.0	0.00	1.50	1.50	0.0	0.00	0.0	0.01	0.00	0.00	7.97	7.97	3.05	3.05	36.94	38.40
21	Jharsuguda	Brajarajnagar	0.0	0.00	1.50	1.50	0.0	0.00	0.0	0.01	0.00	0.00	7.97	7.97	7.40	7.40	43.89	47.77
22	Jharsuguda	Jharsuguda	0.0	0.00	3.00	3.00	0.0	0.00	1.0	0.98	2.94	2.94	15.94	15.94	8.60	8.60	195.74	105.24
23	Kalahandi	Bhawaniapatna	0.0	0.00	1.50	1.50	0.0	0.00	1.0	0.97	2.94	2.94	7.97	7.97	5.25	5.25	63.16	67.20
24	Kandhamal	Phulabani	0.0	0.00	1.50	1.50	0.0	0.00	1.0	0.97	0.00	0.00	7.97	7.97	2.70	2.70	42.25	43.64
25	Kendrapara	Kendrapara	0.0	0.00	1.50	1.50	0.0	0.00	1.0	0.97	0.00	0.00	7.97	7.97	4.50	4.50	63.32	66.73
26	Kendrapara	Pattamundai	0.0	0.00	1.50	1.50	0.0	0.00	0.7	0.01	0.00	0.00	7.97	7.97	1.80	1.80	119.67	55.17
27	Keonjhar	Anandapur	0.0	0.00	1.50	1.50	0.0	0.00	0.7	0.01	0.00	0.00	7.97	7.97	2.35	2.35	94.02	28.35
28	Keonjhar	Barbil	0.0	0.00	1.50	1.50	0.0	0.00	0.0	0.01	2.94	2.94	7.97	7.97	3.95	3.95	55.37	58.00
29	Keonjhar	Joda	0.0	0.00	1.50	1.50	0.0	0.00	0.0	0.01	2.94	2.94	7.97	7.97	4.30	4.30	62.80	65.91
30	Keonjhar	Keonjhar	0.0	0.00	1.50	1.50	0.0	0.00	1.0	0.97	0.00	0.00	7.97	7.97	3.80	3.80	40.63	42.78
31	Khordha	Bhubaneswar	0.0	0.00	33.00	33.00	0.0	0.00	8.6	8.61	8.81	8.81	195.65	195.65	86.10	86.10	1412.39	1209.82
32	Khordha	Jatani	0.0	0.00	1.50	1.50	0.0	0.00	0.0	0.01	2.94	2.94	7.97	7.97	3.90	3.90	52.67	55.36
33	Khordha	Khordha	0.0	0.00	1.50	1.50	0.0	0.00	1.0	0.97	0.00	0.00	7.97	7.97	2.90	2.90	45.15	31.32

D. B. J.
15/3/2024

Head Wise NUHM PIP 2024-26			143		144		145		146		147		148		149		Total	
Sl. No.	District	City/ Town	Incentives(Allowance, Incentives, staff welfare fund)		Incentives under CPHC		Costs for HR Recruitment and Outsourcing		Planning and Program Management		PPP		State specific Programme Innovations and Interventions		Untied Fund			
34	Koraput	Jeypore	0.0	0.00	3.00	3.00	0.0	0.00	0.0	0.02	5.88	5.88	15.94	15.94	4.40	4.40	142.65	103.03
35	Koraput	Koraput	0.0	0.00	1.50	1.50	0.0	0.00	1.0	0.97	2.94	2.94	7.97	7.97	2.95	2.95	108.18	65.16
36	Koraput	Sunabeda	0.0	0.00	1.50	1.50	0.0	0.00	0.0	0.01	0.00	0.00	7.97	7.97	2.95	2.95	33.98	35.29
37	Malkangiri	Malkangiri	0.0	0.00	1.50	1.50	0.0	0.00	1.0	0.97	2.94	2.94	7.97	7.97	3.15	3.15	56.59	58.90
38	Mayurbhanj	Baripada	0.0	0.00	4.50	4.50	0.0	0.00	1.0	0.99	2.94	2.94	23.90	23.90	8.20	8.20	145.13	150.56
39	Mayurbhanj	Rairangpur	0.0	0.00	1.50	1.50	0.0	0.00	0.0	0.01	0.00	0.00	7.97	7.97	2.00	2.00	52.32	54.34
40	Nawarangpur	Nawarangpur	0.0	0.00	1.50	1.50	0.0	0.00	1.0	0.97	0.00	0.00	7.97	7.97	2.85	2.85	44.97	46.61
41	Nayagarh	Nayagarh	0.0	0.00	0.00	0.00	0.0	0.00	1.0	0.96	0.00	0.00	0.00	0.00	0.40	0.40	11.05	12.00
42	Puri	Puri	0.0	0.00	7.50	7.50	0.0	0.00	1.0	1.01	0.00	0.00	39.84	39.84	13.75	13.75	268.66	210.26
43	Rayagada	Gunupur	0.0	0.00	1.50	1.50	0.0	0.00	0.0	0.01	0.00	0.00	7.97	7.97	3.40	3.40	54.34	56.77
44	Rayagada	Rayagada	0.0	0.00	3.00	3.00	0.0	0.00	1.0	0.98	0.00	0.00	15.94	15.94	5.30	5.30	89.80	93.38
45	Sambalpur	Sambalpur	0.0	0.00	12.00	12.00	0.0	0.00	6.7	6.68	0.00	0.00	63.74	63.74	24.90	25.65	371.47	358.36
46	Sonepur	Sonepur	0.0	0.00	0.00	0.00	0.0	0.00	1.0	0.96	0.00	0.00	0.00	0.00	0.70	0.70	11.69	12.83
47	Sundargarh	Biramitrapur	0.0	0.00	1.50	1.50	0.0	0.00	0.0	0.01	0.00	0.00	7.97	7.97	3.65	3.65	56.05	58.98
48	Sundargarh	Rajgangpur	0.0	0.00	1.50	1.50	0.0	0.00	0.0	0.01	0.00	0.00	7.97	7.97	3.05	3.05	51.92	54.65
49	Sundargarh	Rourkela	0.0	0.00	15.00	15.00	0.0	0.00	6.7	6.69	8.81	8.81	84.77	84.77	44.10	44.10	634.71	603.58
50	Sundargarh	Sundargarh	0.0	0.00	1.50	1.50	0.0	0.00	1.0	0.97	2.94	2.94	7.97	7.97	4.25	4.25	65.30	69.29
51	Cuttack	Cuttack-dist	0.0	0.00	0.00	0.00	0.0	0.00	0.0	0.00	0.00	0.00	0.00	0.00	0.00	0.00	0.35	0.35
52	Ganjam	Ganjam	0.0	0.00	0.00	0.00	0.0	0.00	0.0	0.00	0.00	0.00	0.00	0.00	0.00	0.00	0.78	0.78
53	Nuapara	Nuapara	0.0	0.00	0.00	0.00	0.0	0.00	0.0	0.00	0.00	0.00	0.00	0.00	0.00	0.00	0.69	0.69
54	Sambalpur	Sambalpur-dist	0.0	0.00	0.00	0.00	0.0	0.00	0.0	0.00	0.00	0.00	0.00	0.00	0.00	0.00	0.35	0.35
55	SPMU	SPMU	0.0	0.00	0.00	0.00	0.0	0.00	28.7	29.81	6.00	0.00	0.00	0.00	0.00	0.00	1658.76	1717.62
	Total		0.00	0.00	174.00	174.00	0.00	0.00	95.64	92.58	100.01	94.01	959.90	959.90	403.45	404.95	8682.03	7853.81

D. B. G.
15/3/2024

City wise Clinical HR Annexure

Sl. No	Name of the District	Name of the City	ANM (U.8.1.1.1)							SN- UPHC (U.8.1.2.1)						
			No of Total Position	Base 2023-24	Increment (5%)	Revised Base 2024-25	PI Maximum 25%	Total Per Month	Budget Approved	No of Total Position	Base 2023-24	Increment (5%)	Revised Base 2024-25	PI Maximum 25%	Total Per Month	Budget Approved
1	Angul	Angul	1	16301	815	17116	4279	21395	256740	2	20949	1047	21996	5499	27495	659880
2	Angul	Talcher	5	16301	815	17116	4279	21395	1283700	2	20949	1047	21996	5499	27495	659880
3	Balasore	Balasore	5	16301	815	17116	4279	21395	1283700	2	20949	1047	21996	5499	27495	659880
4	Balasore	Soro	5	16301	815	17116	4279	21395	1283700	2	20949	1047	21996	5499	27495	659880
5	Bargarh	Bargarh	2	16301	815	17116	4279	21395	513480	3	20949	1047	21996	5499	27495	989820
6	Bhadrak	Bhadrak	3	16301	815	17116	4279	21395	770220	3	20949	1047	21996	5499	27495	989820
7	Bolangir	Bolangir	0	16301	815	17116	4279	21395	0	4	20949	1047	21996	5499	27495	1319760
8	Boudh	Boudh	3	16301	815	17116	4279	21395	770220	0	20949	1047	21996	5499	27495	0
9	Cuttack	Choudwar	0	16301	815	17116	4279	21395	0	2	20949	1047	21996	5499	27495	659880
10	Cuttack	Cuttack	0	16301	815	17116	4279	21395	0	11	20949	1047	21996	5499	27495	3629340
11	Deogarh	Deogarh	3	16301	815	17116	4279	21395	770220	0	20949	1047	21996	5499	27495	0
12	Dhenkanal	Dhenkanal	1	16301	815	17116	4279	21395	256740	0	20949	1047	21996	5499	27495	0
13	Gajapati	Paralakhemundi	0	16301	815	17116	4279	21395	0	1	20949	1047	21996	5499	27495	329940
14	Ganjam	Berhampur	5	16301	815	17116	4279	21395	1283700	14	20949	1047	21996	5499	27495	4619160
15	Ganjam	Chhatrapur	3	16301	815	17116	4279	21395	770220	0	20949	1047	21996	5499	27495	0
16	Jagatsinghpur	Jagatsinghpur	2	16301	815	17116	4279	21395	513480	2	20949	1047	21996	5499	27495	659880
17	Jagatsinghpur	Paradih	2	16301	815	17116	4279	21395	513480	2	20949	1047	21996	5499	27495	659880
18	Jajpur	Byasanagar	1	16301	815	17116	4279	21395	256740	2	20949	1047	21996	5499	27495	659880
19	Jajpur	Jajpur	1	16301	815	17116	4279	21395	256740	2	20949	1047	21996	5499	27495	659880
20	Jharsuguda	Belpahara	2	16301	815	17116	4279	21395	513480	2	20949	1047	21996	5499	27495	659880
21	Jharsuguda	Brajarajnagar	0	16301	815	17116	4279	21395	0	2	20949	1047	21996	5499	27495	659880
22	Jharsuguda	Jharsuguda	2	16301	815	17116	4279	21395	513480	2	20949	1047	21996	5499	27495	659880
23	Kalahandi	Bhawanipatna	0	16301	815	17116	4279	21395	0	2	20949	1047	21996	5499	27495	659880
24	Kandhamal	Phulabani	0	16301	815	17116	4279	21395	0	2	20949	1047	21996	5499	27495	659880
25	Kendrapara	Kendrapara	3	16301	815	17116	4279	21395	770220	2	20949	1047	21996	5499	27495	659880
26	Kendrapara	Pattamundai	4	16301	815	17116	4279	21395	1026960	2	20949	1047	21996	5499	27495	659880
27	Keonjhar	Anandapur	0	16301	815	17116	4279	21395	0	1	20949	1047	21996	5499	27495	329940
28	Keonjhar	Barbil	2	16301	815	17116	4279	21395	513480	2	20949	1047	21996	5499	27495	659880
29	Keonjhar	Joda	5	16301	815	17116	4279	21395	1283700	2	20949	1047	21996	5499	27495	659880
30	Keonjhar	Keonjhar	1	16301	815	17116	4279	21395	256740	0	20949	1047	21996	5499	27495	0
31	Khordha	Bhubaneswar	21	16301	815	17116	4279	21395	5391540	11	20949	1047	21996	5499	27495	3629340
32	Khordha	Jatani	1	16301	815	17116	4279	21395	256740	2	20949	1047	21996	5499	27495	659880
33	Khordha	Khordha	0	16301	815	17116	4279	21395	0	0	20949	1047	21996	5499	27495	0
34	Koraput	Jeypore	2	16301	815	17116	4279	21395	513480	4	20949	1047	21996	5499	27495	1319760
35	Koraput	Koraput	0	16301	815	17116	4279	21395	0	2	20949	1047	21996	5499	27495	659880
36	Koraput	Sunabeda	0	16301	815	17116	4279	21395	0	2	20949	1047	21996	5499	27495	659880
37	Malkangiri	Malkangiri	0	16301	815	17116	4279	21395	0	2	20949	1047	21996	5499	27495	659880
38	Mayurbhanj	Baripada	3	16301	815	17116	4279	21395	770220	6	20949	1047	21996	5499	27495	1979640
39	Mayurbhanj	Rairangpur	3	16301	815	17116	4279	21395	770220	2	20949	1047	21996	5499	27495	659880
40	Nawarangpur	Nawarangpur	1	16301	815	17116	4279	21395	256740	2	20949	1047	21996	5499	27495	659880
41	Nayagarh	Nayagarh	3	16301	815	17116	4279	21395	770220	0	20949	1047	21996	5499	27495	0
42	Puri	Puri	4	16301	815	17116	4279	21395	1026960	7	20949	1047	21996	5499	27495	2309580
43	Rayagada	Gunupur	3	16301	815	17116	4279	21395	770220	2	20949	1047	21996	5499	27495	659880
44	Rayagada	Rayagada	2	16301	815	17116	4279	21395	513480	3	20949	1047	21996	5499	27495	989820
45	Sambalpur	Sambalpur	7	16301	815	17116	4279	21395	1797180	10	20949	1047	21996	5499	27495	3299400
46	Sonepur	Sonepur	3	16301	815	17116	4279	21395	770220	0	20949	1047	21996	5499	27495	0
47	Sundargarh	Biramitrapur	4	16301	815	17116	4279	21395	1026960	2	20949	1047	21996	5499	27495	659880
48	Sundargarh	Rajgangpur	2	16301	815	17116	4279	21395	513480	2	20949	1047	21996	5499	27495	659880
49	Sundargarh	Rourkela	13	16301	815	17116	4279	21395	3337620	19	20949	1047	21996	5499	27495	6268860
50	Sundargarh	Sundargarh	1	16301	815	17116	4279	21395	256740	2	20949	1047	21996	5499	27495	659880
55	SPMU	SPMU	305	16301	815	17116	4279	21395	78305700	79	20949	1047	21996	5499	27495	26065260
Sub-Total			439						112708860	232						76546080

As per state Govt Decision different categories of contractual paramedics engaged under NHM like SN, ANM, LT, Pharmacists, Radiographer, MPW(M) etc. working at facility level only are being inducted to Govt. regular system. The base remuneration approved under HHM PIP against such staff shall be transferred to the state treasury till continuation of NHM. Additional amount towards salary as per regular cader norm shall be paid by state Govt. About 5000 out of 10000 paramedics sanctioned under NHM have been inducted to Govt system. Accordingly the base remuneration have been proposed as they will not receive Performance incentive in the regular system. However, in case any staff is not able to be inducted to the regular system due to any reason, they will continue with NHM as per the NHM remuneration structure.

D. B. Singh
15/12/2024

Sl. No	Name of the District	Name of the City	SN- UCHC (U.8.1.2.2)							LT- UPHC (U.8.1.3.1)						
			No of Total Position	Base 2023-24	Increment (5%)	Revised Base 2024-25	PI Maximum 25%	Total Per Month	Budget Approved	No of Total Position	Base 2023-24	Increment (5%)	Revised Base 2024-25	PI Maximum 25%	Total Per Month	Budget Approved
1	Angul	Angul	0	20949	1047	21996	5499	27495	0	1	16864	843	17707	4427	22134	265608
2	Angul	Talcher	0	20949	1047	21996	5499	27495	0	1	16864	843	17707	4427	22134	265608
3	Balasore	Balasore	0	20949	1047	21996	5499	27495	0	2	16864	843	17707	4427	22134	531216
4	Balasore	Soro	0	20949	1047	21996	5499	27495	0	1	16864	843	17707	4427	22134	265608
5	Bargarh	Bargarh	0	20949	1047	21996	5499	27495	0	1	16864	843	17707	4427	22134	265608
6	Bhadrak	Bhadrak	0	20949	1047	21996	5499	27495	0	2	16864	843	17707	4427	22134	531216
7	Bolangir	Bolangir	0	20949	1047	21996	5499	27495	0	2	16864	843	17707	4427	22134	531216
8	Boudh	Boudh	0	20949	1047	21996	5499	27495	0	0	16864	843	17707	4427	22134	0
9	Cuttack	Choudwar	0	20949	1047	21996	5499	27495	0	1	16864	843	17707	4427	22134	265608
10	Cuttack	Cuttack	20	20949	1047	21996	5499	27495	6598800	5	16864	843	17707	4427	22134	1328040
11	Deogarh	Deogarh	0	20949	1047	21996	5499	27495	0	0	16864	843	17707	4427	22134	0
12	Dhenkanal	Dhenkanal	0	20949	1047	21996	5499	27495	0	1	16864	843	17707	4427	22134	265608
13	Gajapati	Paralakhemundi	0	20949	1047	21996	5499	27495	0	1	16864	843	17707	4427	22134	265608
14	Ganjam	Berhampur	0	20949	1047	21996	5499	27495	0	6	16864	843	17707	4427	22134	1593648
15	Ganjam	Chhatrapur	0	20949	1047	21996	5499	27495	0	0	16864	843	17707	4427	22134	0
16	Jagatsinghpur	Jagatsinghpur	0	20949	1047	21996	5499	27495	0	1	16864	843	17707	4427	22134	265608
17	Jagatsinghpur	Paradip	0	20949	1047	21996	5499	27495	0	1	16864	843	17707	4427	22134	265608
18	Jaipur	Byasanagar	0	20949	1047	21996	5499	27495	0	1	16864	843	17707	4427	22134	265608
19	Jaipur	Jaipur	0	20949	1047	21996	5499	27495	0	1	16864	843	17707	4427	22134	265608
20	Jharsuguda	Belpahara	0	20949	1047	21996	5499	27495	0	1	16864	843	17707	4427	22134	265608
21	Jharsuguda	Brajarainagar	0	20949	1047	21996	5499	27495	0	1	16864	843	17707	4427	22134	265608
22	Jharsuguda	Jharsuguda	0	20949	1047	21996	5499	27495	0	2	16864	843	17707	4427	22134	531216
23	Kalahandi	Bhawaniapatna	0	20949	1047	21996	5499	27495	0	1	16864	843	17707	4427	22134	265608
24	Kandhamal	Phulabani	0	20949	1047	21996	5499	27495	0	1	16864	843	17707	4427	22134	265608
25	Kendrapara	Kendrapara	0	20949	1047	21996	5499	27495	0	1	16864	843	17707	4427	22134	265608
26	Kendrapara	Pattamundai	0	20949	1047	21996	5499	27495	0	1	16864	843	17707	4427	22134	265608
27	Keonjhar	Anandapur	0	20949	1047	21996	5499	27495	0	1	16864	843	17707	4427	22134	265608
28	Keonjhar	Barbil	0	20949	1047	21996	5499	27495	0	1	16864	843	17707	4427	22134	265608
29	Keonjhar	Joda	0	20949	1047	21996	5499	27495	0	1	16864	843	17707	4427	22134	265608
30	Keonjhar	Keonjhar	0	20949	1047	21996	5499	27495	0	1	16864	843	17707	4427	22134	265608
31	Khordha	Bhubaneswar	47	20949	1047	21996	5499	27495	15507180	11	16864	843	17707	4427	22134	2921688
32	Khordha	Jatani	0	20949	1047	21996	5499	27495	0	1	16864	843	17707	4427	22134	265608
33	Khordha	Khordha	0	20949	1047	21996	5499	27495	0	0	16864	843	17707	4427	22134	0
34	Koraput	Jeypore	0	20949	1047	21996	5499	27495	0	2	16864	843	17707	4427	22134	531216
35	Koraput	Koraput	0	20949	1047	21996	5499	27495	0	1	16864	843	17707	4427	22134	265608
36	Koraput	Sunabeda	0	20949	1047	21996	5499	27495	0	1	16864	843	17707	4427	22134	265608
37	Malkangiri	Malkangiri	0	20949	1047	21996	5499	27495	0	1	16864	843	17707	4427	22134	265608
38	Mayurbhanj	Baripada	0	20949	1047	21996	5499	27495	0	3	16864	843	17707	4427	22134	796824
39	Mayurbhanj	Rairangpur	0	20949	1047	21996	5499	27495	0	1	16864	843	17707	4427	22134	265608
40	Nawarangpur	Nawarangpur	0	20949	1047	21996	5499	27495	0	1	16864	843	17707	4427	22134	265608
41	Nayagarh	Nayagarh	0	20949	1047	21996	5499	27495	0	0	16864	843	17707	4427	22134	0
42	Puri	Puri	0	20949	1047	21996	5499	27495	0	5	16864	843	17707	4427	22134	1328040
43	Rayagada	Gunupur	0	20949	1047	21996	5499	27495	0	1	16864	843	17707	4427	22134	265608
44	Rayagada	Rayagada	0	20949	1047	21996	5499	27495	0	2	16864	843	17707	4427	22134	531216
45	Sambalpur	Sambalpur	0	20949	1047	21996	5499	27495	0	4	16864	843	17707	4427	22134	1062432
46	Sonepur	Sonepur	0	20949	1047	21996	5499	27495	0	0	16864	843	17707	4427	22134	0
47	Sundargarh	Biramitrapur	0	20949	1047	21996	5499	27495	0	1	16864	843	17707	4427	22134	265608
48	Sundargarh	Raigangpur	0	20949	1047	21996	5499	27495	0	1	16864	843	17707	4427	22134	265608
49	Sundargarh	Rourkela	8	20949	1047	21996	5499	27495	2639520	10	16864	843	17707	4427	22134	2656080
50	Sundargarh	Sundargarh	0	20949	1047	21996	5499	27495	0	1	16864	843	17707	4427	22134	265608
55	SPMU	SPMU	24	20949	1047	21996	5499	27495	7918560	29	16864	843	17707	4427	22134	7702632
Sub-Total			99						32664060	116						30810528

D. B. / 15/12/2024

Sl. No	Name of the District	Name of the City	LT- UCHC (U.8.1.3.1)							Pharmacists- UPHC (U.8.1.4.1)						
			No of Total Position	Base 2023-24	Increment (5%)	Revised Base 2024-25	PI Maximum 25%	Total Per Month	Budget Approved	No of Total Position	Base 2023-24	Increment (5%)	Revised Base 2024-25	PI Maximum 25%	Total Per Month	Budget Approved
1	Angul	Angul	0	16864	843	17707	4427	22134	0	1	16864	843	17707	4427	22134	265608
2	Angul	Talcher	0	16864	843	17707	4427	22134	0	1	16864	843	17707	4427	22134	265608
3	Balasore	Balasore	0	16864	843	17707	4427	22134	0	2	16864	843	17707	4427	22134	531216
4	Balasore	Soro	0	16864	843	17707	4427	22134	0	1	16864	843	17707	4427	22134	265608
5	Bargarh	Bargarh	0	16864	843	17707	4427	22134	0	2	16864	843	17707	4427	22134	531216
6	Bhadrak	Bhadrak	0	16864	843	17707	4427	22134	0	1	16864	843	17707	4427	22134	265608
7	Bolangir	Bolangir	0	16864	843	17707	4427	22134	0	2	16864	843	17707	4427	22134	531216
8	Boudh	Boudh	0	16864	843	17707	4427	22134	0	0	16864	843	17707	4427	22134	0
9	Cuttack	Choudwar	0	16864	843	17707	4427	22134	0	1	16864	843	17707	4427	22134	265608
10	Cuttack	Cuttack	5	16864	843	17707	4427	22134	1328040	6	16864	843	17707	4427	22134	1593648
11	Deogarh	Deogarh	0	16864	843	17707	4427	22134	0	0	16864	843	17707	4427	22134	0
12	Dhenkanal	Dhenkanal	0	16864	843	17707	4427	22134	0	0	16864	843	17707	4427	22134	0
13	Gajapati	Paralakhemundi	0	16864	843	17707	4427	22134	0	0	16864	843	17707	4427	22134	0
14	Ganjam	Berhampur	0	16864	843	17707	4427	22134	0	6	16864	843	17707	4427	22134	1593648
15	Ganjam	Chhatrapur	0	16864	843	17707	4427	22134	0	0	16864	843	17707	4427	22134	0
16	Jagatsinghpur	Jagatsinghpur	0	16864	843	17707	4427	22134	0	1	16864	843	17707	4427	22134	265608
17	Jagatsinghpur	Paradip	0	16864	843	17707	4427	22134	0	1	16864	843	17707	4427	22134	265608
18	Jaipur	Byasanagar	0	16864	843	17707	4427	22134	0	1	16864	843	17707	4427	22134	265608
19	Jaipur	Jaipur	0	16864	843	17707	4427	22134	0	1	16864	843	17707	4427	22134	265608
20	Jharsuguda	Belpahara	0	16864	843	17707	4427	22134	0	0	16864	843	17707	4427	22134	0
21	Jharsuguda	Brajarainagar	0	16864	843	17707	4427	22134	0	1	16864	843	17707	4427	22134	265608
22	Jharsuguda	Jharsuguda	0	16864	843	17707	4427	22134	0	2	16864	843	17707	4427	22134	531216
23	Kalahandi	Bhawaniapatna	0	16864	843	17707	4427	22134	0	1	16864	843	17707	4427	22134	265608
24	Kandhamal	Phulabani	0	16864	843	17707	4427	22134	0	1	16864	843	17707	4427	22134	265608
25	Kendrapara	Kendrapara	0	16864	843	17707	4427	22134	0	1	16864	843	17707	4427	22134	265608
26	Kendrapara	Pattamundai	0	16864	843	17707	4427	22134	0	1	16864	843	17707	4427	22134	265608
27	Keonjhar	Anandapur	0	16864	843	17707	4427	22134	0	1	16864	843	17707	4427	22134	265608
28	Keonjhar	Barbil	0	16864	843	17707	4427	22134	0	1	16864	843	17707	4427	22134	265608
29	Keonjhar	Joda	0	16864	843	17707	4427	22134	0	1	16864	843	17707	4427	22134	265608
30	Keonjhar	Keonjhar	0	16864	843	17707	4427	22134	0	0	16864	843	17707	4427	22134	0
31	Khordha	Bhubaneswar	11	16864	843	17707	4427	22134	2921688	9	16864	843	17707	4427	22134	2390472
32	Khordha	Jatani	0	16864	843	17707	4427	22134	0	1	16864	843	17707	4427	22134	265608
33	Khordha	Khordha	0	16864	843	17707	4427	22134	0	0	16864	843	17707	4427	22134	0
34	Koraput	Jeypore	0	16864	843	17707	4427	22134	0	2	16864	843	17707	4427	22134	531216
35	Koraput	Koraput	0	16864	843	17707	4427	22134	0	1	16864	843	17707	4427	22134	265608
36	Koraput	Sunabeda	0	16864	843	17707	4427	22134	0	1	16864	843	17707	4427	22134	265608
37	Malkangiri	Malkangiri	0	16864	843	17707	4427	22134	0	1	16864	843	17707	4427	22134	265608
38	Mayurbhanj	Baripada	0	16864	843	17707	4427	22134	0	3	16864	843	17707	4427	22134	796824
39	Mayurbhanj	Rairangpur	0	16864	843	17707	4427	22134	0	1	16864	843	17707	4427	22134	265608
40	Nawarangpur	Nawarangpur	0	16864	843	17707	4427	22134	0	1	16864	843	17707	4427	22134	265608
41	Nayagarh	Nayagarh	0	16864	843	17707	4427	22134	0	0	16864	843	17707	4427	22134	0
42	Puri	Puri	0	16864	843	17707	4427	22134	0	2	16864	843	17707	4427	22134	531216
43	Rayagada	Gunupur	0	16864	843	17707	4427	22134	0	1	16864	843	17707	4427	22134	265608
44	Rayagada	Rayagada	0	16864	843	17707	4427	22134	0	1	16864	843	17707	4427	22134	265608
45	Sambalpur	Sambalpur	0	16864	843	17707	4427	22134	0	1	16864	843	17707	4427	22134	265608
46	Sonepur	Sonepur	0	16864	843	17707	4427	22134	0	0	16864	843	17707	4427	22134	0
47	Sundargarh	Biramitrapur	0	16864	843	17707	4427	22134	0	1	16864	843	17707	4427	22134	265608
48	Sundargarh	Raigangpur	0	16864	843	17707	4427	22134	0	1	16864	843	17707	4427	22134	265608
49	Sundargarh	Rourkela	3	16864	843	17707	4427	22134	796824	8	16864	843	17707	4427	22134	2124864
50	Sundargarh	Sundargarh	0	16864	843	17707	4427	22134	0	1	16864	843	17707	4427	22134	265608
55	SPMU	SPMU	4	16864	843	17707	4427	22134	1062432	3	16864	843	17707	4427	22134	796824
Sub-Total			23						6108984	76						20186208

D. B. / 15/12/2024

Sl. No	Name of the District	Name of the City	Pharmacists- UCHC (U.8.1.4.2)							Medical Officer UPHC- Full Time (U.8.1.8.1.1)							
			No of Total Position	Base 2023-24	Increment (5%)	Revised Base 2024-25	PI Maximum 25%	Total Per Month	Budget Approved	No of Total Position	Base 2023-24	Increment (5%)	Revised Base 2024-25	PI Maximum 25%	KBK Incentive	Total Per Month	Total Budget
1	Angul	Angul	0	16864	843	17707	4427	22134	0	1	77189	3859	81049	20262		101311	1215732
2	Angul	Talcher	0	16864	843	17707	4427	22134	0	1	77189	3859	81049	20262		101311	1215732
3	Balasore	Balasore	0	16864	843	17707	4427	22134	0	2	77189	3859	81049	20262		101311	2431464
4	Balasore	Soro	0	16864	843	17707	4427	22134	0	1	77189	3859	81049	20262		101311	1215732
5	Bargarh	Bargarh	0	16864	843	17707	4427	22134	0	0	77189	3859	81049	20262		101311	0
6	Bhadrak	Bhadrak	0	16864	843	17707	4427	22134	0	2	77189	3859	81049	20262		101311	2431464
7	Bolangir	Bolangir	0	16864	843	17707	4427	22134	0	2	77189	3859	81049	20262	10000	111311	2671464
8	Boudh	Boudh	0	16864	843	17707	4427	22134	0	0	77189	3859	81049	20262			
9	Cuttack	Choudwar	0	16864	843	17707	4427	22134	0	1	77189	3859	81049	20262		101311	1215732
10	Cuttack	Cuttack	2	16864	843	17707	4427	22134	531216	6	77189	3859	81049	20262		101311	7294392
11	Deogarh	Deogarh	0	16864	843	17707	4427	22134	0	0	77189	3859	81049	20262			
12	Dhenkanal	Dhenkanal	0	16864	843	17707	4427	22134	0	0	77189	3859	81049	20262		101311	0
13	Gajapati	Paralakhemundi	0	16864	843	17707	4427	22134	0	1	77189	3859	81049	20262	10000	111311	1335732
14	Ganjam	Berhampur	0	16864	843	17707	4427	22134	0	7	77189	3859	81049	20262		101311	8510124
15	Ganjam	Chhatrapur	0	16864	843	17707	4427	22134	0	0	77189	3859	81049	20262		101311	0
16	Jagatsinghpur	Jagatsinghpur	0	16864	843	17707	4427	22134	0	1	77189	3859	81049	20262		101311	1215732
17	Jagatsinghpur	Paradip	0	16864	843	17707	4427	22134	0	1	77189	3859	81049	20262		101311	1215732
18	Jajpur	Byasanagar	0	16864	843	17707	4427	22134	0	1	77189	3859	81049	20262		101311	1215732
19	Jajpur	Jajpur	0	16864	843	17707	4427	22134	0	1	77189	3859	81049	20262		101311	1215732
20	Jharsuguda	Belpahara	0	16864	843	17707	4427	22134	0	0	77189	3859	81049	20262		101311	0
21	Jharsuguda	Brajarainagar	0	16864	843	17707	4427	22134	0	0	77189	3859	81049	20262		101311	0
22	Jharsuguda	Jharsuguda	0	16864	843	17707	4427	22134	0	1	77189	3859	81049	20262		101311	1215732
23	Kalahandi	Bhawanipatna	0	16864	843	17707	4427	22134	0	1	77189	3859	81049	20262	10000	111311	1335732
24	Kandhamal	Phulabani	0	16864	843	17707	4427	22134	0	0	77189	3859	81049	20262	10000	111311	0
25	Kendrapara	Kendrapara	0	16864	843	17707	4427	22134	0	1	77189	3859	81049	20262		101311	1215732
26	Kendrapara	Pattamundai	0	16864	843	17707	4427	22134	0	1	77189	3859	81049	20262		101311	1215732
27	Keonjhar	Anandapur	0	16864	843	17707	4427	22134	0	0	77189	3859	81049	20262			
28	Keonjhar	Barbil	0	16864	843	17707	4427	22134	0	1	77189	3859	81049	20262		101311	1215732
29	Keonjhar	Joda	0	16864	843	17707	4427	22134	0	1	77189	3859	81049	20262		101311	1215732
30	Keonjhar	Keonjhar	0	16864	843	17707	4427	22134	0	0	77189	3859	81049	20262		101311	0
31	Khordha	Bhubaneswar	0	16864	843	17707	4427	22134	0	15	77189	3859	81049	20262		101311	18235980
32	Khordha	Jatani	0	16864	843	17707	4427	22134	0	1	77189	3859	81049	20262		101311	1215732
33	Khordha	Khordha	0	16864	843	17707	4427	22134	0	0	77189	3859	81049	20262		101311	0
34	Koraput	Jeypore	0	16864	843	17707	4427	22134	0	2	77189	3859	81049	20262	10000	111311	2671464
35	Koraput	Koraput	0	16864	843	17707	4427	22134	0	1	77189	3859	81049	20262	10000	111311	1335732
36	Koraput	Sunabeda	0	16864	843	17707	4427	22134	0	0	77189	3859	81049	20262		101311	0
37	Malkangiri	Malkangiri	0	16864	843	17707	4427	22134	0	1	77189	3859	81049	20262	10000	111311	1335732
38	Mayurbhanj	Baripada	0	16864	843	17707	4427	22134	0	2	77189	3859	81049	20262		101311	2431464
39	Mayurbhanj	Rairangpur	0	16864	843	17707	4427	22134	0	1	77189	3859	81049	20262		101311	1215732
40	Nawarangpur	Nawarangpur	0	16864	843	17707	4427	22134	0	0	77189	3859	81049	20262	10000	111311	0
41	Nayagarh	Nayagarh	0	16864	843	17707	4427	22134	0	0	77189	3859	81049	20262		101311	0
42	Puri	Puri	0	16864	843	17707	4427	22134	0	3	77189	3859	81049	20262		101311	3647196
43	Rayagada	Gunupur	0	16864	843	17707	4427	22134	0	1	77189	3859	81049	20262	10000	111311	1335732
44	Rayagada	Rayagada	0	16864	843	17707	4427	22134	0	1	77189	3859	81049	20262	10000	111311	1335732
45	Sambalpur	Sambalpur	0	16864	843	17707	4427	22134	0	4	77189	3859	81049	20262		101311	4862928
46	Sonepur	Sonepur	0	16864	843	17707	4427	22134	0	0	77189	3859	81049	20262		101311	0
47	Sundargarh	Biramitrapur	0	16864	843	17707	4427	22134	0	1	77189	3859	81049	20262		101311	1215732
48	Sundargarh	Rajgangpur	0	16864	843	17707	4427	22134	0	1	77189	3859	81049	20262		101311	1215732
49	Sundargarh	Rourkela	0	16864	843	17707	4427	22134	0	6	77189	3859	81049	20262		101311	7294392
50	Sundargarh	Sundargarh	0	16864	843	17707	4427	22134	0	1	77189	3859	81049	20262		101311	1215732
55	SPMU	SPMU	0	16864	843	17707	4427	22134	0		77189	3859	81049	20262		101311	240000
Sub-Total			2						531216	75							92619900

D. B. / 15/8/2024

Sl. No	Name of the District	Name of the City	Medical Officer UCHC- Full Time (U.8.1.8.3.1)								Paediatrician (U.8.1.6.2)							
			No of Total Position	Base 2023-24	Increment (5%)	Revised Base 2024-25	PI Maximum 25%	KBK Incentive	Total Per Month	Total Budget	No of Total Position	Base 2023-24	Increment (5%)	Revised Base 2024-25	PI Maximum 25%	KBK Incentive	Total Per Month	Total Budget
1	Angul	Angul		77189	3859	81049	20262		101311	0		96489	4824	101313	25328		126641	0
2	Angul	Talcher		77189	3859	81049	20262		101311	0		96489	4824	101313	25328		126641	0
3	Balasore	Balasore		77189	3859	81049	20262		101311	0		96489	4824	101313	25328		126641	0
4	Balasore	Soro		77189	3859	81049	20262		101311	0		96489	4824	101313	25328		126641	0
5	Bargarh	Bargarh		77189	3859	81049	20262		101311	0		96489	4824	101313	25328		126641	0
6	Bhadrak	Bhadrak		77189	3859	81049	20262		101311	0		96489	4824	101313	25328		126641	0
7	Bolangir	Bolangir		77189	3859	81049	20262		101311	0		96489	4824	101313	25328		126641	0
8	Boudh	Boudh		77189	3859	81049	20262		101311	0		96489	4824	101313	25328		126641	0
9	Cuttack	Choudwar		77189	3859	81049	20262		101311	0		96489	4824	101313	25328		126641	0
10	Cuttack	Cuttack	2	77189	3859	81049	20262		101311	2431464		96489	4824	101313	25328		126641	0
11	Deogarh	Deogarh		77189	3859	81049	20262		101311	0		96489	4824	101313	25328		126641	0
12	Dhenkanal	Dhenkanal		77189	3859	81049	20262		101311	0		96489	4824	101313	25328		126641	0
13	Gajapati	Paralakhemundi		77189	3859	81049	20262		101311	0		96489	4824	101313	25328		126641	0
14	Ganjam	Berhampur		77189	3859	81049	20262		101311	0		96489	4824	101313	25328		126641	0
15	Ganjam	Chhatrapur		77189	3859	81049	20262		101311	0		96489	4824	101313	25328		126641	0
16	Jagatsinghpur	Jagatsinghpur		77189	3859	81049	20262		101311	0		96489	4824	101313	25328		126641	0
17	Jagatsinghpur	Paradip		77189	3859	81049	20262		101311	0		96489	4824	101313	25328		126641	0
18	Jaipur	Byasanagar		77189	3859	81049	20262		101311	0		96489	4824	101313	25328		126641	0
19	Jaipur	Jaipur		77189	3859	81049	20262		101311	0		96489	4824	101313	25328		126641	0
20	Jharsuguda	Belpahara		77189	3859	81049	20262		101311	0		96489	4824	101313	25328		126641	0
21	Jharsuguda	Brajarainagar		77189	3859	81049	20262		101311	0		96489	4824	101313	25328		126641	0
22	Jharsuguda	Jharsuguda		77189	3859	81049	20262		101311	0		96489	4824	101313	25328		126641	0
23	Kalahandi	Bhawanipatna		77189	3859	81049	20262		101311	0		96489	4824	101313	25328		126641	0
24	Kandhamal	Phulabani		77189	3859	81049	20262		101311	0		96489	4824	101313	25328		126641	0
25	Kendrapara	Kendrapara		77189	3859	81049	20262		101311	0		96489	4824	101313	25328		126641	0
26	Kendrapara	Pattamundai		77189	3859	81049	20262		101311	0		96489	4824	101313	25328		126641	0
27	Keonjhar	Anandapur		77189	3859	81049	20262		101311	0		96489	4824	101313	25328		126641	0
28	Keonjhar	Barbil		77189	3859	81049	20262		101311	0		96489	4824	101313	25328		126641	0
29	Keonjhar	Joda		77189	3859	81049	20262		101311	0		96489	4824	101313	25328		126641	0
30	Keonjhar	Keonjhar		77189	3859	81049	20262		101311	0		96489	4824	101313	25328		126641	0
31	Khordha	Bhubaneswar	1	77189	3859	81049	20262		101311	1215732	1	96489	4824	101313	25328		126641	1519697
32	Khordha	Jatani		77189	3859	81049	20262		101311	0		96489	4824	101313	25328		126641	0
33	Khordha	Khordha		77189	3859	81049	20262		101311	0		96489	4824	101313	25328		126641	0
34	Koraput	Jeyapore		77189	3859	81049	20262		101311	0		96489	4824	101313	25328		126641	0
35	Koraput	Koraput		77189	3859	81049	20262		101311	0		96489	4824	101313	25328		126641	0
36	Koraput	Sunabeda		77189	3859	81049	20262		101311	0		96489	4824	101313	25328		126641	0
37	Malkangiri	Malkangiri		77189	3859	81049	20262		101311	0		96489	4824	101313	25328		126641	0
38	Mayurbhanj	Baripada		77189	3859	81049	20262		101311	0		96489	4824	101313	25328		126641	0
39	Mayurbhanj	Rairangpur		77189	3859	81049	20262		101311	0		96489	4824	101313	25328		126641	0
40	Nawarangpur	Nawarangpur		77189	3859	81049	20262		101311	0		96489	4824	101313	25328		126641	0
41	Nayagarh	Nayagarh		77189	3859	81049	20262		101311	0		96489	4824	101313	25328		126641	0
42	Puri	Puri		77189	3859	81049	20262		101311	0		96489	4824	101313	25328		126641	0
43	Rayagada	Gunupur		77189	3859	81049	20262		101311	0		96489	4824	101313	25328		126641	0
44	Rayagada	Rayagada		77189	3859	81049	20262		101311	0		96489	4824	101313	25328		126641	0
45	Sambalpur	Sambalpur		77189	3859	81049	20262		101311	0		96489	4824	101313	25328		126641	0
46	Sonepur	Sonepur		77189	3859	81049	20262		101311	0		96489	4824	101313	25328		126641	0
47	Sundargarh	Biramitrapur		77189	3859	81049	20262		101311	0		96489	4824	101313	25328		126641	0
48	Sundargarh	Raigangpur		77189	3859	81049	20262		101311	0		96489	4824	101313	25328		126641	0
49	Sundargarh	Rourkela		77189	3859	81049	20262		101311	0		96489	4824	101313	25328		126641	0
50	Sundargarh	Sundargarh		77189	3859	81049	20262		101311	0		96489	4824	101313	25328		126641	0
55	SPMU	SPMU		77189	3859	81049	20262		101311	0		96489	4824	101313	25328		126641	0
Sub-Total			Total	3						3647196	1							1519697

D. B. / 15/3/2024

Sl. No	Name of the District	Name of the City	Other Specialist (U.8.1.6.7)								U.8.1.6.7 Pathology Spl (Part time)				
			No of Total Position	Base 2023-24	Increment (5%)	Revised Base	PI Maximum	KBK Incentiv	Total Per Month	Total Budget	No of Total Position	Per session Cost	Weekly Session	Monthly Cost	Budget Approved
1	Angul	Angul		96489	4824	101313	25328		126641	0					
2	Angul	Talcher		96489	4824	101313	25328		126641	0					
3	Balasore	Balasore		96489	4824	101313	25328		126641	0					
4	Balasore	Soro		96489	4824	101313	25328		126641	0					
5	Bargarh	Bargarh		96489	4824	101313	25328		126641	0					
6	Bhadrak	Bhadrak		96489	4824	101313	25328		126641	0					
7	Bolangir	Bolangir		96489	4824	101313	25328		126641	0					
8	Boudh	Boudh		96489	4824	101313	25328		126641	0					
9	Cuttack	Choudwar		96489	4824	101313	25328		126641	0					
10	Cuttack	Cuttack		96489	4824	101313	25328		126641	0	1	3000	6	72000	864000
11	Deogarh	Deogarh		96489	4824	101313	25328		126641	0					
12	Dhenkanal	Dhenkanal		96489	4824	101313	25328		126641	0					
13	Gajapati	Paralakhemundi		96489	4824	101313	25328		126641	0					
14	Ganjam	Berhampur		96489	4824	101313	25328		126641	0					
15	Ganjam	Chhatrapur		96489	4824	101313	25328		126641	0					
16	Jagatsinghpur	Jagatsinghpur		96489	4824	101313	25328		126641	0					
17	Jagatsinghpur	Paradip		96489	4824	101313	25328		126641	0					
18	Jajpur	Byasanagar		96489	4824	101313	25328		126641	0					
19	Jajpur	Jajpur		96489	4824	101313	25328		126641	0					
20	Jharsuguda	Belpahara		96489	4824	101313	25328		126641	0					
21	Jharsuguda	Brajarainagar		96489	4824	101313	25328		126641	0					
22	Jharsuguda	Jharsuguda		96489	4824	101313	25328		126641	0					
23	Kalahandi	Bhawaniapatna		96489	4824	101313	25328		126641	0					
24	Kandhamal	Phulabani		96489	4824	101313	25328		126641	0					
25	Kendrapara	Kendrapara		96489	4824	101313	25328		126641	0					
26	Kendrapara	Pattamundai		96489	4824	101313	25328		126641	0					
27	Keonjhar	Anandapur		96489	4824	101313	25328		126641	0					
28	Keonjhar	Barbil		96489	4824	101313	25328		126641	0					
29	Keonjhar	Joda		96489	4824	101313	25328		126641	0					
30	Keonjhar	Keonjhar		96489	4824	101313	25328		126641	0					
31	Khordha	Bhubaneswar	1	96489	4824	101313	25328		126641	1519697	1	3000	6	72000	864000
32	Khordha	Jatani		96489	4824	101313	25328		126641	0					
33	Khordha	Khordha		96489	4824	101313	25328		126641	0					
34	Koraput	Jeypore		96489	4824	101313	25328		126641	0					
35	Koraput	Koraput		96489	4824	101313	25328		126641	0					
36	Koraput	Sunabeda		96489	4824	101313	25328		126641	0					
37	Malkangiri	Malkangiri		96489	4824	101313	25328		126641	0					
38	Mayurbhanj	Baripada		96489	4824	101313	25328		126641	0					
39	Mayurbhanj	Rairangpur		96489	4824	101313	25328		126641	0					
40	Nawarangpur	Nawarangpur		96489	4824	101313	25328		126641	0					
41	Nayagarh	Nayagarh		96489	4824	101313	25328		126641	0					
42	Puri	Puri		96489	4824	101313	25328		126641	0					
43	Rayagada	Gunupur		96489	4824	101313	25328		126641	0					
44	Rayagada	Rayagada		96489	4824	101313	25328		126641	0					
45	Sambalpur	Sambalpur		96489	4824	101313	25328		126641	0					
46	Sonepur	Sonepur		96489	4824	101313	25328		126641	0					
47	Sundargarh	Biramitrapur		96489	4824	101313	25328		126641	0					
48	Sundargarh	Rajgangpur		96489	4824	101313	25328		126641	0					
49	Sundargarh	Rourkela		96489	4824	101313	25328		126641	0	1	3000	6	72000	864000
50	Sundargarh	Sundargarh		96489	4824	101313	25328		126641	0					
55	SPMU	SPMU		96489	4824	101313	25328		126641	0					
Sub-Total			1							1519697	3				2592000

D. B. / 15/12/2024

City wise Clinical HR Annexure

Sl. No	Name of the District	Name of the City	ANM (U.8.1.1.1)							SN- UPHC (U.8.1.2.1)						
			No of Total Position	Base 2024-25	Increment (5%)	Revised Base 2025-26	PI Maximum 25%	Total Per Month	Budget Approved	No of Total Position	Base 2024-25	Increment (5%)	Revised Base 2025-26	PI Maximum 25%	Total Per Month	Budget Approved
1	Angul	Angul	1	17116	856	17972	4493	22465	269580	2	21996	1100	23096	5774	28870	692875
2	Angul	Talcher	5	17116	856	17972	4493	22465	1347900	2	21996	1100	23096	5774	28870	692875
3	Balasore	Balasore	5	17116	856	17972	4493	22465	1347900	2	21996	1100	23096	5774	28870	692875
4	Balasore	Soro	5	17116	856	17972	4493	22465	1347900	2	21996	1100	23096	5774	28870	692875
5	Bargarh	Bargarh	2	17116	856	17972	4493	22465	539160	3	21996	1100	23096	5774	28870	1039313
6	Bhadrak	Bhadrak	3	17116	856	17972	4493	22465	808740	3	21996	1100	23096	5774	28870	1039313
7	Bolangir	Bolangir	0	17116	856	17972	4493	22465	0	4	21996	1100	23096	5774	28870	1385750
8	Boudh	Boudh	3	17116	856	17972	4493	22465	808740	0	21996	1100	23096	5774	28870	0
9	Cuttack	Choudwar	0	17116	856	17972	4493	22465	0	2	21996	1100	23096	5774	28870	692875
10	Cuttack	Cuttack	0	17116	856	17972	4493	22465	0	11	21996	1100	23096	5774	28870	3810814
11	Deogarh	Deogarh	3	17116	856	17972	4493	22465	808740	0	21996	1100	23096	5774	28870	0
12	Dhenkanal	Dhenkanal	1	17116	856	17972	4493	22465	269580	0	21996	1100	23096	5774	28870	0
13	Gajapati	Paralakhemundi	0	17116	856	17972	4493	22465	0	1	21996	1100	23096	5774	28870	346438
14	Ganjam	Berhampur	5	17116	856	17972	4493	22465	1347900	14	21996	1100	23096	5774	28870	4850126
15	Ganjam	Chhatrapur	3	17116	856	17972	4493	22465	808740	0	21996	1100	23096	5774	28870	0
16	Jagatsinghpur	Jagatsinghpur	2	17116	856	17972	4493	22465	539160	2	21996	1100	23096	5774	28870	692875
17	Jagatsinghpur	Paradip	2	17116	856	17972	4493	22465	539160	2	21996	1100	23096	5774	28870	692875
18	Jaipur	Byasanagar	1	17116	856	17972	4493	22465	269580	2	21996	1100	23096	5774	28870	692875
19	Jaipur	Jaipur	1	17116	856	17972	4493	22465	269580	2	21996	1100	23096	5774	28870	692875
20	Jharsuguda	Belpahara	2	17116	856	17972	4493	22465	539160	2	21996	1100	23096	5774	28870	692875
21	Jharsuguda	Brajarajnagar	0	17116	856	17972	4493	22465	0	2	21996	1100	23096	5774	28870	692875
22	Jharsuguda	Jharsuguda	2	17116	856	17972	4493	22465	539160	2	21996	1100	23096	5774	28870	692875
23	Kalahandi	Bhawaniapatna	0	17116	856	17972	4493	22465	0	2	21996	1100	23096	5774	28870	692875
24	Kandhamal	Phulabani	0	17116	856	17972	4493	22465	0	2	21996	1100	23096	5774	28870	692875
25	Kendrapara	Kendrapara	3	17116	856	17972	4493	22465	808740	2	21996	1100	23096	5774	28870	692875
26	Kendrapara	Pattamundai	4	17116	856	17972	4493	22465	1078320	2	21996	1100	23096	5774	28870	692875
27	Keonjhar	Anandapur	0	17116	856	17972	4493	22465	0	1	21996	1100	23096	5774	28870	346438
28	Keonjhar	Barbil	2	17116	856	17972	4493	22465	539160	2	21996	1100	23096	5774	28870	692875
29	Keonjhar	Joda	5	17116	856	17972	4493	22465	1347900	2	21996	1100	23096	5774	28870	692875
30	Keonjhar	Keonjhar	1	17116	856	17972	4493	22465	269580	0	21996	1100	23096	5774	28870	0
31	Khordha	Bhubaneswar	21	17116	856	17972	4493	22465	5661180	11	21996	1100	23096	5774	28870	3810814
32	Khordha	Jatani	1	17116	856	17972	4493	22465	269580	2	21996	1100	23096	5774	28870	692875
33	Khordha	Khordha	0	17116	856	17972	4493	22465	0	0	21996	1100	23096	5774	28870	0
34	Koraput	Jeypore	2	17116	856	17972	4493	22465	539160	4	21996	1100	23096	5774	28870	1385750
35	Koraput	Koraput	0	17116	856	17972	4493	22465	0	2	21996	1100	23096	5774	28870	692875
36	Koraput	Sunabeda	0	17116	856	17972	4493	22465	0	2	21996	1100	23096	5774	28870	692875
37	Malkangiri	Malkangiri	0	17116	856	17972	4493	22465	0	2	21996	1100	23096	5774	28870	692875
38	Mayurbhanj	Baripada	3	17116	856	17972	4493	22465	808740	6	21996	1100	23096	5774	28870	2078626
39	Mayurbhanj	Rairangpur	3	17116	856	17972	4493	22465	808740	2	21996	1100	23096	5774	28870	692875
40	Nawarangpur	Nawarangpur	1	17116	856	17972	4493	22465	269580	2	21996	1100	23096	5774	28870	692875
41	Nayagarh	Nayagarh	3	17116	856	17972	4493	22465	808740	0	21996	1100	23096	5774	28870	0
42	Puri	Puri	4	17116	856	17972	4493	22465	1078320	7	21996	1100	23096	5774	28870	2425063
43	Rayagada	Gunupur	3	17116	856	17972	4493	22465	808740	2	21996	1100	23096	5774	28870	692875
44	Rayagada	Rayagada	2	17116	856	17972	4493	22465	539160	3	21996	1100	23096	5774	28870	1039313
45	Sambalpur	Sambalpur	7	17116	856	17972	4493	22465	1887060	10	21996	1100	23096	5774	28870	3464376
46	Sonepur	Sonepur	3	17116	856	17972	4493	22465	808740	0	21996	1100	23096	5774	28870	0
47	Sundargarh	Biramitrapur	4	17116	856	17972	4493	22465	1078320	2	21996	1100	23096	5774	28870	692875
48	Sundargarh	Raigangpur	2	17116	856	17972	4493	22465	539160	2	21996	1100	23096	5774	28870	692875
49	Sundargarh	Rourkela	13	17116	856	17972	4493	22465	3504540	19	21996	1100	23096	5774	28870	6582314
50	Sundargarh	Sundargarh	1	17116	856	17972	4493	22465	269580	2	21996	1100	23096	5774	28870	692875
55	SPMU	SPMU	305	17116	856	17972	4493	22465	82221900	79	21996	1100	23096	5774	28870	27368570
Sub-Total			439	941380	47069	988460	247115	1235575	118345620	232	1209780	60489	1270269	317570	1587839	80373523

As per state Govt Decision different categories of contractual paramedics engaged under NHM like SN, ANM, LT, Pharmacists, Radiographer, MPW(M) etc. working at facility level only are being inducted to Govt. regular system. The base remuneration approved under HHM PIP against such staff shall be transferred to the state treasury till continuation of NHM. Additional amount towards salary as per regular cader norm shall be paid by state Govt. About 5000 out of 10000 paramedics sanctioned under NHM have been inducted to Govt system. Accordingly the base remuneration have been proposed as they will not receive Performance incentive in the regular system. However, in case any staff is not able to be inducted to the regular system due to any reason, they will continue with NHM as per the NHM remuneration structure.

D. B. Singh
15/12/2024

Sl. No	Name of the District	Name of the City	SN- UCHC (U.8.1.2.2)							LT- UPHC (U.8.1.3.1)						
			No of Total Position	Base 2024-25	Increment (5%)	Revised Base 2025-26	PI Maximum 25%	Total Per Month	Budget Approved	No of Total Position	Base 2024-25	Increment (5%)	Revised Base 2025-26	PI Maximum 25%	Total Per Month	Budget Approved
1	Angul	Angul	0	21996	1100	23096	5774	28870	0	1	17707	885	18592	4648	23240	278884
2	Angul	Talcher	0	21996	1100	23096	5774	28870	0	1	17707	885	18592	4648	23240	278884
3	Balasore	Balasore	0	21996	1100	23096	5774	28870	0	2	17707	885	18592	4648	23240	557768
4	Balasore	Soro	0	21996	1100	23096	5774	28870	0	1	17707	885	18592	4648	23240	278884
5	Bargarh	Bargarh	0	21996	1100	23096	5774	28870	0	1	17707	885	18592	4648	23240	278884
6	Bhadrak	Bhadrak	0	21996	1100	23096	5774	28870	0	2	17707	885	18592	4648	23240	557768
7	Bolangir	Bolangir	0	21996	1100	23096	5774	28870	0	2	17707	885	18592	4648	23240	557768
8	Boudh	Boudh	0	21996	1100	23096	5774	28870	0	0	17707	885	18592	4648	23240	0
9	Cuttack	Choudwar	0	21996	1100	23096	5774	28870	0	1	17707	885	18592	4648	23240	278884
10	Cuttack	Cuttack	20	21996	1100	23096	5774	28870	6928752	5	17707	885	18592	4648	23240	1394421
11	Deogarh	Deogarh	0	21996	1100	23096	5774	28870	0	0	17707	885	18592	4648	23240	0
12	Dhenkanal	Dhenkanal	0	21996	1100	23096	5774	28870	0	1	17707	885	18592	4648	23240	278884
13	Gajapati	Paralakhemundi	0	21996	1100	23096	5774	28870	0	1	17707	885	18592	4648	23240	278884
14	Ganjam	Berhampur	0	21996	1100	23096	5774	28870	0	6	17707	885	18592	4648	23240	1673305
15	Ganjam	Chhatrapur	0	21996	1100	23096	5774	28870	0	0	17707	885	18592	4648	23240	0
16	Jagatsinghpur	Jagatsinghpur	0	21996	1100	23096	5774	28870	0	1	17707	885	18592	4648	23240	278884
17	Jagatsinghpur	Paradip	0	21996	1100	23096	5774	28870	0	1	17707	885	18592	4648	23240	278884
18	Jajpur	Byasanagar	0	21996	1100	23096	5774	28870	0	1	17707	885	18592	4648	23240	278884
19	Jajpur	Jajpur	0	21996	1100	23096	5774	28870	0	1	17707	885	18592	4648	23240	278884
20	Jharsuguda	Belpahara	0	21996	1100	23096	5774	28870	0	1	17707	885	18592	4648	23240	278884
21	Jharsuguda	Brajaraj nagar	0	21996	1100	23096	5774	28870	0	1	17707	885	18592	4648	23240	278884
22	Jharsuguda	Jharsuguda	0	21996	1100	23096	5774	28870	0	2	17707	885	18592	4648	23240	557768
23	Kalahandi	Bhawani patna	0	21996	1100	23096	5774	28870	0	1	17707	885	18592	4648	23240	278884
24	Kandhamal	Phulabani	0	21996	1100	23096	5774	28870	0	1	17707	885	18592	4648	23240	278884
25	Kendrapara	Kendrapara	0	21996	1100	23096	5774	28870	0	1	17707	885	18592	4648	23240	278884
26	Kendrapara	Pattamundai	0	21996	1100	23096	5774	28870	0	1	17707	885	18592	4648	23240	278884
27	Keonjhar	Anandapur	0	21996	1100	23096	5774	28870	0	1	17707	885	18592	4648	23240	278884
28	Keonjhar	Barbil	0	21996	1100	23096	5774	28870	0	1	17707	885	18592	4648	23240	278884
29	Keonjhar	Joda	0	21996	1100	23096	5774	28870	0	1	17707	885	18592	4648	23240	278884
30	Keonjhar	Keonjhar	0	21996	1100	23096	5774	28870	0	1	17707	885	18592	4648	23240	278884
31	Khordha	Bhubaneswar	47	21996	1100	23096	5774	28870	16282567	11	17707	885	18592	4648	23240	3067726
32	Khordha	Jatani	0	21996	1100	23096	5774	28870	0	1	17707	885	18592	4648	23240	278884
33	Khordha	Khordha	0	21996	1100	23096	5774	28870	0	0	17707	885	18592	4648	23240	0
34	Koraput	Jeypore	0	21996	1100	23096	5774	28870	0	2	17707	885	18592	4648	23240	557768
35	Koraput	Koraput	0	21996	1100	23096	5774	28870	0	1	17707	885	18592	4648	23240	278884
36	Koraput	Sunabeda	0	21996	1100	23096	5774	28870	0	1	17707	885	18592	4648	23240	278884
37	Malkangiri	Malkangiri	0	21996	1100	23096	5774	28870	0	1	17707	885	18592	4648	23240	278884
38	Mayurbhanj	Baripada	0	21996	1100	23096	5774	28870	0	3	17707	885	18592	4648	23240	836653
39	Mayurbhanj	Rairangpur	0	21996	1100	23096	5774	28870	0	1	17707	885	18592	4648	23240	278884
40	Nawarangpur	Nawarangpur	0	21996	1100	23096	5774	28870	0	1	17707	885	18592	4648	23240	278884
41	Nayagarh	Nayagarh	0	21996	1100	23096	5774	28870	0	0	17707	885	18592	4648	23240	0
42	Puri	Puri	0	21996	1100	23096	5774	28870	0	5	17707	885	18592	4648	23240	1394421
43	Rayagada	Gunupur	0	21996	1100	23096	5774	28870	0	1	17707	885	18592	4648	23240	278884
44	Rayagada	Rayagada	0	21996	1100	23096	5774	28870	0	2	17707	885	18592	4648	23240	557768
45	Sambalpur	Sambalpur	0	21996	1100	23096	5774	28870	0	4	17707	885	18592	4648	23240	1115537
46	Sonepur	Sonepur	0	21996	1100	23096	5774	28870	0	0	17707	885	18592	4648	23240	0
47	Sundargarh	Biramitrapur	0	21996	1100	23096	5774	28870	0	1	17707	885	18592	4648	23240	278884
48	Sundargarh	Rajgangpur	0	21996	1100	23096	5774	28870	0	1	17707	885	18592	4648	23240	278884
49	Sundargarh	Rourkela	8	21996	1100	23096	5774	28870	2771501	10	17707	885	18592	4648	23240	2788842
50	Sundargarh	Sundargarh	0	21996	1100	23096	5774	28870	0	1	17707	885	18592	4648	23240	278884
55	SPMU	SPMU	24	21996	1100	23096	5774	28870	8314502	29	17707	885	18592	4648	23240	8087642
Sub-Total			99	1209780	60489	1270269	317570	1587839	34297322	116	973885	48694	1022579	255640	1278219	32350567

D. B. / 15/12/2024

Sl. No	Name of the District	Name of the City	LT- UCHC (U.8.1.3.1)							Pharmacists- UPHC (U.8.1.4.1)						
			No of Total Position	Base 2024-25	Increment (5%)	Revised Base 2025-26	PI Maximum 25%	Total Per Month	Budget Approved	No of Total Position	Base 2024-25	Increment (5%)	Revised Base 2025-26	PI Maximum 25%	Total Per Month	Budget Approved
1	Angul	Angul	0	17707	885	18592	4648	23240	0	1	17707	885	18592	4648	23240	278884
2	Angul	Talcher	0	17707	885	18592	4648	23240	0	1	17707	885	18592	4648	23240	278884
3	Balasore	Balasore	0	17707	885	18592	4648	23240	0	2	17707	885	18592	4648	23240	557768
4	Balasore	Soro	0	17707	885	18592	4648	23240	0	1	17707	885	18592	4648	23240	278884
5	Bargarh	Bargarh	0	17707	885	18592	4648	23240	0	2	17707	885	18592	4648	23240	557768
6	Bhadrak	Bhadrak	0	17707	885	18592	4648	23240	0	1	17707	885	18592	4648	23240	278884
7	Bolangir	Bolangir	0	17707	885	18592	4648	23240	0	2	17707	885	18592	4648	23240	557768
8	Boudh	Boudh	0	17707	885	18592	4648	23240	0	0	17707	885	18592	4648	23240	0
9	Cuttack	Choudwar	0	17707	885	18592	4648	23240	0	1	17707	885	18592	4648	23240	278884
10	Cuttack	Cuttack	5	17707	885	18592	4648	23240	1394421	6	17707	885	18592	4648	23240	1673305
11	Deogarh	Deogarh	0	17707	885	18592	4648	23240	0	0	17707	885	18592	4648	23240	0
12	Dhenkanal	Dhenkanal	0	17707	885	18592	4648	23240	0	0	17707	885	18592	4648	23240	0
13	Gajapati	Paralakhemundi	0	17707	885	18592	4648	23240	0	0	17707	885	18592	4648	23240	0
14	Ganjam	Berhampur	0	17707	885	18592	4648	23240	0	6	17707	885	18592	4648	23240	1673305
15	Ganjam	Chhatrapur	0	17707	885	18592	4648	23240	0	0	17707	885	18592	4648	23240	0
16	Jagatsinghpur	Jagatsinghpur	0	17707	885	18592	4648	23240	0	1	17707	885	18592	4648	23240	278884
17	Jagatsinghpur	Paradip	0	17707	885	18592	4648	23240	0	1	17707	885	18592	4648	23240	278884
18	Jajpur	Byasanagar	0	17707	885	18592	4648	23240	0	1	17707	885	18592	4648	23240	278884
19	Jajpur	Jajpur	0	17707	885	18592	4648	23240	0	1	17707	885	18592	4648	23240	278884
20	Jharsuguda	Belpahara	0	17707	885	18592	4648	23240	0	0	17707	885	18592	4648	23240	0
21	Jharsuguda	Brajarajnagar	0	17707	885	18592	4648	23240	0	1	17707	885	18592	4648	23240	278884
22	Jharsuguda	Jharsuguda	0	17707	885	18592	4648	23240	0	2	17707	885	18592	4648	23240	557768
23	Kalahandi	Bhawanipatna	0	17707	885	18592	4648	23240	0	1	17707	885	18592	4648	23240	278884
24	Kandhamal	Phulabani	0	17707	885	18592	4648	23240	0	1	17707	885	18592	4648	23240	278884
25	Kendrapara	Kendrapara	0	17707	885	18592	4648	23240	0	1	17707	885	18592	4648	23240	278884
26	Kendrapara	Pattamundai	0	17707	885	18592	4648	23240	0	1	17707	885	18592	4648	23240	278884
27	Keonjhar	Anandapur	0	17707	885	18592	4648	23240	0	1	17707	885	18592	4648	23240	278884
28	Keonjhar	Barbil	0	17707	885	18592	4648	23240	0	1	17707	885	18592	4648	23240	278884
29	Keonjhar	Joda	0	17707	885	18592	4648	23240	0	1	17707	885	18592	4648	23240	278884
30	Keonjhar	Keonjhar	0	17707	885	18592	4648	23240	0	0	17707	885	18592	4648	23240	0
31	Khordha	Bhubaneswar	11	17707	885	18592	4648	23240	3067726	9	17707	885	18592	4648	23240	2509958
32	Khordha	Jatani	0	17707	885	18592	4648	23240	0	1	17707	885	18592	4648	23240	278884
33	Khordha	Khordha	0	17707	885	18592	4648	23240	0	0	17707	885	18592	4648	23240	0
34	Koraput	Jeypore	0	17707	885	18592	4648	23240	0	2	17707	885	18592	4648	23240	557768
35	Koraput	Koraput	0	17707	885	18592	4648	23240	0	1	17707	885	18592	4648	23240	278884
36	Koraput	Sunabeda	0	17707	885	18592	4648	23240	0	1	17707	885	18592	4648	23240	278884
37	Malkangiri	Malkangiri	0	17707	885	18592	4648	23240	0	1	17707	885	18592	4648	23240	278884
38	Mayurbhanj	Baripada	0	17707	885	18592	4648	23240	0	3	17707	885	18592	4648	23240	836653
39	Mayurbhanj	Rairangpur	0	17707	885	18592	4648	23240	0	1	17707	885	18592	4648	23240	278884
40	Nawarangpur	Nawarangpur	0	17707	885	18592	4648	23240	0	1	17707	885	18592	4648	23240	278884
41	Nayagarh	Nayagarh	0	17707	885	18592	4648	23240	0	0	17707	885	18592	4648	23240	0
42	Puri	Puri	0	17707	885	18592	4648	23240	0	2	17707	885	18592	4648	23240	557768
43	Rayagada	Gunupur	0	17707	885	18592	4648	23240	0	1	17707	885	18592	4648	23240	278884
44	Rayagada	Rayagada	0	17707	885	18592	4648	23240	0	1	17707	885	18592	4648	23240	278884
45	Sambalpur	Sambalpur	0	17707	885	18592	4648	23240	0	1	17707	885	18592	4648	23240	278884
46	Sonepur	Sonepur	0	17707	885	18592	4648	23240	0	0	17707	885	18592	4648	23240	0
47	Sundargarh	Biramitrapur	0	17707	885	18592	4648	23240	0	1	17707	885	18592	4648	23240	278884
48	Sundargarh	Rajgangpur	0	17707	885	18592	4648	23240	0	1	17707	885	18592	4648	23240	278884
49	Sundargarh	Rourkela	3	17707	885	18592	4648	23240	836653	8	17707	885	18592	4648	23240	2231074
50	Sundargarh	Sundargarh	0	17707	885	18592	4648	23240	0	1	17707	885	18592	4648	23240	278884
55	SPMU	SPMU	4	17707	885	18592	4648	23240	1115537	3	17707	885	18592	4648	23240	836653
Sub-Total			23	973885	48694	1022579	255640	1278219	6414337	76	973885	48694	1022579	255640	1278219	21195199

D. B. / 15/12/2024

Sl. No	Name of the District	Name of the City	Pharmacists- UHC (U.8.1.4.2)							Medical Officer UPHC- Full Time (U.8.1.8.1.1)							
			No of Total Position	Base 2024-25	Increment (5%)	Revised Base 2025-26	PI Maximum 25%	Total Per Month	Budget Approved	No of Total Position	Base 2024-25	Increment (5%)	Revised Base 2025-26	PI Maximum 15%	KBK Incentive	Total Per Month	Total Budget
1	Angul	Angul	0	17707	885	18592	4648	23240	0	1	81049	4052	85101	21275		106377	1276522
2	Angul	Talcher	0	17707	885	18592	4648	23240	0	1	81049	4052	85101	21275		106377	1276522
3	Balasore	Balasore	0	17707	885	18592	4648	23240	0	2	81049	4052	85101	21275		106377	2553044
4	Balasore	Soro	0	17707	885	18592	4648	23240	0	1	81049	4052	85101	21275		106377	1276522
5	Bargarh	Bargarh	0	17707	885	18592	4648	23240	0	0	81049	4052	85101	21275		106377	0
6	Bhadrak	Bhadrak	0	17707	885	18592	4648	23240	0	2	81049	4052	85101	21275		106377	2553044
7	Bolangir	Bolangir	0	17707	885	18592	4648	23240	0	2	81049	4052	85101	21275	10000	116377	2793044
8	Boudh	Boudh	0	17707	885	18592	4648	23240	0	0	81049	4052	85101	21275			0
9	Cuttack	Choudwar	0	17707	885	18592	4648	23240	0	1	81049	4052	85101	21275		106377	1276522
10	Cuttack	Cuttack	2	17707	885	18592	4648	23240	557768	6	81049	4052	85101	21275		106377	7659131
11	Deogarh	Deogarh	0	17707	885	18592	4648	23240	0	0	81049	4052	85101	21275			0
12	Dhenkanal	Dhenkanal	0	17707	885	18592	4648	23240	0	0	81049	4052	85101	21275		106377	0
13	Gajapati	Paralakhemundi	0	17707	885	18592	4648	23240	0	1	81049	4052	85101	21275	10000	116377	1396522
14	Ganjam	Berhampur	0	17707	885	18592	4648	23240	0	7	81049	4052	85101	21275		106377	8935652
15	Ganjam	Chhatrapur	0	17707	885	18592	4648	23240	0	0	81049	4052	85101	21275		106377	0
16	Jagatsinghpur	Jagatsinghpur	0	17707	885	18592	4648	23240	0	1	81049	4052	85101	21275		106377	1276522
17	Jagatsinghpur	Paradip	0	17707	885	18592	4648	23240	0	1	81049	4052	85101	21275		106377	1276522
18	Jajpur	Byasanagar	0	17707	885	18592	4648	23240	0	1	81049	4052	85101	21275		106377	1276522
19	Jajpur	Jajpur	0	17707	885	18592	4648	23240	0	1	81049	4052	85101	21275		106377	1276522
20	Jharsuguda	Belpahara	0	17707	885	18592	4648	23240	0	0	81049	4052	85101	21275		106377	0
21	Jharsuguda	Brajarajnagar	0	17707	885	18592	4648	23240	0	0	81049	4052	85101	21275		106377	0
22	Jharsuguda	Jharsuguda	0	17707	885	18592	4648	23240	0	1	81049	4052	85101	21275		106377	1276522
23	Kalahandi	Bhawanipatna	0	17707	885	18592	4648	23240	0	1	81049	4052	85101	21275	10000	116377	1396522
24	Kandhamal	Phulabani	0	17707	885	18592	4648	23240	0	0	81049	4052	85101	21275	10000	116377	0
25	Kendrapara	Kendrapara	0	17707	885	18592	4648	23240	0	1	81049	4052	85101	21275		106377	1276522
26	Kendrapara	Pattamundai	0	17707	885	18592	4648	23240	0	1	81049	4052	85101	21275		106377	1276522
27	Keonjhar	Anandapur	0	17707	885	18592	4648	23240	0	0	81049	4052	85101	21275			0
28	Keonjhar	Barbil	0	17707	885	18592	4648	23240	0	1	81049	4052	85101	21275		106377	1276522
29	Keonjhar	Joda	0	17707	885	18592	4648	23240	0	1	81049	4052	85101	21275		106377	1276522
30	Keonjhar	Keonjhar	0	17707	885	18592	4648	23240	0	0	81049	4052	85101	21275		106377	0
31	Khordha	Bhubaneswar	0	17707	885	18592	4648	23240	0	15	81049	4052	85101	21275		106377	19147826
32	Khordha	Jatani	0	17707	885	18592	4648	23240	0	1	81049	4052	85101	21275		106377	1276522
33	Khordha	Khordha	0	17707	885	18592	4648	23240	0	0	81049	4052	85101	21275		106377	0
34	Koraput	Jeypore	0	17707	885	18592	4648	23240	0	2	81049	4052	85101	21275	10000	116377	2793044
35	Koraput	Koraput	0	17707	885	18592	4648	23240	0	1	81049	4052	85101	21275	10000	116377	1396522
36	Koraput	Sunabeda	0	17707	885	18592	4648	23240	0	0	81049	4052	85101	21275		106377	0
37	Malkangiri	Malkangiri	0	17707	885	18592	4648	23240	0	1	81049	4052	85101	21275	10000	116377	1396522
38	Mayurbhanj	Baripada	0	17707	885	18592	4648	23240	0	2	81049	4052	85101	21275		106377	2553044
39	Mayurbhanj	Rairangpur	0	17707	885	18592	4648	23240	0	1	81049	4052	85101	21275		106377	1276522
40	Nawarangpur	Nawarangpur	0	17707	885	18592	4648	23240	0	0	81049	4052	85101	21275	10000	116377	0
41	Nayagarh	Nayagarh	0	17707	885	18592	4648	23240	0	0	81049	4052	85101	21275		106377	0
42	Puri	Puri	0	17707	885	18592	4648	23240	0	3	81049	4052	85101	21275		106377	3829565
43	Rayagada	Gunupur	0	17707	885	18592	4648	23240	0	1	81049	4052	85101	21275	10000	116377	1396522
44	Rayagada	Rayagada	0	17707	885	18592	4648	23240	0	1	81049	4052	85101	21275	10000	116377	1396522
45	Sambalpur	Sambalpur	0	17707	885	18592	4648	23240	0	4	81049	4052	85101	21275		106377	5106087
46	Sonepur	Sonepur	0	17707	885	18592	4648	23240	0	0	81049	4052	85101	21275		106377	0
47	Sundargarh	Biramitrapur	0	17707	885	18592	4648	23240	0	1	81049	4052	85101	21275		106377	1276522
48	Sundargarh	Raigangpur	0	17707	885	18592	4648	23240	0	1	81049	4052	85101	21275		106377	1276522
49	Sundargarh	Rourkela	0	17707	885	18592	4648	23240	0	6	81049	4052	85101	21275		106377	7659131
50	Sundargarh	Sundargarh	0	17707	885	18592	4648	23240	0	1	81049	4052	85101	21275		106377	1276522
55	SPMU	SPMU	0	17707	885	18592	4648	23240	0	0	81049	4052	85101	21275		106377	240000
Sub-Total			2	973885	48694	1022579	255640	1278219	557768	75	4457695	222885	4680580	1170145	100000	5206087	97179131

D. B. / 15/12/2024

Sl. No	Name of the District	Name of the City	Medical Officer UCHC- Full Time (U.8.1.8.3.1)								Surgery Specialist/Paediatrician (U.8.1.6.2)							
			No of Total Position	Base 2024-25	Increment (5%)	Revised Base 2025-26	PI Maximum 15%	KBK Incentive	Total Per Month	Total Budget	No of Total Position	Base 2024-25	Increment (5%)	Revised Base 2025-26	PI Maximum 15%	KBK Incentive	Total Per Month	Total
1	Angul	Angul		81049	4052	85101	21275		106377	0		101313	5066	106379	26595		132974	0
2	Angul	Talcher		81049	4052	85101	21275		106377	0		101313	5066	106379	26595		132974	0
3	Balasore	Balasore		81049	4052	85101	21275		106377	0		101313	5066	106379	26595		132974	0
4	Balasore	Soro		81049	4052	85101	21275		106377	0		101313	5066	106379	26595		132974	0
5	Bargarh	Bargarh		81049	4052	85101	21275		106377	0		101313	5066	106379	26595		132974	0
6	Bhadrak	Bhadrak		81049	4052	85101	21275		106377	0		101313	5066	106379	26595		132974	0
7	Bolangir	Bolangir		81049	4052	85101	21275		106377	0		101313	5066	106379	26595		132974	0
8	Boudh	Boudh		81049	4052	85101	21275		106377	0		101313	5066	106379	26595			
9	Cuttack	Choudwar		81049	4052	85101	21275		106377	0		101313	5066	106379	26595		132974	0
10	Cuttack	Cuttack	2	81049	4052	85101	21275		106377	2553044		101313	5066	106379	26595		132974	0
11	Deogarh	Deogarh		81049	4052	85101	21275		106377	0		101313	5066	106379	26595			
12	Dhenkanal	Dhenkanal		81049	4052	85101	21275		106377	0		101313	5066	106379	26595		132974	0
13	Gajapati	Paralakhemundi		81049	4052	85101	21275		106377	0		101313	5066	106379	26595		132974	0
14	Ganjam	Berhampur		81049	4052	85101	21275		106377	0		101313	5066	106379	26595		132974	0
15	Ganjam	Chhatrapur		81049	4052	85101	21275		106377	0		101313	5066	106379	26595		132974	0
16	Jagatsinghpur	Jagatsinghpur		81049	4052	85101	21275		106377	0		101313	5066	106379	26595		132974	0
17	Jagatsinghpur	Paradip		81049	4052	85101	21275		106377	0		101313	5066	106379	26595		132974	0
18	Jaipur	Byasanagar		81049	4052	85101	21275		106377	0		101313	5066	106379	26595		132974	0
19	Jaipur	Jaipur		81049	4052	85101	21275		106377	0		101313	5066	106379	26595		132974	0
20	Jharsuguda	Belpahara		81049	4052	85101	21275		106377	0		101313	5066	106379	26595		132974	0
21	Jharsuguda	Brajarajinagar		81049	4052	85101	21275		106377	0		101313	5066	106379	26595		132974	0
22	Jharsuguda	Jharsuguda		81049	4052	85101	21275		106377	0		101313	5066	106379	26595		132974	0
23	Kalahandi	Bhawanipatna		81049	4052	85101	21275		106377	0		101313	5066	106379	26595		132974	0
24	Kandhamal	Phulabani		81049	4052	85101	21275		106377	0		101313	5066	106379	26595		132974	0
25	Kendrapara	Kendrapara		81049	4052	85101	21275		106377	0		101313	5066	106379	26595		132974	0
26	Kendrapara	Pattamundai		81049	4052	85101	21275		106377	0		101313	5066	106379	26595		132974	0
27	Keonjhar	Anandapur		81049	4052	85101	21275		106377	0		101313	5066	106379	26595			
28	Keonjhar	Barbil		81049	4052	85101	21275		106377	0		101313	5066	106379	26595		132974	0
29	Keonjhar	Joda		81049	4052	85101	21275		106377	0		101313	5066	106379	26595		132974	0
30	Keonjhar	Keonjhar		81049	4052	85101	21275		106377	0		101313	5066	106379	26595		132974	0
31	Khordha	Bhubaneswar	1	81049	4052	85101	21275		106377	1276522	1	101313	5066	106379	26595		132974	1595693
32	Khordha	Jatani		81049	4052	85101	21275		106377	0		101313	5066	106379	26595		132974	0
33	Khordha	Khordha		81049	4052	85101	21275		106377	0		101313	5066	106379	26595		132974	0
34	Koraput	Jeyapore		81049	4052	85101	21275		106377	0		101313	5066	106379	26595		132974	0
35	Koraput	Koraput		81049	4052	85101	21275		106377	0		101313	5066	106379	26595		132974	0
36	Koraput	Sunabeda		81049	4052	85101	21275		106377	0		101313	5066	106379	26595		132974	0
37	Malkangiri	Malkangiri		81049	4052	85101	21275		106377	0		101313	5066	106379	26595		132974	0
38	Mayurbhanj	Baripada		81049	4052	85101	21275		106377	0		101313	5066	106379	26595		132974	0
39	Mayurbhanj	Rairangpur		81049	4052	85101	21275		106377	0		101313	5066	106379	26595		132974	0
40	Nawarangpur	Nawarangpur		81049	4052	85101	21275		106377	0		101313	5066	106379	26595		132974	0
41	Nayagarh	Nayagarh		81049	4052	85101	21275		106377	0		101313	5066	106379	26595		132974	0
42	Puri	Puri		81049	4052	85101	21275		106377	0		101313	5066	106379	26595		132974	0
43	Rayagada	Gunupur		81049	4052	85101	21275		106377	0		101313	5066	106379	26595		132974	0
44	Rayagada	Rayagada		81049	4052	85101	21275		106377	0		101313	5066	106379	26595		132974	0
45	Sambalpur	Sambalpur		81049	4052	85101	21275		106377	0		101313	5066	106379	26595		132974	0
46	Sonepur	Sonepur		81049	4052	85101	21275		106377	0		101313	5066	106379	26595		132974	0
47	Sundargarh	Biramitrapur		81049	4052	85101	21275		106377	0		101313	5066	106379	26595		132974	0
48	Sundargarh	Raigangpur		81049	4052	85101	21275		106377	0		101313	5066	106379	26595		132974	0
49	Sundargarh	Rourkela		81049	4052	85101	21275		106377	0		101313	5066	106379	26595		132974	0
50	Sundargarh	Sundargarh		81049	4052	85101	21275		106377	0		101313	5066	106379	26595		132974	0
55	SPMU	SPMU		88098	4405	92503	23126		115629	0		101313	5066	106379	26595		132974	0
Sub-Total			3	4464744	223237	4687981	1171995	0	5859977	3829565	1							1595693

Sl. No	Name of the District	Name of the City	Specialist Medicine (U.8.1.6.7)							U.8.1.6.7 Pathology Spl (Part time)					
			No of Total Position	Base 2024-25	Increment (5%)	Revised Base 2025-26	PI Maximum 15%	KBK Incentive	Total Per Month	Total	No of Total Position	Per session Cost	Weekly Session	Monthly Cost	Budget Approved
1	Angul	Angul		101313	5066	106379	26595		132974	0					
2	Angul	Talcher		101313	5066	106379	26595		132974	0					
3	Balasore	Balasore		101313	5066	106379	26595		132974	0					
4	Balasore	Soro		101313	5066	106379	26595		132974	0					
5	Bargarh	Bargarh		101313	5066	106379	26595		132974	0					
6	Bhadrak	Bhadrak		101313	5066	106379	26595		132974	0					
7	Bolangir	Bolangir		101313	5066	106379	26595		132974	0					
8	Boudh	Boudh		101313	5066	106379	26595		132974	0					
9	Cuttack	Choudwar		101313	5066	106379	26595		132974	0					
10	Cuttack	Cuttack		101313	5066	106379	26595		132974	0	1	3000	6	72000	864000
11	Deogarh	Deogarh		101313	5066	106379	26595		132974	0					
12	Dhenkanal	Dhenkanal		101313	5066	106379	26595		132974	0					
13	Gajapati	Paralakhemundi		101313	5066	106379	26595		132974	0					
14	Ganjam	Berhampur		101313	5066	106379	26595		132974	0					
15	Ganjam	Chhatrapur		101313	5066	106379	26595		132974	0					
16	Jagatsinghpur	Jagatsinghpur		101313	5066	106379	26595		132974	0					
17	Jagatsinghpur	Paradip		101313	5066	106379	26595		132974	0					
18	Jaipur	Byasanagar		101313	5066	106379	26595		132974	0					
19	Jaipur	Jaipur		101313	5066	106379	26595		132974	0					
20	Jharsuguda	Belpahara		101313	5066	106379	26595		132974	0					
21	Jharsuguda	Brajarajnagar		101313	5066	106379	26595		132974	0					
22	Jharsuguda	Jharsuguda		101313	5066	106379	26595		132974	0					
23	Kalahandi	Bhawanipatna		101313	5066	106379	26595		132974	0					
24	Kandhamal	Phulabani		101313	5066	106379	26595		132974	0					
25	Kendrapara	Kendrapara		101313	5066	106379	26595		132974	0					
26	Kendrapara	Pattamundai		101313	5066	106379	26595		132974	0					
27	Keonjhar	Anandapur		101313	5066	106379	26595		132974	0					
28	Keonjhar	Barbil		101313	5066	106379	26595		132974	0					
29	Keonjhar	Joda		101313	5066	106379	26595		132974	0					
30	Keonjhar	Keonjhar		101313	5066	106379	26595		132974	0					
31	Khordha	Bhubaneswar	1	101313	5066	106379	26595		132974	1595693	1	3000	6	72000	864000
32	Khordha	Jatani		101313	5066	106379	26595		132974	0					
33	Khordha	Khordha		101313	5066	106379	26595		132974	0					
34	Koraput	Jeypore		101313	5066	106379	26595		132974	0					
35	Koraput	Koraput		101313	5066	106379	26595		132974	0					
36	Koraput	Sunabeda		101313	5066	106379	26595		132974	0					
37	Malkangiri	Malkangiri		101313	5066	106379	26595		132974	0					
38	Mayurbhanj	Baripada		101313	5066	106379	26595		132974	0					
39	Mayurbhanj	Rairangpur		101313	5066	106379	26595		132974	0					
40	Nawarangpur	Nawarangpur		101313	5066	106379	26595		132974	0					
41	Nayagarh	Nayagarh		101313	5066	106379	26595		132974	0					
42	Puri	Puri		101313	5066	106379	26595		132974	0					
43	Rayagada	Gunupur		101313	5066	106379	26595		132974	0					
44	Rayagada	Rayagada		101313	5066	106379	26595		132974	0					
45	Sambalpur	Sambalpur		101313	5066	106379	26595		132974	0					
46	Sonepur	Sonepur		101313	5066	106379	26595		132974	0					
47	Sundargarh	Biramitrapur		101313	5066	106379	26595		132974	0					
48	Sundargarh	Rajgangpur		101313	5066	106379	26595		132974	0					
49	Sundargarh	Rourkela		101313	5066	106379	26595		132974	0	1	3000	6	72000	864000
50	Sundargarh	Sundargarh		101313	5066	106379	26595		132974	0					
55	SPMU	SPMU		101313	5066	106379	26595		132974	0					
Sub-Total			1							1595693	3				2592000

D. B. / 15/12/2024

Sl. No	Name of the District	Name of the City	Asst. Programme Manager- Urban Health (U.16.4.2.1) -Non-KBK District								Asst. Programme Manager- Urban Health (U.16.4.2.1) - KBK District								Total Budget (District)
			No of Total Position	Base 2023-24	Increment (5%)	Revised Base 2024-25	PI Maximum 25%	KBK Incentive	Total Per Month	Total Budget Approved	No of Total Position	Base 2023-24	Increment (5%)	Revised Base 2024-25	PI Maximum 25%	KBK Incentive	Total Per Month	Total Budget Approved	
1	Angul	Angul	1	47786	2389	50175	12544		62719	752628		47786	2389	50175	12544		62719	0	752628
2	Angul	Talcher		47786	2389	50175	12544		62719	0		47786	2389	50175	12544		62719	0	0
3	Balasore	Balasore	1	47786	2389	50175	12544		62719	752628		47786	2389	50175	12544		62719	0	752628
4	Balasore	Soro		47786	2389	50175	12544		62719	0		47786	2389	50175	12544		62719	0	0
5	Bargarh	Bargarh	1	47786	2389	50175	12544		62719	752628		47786	2389	50175	12544		62719	0	752628
6	Bhadrak	Bhadrak	1	47786	2389	50175	12544		62719	752628		47786	2389	50175	12544		62719	0	752628
7	Bolangir	Bolangir		47786	2389	50175	12544	1800	64519	0	1	47786	2389	50175	12544	1800	64519	774228	774228
8	Boudh	Boudh																	
9	Cuttack	Choudwar	1	47786	2389	50175	12544		62719	752628		47786	2389	50175	12544		62719	0	752628
10	Cuttack	Cuttack		47786	2389	50175	12544		62719	0		47786	2389	50175	12544		62719	0	0
11	Deogarh	Deogarh																	
12	Dhenkanal	Dhenkanal	1	47786	2389	50175	12544		62719	752628		47786	2389	50175	12544		62719	0	752628
13	Gajapati	Paralakhemundi		47786	2389	50175	12544	1800	64519	0	1	47786	2389	50175	12544	1800	64519	774228	774228
14	Ganjam	Berhampur		47786	2389	50175	12544		62719	0		47786	2389	50175	12544		62719	0	0
15	Ganjam	Chhatrapur	1	47786	2389	50175	12544		62719	752628		47786	2389	50175	12544		62719	0	752628
16	Jagatsinghpur	Jagatsinghpur	1	47786	2389	50175	12544		62719	752628		47786	2389	50175	12544		62719	0	752628
17	Jagatsinghpur	Paradip		47786	2389	50175	12544		62719	0		47786	2389	50175	12544		62719	0	0
18	Jajpur	Byasanagar		47786	2389	50175	12544		62719	0		47786	2389	50175	12544		62719	0	0
19	Jajpur	Jajpur	1	47786	2389	50175	12544		62719	752628		47786	2389	50175	12544		62719	0	752628
20	Jharsuguda	Belpahara		47786	2389	50175	12544		62719	0		47786	2389	50175	12544		62719	0	0
21	Jharsuguda	Brajarajnagar		47786	2389	50175	12544		62719	0		47786	2389	50175	12544		62719	0	0
22	Jharsuguda	Jharsuguda	1	47786	2389	50175	12544		62719	752628		47786	2389	50175	12544		62719	0	752628
23	Kalahandi	Bhawanipatna		47786	2389	50175	12544	1800	64519	0	1	47786	2389	50175	12544	1800	64519	774228	774228
24	Kandhamal	Phulabani		47786	2389	50175	12544	1800	64519	0	1	47786	2389	50175	12544	1800	64519	774228	774228
25	Kendrapara	Kendrapara	1	47786	2389	50175	12544		62719	752628		47786	2389	50175	12544		62719	0	752628
26	Kendrapara	Pattamundai		47786	2389	50175	12544		62719	0		47786	2389	50175	12544		62719	0	0
27	Keonjhar	Anandapur																	
28	Keonjhar	Barbil		47786	2389	50175	12544		62719	0		47786	2389	50175	12544		62719	0	0
29	Keonjhar	Joda		47786	2389	50175	12544		62719	0		47786	2389	50175	12544		62719	0	0
30	Keonjhar	Keonjhar	1	47786	2389	50175	12544		62719	752628		47786	2389	50175	12544		62719	0	752628
31	Khordha	Bhubaneswar		47786	2389	50175	12544		62719	0		47786	2389	50175	12544		62719	0	0
32	Khordha	Jatani		47786	2389	50175	12544		62719	0		47786	2389	50175	12544		62719	0	0
33	Khordha	Khordha	1	47786	2389	50175	12544		62719	752628		47786	2389	50175	12544		62719	0	752628
34	Koraput	Jeypore		47786	2389	50175	12544		62719	0		47786	2389	50175	12544		62719	0	0
35	Koraput	Koraput		47786	2389	50175	12544	1800	64519	0	1	47786	2389	50175	12544	1800	64519	774228	774228
36	Koraput	Sunabeda		47786	2389	50175	12544		62719	0		47786	2389	50175	12544		62719	0	0
37	Malkangiri	Malkangiri		47786	2389	50175	12544		62719	0	1	47786	2389	50175	12544	1800	64519	774228	774228
38	Mayurbhanj	Baripada	1	47786	2389	50175	12544		62719	752628		47786	2389	50175	12544		62719	0	752628
39	Mayurbhanj	Rairangpur		47786	2389	50175	12544		62719	0		47786	2389	50175	12544		62719	0	0
40	Nawarangpur	Nawarangpur		47786	2389	50175	12544	1800	64519	0	1	47786	2389	50175	12544	1800	64519	774228	774228
41	Nayagarh	Nayagarh		47786	2389	50175	12544		62719	0		47786	2389	50175	12544		62719	0	0
42	Puri	Puri	1	47786	2389	50175	12544		62719	752628		47786	2389	50175	12544		62719	0	752628
43	Rayagada	Gunupur		47786	2389	50175	12544		62719	0		47786	2389	50175	12544		62719	0	0
44	Rayagada	Rayagada		47786	2389	50175	12544	1800	64519	0	1	47786	2389	50175	12544	1800	64519	774228	774228
45	Sambalpur	Sambalpur		47786	2389	50175	12544		62719	0		47786	2389	50175	12544		62719	0	0
46	Sonepur	Sonepur		47786	2389	50175	12544		62719	0		47786	2389	50175	12544		62719	0	0
47	Sundargarh	Biramitrapur		47786	2389	50175	12544		62719	0		47786	2389	50175	12544		62719	0	0
48	Sundargarh	Rajgangpur		47786	2389	50175	12544		62719	0		47786	2389	50175	12544		62719	0	0
49	Sundargarh	Rourkela		47786	2389	50175	12544		62719	0		47786	2389	50175	12544		62719	0	0
50	Sundargarh	Sundargarh	1	47786	2389	50175	12544		62719	752628		47786	2389	50175	12544		62719	0	752628
55	SPMU	SPMU							0							1800	1800	0	0
TOTAL			16							12042048	8							6193824	18235872

D. B. Singh
15/3/2024

Sl. No	Name of the District	Name of the City	Asst. Programme Manager- Urban Health (U.16.4.3.1)- City									City Programme Manager (U.16.8.3.1)							No of Existing Position
			No of Total Position	Base 2023-24	Increment (5%)	Revised Base 2024-25	PI Maximum 25%	KBK Incentive	Total Per Month	Total	Total Budget	No of Total Position	Base 2023-24	Increment (5%)	Revised Base 2024-25	PI Maximum 25%	KBK Incentive	Total Per Month	
1	Angul	Angul		47786	2389	50175	12544		62719	62719	0		58423	2921	61344	15336	76680	0	
2	Angul	Talcher		47786	2389	50175	12544		62719	62719	0		58423	2921	61344	15336	76680	0	
3	Balasore	Balasore		47786	2389	50175	12544		62719	62719	0		58423	2921	61344	15336	76680	0	
4	Balasore	Soro		47786	2389	50175	12544		62719	62719	0		58423	2921	61344	15336	76680	0	
5	Bargarh	Bargarh		47786	2389	50175	12544		62719	62719	0		58423	2921	61344	15336	76680	0	
6	Bhadrak	Bhadrak		47786	2389	50175	12544		62719	62719	0		58423	2921	61344	15336	76680	0	
7	Bolangir	Bolangir		47786	2389	50175	12544		62719	62719	0		58423	2921	61344	15336	76680	0	
8	Boudh	Boudh																	
9	Cuttack	Choudwar		47786	2389	50175	12544		62719	62719	0		58423	2921	61344	15336	76680	0	
10	Cuttack	Cuttack	2	47786	2389	50175	12544		62719	62719	1505256	1	58423	2921	61344	15336	76680	920160	1
11	Deogarh	Deogarh																	
12	Dhenkanal	Dhenkanal		47786	2389	50175	12544		62719	62719	0		58423	2921	61344	15336	76680	0	
13	Gajapati	Paralakhemundi		47786	2389	50175	12544		62719	62719	0		58423	2921	61344	15336	76680	0	
14	Ganjam	Berhampur	2	47786	2389	50175	12544		62719	62719	1505256	1	58423	2921	61344	15336	76680	920160	1
15	Ganjam	Chhatrapur		47786	2389	50175	12544		62719	62719	0		58423	2921	61344	15336	76680	0	
16	Jagatsinghpur	Jagatsinghpur		47786	2389	50175	12544		62719	62719	0		58423	2921	61344	15336	76680	0	
17	Jagatsinghpur	Paradip		47786	2389	50175	12544		62719	62719	0		58423	2921	61344	15336	76680	0	
18	Jajpur	Byasanagar		47786	2389	50175	12544		62719	62719	0		58423	2921	61344	15336	76680	0	
19	Jajpur	Jajpur		47786	2389	50175	12544		62719	62719	0		58423	2921	61344	15336	76680	0	
20	Jharsuguda	Belpahara		47786	2389	50175	12544		62719	62719	0		58423	2921	61344	15336	76680	0	
21	Jharsuguda	Brajarajnar		47786	2389	50175	12544		62719	62719	0		58423	2921	61344	15336	76680	0	
22	Jharsuguda	Jharsuguda		47786	2389	50175	12544		62719	62719	0		58423	2921	61344	15336	76680	0	
23	Kalahandi	Bhawanipatna		47786	2389	50175	12544		62719	62719	0		58423	2921	61344	15336	76680	0	
24	Kandhamal	Phulabani		47786	2389	50175	12544		62719	62719	0		58423	2921	61344	15336	76680	0	
25	Kendrapara	Kendrapara		47786	2389	50175	12544		62719	62719	0		58423	2921	61344	15336	76680	0	
26	Kendrapara	Pattamundai		47786	2389	50175	12544		62719	62719	0		58423	2921	61344	15336	76680	0	
27	Keonjhar	Anandapur																	
28	Keonjhar	Barbil		47786	2389	50175	12544		62719	62719	0		58423	2921	61344	15336	76680	0	
29	Keonjhar	Joda		47786	2389	50175	12544		62719	62719	0		58423	2921	61344	15336	76680	0	
30	Keonjhar	Keonjhar		47786	2389	50175	12544		62719	62719	0		58423	2921	61344	15336	76680	0	
31	Khordha	Bhubaneswar	2	47786	2389	50175	12544		62719	62719	1505256	1	58423	2921	61344	15336	76680	920160	1
32	Khordha	Jatani		47786	2389	50175	12544		62719	62719	0		58423	2921	61344	15336	76680	0	
33	Khordha	Khordha		47786	2389	50175	12544		62719	62719	0		58423	2921	61344	15336	76680	0	
34	Koraput	Jeypore		47786	2389	50175	12544		62719	62719	0		58423	2921	61344	15336	76680	0	
35	Koraput	Koraput		47786	2389	50175	12544		62719	62719	0		58423	2921	61344	15336	76680	0	
36	Koraput	Sunabeda		47786	2389	50175	12544		62719	62719	0		58423	2921	61344	15336	76680	0	
37	Malkangiri	Malkangiri		47786	2389	50175	12544		62719	62719	0		58423	2921	61344	15336	76680	0	
38	Mayurbhanj	Baripada		47786	2389	50175	12544		62719	62719	0		58423	2921	61344	15336	76680	0	
39	Mayurbhanj	Rairangpur		47786	2389	50175	12544		62719	62719	0		58423	2921	61344	15336	76680	0	
40	Nawarangpur	Nawarangpur		47786	2389	50175	12544		62719	62719	0		58423	2921	61344	15336	76680	0	
41	Nayagarh	Nayagarh		47786	2389	50175	12544		62719	62719	0		58423	2921	61344	15336	76680	0	
42	Puri	Puri		47786	2389	50175	12544		62719	62719	0		58423	2921	61344	15336	76680	0	
43	Rayagada	Gunupur		47786	2389	50175	12544		62719	62719	0		58423	2921	61344	15336	76680	0	
44	Rayagada	Rayagada		47786	2389	50175	12544		62719	62719	0		58423	2921	61344	15336	76680	0	
45	Sambalpur	Sambalpur	2	47786	2389	50175	12544		62719	62719	1505256	1	58423	2921	61344	15336	76680	920160	1
46	Sonepur	Sonepur		47786	2389	50175	12544		62719	62719	0		58423	2921	61344	15336	76680	0	
47	Sundargarh	Biramitrapur		47786	2389	50175	12544		62719	62719	0		58423	2921	61344	15336	76680	0	
48	Sundargarh	Rajgangpur		47786	2389	50175	12544		62719	62719	0		58423	2921	61344	15336	76680	0	
49	Sundargarh	Rourkela	2	47786	2389	50175	12544		62719	62719	1505256	1	58423	2921	61344	15336	76680	920160	1
50	Sundargarh	Sundargarh		47786	2389	50175	12544		62719	62719	0		58423	2921	61344	15336	76680	0	
55	SPMU	SPMU		43343	2167	45510	11378		56888	56888	0								
TOTAL			10								7526280	5						46,00,800	5

D. B. J.
15/3/2024

Sl. No	Name of the District	Name of the City	Name of the Position														
			City Account Manager (U.16.8.3.1)						City Data Manager (U.16.8.3.1)								
			Base 2023-24	Increment (5%)	Revised Base 2024-25	PI Maximum 25%	Total Per Month	Total Budget	No of Existing Position	Base 2023-24	Increment (5%)	Revised Base 2024-25	PI Maximum 25%	Total Per Month	Total Budget	No of Existing Position	
1	Angul	Angul	47786	2389	50175	12544	62719	0		47786	2389	50175	12544	62719	0		
2	Angul	Talcher	47786	2389	50175	12544	62719	0		47786	2389	50175	12544	62719	0		
3	Balasore	Balasore	47786	2389	50175	12544	62719	0		47786	2389	50175	12544	62719	0		
4	Balasore	Soro	47786	2389	50175	12544	62719	0		47786	2389	50175	12544	62719	0		
5	Bargarh	Bargarh	47786	2389	50175	12544	62719	0		47786	2389	50175	12544	62719	0		
6	Bhadrak	Bhadrak	47786	2389	50175	12544	62719	0		47786	2389	50175	12544	62719	0		
7	Bolangir	Bolangir	47786	2389	50175	12544	62719	0		47786	2389	50175	12544	62719	0		
8	Boudh	Boudh															
9	Cuttack	Choudwar	47786	2389	50175	12544	62719	0		47786	2389	50175	12544	62719	0		
10	Cuttack	Cuttack	47786	2389	50175	12544	62719	752628	1	47786	2389	50175	12544	62719	752628	1	
11	Deogarh	Deogarh															
12	Dhenkanal	Dhenkanal	47786	2389	50175	12544	62719	0		47786	2389	50175	12544	62719	0		
13	Gajapati	Paralakhemundi	47786	2389	50175	12544	62719	0		47786	2389	50175	12544	62719	0		
14	Ganjam	Berhampur	47786	2389	50175	12544	62719	752628	1	47786	2389	50175	12544	62719	752628	1	
15	Ganjam	Chhatrapur	47786	2389	50175	12544	62719	0		47786	2389	50175	12544	62719	0		
16	Jagatsinghpur	Jagatsinghpur	47786	2389	50175	12544	62719	0		47786	2389	50175	12544	62719	0		
17	Jagatsinghpur	Paradip	47786	2389	50175	12544	62719	0		47786	2389	50175	12544	62719	0		
18	Jajpur	Byasanagar	47786	2389	50175	12544	62719	0		47786	2389	50175	12544	62719	0		
19	Jajpur	Jajpur	47786	2389	50175	12544	62719	0		47786	2389	50175	12544	62719	0		
20	Jharsuguda	Belpahara	47786	2389	50175	12544	62719	0		47786	2389	50175	12544	62719	0		
21	Jharsuguda	Brajarajnagar	47786	2389	50175	12544	62719	0		47786	2389	50175	12544	62719	0		
22	Jharsuguda	Jharsuguda	47786	2389	50175	12544	62719	0		47786	2389	50175	12544	62719	0		
23	Kalahandi	Bhawanipatna	47786	2389	50175	12544	62719	0		47786	2389	50175	12544	62719	0		
24	Kandhamal	Phulabani	47786	2389	50175	12544	62719	0		47786	2389	50175	12544	62719	0		
25	Kendrapara	Kendrapara	47786	2389	50175	12544	62719	0		47786	2389	50175	12544	62719	0		
26	Kendrapara	Pattamundai	47786	2389	50175	12544	62719	0		47786	2389	50175	12544	62719	0		
27	Keonjhar	Anandapur															
28	Keonjhar	Barbil	47786	2389	50175	12544	62719	0		47786	2389	50175	12544	62719	0		
29	Keonjhar	Joda	47786	2389	50175	12544	62719	0		47786	2389	50175	12544	62719	0		
30	Keonjhar	Keonjhar	47786	2389	50175	12544	62719	0		47786	2389	50175	12544	62719	0		
31	Khordha	Bhubaneswar	47786	2389	50175	12544	62719	752628	1	47786	2389	50175	12544	62719	752628	1	
32	Khordha	Jatani	47786	2389	50175	12544	62719	0		47786	2389	50175	12544	62719	0		
33	Khordha	Khordha	47786	2389	50175	12544	62719	0		47786	2389	50175	12544	62719	0		
34	Koraput	Jeypore	47786	2389	50175	12544	62719	0		47786	2389	50175	12544	62719	0		
35	Koraput	Koraput	47786	2389	50175	12544	62719	0		47786	2389	50175	12544	62719	0		
36	Koraput	Sunabeda	47786	2389	50175	12544	62719	0		47786	2389	50175	12544	62719	0		
37	Malkangiri	Malkangiri	47786	2389	50175	12544	62719	0		47786	2389	50175	12544	62719	0		
38	Mayurbhanj	Baripada	47786	2389	50175	12544	62719	0		47786	2389	50175	12544	62719	0		
39	Mayurbhanj	Rairangpur	47786	2389	50175	12544	62719	0		47786	2389	50175	12544	62719	0		
40	Nawarangpur	Nawarangpur	47786	2389	50175	12544	62719	0		47786	2389	50175	12544	62719	0		
41	Nayagarh	Nayagarh	47786	2389	50175	12544	62719	0		47786	2389	50175	12544	62719	0		
42	Puri	Puri	47786	2389	50175	12544	62719	0		47786	2389	50175	12544	62719	0		
43	Rayagada	Gunupur	47786	2389	50175	12544	62719	0		47786	2389	50175	12544	62719	0		
44	Rayagada	Rayagada	47786	2389	50175	12544	62719	0		47786	2389	50175	12544	62719	0		
45	Sambalpur	Sambalpur	47786	2389	50175	12544	62719	752628	1	47786	2389	50175	12544	62719	752628	1	
46	Sonepur	Sonepur	47786	2389	50175	12544	62719	0		47786	2389	50175	12544	62719	0		
47	Sundargarh	Biramitrapur	47786	2389	50175	12544	62719	0		47786	2389	50175	12544	62719	0		
48	Sundargarh	Rajgangpur	47786	2389	50175	12544	62719	0		47786	2389	50175	12544	62719	0		
49	Sundargarh	Rourkela	47786	2389	50175	12544	62719	752628	1	47786	2389	50175	12544	62719	752628	1	
50	Sundargarh	Sundargarh	47786	2389	50175	12544	62719	0		47786	2389	50175	12544	62719	0		
55	SPMU	SPMU															
TOTAL								3763140	5						3763140	5	

D. B. Singh
15/3/2024

Sl. No	Name of the District	Name of the City	Name of the Position													Total HR budget for City	Other Su
			Programme Assistant (U.16.8.3.1)						DEO (U.16.8.3.1)								
			Base 2023-24	Increment (5%)	Revised Base 2024-25	PI Maximum 25%	Total Per Month	Total	No of Existing Position	Base 2023-24	Increment (5%)	Revised Base 2024-25	PI Maximum 25%	Total Per Month	Total Budget		No of Existing Position
1	Angul	Angul	33015	1651	34666	8667	43333	0		21365	1068	22433	5608	28041	0	0	2
2	Angul	Talcher	33015	1651	34666	8667	43333	0		21365	1068	22433	5608	28041	0	0	
3	Balasore	Balasore	33015	1651	34666	8667	43333	0		21365	1068	22433	5608	28041	0	0	2
4	Balasore	Soro	33015	1651	34666	8667	43333	0		21365	1068	22433	5608	28041	0	0	1
5	Bargarh	Bargarh	33015	1651	34666	8667	43333	0		21365	1068	22433	5608	28041	0	0	2
6	Bhadrak	Bhadrak	33015	1651	34666	8667	43333	0		21365	1068	22433	5608	28041	0	0	3
7	Bolangir	Bolangir	33015	1651	34666	8667	43333	0		21365	1068	22433	5608	28041	0	0	4
8	Boudh	Boudh															
9	Cuttack	Choudwar	33015	1651	34666	8667	43333	0		21365	1068	22433	5608	28041	0	0	2
10	Cuttack	Cuttack	33015	1651	34666	8667	43333	519996	1	21365	1068	22433	5608	28041	336492	4787160	10
11	Deogarh	Deogarh															
12	Dhenkanal	Dhenkanal	33015	1651	34666	8667	43333	0		21365	1068	22433	5608	28041	0	0	2
13	Gajapati	Paralakhemundi	33015	1651	34666	8667	43333	0		21365	1068	22433	5608	28041	0	0	0
14	Ganjam	Berhampur	33015	1651	34666	8667	43333	519996	1	21365	1068	22433	5608	28041	336492	4787160	15
15	Ganjam	Chhatrapur	33015	1651	34666	8667	43333	0		21365	1068	22433	5608	28041	0	0	
16	Jagatsinghpur	Jagatsinghpur	33015	1651	34666	8667	43333	0		21365	1068	22433	5608	28041	0	0	
17	Jagatsinghpur	Paradip	33015	1651	34666	8667	43333	0		21365	1068	22433	5608	28041	0	0	2
18	Jajpur	Byasanagar	33015	1651	34666	8667	43333	0		21365	1068	22433	5608	28041	0	0	
19	Jajpur	Jajpur	33015	1651	34666	8667	43333	0		21365	1068	22433	5608	28041	0	0	1
20	Jharsuguda	Belpahara	33015	1651	34666	8667	43333	0		21365	1068	22433	5608	28041	0	0	2
21	Jharsuguda	Brajarajnagar	33015	1651	34666	8667	43333	0		21365	1068	22433	5608	28041	0	0	2
22	Jharsuguda	Jharsuguda	33015	1651	34666	8667	43333	0		21365	1068	22433	5608	28041	0	0	4
23	Kalahandi	Bhawanipatna	33015	1651	34666	8667	43333	0		21365	1068	22433	5608	28041	0	0	2
24	Kandhamal	Phulabani	33015	1651	34666	8667	43333	0		21365	1068	22433	5608	28041	0	0	2
25	Kendrapara	Kendrapara	33015	1651	34666	8667	43333	0		21365	1068	22433	5608	28041	0	0	2
26	Kendrapara	Pattamundai	33015	1651	34666	8667	43333	0		21365	1068	22433	5608	28041	0	0	
27	Keonjhar	Anandapur															
28	Keonjhar	Barbil	33015	1651	34666	8667	43333	0		21365	1068	22433	5608	28041	0	0	2
29	Keonjhar	Joda	33015	1651	34666	8667	43333	0		21365	1068	22433	5608	28041	0	0	2
30	Keonjhar	Keonjhar	33015	1651	34666	8667	43333	0		21365	1068	22433	5608	28041	0	0	
31	Khordha	Bhubaneswar	33015	1651	34666	8667	43333	519996	1	21365	1068	22433	5608	28041	336492	4787160	18
32	Khordha	Jatani	33015	1651	34666	8667	43333	0		21365	1068	22433	5608	28041	0	0	2
33	Khordha	Khordha	33015	1651	34666	8667	43333	0		21365	1068	22433	5608	28041	0	0	1
34	Koraput	Jeypore	33015	1651	34666	8667	43333	0		21365	1068	22433	5608	28041	0	0	4
35	Koraput	Koraput	33015	1651	34666	8667	43333	0		21365	1068	22433	5608	28041	0	0	2
36	Koraput	Sunabeda	33015	1651	34666	8667	43333	0		21365	1068	22433	5608	28041	0	0	2
37	Malkangiri	Malkangiri	33015	1651	34666	8667	43333	0		21365	1068	22433	5608	28041	0	0	1
38	Mayurbhanj	Baripada	33015	1651	34666	8667	43333	0		21365	1068	22433	5608	28041	0	0	3
39	Mayurbhanj	Rairangpur	33015	1651	34666	8667	43333	0		21365	1068	22433	5608	28041	0	0	1
40	Nawarangpur	Nawarangpur	33015	1651	34666	8667	43333	0		21365	1068	22433	5608	28041	0	0	2
41	Nayagarh	Nayagarh	33015	1651	34666	8667	43333	0		21365	1068	22433	5608	28041	0	0	
42	Puri	Puri	33015	1651	34666	8667	43333	0		21365	1068	22433	5608	28041	0	0	3
43	Rayagada	Gunupur	33015	1651	34666	8667	43333	0		21365	1068	22433	5608	28041	0	0	2
44	Rayagada	Rayagada	33015	1651	34666	8667	43333	0		21365	1068	22433	5608	28041	0	0	3
45	Sambalpur	Sambalpur	33015	1651	34666	8667	43333	519996	1	21365	1068	22433	5608	28041	336492	4787160	5
46	Sonepur	Sonepur	33015	1651	34666	8667	43333	0		21365	1068	22433	5608	28041	0	0	
47	Sundargarh	Biramitrapur	33015	1651	34666	8667	43333	0		21365	1068	22433	5608	28041	0	0	2
48	Sundargarh	Rajgangpur	33015	1651	34666	8667	43333	0		21365	1068	22433	5608	28041	0	0	1
49	Sundargarh	Rourkela	33015	1651	34666	8667	43333	519996	1	21365	1068	22433	5608	28041	336492	4787160	12
50	Sundargarh	Sundargarh	33015	1651	34666	8667	43333	0		21365	1068	22433	5608	28041	0	0	2
55	SPMU	SPMU														0	
TOTAL			Total					2036651	25,99,980	5					1682460	23935800	130

D. B. S.
15/12/2024

Sl. No	Name of the District	Name of the City	Name of the Position									Public Health Manager (U.8.1.9.1.1)								
			Support staff (U.8.1.10.1)		Data Asst. cum Accountant (U.8.1.10.2)															
			Total Per Month	Budget Approved 12 months	No of Existing Position	Base 2023-24	Increment (5%)	Revised Base 2024-25	PI Maximum 25%	Total Per Month	Total Budget	No of Existing Position	Base 2023-24	Increment (5%)	Revised Base 2024-25	PI Maximum 25%	KBK Incentive	Total Per Month	Budget Approved	
1	Angul	Angul	12762	306288	1	17951	898	18849	4712	23561	282731		31496	1575	33071	8268		41339	0	
2	Angul	Talcher	12762	0	1	17951	898	18849	4712	23561	282731		31496	1575	33071	8268		41339	0	
3	Balasore	Balasore	12762	306288	3	17951	898	18849	4712	23561	848193	1	31496	1575	33071	8268		41339	496071	
4	Balasore	Soro	12762	153144	1	17951	898	18849	4712	23561	282731		31496	1575	33071	8268		41339	0	
5	Bargarh	Bargarh	12762	306288	2	17951	898	18849	4712	23561	565462	1	31496	1575	33071	8268		41339	496071	
6	Bhadrak	Bhadrak	12762	459432	3	17951	898	18849	4712	23561	848193	1	31496	1575	33071	8268		41339	496071	
7	Bolangir	Bolangir	12762	612576	2	17951	898	18849	4712	23561	565462	1	31496	1575	33071	8268	1000	42339	508071	
8	Boudh	Boudh																		
9	Cuttack	Choudwar	12762	306288	1	17951	898	18849	4712	23561	282731		31496	1575	33071	8268		41339	0	
10	Cuttack	Cuttack	12762	1531440	15	17951	898	18849	4712	23561	4240963	7	31496	1575	33071	8268		41339	3472494	
11	Deogarh	Deogarh																		
12	Dhenkanal	Dhenkanal	12762	306288	1	17951	898	18849	4712	23561	282731		31496	1575	33071	8268		41339	0	
13	Gajapati	Paralakhemundi	12762	0	1	17951	898	18849	4712	23561	282731	0	31496	1575	33071	8268		41339	0	
14	Ganjam	Berhampur	12762	2297160	8	17951	898	18849	4712	23561	2261847	3	31496	1575	33071	8268		41339	1488212	
15	Ganjam	Chhatrapur	12762	0	0	17951	898	18849	4712	23561	0		31496	1575	33071	8268		41339	0	
16	Jagatsinghpur	Jagatsinghpur	12762	0	1	17951	898	18849	4712	23561	282731		31496	1575	33071	8268		41339	0	
17	Jagatsinghpur	Paradip	12762	306288	1	17951	898	18849	4712	23561	282731		31496	1575	33071	8268		41339	0	
18	Jajpur	Byasanagar	12762	0	1	17951	898	18849	4712	23561	282731		31496	1575	33071	8268		41339	0	
19	Jajpur	Jajpur	12762	153144	1	17951	898	18849	4712	23561	282731		31496	1575	33071	8268		41339	0	
20	Jharsuguda	Belpahara	12762	306288	1	17951	898	18849	4712	23561	282731		31496	1575	33071	8268		41339	0	
21	Jharsuguda	Brajarajnagar	12762	306288	1	17951	898	18849	4712	23561	282731		31496	1575	33071	8268		41339	0	
22	Jharsuguda	Jharsuguda	12762	612576	2	17951	898	18849	4712	23561	565462	1	31496	1575	33071	8268		41339	496071	
23	Kalahandi	Bhawanipatna	12762	306288	1	17951	898	18849	4712	23561	282731		31496	1575	33071	8268		41339	0	
24	Kandhamal	Phulabani	12762	306288	1	17951	898	18849	4712	23561	282731		31496	1575	33071	8268		41339	0	
25	Kendrapara	Kendrapara	12762	306288	1	17951	898	18849	4712	23561	282731		31496	1575	33071	8268		41339	0	
26	Kendrapara	Pattamundai	12762	0	1	17951	898	18849	4712	23561	282731		31496	1575	33071	8268		41339	0	
27	Keonjhar	Anandapur			1	17951	898	18849	4712	23561	282731									
28	Keonjhar	Barbil	12762	306288	1	17951	898	18849	4712	23561	282731		31496	1575	33071	8268		41339	0	
29	Keonjhar	Joda	12762	306288	1	17951	898	18849	4712	23561	282731		31496	1575	33071	8268		41339	0	
30	Keonjhar	Keonjhar	12762	0	1	17951	898	18849	4712	23561	282731	1	31496	1575	33071	8268		41339	496071	
31	Khordha	Bhubaneswar	12762	2756592	26	17951	898	18849	4712	23561	7351002	13	31496	1575	33071	8268		41339	6448918	
32	Khordha	Jatani	12762	306288	1	17951	898	18849	4712	23561	282731		31496	1575	33071	8268		41339	0	
33	Khordha	Khordha	12762	153144	1	17951	898	18849	4712	23561	282731		31496	1575	33071	8268		41339	0	
34	Koraput	Jeypore	12762	612576	2	17951	898	18849	4712	23561	565462		31496	1575	33071	8268		41339	0	
35	Koraput	Koraput	12762	306288	1	17951	898	18849	4712	23561	282731	1	31496	1575	33071	8268	1000	42339	508071	
36	Koraput	Sunabeda	12762	306288	1	17951	898	18849	4712	23561	282731		31496	1575	33071	8268		41339	0	
37	Malkangiri	Malkangiri	12762	153144	1	17951	898	18849	4712	23561	282731		31496	1575	33071	8268		41339	0	
38	Mayurbhanj	Baripada	12762	459432	3	17951	898	18849	4712	23561	848193	1	31496	1575	33071	8268		41339	496071	
39	Mayurbhanj	Rairangpur	12762	153144	1	17951	898	18849	4712	23561	282731		31496	1575	33071	8268		41339	0	
40	Nawarangpur	Nawarangpur	12762	306288	1	17951	898	18849	4712	23561	282731		31496	1575	33071	8268		41339	0	
41	Nayagarh	Nayagarh	12762	0	0	17951	898	18849	4712	23561	0		31496	1575	33071	8268		41339	0	
42	Puri	Puri	12762	459432	5	17951	898	18849	4712	23561	1413654	2	31496	1575	33071	8268		41339	992141	
43	Rayagada	Gunupur	12762	306288	1	17951	898	18849	4712	23561	282731		31496	1575	33071	8268		41339	0	
44	Rayagada	Rayagada	12762	459432	2	17951	898	18849	4712	23561	565462	1	31496	1575	33071	8268	1000	42339	508071	
45	Sambalpur	Sambalpur	12762	765720	8	17951	898	18849	4712	23561	2261847	3	31496	1575	33071	8268		41339	1488212	
46	Sonepur	Sonepur	12762	0	0	17951	898	18849	4712	23561	0		31496	1575	33071	8268		41339	0	
47	Sundargarh	Biramitrapur	12762	306288	1	17951	898	18849	4712	23561	282731		31496	1575	33071	8268		41339	0	
48	Sundargarh	Rajgangpur	12762	153144	1	17951	898	18849	4712	23561	282731		31496	1575	33071	8268		41339	0	
49	Sundargarh	Rourkela	12762	1837728	11	17951	898	18849	4712	23561	3110039	4	31496	1575	33071	8268		41339	1984283	
50	Sundargarh	Sundargarh	12762	306288	1	17951	898	18849	4712	23561	282731	1	31496	1575	33071	8268		41339	496071	
55	SPMU	SPMU	11278	0		17951	898	18849	4712	23561	0	1	31496	1575	33071	8268		41339	496071	
TOTAL			Total		123						34775896	43							21367038	

D. B. J.
15/2/2024

Sl. No	Name of the District	Name of the City	Asst. Programme Manager- Urban Health (U.16.4.2.1) -Non-KBK District								Asst. Programme Manager- Urban Health (U.16.4.2.1) - KBK District								Total Budget (District)
			No of Existing Position	Base 2024-25	Increment (%)	Revised Base 2025-26	PI Maximum 25%	KBK Incentive	Total Per Month	Total Budget Approved	No of Existing Position	Base 2024-25	Increment (%)	Revised Base 2025-26	PI Maximum 25%	KBK Incentive	Total Per Month	Total Budget Approved	
1	Angul	Angul	1	50175	2509	52684	13171		65855	790260		50175	2509	52684	13171		65855	0	790260
2	Angul	Talcher		50175	2509	52684	13171		65855	0		50175	2509	52684	13171		65855	0	0
3	Balasore	Balasore	1	50175	2509	52684	13171		65855	790260		50175	2509	52684	13171		65855	0	790260
4	Balasore	Soro		50175	2509	52684	13171		65855	0		50175	2509	52684	13171		65855	0	0
5	Bargarh	Bargarh	1	50175	2509	52684	13171		65855	790260		50175	2509	52684	13171		65855	0	790260
6	Bhadrak	Bhadrak	1	50175	2509	52684	13171		65855	790260		50175	2509	52684	13171		65855	0	790260
7	Bolangir	Bolangir		50175	2509	52684	13171	1800	67655	0	1	50175	2509	52684	13171	1800	67655	811860	811860
8	Boudh	Boudh																	0
9	Cuttack	Choudwar	1	50175	2509	52684	13171		65855	790260		50175	2509	52684	13171		65855	0	790260
10	Cuttack	Cuttack		50175	2509	52684	13171		65855	0		50175	2509	52684	13171		65855	0	0
11	Deogarh	Deogarh																	0
12	Dhenkanal	Dhenkanal	1	50175	2509	52684	13171		65855	790260		50175	2509	52684	13171		65855	0	790260
13	Gajapati	Paralakhemundi		50175	2509	52684	13171	1800	67655	0	1	50175	2509	52684	13171	1800	67655	811860	811860
14	Ganjam	Berhampur		50175	2509	52684	13171		65855	0		50175	2509	52684	13171		65855	0	0
15	Ganjam	Chhatrapur	1	50175	2509	52684	13171		65855	790260		50175	2509	52684	13171		65855	0	790260
16	Jagatsinghpur	Jagatsinghpur	1	50175	2509	52684	13171		65855	790260		50175	2509	52684	13171		65855	0	790260
17	Jagatsinghpur	Paradip		50175	2509	52684	13171		65855	0		50175	2509	52684	13171		65855	0	0
18	Jajpur	Byasanagar		50175	2509	52684	13171		65855	0		50175	2509	52684	13171		65855	0	0
19	Jajpur	Jajpur	1	50175	2509	52684	13171		65855	790260		50175	2509	52684	13171		65855	0	790260
20	Jharsuguda	Belpahara		50175	2509	52684	13171		65855	0		50175	2509	52684	13171		65855	0	0
21	Jharsuguda	Brajarajnagar		50175	2509	52684	13171		65855	0		50175	2509	52684	13171		65855	0	0
22	Jharsuguda	Jharsuguda	1	50175	2509	52684	13171		65855	790260		50175	2509	52684	13171		65855	0	790260
23	Kalahandi	Bhawanipatna		50175	2509	52684	13171	1800	67655	0	1	50175	2509	52684	13171	1800	67655	811860	811860
24	Kandhamal	Phulabani		50175	2509	52684	13171	1800	67655	0	1	50175	2509	52684	13171	1800	67655	811860	811860
25	Kendrapara	Kendrapara	1	50175	2509	52684	13171		65855	790260		50175	2509	52684	13171		65855	0	790260
26	Kendrapara	Pattamundai		50175	2509	52684	13171		65855	0		50175	2509	52684	13171		65855	0	0
27	Keonjhar	Anandapur																	0
28	Keonjhar	Barbil		50175	2509	52684	13171		65855	0		50175	2509	52684	13171		65855	0	0
29	Keonjhar	Joda		50175	2509	52684	13171		65855	0		50175	2509	52684	13171		65855	0	0
30	Keonjhar	Keonjhar	1	50175	2509	52684	13171		65855	790260		50175	2509	52684	13171		65855	0	790260
31	Khordha	Bhubaneswar		50175	2509	52684	13171		65855	0		50175	2509	52684	13171		65855	0	0
32	Khordha	Jatani		50175	2509	52684	13171		65855	0		50175	2509	52684	13171		65855	0	0
33	Khordha	Khordha	1	50175	2509	52684	13171		65855	790260		50175	2509	52684	13171		65855	0	790260
34	Koraput	Jeypore		50175	2509	52684	13171		65855	0		50175	2509	52684	13171		65855	0	0
35	Koraput	Koraput		50175	2509	52684	13171	1800	67655	0	1	50175	2509	52684	13171	1800	67655	811860	811860
36	Koraput	Sunabeda		50175	2509	52684	13171		65855	0		50175	2509	52684	13171		65855	0	0
37	Malkangiri	Malkangiri		50175	2509	52684	13171		65855	0	1	50175	2509	52684	13171	1800	67655	811860	811860
38	Mayurbhanj	Bariapada	1	50175	2509	52684	13171		65855	790260		50175	2509	52684	13171		65855	0	790260
39	Mayurbhanj	Rairangpur		50175	2509	52684	13171		65855	0		50175	2509	52684	13171		65855	0	0
40	Nawarangpur	Nawarangpur		50175	2509	52684	13171	1800	67655	0	1	50175	2509	52684	13171	1800	67655	811860	811860
41	Nayagarh	Nayagarh		50175	2509	52684	13171		65855	0		50175	2509	52684	13171		65855	0	0
42	Puri	Puri	1	50175	2509	52684	13171		65855	790260		50175	2509	52684	13171		65855	0	790260
43	Rayagada	Gunupur		50175	2509	52684	13171		65855	0		50175	2509	52684	13171		65855	0	0
44	Rayagada	Rayagada		50175	2509	52684	13171	1800	67655	0	1	50175	2509	52684	13171	1800	67655	811860	811860
45	Sambalpur	Sambalpur		50175	2509	52684	13171		65855	0		50175	2509	52684	13171		65855	0	0
46	Sonepur	Sonepur		50175	2509	52684	13171		65855	0		50175	2509	52684	13171		65855	0	0
47	Sundargarh	Biramitrapur		50175	2509	52684	13171		65855	0		50175	2509	52684	13171		65855	0	0
48	Sundargarh	Raigangpur		50175	2509	52684	13171		65855	0		50175	2509	52684	13171		65855	0	0
49	Sundargarh	Rourkela		50175	2509	52684	13171		65855	0		50175	2509	52684	13171		65855	0	0
50	Sundargarh	Sundargarh	1	50175	2509	52684	13171		65855	790260		50175	2509	52684	13171		65855	0	790260
55	SPMU	SPMU							0							1800	1800	0	0
TOTAL	Total		16							12644160	8							6494880	19139040

D. B. Singh
15/3/2024

Sl. No	Name of the District	Name of the City	Asst. Programme Manager- Urban Health (U.16.4.3.1)- City									City Programme Manager (U.16.8.3.1)						
			No of Existing Position	Base 2024-25	Increment (5%)	Revised Base 2025-26	PI Maximum 25%	KBK Incentive	Total Per Month	Total	Total Budget	No of Existing Position	Base 2024-25	Increment (5%)	Revised Base 2025-26	PI Maximum 25%	Total Per Month	Total Budget
1	Angul	Angul		50175	2509	52684	13171		65855	65855	0		61344	3067	64411	16103	80514	0
2	Angul	Talcher		50175	2509	52684	13171		65855	65855	0		61344	3067	64411	16103	80514	0
3	Balasore	Balasore		50175	2509	52684	13171		65855	65855	0		61344	3067	64411	16103	80514	0
4	Balasore	Soro		50175	2509	52684	13171		65855	65855	0		61344	3067	64411	16103	80514	0
5	Bargarh	Bargarh		50175	2509	52684	13171		65855	65855	0		61344	3067	64411	16103	80514	0
6	Bhadrak	Bhadrak		50175	2509	52684	13171		65855	65855	0		61344	3067	64411	16103	80514	0
7	Bolangir	Bolangir		50175	2509	52684	13171		65855	65855	0		61344	3067	64411	16103	80514	0
8	Boudh	Boudh																
9	Cuttack	Choudwar		50175	2509	52684	13171		65855	65855	0		61344	3067	64411	16103	80514	0
10	Cuttack	Cuttack	2	50175	2509	52684	13171		65855	65855	1580520	1	61344	3067	64411	16103	80514	966168
11	Deogarh	Deogarh																
12	Dhenkanal	Dhenkanal		50175	2509	52684	13171		65855	65855	0		61344	3067	64411	16103	80514	0
13	Gajapati	Paralakhemundi		50175	2509	52684	13171		65855	65855	0		61344	3067	64411	16103	80514	0
14	Ganjam	Berhampur	2	50175	2509	52684	13171		65855	65855	1580520	1	61344	3067	64411	16103	80514	966168
15	Ganjam	Chhatrapur		50175	2509	52684	13171		65855	65855	0		61344	3067	64411	16103	80514	0
16	Jagatsinghpur	Jagatsinghpur		50175	2509	52684	13171		65855	65855	0		61344	3067	64411	16103	80514	0
17	Jagatsinghpur	Paradip		50175	2509	52684	13171		65855	65855	0		61344	3067	64411	16103	80514	0
18	Jajpur	Byasanagar		50175	2509	52684	13171		65855	65855	0		61344	3067	64411	16103	80514	0
19	Jajpur	Jajpur		50175	2509	52684	13171		65855	65855	0		61344	3067	64411	16103	80514	0
20	Jharsuguda	Belpahara		50175	2509	52684	13171		65855	65855	0		61344	3067	64411	16103	80514	0
21	Jharsuguda	Brajarajnagar		50175	2509	52684	13171		65855	65855	0		61344	3067	64411	16103	80514	0
22	Jharsuguda	Jharsuguda		50175	2509	52684	13171		65855	65855	0		61344	3067	64411	16103	80514	0
23	Kalahandi	Bhawanipatna		50175	2509	52684	13171		65855	65855	0		61344	3067	64411	16103	80514	0
24	Kandhamal	Phulabani		50175	2509	52684	13171		65855	65855	0		61344	3067	64411	16103	80514	0
25	Kendrapara	Kendrapara		50175	2509	52684	13171		65855	65855	0		61344	3067	64411	16103	80514	0
26	Kendrapara	Pattamundai		50175	2509	52684	13171		65855	65855	0		61344	3067	64411	16103	80514	0
27	Keonjhar	Anandapur																
28	Keonjhar	Barbil		50175	2509	52684	13171		65855	65855	0		61344	3067	64411	16103	80514	0
29	Keonjhar	Joda		50175	2509	52684	13171		65855	65855	0		61344	3067	64411	16103	80514	0
30	Keonjhar	Keonjhar		50175	2509	52684	13171		65855	65855	0		61344	3067	64411	16103	80514	0
31	Khordha	Bhubaneswar	2	50175	2509	52684	13171		65855	65855	1580520	1	61344	3067	64411	16103	80514	966168
32	Khordha	Jatani		50175	2509	52684	13171		65855	65855	0		61344	3067	64411	16103	80514	0
33	Khordha	Khordha		50175	2509	52684	13171		65855	65855	0		61344	3067	64411	16103	80514	0
34	Koraput	Jeypore		50175	2509	52684	13171		65855	65855	0		61344	3067	64411	16103	80514	0
35	Koraput	Koraput		50175	2509	52684	13171		65855	65855	0		61344	3067	64411	16103	80514	0
36	Koraput	Sunabeda		50175	2509	52684	13171		65855	65855	0		61344	3067	64411	16103	80514	0
37	Malkangiri	Malkangiri		50175	2509	52684	13171		65855	65855	0		61344	3067	64411	16103	80514	0
38	Mayurbhanj	Baripada		50175	2509	52684	13171		65855	65855	0		61344	3067	64411	16103	80514	0
39	Mayurbhanj	Rairangpur		50175	2509	52684	13171		65855	65855	0		61344	3067	64411	16103	80514	0
40	Nawarangpur	Nawarangpur		50175	2509	52684	13171		65855	65855	0		61344	3067	64411	16103	80514	0
41	Nayagarh	Nayagarh		50175	2509	52684	13171		65855	65855	0		61344	3067	64411	16103	80514	0
42	Puri	Puri		50175	2509	52684	13171		65855	65855	0		61344	3067	64411	16103	80514	0
43	Rayagada	Gunupur		50175	2509	52684	13171		65855	65855	0		61344	3067	64411	16103	80514	0
44	Rayagada	Rayagada		50175	2509	52684	13171		65855	65855	0		61344	3067	64411	16103	80514	0
45	Sambalpur	Sambalpur	2	50175	2509	52684	13171		65855	65855	1580520	1	61344	3067	64411	16103	80514	966168
46	Sonepur	Sonepur		50175	2509	52684	13171		65855	65855	0		61344	3067	64411	16103	80514	0
47	Sundargarh	Biramitrapur		50175	2509	52684	13171		65855	65855	0		61344	3067	64411	16103	80514	0
48	Sundargarh	Rajgangpur		50175	2509	52684	13171		65855	65855	0		61344	3067	64411	16103	80514	0
49	Sundargarh	Rourkela	2	50175	2509	52684	13171		65855	65855	1580520	1	61344	3067	64411	16103	80514	966168
50	Sundargarh	Sundargarh		50175	2509	52684	13171		65855	65855	0		61344	3067	64411	16103	80514	0
55	SPMU	SPMU		45510	2276	47786	11947		59733	59733	0							
TOTAL	Total		10								7902600	5						4830840

D. B. J.
15/3/2024

Sl. No	Name of the District	Name of the City	Name of the Position													
			City Account Manager (U.16.8.3.1)							City Data Manager (U.16.8.3.1)						
			No of Existing Position	Base 2024-25	Increment (5%)	Revised Base 2025-26	PI Maximum 25%	Total Per Month	Total Budget	No of Existing Position	Base 2024-25	Increment (5%)	Revised Base 2025-26	PI Maximum 25%	Total Per Month	Total
1	Angul	Angul		50175	2509	52684	13171	65855	0		50175	2509	52684	13171	65855	0
2	Angul	Talcher		50175	2509	52684	13171	65855	0		50175	2509	52684	13171	65855	0
3	Balasore	Balasore		50175	2509	52684	13171	65855	0		50175	2509	52684	13171	65855	0
4	Balasore	Soro		50175	2509	52684	13171	65855	0		50175	2509	52684	13171	65855	0
5	Bargarh	Bargarh		50175	2509	52684	13171	65855	0		50175	2509	52684	13171	65855	0
6	Bhadrak	Bhadrak		50175	2509	52684	13171	65855	0		50175	2509	52684	13171	65855	0
7	Bolangir	Bolangir		50175	2509	52684	13171	65855	0		50175	2509	52684	13171	65855	0
8	Boudh	Boudh														
9	Cuttack	Choudwar		50175	2509	52684	13171	65855	0		50175	2509	52684	13171	65855	0
10	Cuttack	Cuttack	1	50175	2509	52684	13171	65855	790260	1	50175	2509	52684	13171	65855	790260
11	Deogarh	Deogarh														
12	Dhenkanal	Dhenkanal		50175	2509	52684	13171	65855	0		50175	2509	52684	13171	65855	0
13	Gajapati	Paralakhemundi		50175	2509	52684	13171	65855	0		50175	2509	52684	13171	65855	0
14	Ganjam	Berhampur	1	50175	2509	52684	13171	65855	790260	1	50175	2509	52684	13171	65855	790260
15	Ganjam	Chhatrapur		50175	2509	52684	13171	65855	0		50175	2509	52684	13171	65855	0
16	Jagatsinghpur	Jagatsinghpur		50175	2509	52684	13171	65855	0		50175	2509	52684	13171	65855	0
17	Jagatsinghpur	Paradip		50175	2509	52684	13171	65855	0		50175	2509	52684	13171	65855	0
18	Jajpur	Byasanagar		50175	2509	52684	13171	65855	0		50175	2509	52684	13171	65855	0
19	Jajpur	Jajpur		50175	2509	52684	13171	65855	0		50175	2509	52684	13171	65855	0
20	Jharsuguda	Belpahara		50175	2509	52684	13171	65855	0		50175	2509	52684	13171	65855	0
21	Jharsuguda	Brajarajnagar		50175	2509	52684	13171	65855	0		50175	2509	52684	13171	65855	0
22	Jharsuguda	Jharsuguda		50175	2509	52684	13171	65855	0		50175	2509	52684	13171	65855	0
23	Kalahandi	Bhawanipatna		50175	2509	52684	13171	65855	0		50175	2509	52684	13171	65855	0
24	Kandhamal	Phulabani		50175	2509	52684	13171	65855	0		50175	2509	52684	13171	65855	0
25	Kendrapara	Kendrapara		50175	2509	52684	13171	65855	0		50175	2509	52684	13171	65855	0
26	Kendrapara	Pattamundai		50175	2509	52684	13171	65855	0		50175	2509	52684	13171	65855	0
27	Keonjhar	Anandapur														
28	Keonjhar	Barbil		50175	2509	52684	13171	65855	0		50175	2509	52684	13171	65855	0
29	Keonjhar	Joda		50175	2509	52684	13171	65855	0		50175	2509	52684	13171	65855	0
30	Keonjhar	Keonjhar		50175	2509	52684	13171	65855	0		50175	2509	52684	13171	65855	0
31	Khordha	Bhubaneswar	1	50175	2509	52684	13171	65855	790260	1	50175	2509	52684	13171	65855	790260
32	Khordha	Jatani		50175	2509	52684	13171	65855	0		50175	2509	52684	13171	65855	0
33	Khordha	Khordha		50175	2509	52684	13171	65855	0		50175	2509	52684	13171	65855	0
34	Koraput	Jeypore		50175	2509	52684	13171	65855	0		50175	2509	52684	13171	65855	0
35	Koraput	Koraput		50175	2509	52684	13171	65855	0		50175	2509	52684	13171	65855	0
36	Koraput	Sunabeda		50175	2509	52684	13171	65855	0		50175	2509	52684	13171	65855	0
37	Malkangiri	Malkangiri		50175	2509	52684	13171	65855	0		50175	2509	52684	13171	65855	0
38	Mayurbhanj	Baripada		50175	2509	52684	13171	65855	0		50175	2509	52684	13171	65855	0
39	Mayurbhanj	Rairangpur		50175	2509	52684	13171	65855	0		50175	2509	52684	13171	65855	0
40	Nawarangpur	Nawarangpur		50175	2509	52684	13171	65855	0		50175	2509	52684	13171	65855	0
41	Nayagarh	Nayagarh		50175	2509	52684	13171	65855	0		50175	2509	52684	13171	65855	0
42	Puri	Puri		50175	2509	52684	13171	65855	0		50175	2509	52684	13171	65855	0
43	Rayagada	Gunupur		50175	2509	52684	13171	65855	0		50175	2509	52684	13171	65855	0
44	Rayagada	Rayagada		50175	2509	52684	13171	65855	0		50175	2509	52684	13171	65855	0
45	Sambalpur	Sambalpur	1	50175	2509	52684	13171	65855	790260	1	50175	2509	52684	13171	65855	790260
46	Sonepur	Sonepur		50175	2509	52684	13171	65855	0		50175	2509	52684	13171	65855	0
47	Sundargarh	Biramitrapur		50175	2509	52684	13171	65855	0		50175	2509	52684	13171	65855	0
48	Sundargarh	Rajgangpur		50175	2509	52684	13171	65855	0		50175	2509	52684	13171	65855	0
49	Sundargarh	Rourkela	1	50175	2509	52684	13171	65855	790260	1	50175	2509	52684	13171	65855	790260
50	Sundargarh	Sundargarh		50175	2509	52684	13171	65855	0		50175	2509	52684	13171	65855	0
55	SPMU	SPMU														
TOTAL			5						3951300	5						3951300

D. B. Singh
15/3/2024

Sl. No	Name of the District	Name of the City	Name of the Position														Total HR budget for City
			Programme Assistant (U.16.4.3.1)							DEO (U.16.4.3.1)							
			No of Existing Position	Base 2024-25	Increment (5%)	Revised Base 2025-26	PI Maximum 25%	Total Per Month	Total	No of Existing Position	Base 2024-25	Increment (5%)	Revised Base 2025-26	PI Maximum 25%	Total Per Month	Total Budget	
1	Angul	Angul		34666	1733	36399	9100	45499	0		22433	1122	23555	5889	29444	0	0
2	Angul	Talcher		34666	1733	36399	9100	45499	0		22433	1122	23555	5889	29444	0	0
3	Balasore	Balasore		34666	1733	36399	9100	45499	0		22433	1122	23555	5889	29444	0	0
4	Balasore	Soro		34666	1733	36399	9100	45499	0		22433	1122	23555	5889	29444	0	0
5	Bargarh	Bargarh		34666	1733	36399	9100	45499	0		22433	1122	23555	5889	29444	0	0
6	Bhadrak	Bhadrak		34666	1733	36399	9100	45499	0		22433	1122	23555	5889	29444	0	0
7	Bolangir	Bolangir		34666	1733	36399	9100	45499	0		22433	1122	23555	5889	29444	0	0
8	Boudh	Boudh															0
9	Cuttack	Choudwar		34666	1733	36399	9100	45499	0		22433	1122	23555	5889	29444	0	0
10	Cuttack	Cuttack	1	34666	1733	36399	9100	45499	545988	1	22433	1122	23555	5889	29444	353328	5026524
11	Deogarh	Deogarh															0
12	Dhenkanal	Dhenkanal		34666	1733	36399	9100	45499	0		22433	1122	23555	5889	29444	0	0
13	Gajapati	Paralakhemundi		34666	1733	36399	9100	45499	0		22433	1122	23555	5889	29444	0	0
14	Ganjam	Berhampur	1	34666	1733	36399	9100	45499	545988	1	22433	1122	23555	5889	29444	353328	5026524
15	Ganjam	Chhatrapur		34666	1733	36399	9100	45499	0		22433	1122	23555	5889	29444	0	0
16	Jagatsinghpur	Jagatsinghpur		34666	1733	36399	9100	45499	0		22433	1122	23555	5889	29444	0	0
17	Jagatsinghpur	Paradip		34666	1733	36399	9100	45499	0		22433	1122	23555	5889	29444	0	0
18	Jajpur	Byasanagar		34666	1733	36399	9100	45499	0		22433	1122	23555	5889	29444	0	0
19	Jajpur	Jajpur		34666	1733	36399	9100	45499	0		22433	1122	23555	5889	29444	0	0
20	Jharsuguda	Belpahara		34666	1733	36399	9100	45499	0		22433	1122	23555	5889	29444	0	0
21	Jharsuguda	Brajarajnagar		34666	1733	36399	9100	45499	0		22433	1122	23555	5889	29444	0	0
22	Jharsuguda	Jharsuguda		34666	1733	36399	9100	45499	0		22433	1122	23555	5889	29444	0	0
23	Kalahandi	Bhawanipatna		34666	1733	36399	9100	45499	0		22433	1122	23555	5889	29444	0	0
24	Kandhamal	Phulabani		34666	1733	36399	9100	45499	0		22433	1122	23555	5889	29444	0	0
25	Kendrapara	Kendrapara		34666	1733	36399	9100	45499	0		22433	1122	23555	5889	29444	0	0
26	Kendrapara	Pattamundai		34666	1733	36399	9100	45499	0		22433	1122	23555	5889	29444	0	0
27	Keonjhar	Anandapur															0
28	Keonjhar	Barbil		34666	1733	36399	9100	45499	0		22433	1122	23555	5889	29444	0	0
29	Keonjhar	Joda		34666	1733	36399	9100	45499	0		22433	1122	23555	5889	29444	0	0
30	Keonjhar	Keonjhar		34666	1733	36399	9100	45499	0		22433	1122	23555	5889	29444	0	0
31	Khordha	Bhubaneswar	1	34666	1733	36399	9100	45499	545988	1	22433	1122	23555	5889	29444	353328	5026524
32	Khordha	Jatani		34666	1733	36399	9100	45499	0		22433	1122	23555	5889	29444	0	0
33	Khordha	Khordha		34666	1733	36399	9100	45499	0		22433	1122	23555	5889	29444	0	0
34	Koraput	Jeypore		34666	1733	36399	9100	45499	0		22433	1122	23555	5889	29444	0	0
35	Koraput	Koraput		34666	1733	36399	9100	45499	0		22433	1122	23555	5889	29444	0	0
36	Koraput	Sunabeda		34666	1733	36399	9100	45499	0		22433	1122	23555	5889	29444	0	0
37	Malkangiri	Malkangiri		34666	1733	36399	9100	45499	0		22433	1122	23555	5889	29444	0	0
38	Mayurbhanj	Baripada		34666	1733	36399	9100	45499	0		22433	1122	23555	5889	29444	0	0
39	Mayurbhanj	Rairangpur		34666	1733	36399	9100	45499	0		22433	1122	23555	5889	29444	0	0
40	Nawarangpur	Nawarangpur		34666	1733	36399	9100	45499	0		22433	1122	23555	5889	29444	0	0
41	Nayagarh	Nayagarh		34666	1733	36399	9100	45499	0		22433	1122	23555	5889	29444	0	0
42	Puri	Puri		34666	1733	36399	9100	45499	0		22433	1122	23555	5889	29444	0	0
43	Rayagada	Gunupur		34666	1733	36399	9100	45499	0		22433	1122	23555	5889	29444	0	0
44	Rayagada	Rayagada		34666	1733	36399	9100	45499	0		22433	1122	23555	5889	29444	0	0
45	Sambalpur	Sambalpur	1	34666	1733	36399	9100	45499	545988	1	22433	1122	23555	5889	29444	353328	5026524
46	Sonepur	Sonepur		34666	1733	36399	9100	45499	0		22433	1122	23555	5889	29444	0	0
47	Sundargarh	Biramitrapur		34666	1733	36399	9100	45499	0		22433	1122	23555	5889	29444	0	0
48	Sundargarh	Raigangpur		34666	1733	36399	9100	45499	0		22433	1122	23555	5889	29444	0	0
49	Sundargarh	Rourkela	1	34666	1733	36399	9100	45499	545988	1	22433	1122	23555	5889	29444	353328	5026524
50	Sundargarh	Sundargarh		34666	1733	36399	9100	45499	0		22433	1122	23555	5889	29444	0	0
55	SPMU	SPMU															0
TOTAL			Total	5						2729940	5						25132620

D. B. Singh
15/3/2024

Sl. No	Name of the District	Name of the City	Name of the Position											
			Other Support staff (U.8.1.10.1)				Data Asst. cum Accountant (U.8.1.10.2)							
			No of Existing Position	No of New Position	Total Per Month	Budget Approved 12 months	No of Existing Position	Base 2024-25	Amount of Rationalization	Increment (5%)	Revised Base 2025-26	PI Maximum 25%	Total Per Month	Total Budget
1	Angul	Angul	2		12762	306288	1	18849		942	19791	4948	24739	296872
2	Angul	Talcher			12762	0	1	18849		942	19791	4948	24739	296872
3	Balasore	Balasore	2		12762	306288	3	18849		942	19791	4948	24739	890617
4	Balasore	Soro	1		12762	153144	1	18849		942	19791	4948	24739	296872
5	Bargarh	Bargarh	2		12762	306288	2	18849		942	19791	4948	24739	593744
6	Bhadrak	Bhadrak	3		12762	459432	3	18849		942	19791	4948	24739	890617
7	Bolangir	Bolangir	4		12762	612576	2	18849		942	19791	4948	24739	593744
8	Boudh	Boudh			12762			18849		942	19791	4948	24739	0
9	Cuttack	Choudwar	2		12762	306288	1	18849		942	19791	4948	24739	296872
10	Cuttack	Cuttack	10		12762	1531440	15	18849		942	19791	4948	24739	4453083
11	Deogarh	Deogarh			12762			18849		942	19791	4948	24739	0
12	Dhenkanal	Dhenkanal	2		12762	306288	1	18849		942	19791	4948	24739	296872
13	Gajapati	Paralakhemundi	0		12762	0	1	18849		942	19791	4948	24739	296872
14	Ganjam	Berhampur	15		12762	2297160	8	18849		942	19791	4948	24739	2374978
15	Ganjam	Chhatrapur			12762	0	0	18849		942	19791	4948	24739	0
16	Jagatsinghpur	Jagatsinghpur			12762	0	1	18849		942	19791	4948	24739	296872
17	Jagatsinghpur	Paradip	2		12762	306288	1	18849		942	19791	4948	24739	296872
18	Jajpur	Byasanagar			12762	0	1	18849		942	19791	4948	24739	296872
19	Jajpur	Jajpur	1		12762	153144	1	18849		942	19791	4948	24739	296872
20	Jharsuguda	Belpahara	2		12762	306288	1	18849		942	19791	4948	24739	296872
21	Jharsuguda	Brajarajnagar	2		12762	306288	1	18849		942	19791	4948	24739	296872
22	Jharsuguda	Jharsuguda	4		12762	612576	2	18849		942	19791	4948	24739	593744
23	Kalahandi	Bhawanipatna	2		12762	306288	1	18849		942	19791	4948	24739	296872
24	Kandhamal	Phulabani	2		12762	306288	1	18849		942	19791	4948	24739	296872
25	Kendrapara	Kendrapara	2		12762	306288	1	18849		942	19791	4948	24739	296872
26	Kendrapara	Pattamundai			12762	0	1	18849		942	19791	4948	24739	296872
27	Keonjhar	Anandapur			12762		1	18849		942	19791	4948	24739	296872
28	Keonjhar	Barbil	2		12762	306288	1	18849		942	19791	4948	24739	296872
29	Keonjhar	Joda	2		12762	306288	1	18849		942	19791	4948	24739	296872
30	Keonjhar	Keonjhar			12762	0	1	18849		942	19791	4948	24739	296872
31	Khordha	Bhubaneswar	18		12762	2756592	26	18849		942	19791	4948	24739	7718677
32	Khordha	Jatani	2		12762	306288	1	18849		942	19791	4948	24739	296872
33	Khordha	Khordha	1		12762	153144	1	18849		942	19791	4948	24739	296872
34	Koraput	Jeyapore	4		12762	612576	2	18849		942	19791	4948	24739	593744
35	Koraput	Koraput	2		12762	306288	1	18849		942	19791	4948	24739	296872
36	Koraput	Sunabeda	2		12762	306288	1	18849		942	19791	4948	24739	296872
37	Malkangiri	Malkangiri	1		12762	153144	1	18849		942	19791	4948	24739	296872
38	Mayurbhanj	Baripada	3		12762	459432	3	18849		942	19791	4948	24739	890617
39	Mayurbhanj	Rairangpur	1		12762	153144	1	18849		942	19791	4948	24739	296872
40	Nawarangpur	Nawarangpur	2		12762	306288	1	18849		942	19791	4948	24739	296872
41	Nayagarh	Nayagarh			12762	0	0	18849		942	19791	4948	24739	0
42	Puri	Puri	3		12762	459432	5	18849		942	19791	4948	24739	1484361
43	Rayagada	Gunupur	2		12762	306288	1	18849		942	19791	4948	24739	296872
44	Rayagada	Rayagada	3		12762	459432	2	18849		942	19791	4948	24739	593744
45	Sambalpur	Sambalpur	5		12762	765720	8	18849		942	19791	4948	24739	2374978
46	Sonepur	Sonepur			12762	0	0	18849		942	19791	4948	24739	0
47	Sundargarh	Biramitrapur	2		12762	306288	1	18849		942	19791	4948	24739	296872
48	Sundargarh	Rajgangpur	1		12762	153144	1	18849		942	19791	4948	24739	296872
49	Sundargarh	Rourkela	12		12762	1837728	11	18849		942	19791	4948	24739	3265594
50	Sundargarh	Sundargarh	2		12762	306288	1	18849		942	19791	4948	24739	296872
55	SPMU	SPMU			12181	0		18849		942	19791	4948	24739	0
TOTAL			130			19908720	123							36515281

D. B. Singh
15/3/2024

Sl. No	Name of the District	Name of the City	Public Health Manager (U.8.1.9.1.1)								
			No of Existing Position	Base 2024-25	Amount of Rationalization	Increment (5%)	Revised Base 2025-26	PI Maximum 15%	KBK Incentive	Total Per Month	Budget Approved
1	Angul	Angul		33071		1654	34725	8681		43406	0
2	Angul	Talcher		33071		1654	34725	8681		43406	0
3	Balasore	Balasore	1	33071		1654	34725	8681		43406	520869
4	Balasore	Soro		33071		1654	34725	8681		43406	0
5	Bargarh	Bargarh	1	33071		1654	34725	8681		43406	520869
6	Bhadrak	Bhadrak	1	33071		1654	34725	8681		43406	520869
7	Bolangir	Bolangir	1	33071		1654	34725	8681	1000	44406	532869
8	Boudh	Boudh		33071		1654	34725	8681		43406	
9	Cuttack	Choudwar		33071		1654	34725	8681		43406	0
10	Cuttack	Cuttack	7	33071		1654	34725	8681		43406	3646086
11	Deogarh	Deogarh		33071		1654	34725	8681		43406	
12	Dhenkanal	Dhenkanal		33071		1654	34725	8681		43406	0
13	Gajapati	Paralakhemundi	0	33071		1654	34725	8681		43406	0
14	Ganjam	Berhampur	3	33071		1654	34725	8681		43406	1562608
15	Ganjam	Chhatrapur		33071		1654	34725	8681		43406	0
16	Jagatsinghpur	Jagatsinghpur		33071		1654	34725	8681		43406	0
17	Jagatsinghpur	Paradip		33071		1654	34725	8681		43406	0
18	Jajpur	Byasanagar		33071		1654	34725	8681		43406	0
19	Jajpur	Jajpur		33071		1654	34725	8681		43406	0
20	Jharsuguda	Belpahara		33071		1654	34725	8681		43406	0
21	Jharsuguda	Brajarajnagar		33071		1654	34725	8681		43406	0
22	Jharsuguda	Jharsuguda	1	33071		1654	34725	8681		43406	520869
23	Kalahandi	Bhawanipatna		33071		1654	34725	8681		43406	0
24	Kandhamal	Phulabani		33071		1654	34725	8681		43406	0
25	Kendrapara	Kendrapara		33071		1654	34725	8681		43406	0
26	Kendrapara	Pattamundai		33071		1654	34725	8681		43406	0
27	Keonjhar	Anandapur		33071		1654	34725	8681		43406	
28	Keonjhar	Barbil		33071		1654	34725	8681		43406	0
29	Keonjhar	Joda		33071		1654	34725	8681		43406	0
30	Keonjhar	Keonjhar	1	33071		1654	34725	8681		43406	520869
31	Khordha	Bhubaneswar	13	33071		1654	34725	8681		43406	6771302
32	Khordha	Jatani		33071		1654	34725	8681		43406	0
33	Khordha	Khordha		33071		1654	34725	8681		43406	0
34	Koraput	Jeyapore		33071		1654	34725	8681		43406	0
35	Koraput	Koraput	1	33071		1654	34725	8681	1000	44406	532869
36	Koraput	Sunabeda		33071		1654	34725	8681		43406	0
37	Malkangiri	Malkangiri		33071		1654	34725	8681		43406	0
38	Mayurbhanj	Baripada	1	33071		1654	34725	8681		43406	520869
39	Mayurbhanj	Rairangpur		33071		1654	34725	8681		43406	0
40	Nawarangpur	Nawarangpur		33071		1654	34725	8681		43406	0
41	Nayagarh	Nayagarh		33071		1654	34725	8681		43406	0
42	Puri	Puri	2	33071		1654	34725	8681		43406	1041739
43	Rayagada	Gunupur		33071		1654	34725	8681		43406	0
44	Rayagada	Rayagada	1	33071		1654	34725	8681	1000	44406	532869
45	Sambalpur	Sambalpur	3	33071		1654	34725	8681		43406	1562608
46	Sonepur	Sonepur		33071		1654	34725	8681		43406	0
47	Sundargarh	Biramitrapur		33071		1654	34725	8681		43406	0
48	Sundargarh	Rajgangpur		33071		1654	34725	8681		43406	0
49	Sundargarh	Rourkela	4	33071		1654	34725	8681		43406	2083477
50	Sundargarh	Sundargarh	1	33071		1654	34725	8681		43406	520869
55	SPMU	SPMU	1	33071		1654	34725	8681		43406	520869
TOTAL			43								22433383

D. B. Singh
15/3/2024

SL.No	Name of the position	Position			Remuneration 2024-25								
		Existing	New *	Total	Base Remunerati on 2023-24	Amount for Rationalizati on	Increment @ (5%)	Revised base remuneration 2024-25	KBK Incentive	PI @ 25% (max) on revised base	Total	Total amount per annum (Rs.)	Total Budget
1	Addl. Mission Director	1		1	1,50,345		7,517	1,57,862	-	39,466	1,97,328	23,67,936	23.68
2	Programme Manager-UH	1		1	84,932		4,247	89,179	-	22,295	1,11,474	13,37,688	13.38
3	Accounts Manager-UH	1		1	74,296		3,715	78,011	-	19,503	97,514	11,70,168	11.70
4	Data Manager-UH	1		1	74,296		3,715	78,011	-	19,503	97,514	11,70,168	11.70
5	Convergence & Community Process Manager-UH	1		1	74,296		3,715	78,011	-	19,503	97,514	11,70,168	11.70
6	Programme Associate-UH	1		1	47,786		2,389	50,175	-	12,544	62,719	7,52,628	7.53
7	Programme Assistant-UH	1		1	38,927		1,946	40,873	-	10,218	51,091	6,13,092	6.13
										Total		85,81,848	85.82
										Budgeted @ 95%			81.53

D. B. / 15/3/2024

SL.No	Name of the position	Position			Remuneration 2025-26								
		Existing	New *	Total	Base Remuneration 2024-25	Amount for Rationalization	Increment @ 5%	Revised base remuneration 2025-26	KBK Incentive	PI @ 15% (max) on revised base	Total	Total amount per annum (Rs.)	Total Budget
1	Addl. Mission Director	1		1	1,57,862		7,893	1,65,755	-	41,439	2,07,194	24,86,328	24.86
2	Programme Manager-UH	1		1	89,179		4,459	93,638	-	23,410	1,17,048	14,04,576	14.05
3	Accounts Manager-UH	1		1	78,011		3,901	81,912	-	20,478	1,02,390	12,28,680	12.29
4	Data Manager-UH	1		1	78,011		3,901	81,912	-	20,478	1,02,390	12,28,680	12.29
5	Convergence & Community Process Manager-UH	1		1	78,011		3,901	81,912	-	20,478	1,02,390	12,28,680	12.29
6	Programme Associate-UH	1		1	50,175		2,509	52,684	-	13,171	65,855	7,90,260	7.90
7	Programme Assistant-UH	1		1	40,873		2,044	42,917	-	10,729	53,646	6,43,752	6.44
Total													90.11
Budgeted @ 95%													85.60

D. B. G.
15/3/2024

Sl. No	District	City	MO- UPHC			ANM Approval				
			No.of UPHC	MO Approved 2023-24	MO Approved 2024-26	ANM Approval 2024-26	Regularised (Fund kept at State)	Not regularised & paid from NHM	Engaged from Out sourced	Under NGO
1	Angul	Angul	1	1	1	5	4		1	
2	Angul	Talcher	1	0	1	5	0		5	
3	Balasore	Balasore	3	3	2	14	9		5	
4	Balasore	Soro	1	1	1	5	0		5	
5	Bargarh	Bargarh	2	0	0	9	7		2	
6	Bhadrak	Bhadrak	3	2	2	15	12		3	
7	Bolangir	Bolangir	2	2	2	6	6			
8	Boudh	Boudh	0	0	0	3			3	
9	Cuttack	Chaudwar	1	1	1	5	5			
10	Cuttack	Cuttack	13	5	6	41	41			
11	Deogarh	Deogarh	0	0	0	3			3	
12	Dhenkanal	Dhenkanal	1	0	0	5	4		1	
13	Gajapati	Paralkhemundi	1	1	1	5	5			
14	Ganjam	Berhampur	8	6	7	42	37		5	
15	Ganjam	Chhatrapur	0	0	0	3	0		3	
16	Jagatsinghpur	Jagatsinghpur	1	0	1	3	1		2	
17	Jagatsinghpur	Paradeep	1	1	1	6	4		2	
18	Jajpur	Byasanagar	1	0	1	1	0		1	
19	Jajpur	Jajpur	1	1	1	5	4		1	
20	Jharsuguda	Belpahar	1	0	0	5	3		2	
21	Jharsuguda	Brarajnagar	1	0	0	3	3			
22	Jharsuguda	Jharsuguda	2	1	1	7	5	2		
23	Kalahandi	Bhawanipatna	1	1	1	7	7			
24	Kandhamal	Phulbani	1	1	0	4	4			
25	Kendrapara	Kendrapara	1	0	1	4	1		3	
26	Kendrapara	Pattamundai	1	0	1	5	1		4	
27	Keonjhar	Anandapur	1	0	0	5	5			
28	Keonjhar	Barbil	1	1	1	6	4		2	
29	Keonjhar	Joda	1	1	1	6	1		5	
30	Keonjhar	Keonjhar	1	0	0	7	6		1	
31	Khordha	Bhubaneswar	22	14	15	51	30		21	
32	Khordha	Jatani	1	1	1	6	5		1	
33	Khordha	Khordha	1	0	0	5	5			
34	Koraput	Jeypore	2	2	2	6	4		2	
35	Koraput	Koraput	1	1	1	3	3			
36	Koraput	Sunabeda	1	0	0	4	4			
37	Malkangiri	Malkanagiri	1	1	1	2	2			
38	Mayurbhanj	Baripada	3	2	2	6	3		3	
39	Mayurbhanj	Rairangpur	1	1	1	5	2		3	
40	Nabarangpur	Nabarangpur	1	1	0	4	3		1	
41	Nayagarh	Nayagarh	0	0	0	3			3	
42	Puri	Puri	5	3	3	19	15		4	
43	Rayagada	Gunupur	1	1	1	5	2		3	
44	Rayagada	Rayagada	2	1	1	8	6		2	
45	Sambalpur	Sambalpur	8	6	4	26	19	1	6	
46	Sonepur	Sonepur	0	0	0	3			3	
47	Sundargarh	Biramitrapur	1	1	1	5	1		4	
48	Sundargarh	Rajgangpur	1	1	1	5	3		2	
49	Sundargarh	Rourkela	10	9	6	30	17		13	
50	Sundargarh	Sundargarh	1	1	1	3	2		1	
55	SPMU									
		Total	116	75	75	439	305	3	131	0

15/3/2024

Sl. No	District	City	Pharmacist- UPHC					Pharmacist- UCHC			
			Approved 2024-26	Regularised (Fund kept at State)	Not regularised & paid from NHM	Engaged from Out sourced	Under NGO	Approved 2024-26	Regularised (Fund kept at State)	Not regularised & paid from NHM	Engaged from Out sourced
1	Angul	Angul	1	0			1				
2	Angul	Talcher	1	0		1					
3	Balasore	Balasore	2	0		1	1				
4	Balasore	Soro	1	0		1					
5	Bargarh	Bargarh	2	0	1	1					
6	Bhadrak	Bhadrak	1	0		1					
7	Bolangir	Bolangir	2	0			2				
8	Boudh	Boudh	0								
9	Cuttack	Chaudwar	1	0			1				
10	Cuttack	Cuttack	7	1		2	4	2			2
11	Deogarh	Deogarh	0								
12	Dhenkanal	Dhenkanal	1	1							
13	Gajapati	Paralkhemundi	0	0							
14	Ganjam	Berhampur	6	0			6				
15	Ganjam	Chhatrapur	0	0							
16	Jagatsinghpur	Jagatsinghpur	1	0		1					
17	Jagatsinghpur	Paradeep	1	0		1					
18	Jajpur	Byasanagar	1	0		1					
19	Jajpur	Jajpur	1	0		1					
20	Jharsuguda	Belpahar	0	0							
21	Jharsuguda	Brarajagnagar	1	0		1					
22	Jharsuguda	Jharsuguda	2	0		1	1				
23	Kalahandi	Bhawanipatna	1	0			1				
24	Kandhamal	Phulbani	1	0		1					
25	Kendrapara	Kendrapara	1	0		1					
26	Kendrapara	Pattamundai	1	0		1					
27	Keonjhar	Anandapur	1			1					
28	Keonjhar	Barbil	1				1				
29	Keonjhar	Joda	1				1				
30	Keonjhar	Keonjhar	0	0							
31	Khordha	Bhubaneswar	9	0		6	3				
32	Khordha	Jatani	1	0			1				
33	Khordha	Khordha	0	0							
34	Koraput	Jeypore	2	0			2				
35	Koraput	Koraput	1	0			1				
36	Koraput	Sunabeda	1	0		1					
37	Malkangiri	Malkanagiri	1				1				
38	Mayurbhanj	Baripada	3	0	1	1	1				
39	Mayurbhanj	Rairangpur	1			1					
40	Nabarangpur	Nabarangpur	1	0		1					
41	Nayagarh	Nayagarh	0								
42	Puri	Puri	2	0		2					
43	Rayagada	Gunupur	1			1					
44	Rayagada	Rayagada	1	0		1					
45	Sambalpur	Sambalpur	2	1		1					
46	Sonepur	Sonepur	0								
47	Sundargarh	Biramitrapur	1	0		1					
48	Sundargarh	Rajgangpur	1	0		1					
49	Sundargarh	Rourkela	8	0		5	3				
50	Sundargarh	Sundargarh	1	0			1				
55	SPMU	SPMU									
Total			76	3	2	39	32	2	0	0	2

15/3/2024

Sl. No	District	City	LT - UPHC					LT - UCHC			
			Approved 2024-26	Regularised (Fund kept at State)	Not regularised & paid from	Engaged from Out sourced	Under NGO	Approved 2024-26	Regularised (Fund kept at State)	Not regularised & paid from	Engaged from Out sourced
1	Angul	Angul	1	0			1				
2	Angul	Talcher	1	0		1					
3	Balasore	Balasore	3	1		1	1				
4	Balasore	Soro	1	0		1					
5	Bargarh	Bargarh	2	1		1					
6	Bhadrak	Bhadrak	3	1		2					
7	Bolangir	Bolangir	2	0			2				
8	Boudh	Boudh	0								
9	Cuttack	Chaudwar	1	0			1				
10	Cuttack	Cuttack	13	8		1	4	7	2	1	4
11	Deogarh	Deogarh	0								
12	Dhenkanal	Dhenkanal	1			1					
13	Gajapati	Paralkhemundi	1			1					
14	Ganjam	Berhampur	8	2			6				
15	Ganjam	Chhatrapur	0	0							
16	Jagatsinghpur	Jagatsinghpur	1	0		1					
17	Jagatsinghpur	Paradeep	1	0		1					
18	Jajpur	Byasanagar	1	0		1					
19	Jajpur	Jajpur	1	0		1					
20	Jharsuguda	Belpahar	1	0		1					
21	Jharsuguda	Brajarajnagar	1	0		1					
22	Jharsuguda	Jharsuguda	2	0		1	1				
23	Kalahandi	Bhawanipatna	1	0			1				
24	Kandhamal	Phulbani	1	0		1					
25	Kendrapara	Kendrapara	1	0		1					
26	Kendrapara	Pattamundai	1	0		1					
27	Keonjhar	Anandapur	1			1					
28	Keonjhar	Barbil	1				1				
29	Keonjhar	Joda	1				1				
30	Keonjhar	Keonjhar	1	0		1					
31	Khordha	Bhubaneswar	22	11		8	3	11			11
32	Khordha	Jatani	1	0			1				
33	Khordha	Khordha	1	1							
34	Koraput	Jeypore	2	0			2				
35	Koraput	Koraput	1	0			1				
36	Koraput	Sunabeda	1	0		1					
37	Malkangiri	Malkanagiri	1				1				
38	Mayurbhanj	Baripada	3	0		2	1				
39	Mayurbhanj	Rairangpur	1			1					
40	Nabarangpur	Nabarangpur	1			1					
41	Nayagarh	Nayagarh	0								
42	Puri	Puri	5	0		5					
43	Rayagada	Gunupur	1			1					
44	Rayagada	Rayagada	2			2					
45	Sambalpur	Sambalpur	8	4		4					
46	Sonepur	Sonepur	0								
47	Sundargarh	Biramitrapur	1	0		1					
48	Sundargarh	Rajgangpur	1	0		1					
49	Sundargarh	Rourkela	10	0		7	3	5	2		3
50	Sundargarh	Sundargarh	1	0			1				
55	SPMU										
Total			116	29	0	55	32	23	4	1	18

D. B. Singh
15/3/2024

Sl. No	District	City	Staff Nurse - UPHC					Staff Nurse - UCHC			
			Approved 2024-26	Regularised (Fund kept at State)	Not regularised & paid from	Engaged from Out sourced	Under NGO	Approved 2024-26	Regularised (Fund kept at State)	Not regularised & paid from	Engaged from Out sourced
1	Angul	Angul	2	0			2				
2	Angul	Talcher	2	0		2	0				
3	Balasore	Balasore	6	4			2				
4	Balasore	Soro	2	0		2	0				
5	Bargarh	Bargarh	4	1		3	0				
6	Bhadrak	Bhadrak	6	3		3	0				
7	Bolangir	Bolangir	4	0			4				
8	Boudh	Boudh	0				0				
9	Cuttack	Chaudwar	2	0			2				
10	Cuttack	Cuttack	26	15		3	8	20			20
11	Deogarh	Deogarh	0				0				
12	Dhenkanal	Dhenkanal	2	2			0				
13	Gajapati	Paralkhemundi	2	1		1	0				
14	Ganjam	Berhampur	16	2		2	12				
15	Ganjam	Chhatrapur	0	0			0				
16	Jagatsinghpur	Jagatsinghpur	2	0		2	0				
17	Jagatsinghpur	Paradeep	2	0		2	0				
18	Jajpur	Byasanagar	2	0		2	0				
19	Jajpur	Jajpur	2	0		2	0				
20	Jharsuguda	Belpahar	2	0		2	0				
21	Jharsuguda	Brajarajnagar	2	0		2	0				
22	Jharsuguda	Jharsuguda	4	2			2				
23	Kalahandi	Bhawanipatna	2	0			2				
24	Kandhamal	Phulbani	2	0		2	0				
25	Kendrapara	Kendrapara	2	0		2	0				
26	Kendrapara	Pattamundai	2	0		2	0				
27	Keonjhar	Anandapur	2	1		1	0				
28	Keonjhar	Barbil	2				2				
29	Keonjhar	Joda	2				2				
30	Keonjhar	Keonjhar	2	2			0				
31	Khordha	Bhubaneswar	44	33		5	6	55	8		47
32	Khordha	Jatani	2	0			2				
33	Khordha	Khordha	2	2			0				
34	Koraput	Jeypore	4	0			4				
35	Koraput	Koraput	2	0			2				
36	Koraput	Sunabeda	2	0		2	0				
37	Malkangiri	Malkanagiri	2				2				
38	Mayurbhanj	Baripada	6	0	1	3	2				
39	Mayurbhanj	Rairangpur	2			2	0				
40	Nabarangpur	Nabarangpur	2			2	0				
41	Nayagarh	Nayagarh	0				0				
42	Puri	Puri	10	3		7	0				
43	Rayagada	Gunupur	2			2	0				
44	Rayagada	Rayagada	4	1		3	0				
45	Sambalpur	Sambalpur	16	6		10	0				
46	Sonepur	Sonepur	0				0				
47	Sundargarh	Biramitrapur	2	0		2	0				
48	Sundargarh	Rajgangpur	2	0		2	0				
49	Sundargarh	Rourkela	20	1		13	6	8			8
50	Sundargarh	Sundargarh	2	0			2				
55	SPMU							16			
		Total	232	79	1	88	64	99	8	0	75

15/3/2024

Sl. No	Name of the District	Name of the City	AMA Clinic-Part-Time Medical Officer in UPHCs						AMA Clinic-Part-Time Medical Officer in UPHCs (Dentist)					
			Total Position approved	Per session Cost	Type of Services	Weekly Session	Monthly Cost	Budget Approved	Total Position approved	Per session Cost	Type of Services	Weekly Session	Monthly Cost	Budget Approved
1	Angul	Angul	1	3000	9	4	12000	1296000	1	2500	1	4	10000	120000
2	Angul	Talcher	1	3000	9	4	12000	1296000	1	2500	1	4	10000	120000
3	Balasore	Balasore	3	3000	9	4	12000	3888000	3	2500	1	4	10000	360000
4	Balasore	Soro	1	3000	9	4	12000	1296000	1	2500	1	4	10000	120000
5	Bargarh	Bargarh	2	3000	9	4	12000	2592000	2	2500	1	4	10000	240000
6	Bhadrak	Bhadrak	3	3000	9	4	12000	3888000	3	2500	1	4	10000	360000
7	Bolangir	Bolangir	2	3000	9	4	12000	2592000	2	2500	1	4	10000	240000
8	Boudh	Boudh								2500	1	4	10000	0
9	Cuttack	Choudwar	1	3000	9	4	12000	1296000	1	2500	1	4	10000	120000
10	Cuttack	Cuttack	13	3000	9	4	12000	16848000	13	2500	1	4	10000	1560000
11	Deogarh	Deogarh								2500	1	4	10000	0
12	Dhenkanal	Dhenkanal	1	3000	9	4	12000	1296000	1	2500	1	4	10000	120000
13	Gajapati	Paralakhemundi	1	3000	9	4	12000	1296000	1	2500	1	4	10000	120000
14	Ganjam	Berhampur	8	3000	9	4	12000	10368000	8	2500	1	4	10000	960000
15	Ganjam	Chhatrapur	0	3000	9	4	12000	0	0	2500	1	4	10000	0
16	Jagatsinghpur	Jagatsinghpur	1	3000	9	4	12000	1296000	1	2500	1	4	10000	120000
17	Jagatsinghpur	Paradip	1	3000	9	4	12000	1296000	1	2500	1	4	10000	120000
18	Jajpur	Byasanagar	1	3000	9	4	12000	1296000	1	2500	1	4	10000	120000
19	Jajpur	Jajpur	1	3000	9	4	12000	1296000	1	2500	1	4	10000	120000
20	Jharsuguda	Belpahara	1	3000	9	4	12000	1296000	1	2500	1	4	10000	120000
21	Jharsuguda	Brajarajnagar	1	3000	9	4	12000	1296000	1	2500	1	4	10000	120000
22	Jharsuguda	Jharsuguda	2	3000	9	4	12000	2592000	2	2500	1	4	10000	240000
23	Kalahandi	Bhawanipatna	1	3000	9	4	12000	1296000	1	2500	1	4	10000	120000
24	Kandhamal	Phulabani	1	3000	9	4	12000	1296000	1	2500	1	4	10000	120000
25	Kendrapara	Kendrapara	1	3000	9	4	12000	1296000	1	2500	1	4	10000	120000
26	Kendrapara	Pattamundai	1	3000	9	4	12000	1296000	1	2500	1	4	10000	120000
27	Keonjhar	Anandapur	1	3000	9	4	12000	1296000	1	2500	1	4	10000	120000
28	Keonjhar	Barbil	1	3000	9	4	12000	1296000	1	2500	1	4	10000	120000
29	Keonjhar	Joda	1	3000	9	4	12000	1296000	1	2500	1	4	10000	120000
30	Keonjhar	Keonjhar	1	3000	9	4	12000	1296000	1	2500	1	4	10000	120000
31	Khordha	Bhubaneswar	22	3000	9	4	12000	28512000	22	2500	1	4	10000	2640000
32	Khordha	Jatani	1	3000	9	4	12000	1296000	1	2500	1	4	10000	120000
33	Khordha	Khordha	1	3000	9	4	12000	1296000	1	2500	1	4	10000	120000
34	Koraput	Jeypore	2	3000	9	4	12000	2592000	2	2500	1	4	10000	240000
35	Koraput	Koraput	1	3000	9	4	12000	1296000	1	2500	1	4	10000	120000
36	Koraput	Sunabeda	1	3000	9	4	12000	1296000	1	2500	1	4	10000	120000
37	Malkangiri	Malkangiri	1	3000	9	4	12000	1296000	1	2500	1	4	10000	120000
38	Mayurbhanj	Baripada	3	3000	9	4	12000	3888000	3	2500	1	4	10000	360000
39	Mayurbhanj	Rairangpur	1	3000	9	4	12000	1296000	1	2500	1	4	10000	120000
40	Nawarangpur	Nawarangpur	1	3000	9	4	12000	1296000	1	2500	1	4	10000	120000
41	Nayagarh	Nayagarh	0	3000	9	4	12000	0	0	2500	1	4	10000	0
42	Puri	Puri	5	3000	9	4	12000	6480000	5	2500	1	4	10000	600000
43	Rayagada	Gunupur	1	3000	9	4	12000	1296000	1	2500	1	4	10000	120000
44	Rayagada	Rayagada	2	3000	9	4	12000	2592000	2	2500	1	4	10000	240000
45	Sambalpur	Sambalpur	8	3000	9	4	12000	10368000	8	2500	1	4	10000	960000
46	Sonepur	Sonepur	0	3000	9	4	12000	0	0	2500	1	4	10000	0
47	Sundargarh	Biramitrapur	1	3000	9	4	12000	1296000	1	2500	1	4	10000	120000
48	Sundargarh	Rajgangpur	1	3000	9	4	12000	1296000	1	2500	1	4	10000	120000
49	Sundargarh	Rourkela	10	3000	9	4	12000	12960000	10	2500	1	4	10000	1200000
50	Sundargarh	Sundargarh	1	3000	9	4	12000	1296000	1	2500	1	4	10000	120000
55	SPMU	SPMU						0						0
Sub-Total			116				576000	150336000	116	125000	50	200	500000	13920000

D. B. S.
15/3/2024

AMA Clinic-Part-Time Other Specialist in UPHCs							AMA Clinic-Part-Time Medical Officer in UCHCs					
Total Position approved	Per session Cost	Type of Services	Sessions (12Days in a	Monthly Cost	Budget Approved	UPHC Total (40%)	Total Position approved	Per session Cost	Type of Services	Weekly Session	Monthly Cost	Budget Approved
1	1500	2	16	24000	576000	796800		3000	4	4	12000	0
1	1500	2	16	24000	576000	796800				4	0	0
3	1500	2	16	24000	1728000	2390400				4	0	0
1	1500	2	16	24000	576000	796800				4	0	0
2	1500	2	16	24000	1152000	1593600				4	0	0
3	1500	2	16	24000	1728000	2390400				4	0	0
2	1500	2	16	24000	1152000	1593600				4	0	0
					0	0						
1	1500	2	16	24000	576000	796800				4	0	0
13	1500	2	16	24000	7488000	10358400	2	3000	4	4	12000	1152000
					0	0						
1	1500	2	16	24000	576000	796800				4	0	0
1	1500	2	16	24000	576000	796800				4	0	0
8	1500	2	16	24000	4608000	6374400				4	0	0
0	1500	2	16	24000	0	0				4	0	0
1	1500	2	16	24000	576000	796800				4	0	0
1	1500	2	16	24000	576000	796800				4	0	0
1	1500	2	16	24000	576000	796800				4	0	0
1	1500	2	16	24000	576000	796800				4	0	0
1	1500	2	16	24000	576000	796800				4	0	0
1	1500	2	16	24000	576000	796800				4	0	0
2	1500	2	16	24000	1152000	1593600				4	0	0
1	1500	2	16	24000	576000	796800				4	0	0
1	1500	2	16	24000	576000	796800				4	0	0
1	1500	2	16	24000	576000	796800				4	0	0
1	1500	2	16	24000	576000	796800				4	0	0
1	1500	2	16	24000	576000	796800				4	0	0
1	1500	2	16	24000	576000	796800				4	0	0
1	1500	2	16	24000	576000	796800				4	0	0
1	1500	2	16	24000	576000	796800				4	0	0
1	1500	2	16	24000	576000	796800				4	0	0
1	1500	2	16	24000	576000	796800				4	0	0
1	1500	2	16	24000	576000	796800				4	0	0
1	1500	2	16	24000	576000	796800				4	0	0
22	1500	2	16	24000	12672000	17529600	4	3000	4	4	12000	2304000
1	1500	2	16	24000	576000	796800				4	0	0
1	1500	2	16	24000	576000	796800				4	0	0
2	1500	2	16	24000	1152000	1593600				4	0	0
1	1500	2	16	24000	576000	796800				4	0	0
1	1500	2	16	24000	576000	796800				4	0	0
1	1500	2	16	24000	576000	796800				4	0	0
3	1500	2	16	24000	1728000	2390400				4	0	0

~~D. B. 158/2024~~

AMA Clinic-Part-Time Medical Officer in UCHCs (Dentist)						AMA Clinic-Part-Time Other Specialist in UCHCs						
Total Position approved	Per session Cost	Type of Services	Weekly Session	Monthly Cost	Budget Approved	Total Position approved	Per session Cost	Type of Services	Sessions (12Days in a	Monthly Cost	Budget Approved	UHC Total (40%)
	2500	1	4	10000	0		1500	2	16	24000	0	0
			4	0	0		1500	2	16	24000	0	0
			4	0	0		1500	2	16	24000	0	0
			4	0	0		1500	2	16	24000	0	0
			4	0	0		1500	2	16	24000	0	0
			4	0	0		1500	2	16	24000	0	0
			4	0	0		1500	2	16	24000	0	0
			4	0	0		1500	2	16	24000	0	0
2	2500	1	4	10000	240000	2	1500	2	16	24000	1152000	1017600
				0	0		1500	2	16	24000	0	0
			4	0	0		1500	2	16	24000	0	0
			4	0	0		1500	2	16	24000	0	0
			4	0	0		1500	2	16	24000	0	0
			4	0	0		1500	2	16	24000	0	0
			4	0	0		1500	2	16	24000	0	0
			4	0	0		1500	2	16	24000	0	0
			4	0	0		1500	2	16	24000	0	0
			4	0	0		1500	2	16	24000	0	0
			4	0	0		1500	2	16	24000	0	0
			4	0	0		1500	2	16	24000	0	0
			4	0	0		1500	2	16	24000	0	0
			4	0	0		1500	2	16	24000	0	0
			4	0	0		1500	2	16	24000	0	0
			4	0	0		1500	2	16	24000	0	0
			4	0	0		1500	2	16	24000	0	0
			4	0	0		1500	2	16	24000	0	0
4	2500	1	4	10000	480000	4	1500	2	16	24000	2304000	2035200
			4	0	0		1500	2	16	24000	0	0
			4	0	0		1500	2	16	24000	0	0
			4	0	0		1500	2	16	24000	0	0
			4	0	0		1500	2	16	24000	0	0
			4	0	0		1500	2	16	24000	0	0
			4	0	0		1500	2	16	24000	0	0
			4	0	0		1500	2	16	24000	0	0
			4	0	0		1500	2	16	24000	0	0
			4	0	0		1500	2	16	24000	0	0
			4	0	0		1500	2	16	24000	0	0
			4	0	0		1500	2	16	24000	0	0
			4	0	0		1500	2	16	24000	0	0
			4	0	0		1500	2	16	24000	0	0
			4	0	0		1500	2	16	24000	0	0
			4	0	0		1500	2	16	24000	0	0
			4	0	0		1500	2	16	24000	0	0
1	2500	1	4	10000	120000	1	1500	2	16	24000	576000	508800
			4	0	0		1500	2	16	24000	0	0
				0	0		1500	2	16	24000	0	0
7	10000	4	188	40000	840000	7	82500	110	880	1320000	4032000	3561600

~~2.2/6~~
~~15/8/2024~~

EPF Calculation 2024-26

Sl. No	Name of the District	Name of the City	ANM	SN-UPHC	SN-UCHC	LT-UPHC	LT-UCHC	Phar-UPHC	Phar-UCHC	DAA	DEO	Total -SD (ANM & SN)	Total -SD (LT & Phar.)	Total -PM	EPF 2024-26 (SD)	EPF 2024-26 (PM)	Total SD (In Lakh)	Total PM (In Lakh)	
1	Angul	Angul	1	2	0	1	0	1		1		3	2	1	40,882	24,048	0.41	0.24	
2	Angul	Talcher	5	2	0	1	0	1		1		7	2	1	69,739	24,048	0.70	0.24	
3	Balasore	Balasore	5	2	0	2	0	2		3		7	4	3	88,978	72,144	0.89	0.72	
4	Balasore	Soro	5	2	0	1	0	1		1		7	2	1	69,739	24,048	0.70	0.24	
5	Bargarh	Bargarh	2	3	0	1	0	2		2		5	3	2	64,930	48,096	0.65	0.48	
6	Bhadrak	Bhadrak	3	3	0	2	0	1		3		6	3	3	72,144	72,144	0.72	0.72	
7	Bolangir	Bolangir	0	4	0	2	0	2		2		4	4	2	67,334	48,096	0.67	0.48	
8	Boudh	Boudh	3	0	0	0	0	0				3	0	0	21,643	-	0.22	-	
9	Cuttack	Choudwar	0	2	0	1	0	1		1		2	2	1	33,667	24,048	0.34	0.24	
10	Cuttack	Cuttack	0	11	20	5	5	6	2	15	1	31	18	16	3,96,792	3,84,768	3.97	3.85	
11	Deogarh	Deogarh	3	0	0	0	0	0				3	0	0	21,643	-	0.22	-	
12	Dhenkanal	Dhenkanal	1	0	0	1	0	0		1		1	1	1	16,834	24,048	0.17	0.24	
13	Gajapati	Paralakhemundi	0	1	0	1	0	0		1		1	1	1	16,834	24,048	0.17	0.24	
14	Ganjam	Berhampur	5	14	0	6	0	6		8	1	19	12	9	2,52,504	2,16,432	2.53	2.16	
15	Ganjam	Chhatrapur	3	0	0	0	0	0		0		3	0	0	21,643	-	0.22	-	
16	Jagatsinghpur	Jagatsinghpur	2	2	0	1	0	1		1		4	2	1	48,096	24,048	0.48	0.24	
17	Jagatsinghpur	Paradip	2	2	0	1	0	1		1		4	2	1	48,096	24,048	0.48	0.24	
18	Jajpur	Byasanagar	1	2	0	1	0	1		1		3	2	1	40,882	24,048	0.41	0.24	
19	Jajpur	Jajpur	1	2	0	1	0	1		1		3	2	1	40,882	24,048	0.41	0.24	
20	Jharsuguda	Belpahara	2	2	0	1	0	0		1		4	1	1	38,477	24,048	0.38	0.24	
21	Jharsuguda	Brajarajnagar	0	2	0	1	0	1		1		2	2	1	33,667	24,048	0.34	0.24	
22	Jharsuguda	Jharsuguda	2	2	0	2	0	2		2		4	4	2	67,334	48,096	0.67	0.48	
23	Kalahandi	Bhawanipatna	0	2	0	1	0	1		1		2	2	1	33,667	24,048	0.34	0.24	
24	Kandhamal	Phulabani	0	2	0	1	0	1		1		2	2	1	33,667	24,048	0.34	0.24	
25	Kendrapara	Kendrapara	3	2	0	1	0	1		1		5	2	1	55,310	24,048	0.55	0.24	
26	Kendrapara	Pattamundai	4	2	0	1	0	1		1		6	2	1	62,525	24,048	0.63	0.24	
27	Keonjhar	Anandapur	0	1	0	1	0	1		1		1	2	1	26,453	24,048	0.26	0.24	
28	Keonjhar	Barbil	2	2	0	1	0	1		1		4	2	1	48,096	24,048	0.48	0.24	
29	Keonjhar	Joda	5	2	0	1	0	1		1		7	2	1	69,739	24,048	0.70	0.24	
30	Keonjhar	Keonjhar	1	0	0	1	0	0		1		1	1	1	16,834	24,048	0.17	0.24	
31	Khordha	Bhubaneswar	21	11	47	11	11	9		26	1	79	31	27	8,68,133	6,49,296	8.68	6.49	
32	Khordha	Jatani	1	2	0	1	0	1		1		3	2	1	40,882	24,048	0.41	0.24	
33	Khordha	Khordha	0	0	0	0	0	0		1		0	0	1	-	24,048	0.00	0.24	
34	Koraput	Jeypore	2	4	0	2	0	2		2		6	4	2	81,763	48,096	0.82	0.48	
35	Koraput	Koraput	0	2	0	1	0	1		1		2	2	1	33,667	24,048	0.34	0.24	
36	Koraput	Sunabeda	0	2	0	1	0	1		1		2	2	1	33,667	24,048	0.34	0.24	
37	Malkangiri	Malkangiri	0	2	0	1	0	1		1		2	2	1	33,667	24,048	0.34	0.24	
38	Mayurbhanj	Baripada	3	6	0	3	0	3		3		9	6	3	1,22,645	72,144	1.23	0.72	
39	Mayurbhanj	Rairangpur	3	2	0	1	0	1		1		5	2	1	55,310	24,048	0.55	0.24	
40	Nawarangpur	Nawarangpur	1	2	0	1	0	1		1		3	2	1	40,882	24,048	0.41	0.24	
41	Nayagarh	Nayagarh	3	0	0	0	0	0		0		3	0	0	21,643	-	0.22	-	
42	Puri	Puri	4	7	0	5	0	2		5		11	7	5	1,46,693	1,20,240	1.47	1.20	
43	Rayagada	Gunupur	3	2	0	1	0	1		1		5	2	1	55,310	24,048	0.55	0.24	
44	Rayagada	Rayagada	2	3	0	2	0	1		2		5	3	2	64,930	48,096	0.65	0.48	
45	Sambalpur	Sambalpur	7	10	0	4	0	1		8	1	17	5	9	1,70,741	2,16,432	1.71	2.16	
46	Sonepur	Sonepur	3	0	0	0	0	0		0		3	0	0	21,643	-	0.22	-	
47	Sundargarh	Biramitrapur	4	2	0	1	0	1		1		6	2	1	62,525	24,048	0.63	0.24	
48	Sundargarh	Rajgangpur	2	2	0	1	0	1		1		4	2	1	48,096	24,048	0.48	0.24	
49	Sundargarh	Rourkela	13	19	8	10	3	8		11	1	40	21	12	4,90,579	2,88,576	4.91	2.89	
50	Sundargarh	Sundargarh	1	2	0	1	0	1		1		3	2	1	40,882	24,048	0.41	0.24	
51	Cuttack	Cuttack-dist	0	0	0	0	0	0				0	0	0	-	-	0.00	-	
52	Ganjam	Ganjam	0	0	0	0	0	0				0	0	0	-	-	0.00	-	
53	Nuapara	Nuapara	0	0	0	0	0	0				0	0	0	-	-	0.00	-	
54	Sambalpur	Sambalpur-dist	0	0	0	0	0	0				0	0	0	-	-	0.00	-	
55	SPMU	SPMU	305	79	24	29	4	3				408	36	0	32,89,766	-	32.90	-	
Sub-Total			Total	439	232	99	116	23	76	2	123	5	770	217	128	76,42,454	30,78,144	76.42	30.78

D. B. / 15/12/2024

Spillover /Ongoing Works approved under NUHM 2024-25

Sl. No.	District	Name of the City	Type of the Facility (UPHC/ UPHC/ Others)	Name of the Facility	Type of Work	Proposed as per Gol norms (in Rs. Lakhs)	Approved in 2023-24 (40%)	Approved during 2024-25 (60%)
1	Anugul	Talcher	UPHC	Talcher	New Construction	110.00	44.00	66.00
2	Cuttack	Cuttack	UPHC	Nayabazar	New Construction	110.00	44.00	66.00
3	Cuttack	Cuttack	UPHC	Cuttack	New Construction	110.00	44.00	66.00
4	Jagatsinghpur	Jagatsingpur	UPHC	Jagatsinghpur	New Construction	110.00	44.00	66.00
5	Jajpur	Bysanagar	UPHC	Bysanagar	New Construction	110.00	44.00	66.00
6	Jharsuguda	Jharsuguda	UPHC	Jharsuguda	New Construction	110.00	44.00	66.00
7	Kendrapara	Pattamundai	UPHC	Pattamundai	New Construction	110.00	44.00	66.00
8	Keonjhar	Anandarpur	UPHC	Anandpur	New Construction	110.00	44.00	66.00
9	Khordha	Bhubaneswar	UPHC	Satyanagar	New Construction	110.00	44.00	66.00
10	Khordha	Bhubaneswar	UPHC	Saheed Nagar	New Construction	110.00	44.00	66.00
11	Puri	Puri	UPHC	KDMM	New Construction	110.00	44.00	66.00
		Total						726.00

D. B. G.
15/3/2024

Detail Renovation proposal of Civil work for PIP 2024-26 (UPHC)					
Sl. No	District Name	City Name	UPHC Name	Particulars of Work	Approved Budget in FY 2024-25
1	Balasore	Balasore	Sahadevkhunta	Construction of Store Room	10.00
2	Balasore	Balasore	Sovarampur	Construction of Store Room	10.00
3	Bhadrak	Bhadrak	UPHC Bagurai	Extension of UPHC Bagurai (1st floor)	55.00
4	Jharsuguda	Jharsuguda	Panchapada	Addl. room at 1st floor for Meeting hall & ANM workstation.	30.00
5	Khordha	Bhubaneswar	Chandrasekharapur	Construction of Stair Case	4.50
6	Khordha	Bhubaneswar	Chandrasekharapur	Store room	6.60
7	Khordha	Bhubaneswar	Jharpada	Stair Case	4.50
8	Khordha	Bhubaneswar	Jharpada	Addl. room at 1st floor for ANM workstation.	6.60
9	Khordha	Bhubaneswar	Jharpada	Store room	6.60
10	Khordha	Bhubaneswar	Niladri Vihar	Construction of Stair Case	4.50
11	Khordha	Bhubaneswar	Niladri Vihar	Addl. room at 1st floor for ANM workstation.	6.60
12	Khordha	Bhubaneswar	Niladri Vihar	Construction of Store room	6.60
13	Khordha	Bhubaneswar	Pahala	Stair Case	4.50
14	Khordha	Bhubaneswar	Pahala	Store room	6.60
15	Khordha	Bhubaneswar	Pokhariput	Stair Case	4.50
16	Khordha	Bhubaneswar	Pokhariput	Addl. room at 1st floor for ANM workstation.	6.60
17	Khordha	Bhubaneswar	Pokhariput	Store room	6.60
18	Khordha	Bhubaneswar	Samanatpuri	Stair Case	4.50
19	Khordha	Bhubaneswar	Samanatpuri	Addl. room at 1st floor for ANM workstation.	6.60
20	Khordha	Bhubaneswar	Samanatpuri	Store room	6.60
21	Khordha	Bhubaneswar	Sikharchandi	Stair Case	4.50
22	Khordha	Bhubaneswar	Sikharchandi	Addl. room at 1st floor for ANM workstation.	6.60
23	Khordha	Bhubaneswar	Sikharchandi	Store room	6.60
24	Khordha	Khordha	Mukundaprasad	Training hall	15.00
25	Koraput	Koraput	Gandhinagar	ILR Point	3.52
26	Koraput	Koraput	Gandhinagar	General store	2.50
27	Koraput	Koraput	Gandhinagar	New construction(First floor)	40.0
28	Koraput	Jeypore	Jeypore LR	General store	2.50
29	Koraput	Jeypore	Jeypore LR	New construction (First floor)	40.0
30	Sambalpur	Sambalpur	Dhankauda	Stair Case	15.00
31	Sambalpur	Sambalpur	Dhankauda	Store Room	5.00
32	Sambalpur	Sambalpur	UFWC	Store Room	5.00
33	Sundargarh	Rourkela	DAVMAC	Stair Case	5.40
34	Sundargarh	Rourkela	Koel nagar	Stair Case	8.00
35	Sundargarh	Rourkela	Mahatabroad	Meeting hall at 1st Floor	18.00
36	Sundargarh	Rourkela	Tilkanagar	Stair Case	8.00
37	Sundargarh	Rourkela	Tilkanagar	Meeting hall at 1st Floor	18.00
TOTAL					401.62

D. B. G.
15/3/2024

31 ULB FOR VHND PLAN 2024-25 & 2025-26						
Sl.No.	District	Name of MC/ Municipality/ NAC	No.of ANM in positioned	Monthly VHND Target @ 8 Session per ANM Per month	Annual target	Total Budget @100/- Per Session (Budgeted 90%)
1	Angul	Athamallik(N)	2	16	192	19200
2	Balangir	Kantabanjhi(N)	3	24	288	28800
3	Balangir	Patnagarh(N)	3	24	288	28800
4	Balangir	Titilagarh(N)	3	24	288	28800
5	Balasore	Jaleswar(N)	1	8	96	9600
6	Balasore	Nilagiri(N)	1	8	96	9600
7	Baragarh	Attabira(N)	3	24	288	28800
8	Baragarh	Barpalli(N)	3	24	288	28800
9	Baragarh	Bijepur(N)	2	16	192	19200
10	Baragarh	Padampur(N)	2	16	192	19200
11	Cuttack	Athagarh(N)	2	16	192	19200
12	Cuttack	Banki(N)	2	16	192	19200
13	Dhenkanal	Bhuban(N)	1	8	96	9600
14	Dhenkanal	Hindol(N)	1	8	96	9600
15	Dhenkanal	Kamakhyanagar(N)	1	8	96	9600
16	Ganjam	Aska(N)	1	8	96	9600
17	Ganjam	Bhanjanagar(N)	4	32	384	38400
18	Ganjam	Gopalpur(N)	1	8	96	9600
19	Ganjam	Hinjilicut(M)	3	24	288	28800
20	Kalahandi	Dharamgarh(N)	2	16	192	19200
21	Kalahandi	Junagarh(N)	3	24	288	28800
22	Kandhamal	Balliguda(N)	2	16	192	19200
23	Keonjhar	Champua (N)	3	24	288	28800
24	Mayurbhanj	Karanjia(N)	3	24	288	28800
25	Mayurbhanj	Udala(N)	6	48	576	57600
26	Nabarangpur	Umerkote(N)	4	32	384	38400
27	Nuapara	Khariar Road(N)	3	24	288	28800
28	Nuapara	Khariar(N)	2	16	192	19200
29	Nuapara	Nuapara(N)	3	24	288	28800
30	Sambalpur	Kuchinda(N)	2	16	192	19200
31	Sambalpur	Redhakhol(N)	2	16	192	19200
Total			74	592	7104	710400

D. B. G.
15/8/2024



NHM PIP

2024-26

Programme Implementation Plan

HSS-1
CPHC

HSS-1_CPHC_Odisha

S.No.	Scheme/ Activity	Approval 2024-26							State's Remarks
		Unit of Measure	Unit Cost (Rs)	Unit Cost (Rs. Lakhs)	F.Y. 2024-25		F.Y. 2025-26		
					Quantity/ Target	Budget (Rs. Lakhs)	Quantity/ Target	Budget (Rs. Lakhs)	
	Total CPHC					15,060.19		15,217.63	
150	Development & Operation Health & Wellness Centers - Rural					8,119.27		7,326.45	Target 2024-25 - 7316 (1296 PHC, 6020 SHC) Target 2025-26 - 7984 (1296 PHC, 6688 SHC)
150.1	ICT for HWC- Internet connection			-		-		-	Funds proposed under old FMR head 17.2.1
150.2	Filling up of CBAC form and mobilizing for NCD screening			-		-		-	Proposed under NCD Component
150.3	Follow up of NCD patients for treatment initiation and compliance			-		-		-	Proposed under NCD Component
150.4	ASHA incentives for Ayushman Bharat Health & Wellness Centers (H&WC)	Per ASHA p.m	1000	0.01	599880	4,199.16	599880	4,199.16	Ongoing Activity Team Based Incentives to ASHAs Background: ASHAs are the backbone of the Primary Health Care Team - they are responsible for mobilising patients/clients to the HWCs. Based on the programmatic needs and GoI mandate - the ASHAs are incentivised under Team based incentives - (25 indicators). This activity was initiated from FY 2022-24. Approval: Rs.1000/per month will be paid to the ASHAs based on the HWC SHC team performance Justification: Incentives is being paid to ASHAs of rural areas for ensuring delivery of expanded range of services at SHC-HWC level on fulfilling set of deliverables mentioned under Team based incentives (based on modified state guidelines placed in the writeup folder). Budgeted for 70% of total estimated cost. If required budget will be asked in supplementary stage.
150.5	Equipment for Rollout of B.Sc. (Community Health)			0.00		0.00		-	Not Proposed this year
150.6	IT equipment for HWCs (PHC and SHCS)					618.20		666.40	
150.6.1	Recurring Cost for PHC HWCs	Per facility	5000	0.05	1296	64.80	1296	64.80	Ongoing Activity Background: For the FY 2024-26 - the target PHC HWCs is 1296 and HWC SHC is 6688; approval for IT equipments already given for 1288 PHCs and 5400 SHCs through last PIPs Detail Approval: For PHC HWCs: FY 24-25: Target 1296 (Current Sanctioned 1288) I. Non Recurring: Procurement of IT equipments proposed for 8 PHC HWCs = 8x0.55=4.4 Lakhs II. Recurring cost @Rs 5000/ per annum for 1296 SHC-HWCs= 1296x 5000 = Rs. Rs.64.80 lakhs FY 25-26: Target 1296 (Expected to be fully operational by 24-25) I. Non Recurring: Not Applicable as 100% target achievement is expected by 24-25 II. Recurring cost @Rs 5000/ per annum for 1296 PHC-HWCs= 1296x 5000 = Rs. Rs.64.80 lakhs
150.6.2	Non Recurring: Procurement Desktop; software for PHC level H&WC (Rural)	Per facility	55000	0.55	8	4.40		-	

D. B. Singh
15/3/2024

S.No.	Scheme/ Activity	Unit of Measure	Unit Cost (Rs)	Unit Cost (Rs. Lakhs)	F.Y. 2024-25		F.Y. 2025-26		State's Remarks
					Quantity/ Target	Budget (Rs. Lakhs)	Quantity/ Target	Budget (Rs. Lakhs)	
150.6.3	Recurring Cost for SC HWCs	Per facility	5000	0.05	6020	301.00	6688	334.40	For SHC HWCs: FY 24-25: Target 6020 (Current Sanctioned 5400) I. Non Recurring: Procurement of IT equipments proposed for 620 SHC HWCs = $620 \times 0.40 = 248$ Lakhs II. Recurring cost @Rs 5000/ per annum for 6020 SHC-HWCs= $6020 \times 5000 = \text{Rs.}301\text{L}$. For 25-26: Target 6688 (Expected to be operational by 24-25: 6020) I. Non Recurring: Procurement of IT equipments proposed for 668 SHC HWCs = $668 \times 0.40 = 267.2$ Lakhs II. Recurring cost @Rs 5000/ per annum for 6688 SHC-HWCs= $6688 \times 5000 = \text{Rs.}334.4\text{L}$.
150.6.4	Non Recurring: Procurement of Tablets; software for SC Level H&WC (Rural)	Per facility	40000	0.40	620	248.00	668	267.20	
150.7	Tablets; software for implementation of ANMOL			0.00		0.00			Tablet for Anmol device not proposed in current year. Only Device Allowance proposed at HSS-13
150.8	Drugs & Supplies for Health & Wellness Centers (H&WC)					8.00		0.00	Ongoing Activity Target till 2024-25: 7316 (1296 PHC, 6020 SHC) Target till FY 2024-25: 7984 (1296 PHC, 6688 SHC) Background: Non recurring cost under Lab strengthening of newly proposed SHC and PHC HWCs shall be met out of State budget & recurring cost for all SHC and PHC HWCs including newly proposed will be met out of XV FC Budget
150.8.1	Lab strengthening for SHC - HWC					0.00			Detail Proposal for SHC HWCs: FY 24-25: Target 6020 (Current Sanctioned 5400) I. Non Recurring: lab strengthening for 620 SHC HWCs = $620 \times 0.50 = 310$ Lakhs For 25-26: Target 6688 (Expected to be operational by 24-25: 6020) I. Non Recurring: lab strengthening for 668 SHC HWCs = $668 \times 0.50 = 334$ Lakhs To be met out of State Budget
150.8.1.1	Non Recurring Cost for SC HWCs	Per HWC	50000	0.50		0.00			
150.8.1.2	Recurring cost for SC HWCs	Per HWC	10000	0.10		0.00			
150.8.2	Lab strengthening for PHC - HWC					8.00			Detail Proposal for PHC HWCs: FY 24-25: Target 1296 (Current Sanctioned 1288) I. Non Recurring: lab strengthening proposed for 8 new PHC HWCs = $8 \times 1.0 = 8$ Lakhs FY 25-26: Target 1296 (Expected to be fully operational by 2024-25) I. Non Recurring: Not Applicable as 100% target achievement is expected by 2024-25
150.8.2.1	Non Recurring Cost for PHC HWCs	Per HWC	100000	1.00	8	8.00			
150.8.2.2	Recurring cost for PHC HWCs	Per HWC	30000	0.30		0.00			
150.9	Trainings for Ayushman Bharat Health & Wellness Centre (AB-H&WC)					1226.43		296.85	

D. B. G.
15/3/2024

S.No.	Scheme/ Activity	Unit of Measure	Unit Cost (Rs)	Unit Cost (Rs. Lakhs)	F.Y. 2024-25		F.Y. 2025-26		State's Remarks
					Quantity/ Target	Budget (Rs. Lakhs)	Quantity/ Target	Budget (Rs. Lakhs)	
150.9.1	Training on CPCH for CHOs	Per student	80500	0.81	180	144.90	-	-	CPCH Course: Background: Out of 5400 sanctioned, 4810 CHOs are trained in CPCH and are in position. The remaining 590 (from already sanctioned) + 1288 (new target for FY 24-26) CHOs are expected to be recruited from the integrated nursing course. (Pass outs from 2019-20 academic session – BSc (N) & PBBSc (N)); how ever, as contingency plan arising out of non availability of integrated course pass out candidates – 180 (about 10%) is proposed for the CPCH course Target: FY 2024-26 for 180 candidates. No new proposal proposed in 2025-26.
150.9.2	Multiskilling of MPW and ASHAs at HWCs (SHC and PHC)	Per inst.	14000	0.14	6688	749.06	-	-	1. Multi skilling training for MPWs on newer programmatic needs as per the 12 package of services Background: MPWs from 6688 HWCs are trained on expanded package of services through a 10 days module through last PIPs. FY 2024-25 Approval: 4 days Refresher training for MPWs (M&F) on newer programmatic needs as per the 12 package of services will be given once in two years Budget: @ 8000(Rs.1000 per person/day×2 MPWs×4 Days) per HWCs for 6688 SHC HWCs: $6688 \times 8000 = 535.04L$ 2. Multi skilling trainings for ASHAs on newer programmatic needs as per the 12 package of services Background: ASHAs from 6688 HWCs are trained on expanded package of services through a 14 days module through last PIPs. FY 2024-25 Approval: 3 days Refresher training (non residential) for ASHAs on newer programmatic needs as per the 12 package of services will be given once in two years Budget: @ 6000(Rs.400 per person/day×5ASHAs×3 Days) per HWCs for 6688 SHC HWCs: $6688 \times 6000 = 401.28L$ Total Budget: $535.04+401.28 = 936.32L$ (Budgeted 80% i.e. Rs.749.06 Lakhs as HR positions may not be 100% at all HWCs) NB: even though the budget is approved FY 2024-25, the activity will be spread over 2025-26 as well.

D. B. G.
15/8/2024

S.No.	Scheme/ Activity	Unit of Measure	Unit Cost (Rs)	Unit Cost (Rs. Lakhs)	F.Y. 2024-25		F.Y. 2025-26		State's Remarks
					Quantity/ Target	Budget (Rs. Lakhs)	Quantity/ Target	Budget (Rs. Lakhs)	
150.9.3	Additional Training of CHOs - CHO Induction for newly inducted CHOs	Per Batch	262140	2.62	21	55.05	22	57.67	CHO Induction Training Background: as per GoI mandate, the CHO once inducted should go through a 15 days induction program; the state has customized the induction to 6 days induction and orientation to IT applications and portal and other 6 days as Basic Package of Services Approval (30 in a batch at state level) FY 2024-25: Target 6020 (Current Sanctioned 5400, as of now 4810 have been trained, Rest from the sanctioned will be trained by March 2024) CHO Induction for newly inducted CHOs - 620 SHC HWCs = 262140×21=55.05L For 2025-26: Target 6688 (Expected to be operational by 24-25: 6020) CHO Induction for newly inducted CHOs - 668 SHC HWCs = 262140×22=57.67L Allocation of the district for training: Districts with more number of CHOs will have the training within the district itself i.e. Cuttack, Balasore, Ganjam, Keonjhar, Puri, Mayurbhanj, Bhadrak & Jajpur. Districts with less number of CHOs will come together for the respective training: A. Koraput will host CHOs from Koraput & Malkangiri B. Dhenkanal will host CHOs from Angul & Dhenkanal C. Bolangir will host CHOs from Bolangir & Boudh D. Sambalpur will host CHOs from Bargarh, Sambalpur, Jharsuguda, Nuapada & Subarnapur. E. Sundargarh will host CHOs from Deogarh & Sundargarh F. Rayagada will host CHOs from Gajapati & Rayagada G. Kendrapara will host CHOs from Jagatsinghpur & Kendrapara H. Kalahandi will host CHOs from Kalahandi, Kandhamal & Nabrangpur I. Khurda will host CHOs from Khurda & Nayagarh
150.9.4	Additional Training of CHOs - Training on Basic Package Services	Per Batch	165810	1.66	21	34.82	22	36.48	Training on Basic Package Services Background: New CHOs will be trained on 6 days Basic Package of services training which includes service from 1st - 7th package Approval (30 in a batch - residential @ dist level) FY 2024-25: Target 6020 (Current Sanctioned 5400, as of now 4810 have been trained, Rest from the sanctioned will be trained by March 2024) Basic Package of services for newly inducted CHOs - 620 SHC HWCs = 165810×21=34.82L For 2025-26: Target 6688 (Expected to be operational by 24-25: 6020) Basic Package of services for newly inducted CHOs - 668 SHC HWCs = 262140×22=36.48L

D. B. G.
15/3/2024

S.No.	Scheme/ Activity	Unit of Measure	Unit Cost (Rs)	Unit Cost (Rs. Lakhs)	F.Y. 2024-25		F.Y. 2025-26		State's Remarks
					Quantity/ Target	Budget (Rs. Lakhs)	Quantity/ Target	Budget (Rs. Lakhs)	
150.9.5	Additional Training of CHOs - Training on Expanded Package Services	Per Batch	165810	1.66	21	34.82	22	36.48	Training on Expanded Package of Service Background: as per Gol mandate the CHOs are to be trained in expanded range of services (8th - 12th package of services) Approval (30 in a batch - residential @ dist. level) FY 2024-25: Target 6020 (Current Sanctioned 5400, as of now 4810 have been trained, Rest from the sanctioned will be trained by March 2024) Expanded Package of Service for newly inducted CHOs - 620 SHC HWCs = 165810×21=24.37L For 2025-26: Target 6688 (Expected to be operational by 24-25: 6020) Expanded Package of Service for newly inducted CHOs - 668 SHC HWCs = 262140×22=25.53L Allocation of the district for training: Districts with more number of CHOs will have the training within the district itself i.e. Cuttack, Balasore, Ganjam, Keonjhar, Puri, Mayurbhanj, Bhadrak & Jajpur. Districts with less number of CHOs will come together for the respective training: A. Koraput will host CHOs from Koraput & Malkangiri B. Dhenkanal will host CHOs from Angul & Dhenkanal C. Bolangir will host CHOs from Bolangir & Boudh D. Sambalpur will host CHOs from Bargarh, Sambalpur, Jharsuguda, Nuapada & Subarnapur. E. Sundargarh will host CHOs from Deogarh & Sundargarh F. Rayagada will host CHOs from Gajapati & Rayagada G. Kendrapara will host CHOs from Jagatsinghpur & Kendrapara H. Kalahandi will host CHOs from Kalahandi, Kandhamal & Nabrangpur I. Khurda will host CHOs from Khurda & Nuapada
150.9.6	Any other (please specify)			0.00		207.78		166.23	
150.9.6.1	Multiskilling activities for HWC (ongoing)			0.00		207.78		166.23	
150.9.6.1.1	Multiskilling of Mos	Per HWC		0.00		0.00		-	Background: At present out of 1296 PHC HWCs, there are 696 Mos are in position which have already received training under CPHC. However they need refresher traing on recent updates and developments. In addition 600 MOs who are expected to join at PHC HWCs need to be trained on CPHC.
150.9.6.1.2	Refresher Training for Existing Mos	40/ Per batch	264660	2.65	18	47.64	18	47.64	Approved: 4 days of residential refresher training proposed for existing 696 MOs at State level All existing MOS will be trained at state level @4 days/round . Each batch will consist of 40 participants.
150.9.6.2	Multi Skilling of Newly recruited Mos							-	
150.9.6.2.1	Multiskilling of Mos on NCD & HWC	40 per Batch	214278	2.14	5	10.71		-	Approved: 3 days of NCD & HWC training for newly to be joined 600 MOs at State level @40 participants in a batch. As per the current training calendar 400 new Mos will be trained by end of FY 23-24. Hence 5 batch training is proposed for rest MOs.(200 MOs)



S.No.	Scheme/ Activity	Unit of Measure	Unit Cost (Rs)	Unit Cost (Rs. Lakhs)	F.Y. 2024-25		F.Y. 2025-26		State's Remarks
					Quantity/ Target	Budget (Rs. Lakhs)	Quantity/ Target	Budget (Rs. Lakhs)	
150.9.6.2.2	Multiskilling of Mos on EPS	40 per Batch	264660	2.65	8	21.17	7	18.53	Approved: 8 days of EPS training for newly joined 600 MOs at State level Of the 600 MOs - 300 will be trained in the year 2024-25 & 300 in year 2025-26. The MOS will be trained in 2 rounds @4 days/round . Each batch will consist of 40 participants.
150.9.6.3	Multiskilling of PHC SNs (Theory + Skill Based)							-	
150.9.6.3.1	Multiskilling of PHC SNs/ANMs(Thematic)	30 Per Batch	103470	1.03	23	23.80	20	20.69	Background: SNs/ANMs of 1296 PHCs have received CPHC training. However they need to be given refresher training on recent updates under CPHC. Approved: Refresher Multiskilling training of SNs/ANMs working at PHCs on recent updates in various programs as per GoI and state govt. and as per different programmatic needs is proposed. Hence, 4 days of refresher training will be carried at district level for SNs/ANMs (43 batches @30 participants in a batch)23 batches in 2024-25 & 20 batches in 2025-26.
150.9.6.3.2	Skill based training for PHC SNs/ANMs on Cancer screening	10 Per Batch	85230	0.85	26	22.16	26	22.16	Background: As per GoI mandate the the HWC PHC should conduct Cancer screening at the facility level - for this initiative the HWC PHCs are provided with an additional manpower of one SN at each of the HWC PHCs Current Status: The Cancer Screening training for SNs from HWC PHCs is completed for 778 HWC PHCs Approved: 518 SNs to be trained in Skill Based Training - the SNs will be trained in screening of patients for VIA, OVE & CBE (6 Days residential), total participant 518/10 per batch = 52 batches at DHH (26 batches in each year)
150.9.6.4	Multiskilling of CHOs (Thematic areas)	30 Per Batch	25867	0.26	160	41.39	63	16.30	Background: HWCs are envisaged to deliver expanded range services that of beyond maternal and child health care services to include care for NCDs, Palliative and Rehabilitative care, Oral, Eye and ENT care, Mental health and first level care of emergencies and trauma, including free essential drugs and diagnostics services. At present 4810 CHOs are trained on EPS. These 4810 CHOs will be provided refresher training in the FY 24-25 and the rest 1878 (Remaining from 6688) will be trained in FY 25-26. Approved: Refresher Multiskilling training of CHOs on different thematic areas as per the new programs introduced by the GoI and State govt. based on programmatic needs. It is approved that the thematic training will be carried out in two FYs at district level. 4810 will be trained in year 2024-25 i.e. 160 batches and other 1878 CHOs in 2025-26 i.e. 63 batches @ 30 in a batch
150.9.6.5	Skill based/ Refresher training for CHOs								Revised as per NPCC Recommendation

D. B. G.
15/3/2024

S.No.	Scheme/ Activity	Unit of Measure	Unit Cost (Rs)	Unit Cost (Rs. Lakhs)	F.Y. 2024-25		F.Y. 2025-26		State's Remarks
					Quantity/ Target	Budget (Rs. Lakhs)	Quantity/ Target	Budget (Rs. Lakhs)	
150.9.6.5.1	Skill based training on Cancer screening	Per Batch	85230	0.85	48	40.91	48	40.91	<p>Approval: Skill based training on Cancer screening</p> <p>Background: As per Gol and state mandate - the Cancer screening is a mandate at the HWCs (VIA, CBE & OVE) and it is included in the diagnostic list of HWC SHCs. The Gol training for Ca. screening is for 12 days which the Govt of odisha is doing in two phases (6+ 6 days). The target for the State for NQAS certification of SC HWC is 963 by Fy 2024-26. Amongst them, 215 nos of CHOs have already completed their first phase of Training (6days).</p> <p>Current status: Currently 215 CHOs are already completed 6 days of training.</p> <p>Approval: The State proposes to complete the phase-2 training (6 days) of 215 nos of CHOs and train the rest of the 748 CHOs from NQAS targeted facilities (963-215) on the Skill based cancer screening training.</p> <p>Phase -2 training of 215 nos of CHOs and Phase-1 training of 748 nos of CHOs, Total Target= 963 (96 Batches in 30 districts)</p> <p>Budget: @Rs.85230/- per batch X 48 batches = Rs.40.91 lakhs in each year.</p>
150.9.6.5.2	Skill based training on Computer literacy	Per CHO	500	0.01		0.00		0.00	<p>Not Approved: Skill based training on Computer literacy</p> <p>This initiative proposes that all the CHOs will be trained for basic computer skills. Along with the basic computer skills, they will also be trained in the existing portals- CPHC-NCD, RCH, Nikshay, IHIP, FPLMIS, UWIN and others</p> <p>This training to be merged with refresher training of CHOs. Content on IT platforms & computer literacy to be included in training module.</p> <p>Budgeted in 2024-25: @Rs.500/- per CHO X 3040 CHOs = Rs.15.20 lakhs</p> <p>Budgeted in 2025-26: @Rs.500/- per CHO X 334 CHOs = Rs.1.67 lakhs</p> <p>Budget shifted from Sub Line Item No. 150.29</p>
150.9.6.6	One and half day training on Eat Right India Movement for the HWCs	Per Batch		0.00		0.00		0.00	Trainings completed for all primary health care staff in FY 2023-24. So not proposed this year.
150.9.6.7	Establishment of study center for certificate course in community health	Per Unit		0.00		0.00		0.00	28 PSCs established across the state; no new proposal for FY 2024-25
150.10	Printing activities for Ayushman Bharat H&WC			-		26.98		-	Printing of modules on all 12 services for the newly inducted Medical officers and CHOs ; this also includes the operational guidelines for reference
150.10.1	HWC SHC	Per module	38.16	0.00	43424	16.57		-	<p>For CHOs:</p> <p>printing of induction modules and modules for the 12 services (Induction - 1, EPS-7, BPS - 8, OG - 7 = 23 modules)</p> <p>Approval: 600+1288 = 1888 units x 23 modules = 43424 modules @ avg. unit cost Rs. 38.16 as per the previous tender placed</p>

D. B. S.
15/3/2024

S.No.	Scheme/ Activity	Unit of Measure	Unit Cost (Rs)	Unit Cost (Rs. Lakhs)	F.Y. 2024-25		F.Y. 2025-26		State's Remarks
					Quantity/ Target	Budget (Rs. Lakhs)	Quantity/ Target	Budget (Rs. Lakhs)	
150.10.2	HWC PHC	Per HWC	216.85	0.00	4800	10.41		-	For Medical Officers (EPS - 7 modules and NCD module -1) Approval: Printing of modules for MOs -600 MOs × 8 modules = 4800 modules @ avg. unit printing cost Rs.216.85 as per the previous tender placed
150.11	Printing of eat right tool kit & handbook								
150.11.1	Printing of Eat right tool kit	Per tool kit	990	0.01		-		-	Budget Sanctioned for all HWCs in previous PIPs. Printing in process.
150.11.2	Printing Handbook for ASHA	Per Copy	150	0.00		-		-	Budget Sanctioned for all HWCs in previous PIPs. Printing in process.
150.12	Strengthening of diagnostic services of Ayushman Bharat H&WC through PPP			-		-		-	Not proposed as it is being funded through XVFC.
150.13	Independent Monitoring Cost for performance assessment of Health & Wellness Centre (H&WC)			-		9.60		39.60	Ongoing activity
150.13.1	Concurrent monitoring of HWC	Lumpsum	3000000	30.00		0.00	1	30.00	Not Proposed in 2024-25. Approved in 2025-26: Concurrent monitoring of HWC activities is being done by various govt. agencies like NHSRC/NITI Ayog. In addition various development partners and academic institutions are also conducting independent studies in collaboration with State. Hence no separate budget is proposed.
150.13.2	Involving MCHs for mentoring	Per HWC/ Per Month	10000	0.10	8	9.60	8	9.60	Involving MCHs for mentoring of 10 selected functional HWCs of nearby districts Target: Seven MCHs of the State & AIIMS, Bhubaneswar will provide mentorship guidance to 10 HWCs each in the respective districts @10000/- per month TA/ DA & honorarium cost for field visits X 12 month x 8 = Rs.9.60 lakhs
150.14	Outsourcing of the services (Out Reach Activities) of selected Sub Center HWCs where the ANM position is vacant since long	Per SC	586000	5.86	38	222.68	97	568.42	Ongoing Activity, Approved only for existing 38 operational SCs covered under this initiatives. Detail modalities at Annexure B
150.15	House Rent for SC HWCs where Govt. building isn't available	Per SHC HWC p.m.	2500	0.03	1661	498.30	332	99.60	Ongoing Activity Approval for 2024-25: Proposal 1: As per Portal 693 SHC HWC are operating in rented Buildings Proposal 2: Out of the proposed 1210 new SHC HWCs 968 are not having govt. buildings (Building Sanctioned construction going on) Total 1661(693+968) SHC HWC proposed for house rent @Rs.2500/- p,m, (including electricity) Approval for 2025-26: Out of 1661 SHC HWC,80% SCs shall have its own building and thus proposed house rent for 332 SC HWCs @Rs.2500/- p,m, (including electricity)

D. B. S.
15/3/2024

S.No.	Scheme/ Activity	Unit of Measure	Unit Cost (Rs)	Unit Cost (Rs. Lakhs)	F.Y. 2024-25		F.Y. 2025-26		State's Remarks
					Quantity/ Target	Budget (Rs. Lakhs)	Quantity/ Target	Budget (Rs. Lakhs)	
150.16	e-Decision Support System for Community Health Officers(DSS) at Sub Center Health and Wellness Centers- CHO Sathi App	Per CHO	500	0.01	620	3.10	7356	36.78	Budget for FY 2024-25: Training of Newly recruited CHOs on e-DSS: Rs 500/-x 620=3.10 Lakhs Budget for FY 2025-26: Training of Newly recruited CHOs on e-DSS: Rs 500/-x668=3.34 Lakhs Refresher training for all CHOs: Rs 500/-x6688= 33.44 Lakhs Details at CPHC Write-up Justification at Annexure-C
150.17	Award to best performing HWC at the state level	Lumpsum	250000	2.5	1	2.50	1	2.50	State Level Award Ceremony for Best Performing SC-HWC on the UHC day. Detail modalities at CPHC Write-up Justification Annexure-D
150.18	Award to best performing HWC at the district level	annually	30000	0.3	30	9.00	30	9.00	District Level Award Ceremony for Best Performing SC-HWC on the UHC day
150.19	District bi-annual Convergence Meeting with NHM & NAM	Bi annual	10000	0.1		0.00	60	6.00	District level bi annual convergence meeting =10000×30×2=6L
150.20	Quarterly Convergence Meeting at the Block level with NHM & NAM	quarterly	5000	0.05		0.00	1256	62.80	Quarterly Convergence Meeting at the Block level (the state has 314 block) =5000×314×4= 62.8L
150.21	Implementation of AB-HWC Mobile App in 100% Health and Wellness Centers	Per participant	500	0.01	2464	12.32	668	3.34	On going Activity: Approval for 2023-24- 4896 (3634 nos of CHOs from SC-HWC, 1228 nos of ANM from PHC-HWC, 106 nos of Staff Nurse from UPHC-HWC) . Approval: FY 24-25: 2464 (CHO-2386, ANM - 68, UPHC SN- 10) FY 25-26: 668 CHO Detail modalities at Annexure-E
150.22	Equipping the Sub-Centre/ PHCs -Health and Wellness Centers with essential equipment, Instruments and furniture (EIF) for the delivery of Comprehensive Primary Health Care Services. (Without Civil Cost)	Lumpsum		0.00		1240.00		1336.00	To be taken after due facility assessment.
150.23	Incentives under CPHC					0.00		0.00	
150.23.1	Performance incentive for Mid-level service providers							0.00	The CHOs' performance is tracked through 28 state customised indicators out of the 6020 SHCs - 4810 CHOs are already in position so they will be eligible to get their incentives for 12 months and the rest 1210 CHOs who are expected to join in FY 24-25 will be eligible for getting 8 months incentive
150.23.2	for Old CHOs	Per month	15000	0.15		0.00		0.00	As it is a performance linked incentive, budget has been proposed 70% of the total entitlement (i.e. 4810×15000×12=865.8L) Budgeted under HSS-9_HRH, Sl.No.188
150.23.3	for New CHOs	Per month	15000	0.15		-		0.00	As it is a performance linked incentive, budget has been proposed 70% of the total entitlement (i.e. 1210×15000×8=145.2L) Budgeted under HSS-9_HRH, Sl.No.188

D. B. G.
15/3/2024

S.No.	Scheme/ Activity	Unit of Measure	Unit Cost (Rs)	Unit Cost (Rs. Lakhs)	F.Y. 2024-25		F.Y. 2025-26		State's Remarks
					Quantity/ Target	Budget (Rs. Lakhs)	Quantity/ Target	Budget (Rs. Lakhs)	
150.23.4	Team based incentives for Health & Wellness Centers (H&WC - Sub Centre)	Per HWC	36000	0.36		-		0.00	Proposal 2024-25: Team based incentive proposed for 6020 for ANM & MPW(M) under SC HWCs which is tracked through state customized 27 indicators Amount of Incentive @ 3,000/- per month per SC as team based incentives to ANM/MPW(M)= $6020 \times 12 \times 0.03 = \text{Rs. } 2407.68\text{L}$ Budgeted: As it is a performance linked incentive, budget has been proposed 70% of the total entitlement - Rs.1517.04 lakhs Budgeted under HSS-9_HRH, SI.No.188
150.23.5	Team based incentives for Health & Wellness Centers (PHC-H&WCs)	Per Inst. Per annum	96000	0.96		-		0.00	Proposal: Team based incentive proposed for 1296 PHC HWCs Proposed incentive: i. MBBS MO @ Rs. 3000/- Per Month x 12 months = Rs. 36000 ii. AYUSH MO @ Rs. 2000/- Per Month x 12 months = Rs. 24000 iii. Paramedics @Rs. 3000/- Per month x 12 months = Rs. 36000 = 36000 + 24000 + 36000 = Rs. 96000 = 96000 x 1296 = Rs. 1244.16 Lakhs Budgeted: As it is a performance linked incentive, budget has been proposed 70% of the total entitlement - Rs. 870.91 Lakhs Budgeted under HSS-9_HRH, SI.No.188
150.24	Strengthening primary EMO Eye Care by engagement of EMOs	Lumpsum	9618000	96.18		0.00		0.00	Dropped as per NPCC Recommendation Eye Mitra Optician (EMO) are rural entrepreneur, who are trained by OSELFunder Odisha Skill Development Scheme, on identification and correction of Refractive Errors. The proposal envisages strengthening primary eye care services involving EMOs at PHC/UPHC HWCs in 14 selected districts of Odisha. Details Proposal & budget is at CPHC Write-up Justification Annexure H
150.25	Fixed Day Case Confirmatory cum Referral Camp at SHC HWC	Per HWC	1500	0.02		0.00		0.00	New Activity: Not Approved It is proposed to organize a 'fixed day' at SHC HWCs where fixed day camps (Mental, Dental & Eye Care) can be organized for confirmation of cases, providing basic primary care and referral to higher facilities (if required). Details proposal & budget budget is at CPHC Write-up Justification Annexure I
150.26	Popularizing CPHC Services through mass media campaign	Lumpsum	4300000	43.00	1	43.00		0.00	New Activity Recommended for One year only as per NPCC Recommendation Its proposed to have an aggressive Mass media campaign to wide spread the awareness about services provided at HWCs and thereby improving its utilization. Details proposal & budget budget is at CPHC Write-up Justification Annexure J

D. B. G.
15/3/2024

S.No.	Scheme/ Activity	Unit of Measure	Unit Cost (Rs)	Unit Cost (Rs. Lakhs)	F.Y. 2024-25		F.Y. 2025-26		State's Remarks
					Quantity/ Target	Budget (Rs. Lakhs)	Quantity/ Target	Budget (Rs. Lakhs)	
150.27	Strengthening supply chain management at SHC HWC	Lumpsum	3001000	30.01		0.00		0.00	Shifted to HSS-12_Sl.No.-196 as per NPCC Recommendation New Activity Its proposed to strengthen supply chain management at SHC HWC across state by creating login credentials of SHC HWCs in DVDMS, training CHOs on forecasting & indenting through e-Niramaya & supporting in transportation of drugs & logistics. The transportation cost to the CHOs under this initiative is proposed under HSS-7 (SI-180: free drug initiatives). Only training cost is proposed under CPHC. Details proposal & budget budget is at CPHC Write-up Justification Annexure K
150.28	Jan-Sambad at SC HWCs	Per HWC	2000	0.02		0.00		0.00	New Activity: Not Approved Under this initiative, it is envisaged that the SC HWC along with JAS will conduct one public meeting involving with wider participation from the community under "Jan-Sambad".
150.29	Computer literacy training of the CHOs	Per CHO	500	0.01		0.00		0.00	Budget Shifted to Sub Line item No. 150.9.6.5 as per NPCC Recommendation This initiative proposes that all the CHOs will be trained for basic computer skills. Along with the basic computer skills, they will also be trained in the existing portals- CPHC-NCD, RCH, Nikshay, IHIP, FPLMIS, UWIN and others This Training to be merged with refresher training of CHOs. Content on IT platforms & computer literacy to be included in training module. Details proposal & budget budget is at CPHC Write-up Justification Annexure M
151	Wellness Activities at HWCs-Rural					4379.80		4747.20	
151.1	Incentive/honorarium for Yoga instructor	Per HWC	60000	0.60		0.00		0.00	Budgeted under HSS-9_HRH, Sl.No.188
151.2	IEC activities for Ayushman Bharat Health & Wellness centre (H&WC)			0.00		2185.00		2352.00	Ongoing Activity
151.2.1	IEC Recurring Cost			0.00		2153.00		2320.00	IEC Recurring Cost : For FY :2024-25 1296 PHC HWC @ Rs 50,000/- for organising minimum 24 events in a year 6020 SHC HWC @Rs. 25,000 for organising minimum 24 events in a year For FY :2025-26 1296 PHC HWC @ Rs 50,000/- for organising minimum 24 events in a year 6688 SHC HWC @Rs. 25,000 for organising minimum 24 events in a year
151.2.1.1	IEC Recurring Cost PHC HWCs	Per HWC	50000	0.50	1296	648.00	1296	648.00	Observance of days and wellness activities at HWC - PHC - 1296 × 50000 = Rs.648 Lakhs
151.2.1.2	IEC Recurring Cost SC HWCs	Per HWC	25000	0.25	6020	1505.00	6688	1672.00	Observance of days and wellness activities at HWC - SHC - 6020 × 25000 = Rs.1505 Lakhs

D. B. G.
15/3/2024

S.No.	Scheme/ Activity	Unit of Measure	Unit Cost (Rs)	Unit Cost (Rs. Lakhs)	F.Y. 2024-25		F.Y. 2025-26		State's Remarks
					Quantity/ Target	Budget (Rs. Lakhs)	Quantity/ Target	Budget (Rs. Lakhs)	
151.2.2	Day celebration	Lumpsum	3200000	32.00	1	32.00	1	32.00	Proposal - Day celebration State Level - @Rs.2.00 lakhs for State level Observation 1. HWC day - Rs. 1.00 lakhs 2. UHC day - Rs. 1.00 lakhs District Level - 1. HWC day - Rs. 50000/dist. × 30 dist. = Rs.15.00 Lakhs 2. UHC day - Rs. 50000/dist × 30 dist. = Rs.15.00 Lakhs Total= Rs. 30.00 lakhs + Rs.2.00 Lakhs =Rs. 32.00 Lakhs
151.2.3	Incentive/honorarium for Yoga instructor	Per HWC	60000	0.60	7316	2194.80	7984	2395.20	Budget Shifted from HSS-9_HRH, Sl.No.188 Background: This is an ongoing activity as per CPHC mandate. Budget is proposed based on increase in number of operational HWCs. Unit cost remains same. Considering the constraints of availability of trained Yoga teacher 50% of the total budget is proposed. As per GoI conditionality framework upto 10 Yoga sessions in a month will be conducted by a trained Yoga Teacher. Incentive/honorarium for Yoga instructor: @Rs.600 per yoga session For FY 2024-25 Total HWCs - 6020 SHC HWCs +1296 PHC HWCs = 7316 HWCs Budget FY 2024-25: 500 x 10 x 7316x 12 months = Rs.4389.6 lakhs Budget Proposed-50% of total cost- Rs.2194.80 lakhs For FY 2025-26 Total HWCs - 6688 SHC HWCs +1296 PHC HWCs = 7984 HWCs Budget FY 2025-26: 500 x 10 x 7984x 12 months = Rs.4790.4 lakhs Budget Proposed-50% of total cost- Rs.2395.20 lakhs NB:As per the state govt. Notification Yoga instructors are paid Rs.500 for facilitating one yoga session including travel cost, against the GoI norm of Rs. 250; this incentive includes travel expenses borne by the instructor as one instructor has to travel on an avg. 30 KMs to reach the facility. in addition getting yoga teachers in interior rural belts with low incentive is a real challenge.
152	Tele-consultation facilities at HWC-Rural					2316.07		2753.04	



S.No.	Scheme/ Activity	Unit of Measure	Unit Cost (Rs)	Unit Cost (Rs. Lakhs)	F.Y. 2024-25		F.Y. 2025-26		State's Remarks
					Quantity/ Target	Budget (Rs. Lakhs)	Quantity/ Target	Budget (Rs. Lakhs)	
152.1	Telemedicine/ teleconsultation facility under Ayushman Bharat H&WC			0.00		2,316.07		2,753.04	<p>Current status Background/Current Status:At present under e-sanjeevani eco system, state has 12 active Hubs,32 DHH Sub Hubs,19 SDH Sub Hubs,366 CHC Sub Hubs and 5742 spokes. These facilities are providing tele consultation services to the beneficiaries across state. Approval: New HUBs/Sub Hubs/Spokes are proposed in the following manner: FY 2024-25: A. Hubs:5 New (All New operational MCHs) I. Sri Jagannath Medical College and Hospital, Puri II. Fakir mohan MCH , Baleshwar III. Bhima Bhoi, Government Medical College & Hospital, Bolangir IV. Dharani Dhara Government Medical College, Keonjhar V. Government Medical College, Sundargarh B. Sub Hubs: 29 New (100 % saturation of SDH (32)& CHCs (382)) C. Spokes: 2242 New (All targeted PHC (1296)& SHC HWC (6020)) FY 2025-26: A. Hub: 3 (Saturation of all MCH expected to be operational) I. Govt MCH Kalahandi II. Govt. MCH Talcher,Anugul III. Govt. MCH Jajpur B. Sub Hubs: 0 C. Spokes: 668 (All targeted SHC HWC 6688)</p>
152.1.1	HUBs at Medical Colleges & Sub-hubs at DHHs					1,950.27		2,353.84	
152.1.1.1	Non Recurring Cost					80.50		12.60	
152.1.1.1.1	Telemedicine diagnostic kit:								State has planned to take-up this activity by providing Digital diagnostics devices at Spokes level, through the funding from XVFC. Hence no budget proposed
152.1.1.1.2	IT Equipment								

D. B. / 15/8/2024

S.No.	Scheme/ Activity	Unit of Measure	Unit Cost (Rs)	Unit Cost (Rs. Lakhs)	F.Y. 2024-25		F.Y. 2025-26		State's Remarks
					Quantity/ Target	Budget (Rs. Lakhs)	Quantity/ Target	Budget (Rs. Lakhs)	
152.1.1.1.3	Computer & other accessories including printer	Per MCH	70000	0.70	115	80.50	18	12.60	<p>IT Equipment: Supply of IT Equipment (Computer, Web Camera, Microphone) is proposed for Existing Hubs, New Hubs & new Sub Hubs. The State has planned to have 6 IT sets at Hubs (Existing 4 sets provided) , 2 IT sets at DHH Sub-Hubs (Existing 1 set provided), one IT set at the other Sub-Hubs (at SDH/CHC level)and spokes. Additional IT set are proposed at Hubs and DHH Sub-Hubs to reduce the waiting time and call drop.</p> <p>Budget: To match the state norm IT equipments are proposed in the following manner: FY 2024-25: For Existing Hubs: 24 @Additional 2 per Hub for 12 Hubs For Existing DHH Sub Hubs: 32 @Additional 1 per DHH Sub Hubs for 32 DHH Sub Hubs For Newly Approved Hubs: 30 @ 6 per new Hub for 5 Hubs Newly Approved Sub Hubs (SDHs/CHCs): 29 @1 per new Sub Hub for 29 Sub Hubs Total Requirement for FY 2024-25: 115 Total Budget for FY 2024-25: Rs 70000x 115=80.50Lakhs FY 2025-26: For Newly Approved Hubs: 18 @ 6 per new Hub for 3 Hubs Total Requirement for FY 2025-26:18 Total Budget for FY 2025-26: Rs 70000x 18=12.60 Lakhs NB: The proposal for requirement of IT equipment for new spokes is proposed under ICT head of the PIP.</p>
152.1.1.2	Recurring Cost					1,869.77		2,341.24	
152.1.1.2.1	Human Resource								To be mobilised from system & to be hired from market on session basis
152.1.1.2.2	Super Specialist session at Hub (Part Time) @ Rs 3,000 per session of 120 minutes	Per session	2500	0.03	5304	132.60	6240	156.00	6 sessions (duration - 120minutes per session) per week x 52 weeks p.a. x 17 Hubs = 5304 sessions
152.1.1.2.3	Specialist sessions at Hub & sub-hubs (Part Time) @ Rs 3,000 per session of 120 minutes	Per session	2500	0.03	25480	637.00	27039	675.98	<p>A.Hub 10 sessions (duration - 120minutes per session) per week x 52 weeks p.a. x 17 hubs = 8840 sessions B.Sub-Hub (All 32 DHHs are considered as sub-hubs) 10 sessions (duration - 120minutes per session) per week x 52 weeks p.a. x 32 hubs = 16640 sessions Type of Specialist consultation - O&G, Peadriatic, Ophthalmology, SNCU follow up consultations, etc. Total consultations = 8840+16640=25480 Budget Approved for 2024-25: @Rs.2500/- X 25480 = Rs.637.00 lakhs Budget Approved for 2024-25: @Rs.2500/- X 27039 = Rs.675.98 lakhs</p>
152.1.1.2.4	General consultation Sessions at Sub hub @Rs.1000 per session of 120 minutes	Per session	1000	0.01	129168	904.18	129168	904.18	6 sessions (duration - 120 minutes per session) per week x 52 weeks p.a. x 414 sub hubs = 129168 sessions Budgeted-70% of total cost- Rs.904.18

D. B. J.
15/3/2024

S.No.	Scheme/ Activity	Unit of Measure	Unit Cost (Rs)	Unit Cost (Rs. Lakhs)	F.Y. 2024-25		F.Y. 2025-26		State's Remarks
					Quantity/ Target	Budget (Rs. Lakhs)	Quantity/ Target	Budget (Rs. Lakhs)	
152.1.1.2.5	Tele-consultation Coordinator	Per person p.m.	19700	0.20	49	115.84	52	122.93	Engaged through outsource agency (Skilled labour rate @Rs.480/- per day for 26 days in a month = Rs.12480/- + ESI & EPF = Rs.19700/-)
152.1.1.2.6	Internet Charges	Per Month	2000	0.02	49	11.76	52	12.48	HUB(MCH) & SUB HUB (DHH) - Rs. 2000 / month = Rs. 11.76 L
152.1.1.2.7		Per Month	1000	0.01	414	49.68	414	49.68	SUB HUB(SDH & CHC) - Rs. 1000/month = Rs.49.68 L
152.1.1.2.8		Per Month	500	0.01		-	6688	401.28	For Spokes Proposed in Recurring expenses
152.1.1.2.9	Miscellaneous Charges	Per Month	3000	0.03	52	18.72	52	18.72	Cost for printing of prescription, register etc
152.1.2	Spokes for Model PHC HWCs			0.00		365.80		399.20	
152.1.2.1	Non Recurring Cost			0.00		-			
152.1.2.1.1	Telemedicine diagnostic kit:			0.00					- Not proposed
152.1.2.1.2	IT Equipment			0.00					- Requirement saturated in previous years except printer
152.1.2.1.3	Printer	Per HWC		0.00		-			- Already Proposed in 2022-23
152.1.2.2	Recurring Cost			0.00		365.80		399.20	Recurring cost for 5400 SHCs from all 30 districts.
152.1.2.2.1	Miscellaneous cost	Per HWC p.a.	5000	0.05	7316	365.80	7984	399.20	Total HWCs - 1296 +6020 = 7316 • PHC HWCs - 1296 • SHC HWC - 6020 Total - 7316 × 0.05 = Rs.365.8 Lakhs
152.1.2.2.2	Internet connectivity charges	Per Month	500	0.01		-			Dropped as per NPCC Recommendation Total HWCs - 1296 +6020 = 7316 • PHC HWCs - 1296 • SHC HWC - 6020 Total - 7316×0.01 = Rs.438.96 Lakhs
152.2	Other IT Initiatives (please specify)					-		-	
153	CHO Mentoring					245.05		390.94	
153.1	State Mentorship for the CHOs	Per CHO p.m.	5400	0.054	35	22.68	65	42.12	Gol's mentorship initiative is initiated through CMC Vellore. At present state has 10 trained mentors. The state is expected to have 35 State mentors by end of FY 24-25. Each mentor will be tagged 36 CHOs each.
153.2	Review cum Sensitization Meeting for HWC SHC team at the district level	quarterly	1200	0.012	6020	72.24	6688	80.26	Quarterly District Level Review meeting Approved budget is Rs.300/CHO (Rs.200 for reimbursement of travel using public conveyance and Rs. 100/- for refreshment
153.3	Review cum Sensitization Meeting for HWC SHC team at the block level	8 times in a year	2400	0.024	6020	144.48	6688	160.51	Block Level Review meeting (eight times in a year) Approved badget is Rs.300/HWC team (Rs.300 will be utilised towards refreshment cost for the team
153.4	Tickler Bag in SC-HWC for Effective Tracking and Follow up for NCD Patients	Lumpsum				-		-	Not proposed. All aspirational districts saturated through last year PIPs.

D. B. G.
15/3/2024

S.No.	Scheme/ Activity	Unit of Measure	Unit Cost (Rs)	Unit Cost (Rs. Lakhs)	F.Y. 2024-25		F.Y. 2025-26		State's Remarks
					Quantity/ Target	Budget (Rs. Lakhs)	Quantity/ Target	Budget (Rs. Lakhs)	
153.5	CHO Leadership Certification Program	Per CHO p.m.	150	0.00	314	5.65	314	5.65	Ongoing activity: With the support from JHPIEGO, by end of FY 2023-24, 1 CHO in each block to be certified as CHO peer leader/CHO buddy. They are expected to play the role of a peer mentor for the remaining CHOs of their block to accomplish assigned task under CPHC. The detail write-up is attached at annexure G
153.6	Nurse Mentor for SC HWC	Lumpsum	10240000	102.40		-	1	102.40	New Activity: Budget Shifted to HSS-6_Sl.No. 175 in 2024-25 Under this initiative, for the Aspirational Districts & Blocks covered under aspirational block programme of Odisha, for every 20 SC HWC, one Nurse mentor will be empanelled and will be reimbursed based on their performance. There are 1667 nos of SC HWCs in the 10 Aspirational districts of Odisha and for them, 83 nos of Nurse Mentors will be engaged. These Nurse mentors will be basically GNM/BSc nurse who are available for freelance mentoring. These mentors once empanelled, will provide NQAS field mentoring to the CPHC team members on one to one basis. Budgeted: 50% as empanelment of nurse mentors may take time to rollout the programme. The detail write-up is attached at annexure N

D. B. G.
15/8/2024

HSS-1_CPHC_2024-26

Sl. No.	Name of the District	Budget Approved		Total
		2024-25	2025-26	
1	Angul	369.26	383.91	753.17
2	Balasore	596.28	608.76	1205.04
3	Baragarh	452.94	449.42	902.35
4	Bhadrak	439.08	470.90	909.98
5	Bolangir	530.23	531.54	1061.77
6	Boudh	167.41	163.66	331.07
7	Cuttack	688.04	710.99	1399.03
8	Deogarh	112.18	110.43	222.61
9	Dhenkanal	366.69	360.21	726.90
10	Gajapati	309.41	303.48	612.89
11	Ganjam	936.19	939.44	1875.63
12	Jagatsinghpur	384.37	415.81	800.18
13	Jajpur	618.67	638.08	1256.75
14	Jharsuguda	171.12	175.54	346.66
15	Kalahandi	517.04	519.06	1036.10
16	Kandhamal	403.33	409.17	812.50
17	Kendrapara	452.32	478.01	930.33
18	Keonjhar	662.00	663.35	1325.35
19	Khurda	460.48	486.74	947.22
20	Koraput	658.96	634.07	1293.03
21	Malkanagiri	306.90	311.48	618.38
22	Mayurbhanj	1091.09	1122.76	2213.85
23	Nawarangpur	527.12	528.66	1055.79
24	Nayagarh	338.17	340.54	678.71
25	Nuapada	240.15	241.04	481.19
26	Puri	517.29	534.61	1051.90
27	Rayagada	474.12	472.38	946.49
28	Sambalpur	353.15	364.02	717.17
29	Subarnapur	196.34	198.38	394.72
30	Sundargarh	803.73	818.94	1622.66
31	Capital Hospital, BBSR	15.96	15.96	31.93
32	RGH, Rourkella	15.96	15.96	31.93
33	SCB MCH, Cuttack	24.96	24.96	49.93
34	MKCG, MCH Berhampur	24.96	24.96	49.93
35	VIMSAR, MCH Burla	24.96	24.96	49.93
36	SVPPGIP, Cuttack	23.76	23.76	47.53
37	FM MCH, Balasore	24.96	24.96	49.93
38	BB MCH, Bolangir	24.96	24.96	49.93
39	SLN MCH, Koraput	24.96	24.96	49.93
40	PRM MCH, Mayurbhanj	24.96	24.96	49.93
41	SJ MCH, Puri	23.76	23.76	47.53
42	AHRCC, Cuttack	23.76	23.76	47.53
43	MHI, Cuttack	23.76	23.76	47.53
44	DD, MCH, Keonjhar	23.76	23.76	47.53
45	GMCH, Sundargarh	23.76	23.76	47.53
46	SCB Dental, Cuttack	23.76	23.76	47.53
47	MCH Kalahandi	0.36	23.76	24.12
48	MCH Talcher, Angul	0.36	23.76	24.12
49	MCH Jajpur	0.36	23.76	24.12
50	MCH Kandhamal	23.76	23.76	47.53
51	PGIMER, Capital Hospital, Bhubaneswar	23.76	23.76	47.53
52	AIIMS, Bhubaneswar	23.76	23.76	47.53
53	State	470.73	316.66	787.39
Total		15060.19	15217.63	30277.82



NHM PIP

2024-26

Programme Implementation Plan

HSS-2

Blood Services & Disorders

HSS-2_Blood Services_Odisha

S.No.	Scheme/ Activity	Approval 2024-26							State's Remarks
		Unit of Measure	Unit Cost (Rs)	Unit Cost (Rs. Lakhs)	F.Y. 2024-25		F.Y. 2025-26		
					Quantity/ Target	Budget (Rs. Lakhs)	Quantity/ Target	Budget (Rs. Lakhs)	
	Total Blood Services & Disorders					5,131.31		6,062.26	
154	Screening for Blood Disorders					2,657.34		2,684.16	Target beneficiary for universal screening of Sickle Cell in 20 vulnerable Districts (13 Tribal Districts and 12 western Sickle Cell prone Districts) For FY 2024-25: 23,57,360 Nos. For FY 2025-26: 23, 60,830 Nos.
154.1	Universal Screening of Sickle Cell at Field and Facility Level					2,165.51		2,141.46	
154.1.1	Universal Screening	Per POCT	100	0.001	2263737	2165.51	2238594	2141.46	Target & Unit Cost Revised as per NPCC Recommendation Background: Kit Cost (Recurring Cost) Screening Cost: Rs.150/- per screening (cost may vary depending on tender) Target Beneficiary for the FY 2024-25: 2263737 (20 targeted Districts) Target Beneficiary for the FY 2025-26: 2238594 (20 Targeted districts) This fund shall be utilised for procurement of POCTs and reagent/ consumables used for screening through HPLC/ Capillary Electrophoresis etc.. List of district wise targeted beneficiaries at Blood Services write-up justification Annexure A. Budget Approved 95%
154.2	Training, Capacity Building					58.72		0.00	
154.2.1	Training of Service Providers for Universal Screening	Lumpsum				58.72		0.00	Detailed proposal at Blood Services write-up Justification Annexure-B
154.2.1.1	District ToT (1 day training)	Per Batch	94000	0.94	3	2.82		0.00	MOs of Larger Districts (No. of Blocks≥10): 6 Nos., MOs of Smaller Districts (No. of Blocks<10): 4 Nos. Batch Size: 40 Total batch: 3
154.2.1.2	Field level Training of Mos	Per Person	961	0.01	416	4.00		0.00	Training of MOs at MHT : 1 No. of MO per MHT, Total No. of MHT-416 nos Per Person: Rs.961/-
154.2.1.3	Field Level Training of CHOs	Per Batch	40000	0.40	87	34.80		0.00	Training of CHOs of SC HWCs: Total Nos of CHOs in SC HWC-3497 Batch Size: 40 Total batch: 87
154.2.1.4	Field Level Training of SNs	Per Person	1028	0.01	700	7.20		0.00	Training of SNs of 416 Nos. of MHT and facilities (240 CHC, 23 SDH and 21 DHH) in 20 targeted Districts: Total Nos of SN-700 Nos. Per Person: Rs.1028/- per person
154.2.1.5	Field Level Training of ANMs	Per Batch		0.00		0.00		0.00	This training will be provided to the ANMs in the Sector / Monthly Meeting. So no separate budget is proposed. Total ANM: 4266 Nos.

D. B. G.
15/3/2024

S.No.	Scheme/ Activity	Approval 2024-26							State's Remarks
		Unit of Measure	Unit Cost (Rs)	Unit Cost (Rs. Lakhs)	F.Y. 2024-25		F.Y. 2025-26		
					Quantity/ Target	Budget (Rs. Lakhs)	Quantity/ Target	Budget (Rs. Lakhs)	
154.2.1.6	Field level training of ASHAs	Per Batch		0.00		0.00		0.00	This training will be provided to the ASHAs in the Sector / Monthly Meeting. So no separate budget is proposed. Total ASHA: 32230 Nos.
154.2.1.7	Printing of Training modules for District ToT and Field	Per Piece	200	0.00	4955	9.91		0.00	CHOs-3497 Nos, SN-700, MO-518, ASHA/MPW-240 Nos
154.2.2	Training for roll out of counseling and awareness module	Lumpsum		0.00		0.00		0.00	Proposed as recommended by MoTA Detailed proposal at Blood Services write-up Justification Annexure-C Proposal submitted to MoTA
154.3	IEC/BCC	Lump sum						0.00	Detailed proposal at Blood Services write-up Justification Annexure D Proposal submitted to MoTA
154.4	Provisioning of Sickle Cell Status Cards	Per card	20	0.0002	2263737	433.10	2238594	428.29	Target Revised as per NPCC Recommendation Target Beneficiary for the FY 2024-25: 2263737 Target Beneficiary for the FY 2025-26: 2238594 Budget for FY 2024-25: Rs.20/- X 2263737=Rs. 452.75 Lakhs (Approx.) Budget for FY 2025-26: Rs.20/- X 2238594= Rs. 447.72 Lakhs. (Approx.) The actual amount to be paid as per the competitive bidding. District wise target beneficiary is at Budget Annexure. This fund is proposed in NHM PIP FY 2024-26. Detailed proposal at Blood Services write-up Justification Annexure E Budget Approved 95%
154.5	Sickle Cell Database Entry (Portal/Mobile app)	Per case	5	0.0001		-			Dropped as per NPCC Recommendation - The sickle cell database entry shall be done at the source those who will screen the case in the field (MHT/ANM/CHO/LT etc)
154.6	Screening / Management of Positive Sickle Cell Cases					0.00		114.41	New Activity Detailed proposal is at Blood Services write-up Justification Annexure-F. Proposed in 2025-26 Budget Approved 50%
154.6.1	Recurring cost of CVS per case	Per case	2000	0.020		0.00	5555	55.99	
154.6.2	Maintenance cost for CVS Centre	Per Center	60000	0.600		0.00	8	2.42	
154.6.3	Incentive to ASHA for motivation of ANC PW for screening	Per ASHA	20	0.000		0.00	555530	56.00	
155	Support for Blood Transfusion					2,265.96		3,170.08	
155.1	Free user charges for blood transfusion of all cases treated at Public Health Facilities	Per Unit	400	0.00	460000	1,840.00	460000	1,840.00	Free Blood Issued in 2022: 4.56 lakhs Budget Approved for 2024-25: 4,60,000 units Budget Approved for 2025-26: 4,60,000 units
155.2	Establishment of New Blood Component Separation Units	Per unit	8548000	85.48		-	6	512.88	Detailed proposal at Blood Services write-up Justification Annexure-G Proposed in 2025-26

D. B. G.
15/3/2024

S.No.	Scheme/ Activity	Approval 2024-26							State's Remarks
		Unit of Measure	Unit Cost (Rs)	Unit Cost (Rs. Lakhs)	F.Y. 2024-25		F.Y. 2025-26		
					Quantity/ Target	Budget (Rs. Lakhs)	Quantity/ Target	Budget (Rs. Lakhs)	
155.3	Lab Automation of Blood Grouping and Cross Matching Services	Per unit	175	0.00	604234	422.96	664657	814.20	Detailed proposal at Blood Services write-up Justification Annexure-G Estimated Budget: Rs.1057.45 lakhs, budgeted 40% as rollout of activities may take time
155.4	Lab Automation of Antibody Screening			-		-		-	Detailed proposal at Blood Services write-up Justification Annexure-G To be taken up out of State budget fund
155.5	Other recurring cost for 3 Day Care Centers	Per Unit	100000	1.00	3	3.00	3	3.00	Ongoing Activity For DHH Balasore, DHH Kandhmal & RGH Rourkela. Head of expenses - 1.1.HR proposed in Human Resource SD A. Staff Nurse:6nos B. Lab Tech: 3 nos C. Medical officer: 3 nos D. Counselor: Existing counselor are multitasked and engaged for the purpose. E. Attendant: Under State Budget Scheme 1.2.Other recurring cost @Rs.1.00 lakhs per unit x 3 unit = Rs.3.00 lakhs (Proposed as per last year approval)
156	Blood Bank/BCSU/BSU/Thalassemia Day Care Centre					184.01		184.01	
156.1	Equipment for Blood Banks/BSU/BCSU	Lumpsum		0.00		0.00		0.00	To be met out of State Budget
156.2	Equipment for Day Care Centre			0.00		0.00		0.00	No new Day Care Center proposed in this Year
156.3	Recurring Cost of BSUs	Per BSU	24000	0.24	42	10.08	42	10.08	Recurring expenses for Blood storage unit (BSU) :- Total FRU in the State - 94; Blood Bank functional in : 51 FRUs; BSU functional in 42 FRUs. Recurring funds approved 42 BSUs @24000/- per BSU per Annum x 42 BSUs =Rs.10.08 lakhs (On going activity)



S.No.	Scheme/ Activity	Approval 2024-26							State's Remarks
		Unit of Measure	Unit Cost (Rs)	Unit Cost (Rs. Lakhs)	F.Y. 2024-25		F.Y. 2025-26		
					Quantity/ Target	Budget (Rs. Lakhs)	Quantity/ Target	Budget (Rs. Lakhs)	
156.4	E-rakt kosh	Lumpsum/ per annum	17035000	170.35	1	170.35	1	170.35	170.35 Lakhs (Including the Cost of Code Upgradation/Maintenance/Audit) Current Status: e-blood bank is operational at 72 Blood Bank (Govt. Blood Bank- 55, 16 Private Blood Banks & 1 Red cross Blood Bank). 65 Manpower Support has been provided to the Govt. and Red Cross Blood Centers (56 Blood Centers) @Rs20024 per person (Including 18% GST) Justification: NHM has supported for positioning of Technical Resources at all Govt. and Red Cross Blood Banks to operationalise e-Blood Bank since 2015-16. The application has already integrated with e-Rakt Kosh of GOI. Proposal for 2024-25 and 2025-26: Budget proposed with resource cost at par with the Techno-Managerial Skilled Labor Cost prescribed by H & FW Department, Govt. of Odisha adhering to the Minimum Wages Act. Budget also included the Application Maintenance, Change Request, Code Upgradation and Cyber Security Audit Cost of the Application.(Apprx @1 Lakh+GST per Month)
156.5	Blood Bank/Blood Storage Unit (BSU) Training	20/batch	179000	1.79	2	3.58	2	3.58	Ongoing Activity Proposed as per last year approval Justification: Total FRU 94, out of 51 BB. BSU requirement 43. Training requirement 43 x 2 (MO 1 + LT 1) = 86. Total trained = 229, excess achievement due to transfer & retirement. In view of transfer & retirement every year. Status: Target for 2022-23: 1 batch (20/ batch) Ach till Mar'23: 1 batch - 15 Participants Target for 2023-24: 1 batch .(20/ batch) Projected achievement by Mar'24: 1 batch Approved for 2024-25: 2 batches (20/ batch) Approved for 2025-26: 2 batches (20/ batch) Budget: Rs. 161500 + Rs. 17,500 manual printing of 50 booklets= Rs. 1,79,000/ batch
157	Blood collection and Transport Vans					-		-	
157.1	Mobile blood collection Vans - Non recurring	Per MBCV	6000000	60.00		-		-	Approval Pended
157.2	Mobile blood collection Vans - Recurring	Per unit p.a.	308880	3.09		-		-	Activity Approved In-principle Ongoing activity : Proposed as approved last year. Operational cost for Mobile blood collection vans: 1. POL/DOL @Rs.25000/- p.m. per unit 2. Contingency @Rs.740/- p.m. per unit (towards minor emergency repairs, stationary items (paper, pencil and pen), consumables (cotton, syringe, sanitizer, surgical spirit and band-aid), refreshment for staff and IEC materials such as banners and leaflets.) HR proposed under HSS head

D. B. Singh
15/3/2024

S.No.	Scheme/ Activity	Approval 2024-26							State's Remarks
		Unit of Measure	Unit Cost (Rs)	Unit Cost (Rs. Lakhs)	F.Y. 2024-25		F.Y. 2025-26		
					Quantity/ Target	Budget (Rs. Lakhs)	Quantity/ Target	Budget (Rs. Lakhs)	
158	Other Blood Services & Disorders Components					24.00		24.00	
158.1	IEC/BCC activities under Blood Services								The proposed IEC/BCC activities will proposed to improve voluntary blood collection. Current status: 68% through voluntary blood donation.
158.1.1	Mass Media Interventions								-
158.1.1.1	Publicity through Print Media	Per day	100000	1.00	12	12.00	12	12.00	One time display for Color Quarter page advt. in 1 paper for 2 newspaper for 6 days per year
158.1.2	Mid Media Interventions								-
158.1.2.1	Day celebration :								Days planned to be observed: - 1. Blood Donor Day (14 Jun) 2. National Voluntary Blood Donation Day (1st October)
158.1.2.1.1	At State level	Per event	150000	1.50	2	3.00	2	3.00	Budget Breakup: 1. Launching Ceremony: Rs.30000/- 2. Mass Rally involving 600 participant (Pla Card, Banner, Snacks & launch) :Rs.90000/- 3. Prize to best performing blood banks & organisers of VBD camps : Rs. 30000/-
158.1.2.1.2	At Dist level	Per event per dist	15000	0.15	60	9.00	60	9.00	@Rs.15000/- per district per event X 2 event Unit cost proposed as approved in last year
158.2	Support to CoE, Sickle Cell, VIMSAR Burla			-		-		-	As per NPCC discussion, the proposal shall be proposed in Supplementary PIP, Once the guideline is developed by Gol. Detailed proposal at Blood Services write-up Justification Annexure-H & H.1
	Total Screening of Blood Disorders					5,131.31		6,062.26	

D. B. G.
15/8/2024

HSS-2_Blood Services 2024-26

Sl. No.	Name of the District	Budget Approved		Total
		2024-25	2025-26	
1	Angul	97.74	127.31	225.05
2	Balasore	155.58	211.67	367.25
3	Baragarh	87.82	119.55	207.37
4	Bhadrak	72.14	94.59	166.73
5	Bolangir	82.66	102.79	185.44
6	Boudh	13.27	14.64	27.91
7	Cuttack	102.86	102.86	205.73
8	Deogarh	8.54	9.21	17.75
9	Dhenkanal	29.16	29.16	58.33
10	Gajapati	13.99	14.90	28.88
11	Ganjam	16.69	16.69	33.38
12	Jagatsinghpur	13.14	13.14	26.27
13	Jajpur	40.49	40.49	80.98
14	Jharsuguda	20.42	22.13	42.54
15	Kalahandi	75.01	97.56	172.56
16	Kandhamal	27.91	29.16	57.06
17	Kendrapara	20.92	20.92	41.83
18	Keonjhar	60.96	65.62	126.58
19	Khurda	15.25	15.25	30.50
20	Koraput	21.66	24.61	46.27
21	Malkanagiri	16.93	18.40	35.33
22	Mayurbhanj	86.55	106.79	193.35
23	Nawarangpur	27.87	31.08	58.95
24	Nayagarh	20.95	20.95	41.90
25	Nuapada	22.65	24.36	47.01
26	Puri	26.29	26.29	52.58
27	Rayagada	21.10	23.14	44.24
28	Sambalpur	29.03	32.13	61.16
29	Subarnapur	21.58	22.80	44.39
30	Sundargarh	26.15	30.85	57.01
31	Capital Hospital, BBSR	102.11	131.02	233.13
32	RGH, Rourkella	79.18	109.60	188.78
33	SCB MCH, Cuttack	365.51	417.92	783.43
34	MKCG, MCH Berhampur	215.98	261.10	477.07
35	VIMSAR, MCH Burla	188.62	232.36	420.98
36	SVPPGIP, Cuttack	0.00	0.00	0.00
37	Bhubaneswar CHS	27.74	27.74	55.48
38	Cuttack CHS	0.00	0.00	0.00
39	Sambalpur CHS	0.00	0.00	0.00
40	Berhampur CHS	0.00	0.00	0.00
41	Rourkella CHS	0.00	0.00	0.00
42	FM MCH, Balasore	0.00	0.30	0.30
43	BB MCH, Bolangir	0.00	0.30	0.30
44	SLN MCH, Koraput	46.30	60.41	106.71
45	DD, MCH, Keonjhar	0.00	0.30	0.30
46	GMCH, Sundargarh	0.00	0.30	0.30
47	SCB Dental, Cuttack	0.00	0.00	0.00
48	MCH Kalahandi	0.00	0.30	0.30
49	State	2830.57	3311.56	6142.13
Total		5131.31	6062.26	11193.57



NHM PIP

2024-26

Programme Implementation Plan

HSS-3
Community
Engagement

HSS-3_Community Enga_Odisha

S.No.	Scheme/ Activity	Approval 2024-26							State's Remarks
		Unit of Measure	Unit Cost (Rs)	Unit Cost (Rs. Lakhs)	F.Y. 2024-25		F.Y. 2025-26		
					Quantity/ Target	Budget (Rs. Lakhs)	Quantity/ Target	Budget (Rs. Lakhs)	
	Total Community Engagement					21,586.35		21,351.92	
159	ASHA (Including ASHA certification and ASHA benefit package)					18896.08		19370.59	Total Target for 2024-26 : 49990 @ 49149 (existing as per PIP 2022-24) + 373 (ASHA SATHIs opted to continue as ASHA) + 468 new ASHAs to be selected in villages/urban slum areas having 2000 or more population.
159.1	ASHA Incentive for mobilising and attending VHSND	Per session	200	0.00		-		-	Ongoing activity Deliverable : 85% targeted beneficiaries (PW, PNC mother, Children 0-5 years) mobilised to attend VHSND. Total Sessions expected to be held : 574843 ASHA incentive approved for 85% sessions : 488617 Budgeted under RCH-1_Maternal Health
159.2	ASHA Incentive for convening & guiding VHSNC/ GKS meeting	Per ASHA p.m	150	0.002	599880	722.92	599880	730.89	Ongoing activity Budgeted 80% looking into vacancy, non-performance etc.
159.3	ASHA Incentive for attending monthly PHC Review Meeting	Per ASHA p.m	150	0.002	599880	719.86	599880	719.86	Ongoing activity Monthly meetings of ASHAs are conducted during last week of every month to review performance of each ASHA & handholding support for their capacity building, ensuring compilation of reports etc. by designated CP nodal persons. Approval is for all ASHAs in the State @Rs.150/- for attending monthly meeting in their respective PHCs. Deliverable - Attend monthly meeting at PHCs at designated day and place Budgeted 80% looking into vacancy, non-performance etc.
159.4	ASHA Incentive for Line listing of households done at beginning of the year and updated after six months	Per ASHA p.m	300	0.003	599880	1,439.71	599880	1,439.71	Ongoing activity Budgeted 80% looking into vacancy, non-performance etc.
159.5	ASHA Incentive for maintaing village health register & supporting universal registration of birth & death to be updated on a monthly basis	Per ASHA p.m	300	0.003	599880	1,439.71	599880	1,439.71	Ongoing activity Deliverable : For institutional delivery, follow up with public health facility for issuance of birth certificate. For home delivery ensure registration of new born & help ANM filling up registration form. For death at community level, inform to concern ANM. As it is a demand driven activity all expenditure incurred under this head has to be booked under the same head. Budgeted 80% looking into vacancy, non-performance etc.

D. B. /
15/3/2024

S.No.	Scheme/ Activity	Approval 2024-26							State's Remarks
		Unit of Measure	Unit Cost (Rs)	Unit Cost (Rs. Lakhs)	F.Y. 2024-25		F.Y. 2025-26		
					Quantity/ Target	Budget (Rs. Lakhs)	Quantity/ Target	Budget (Rs. Lakhs)	
159.6	ASHA Incentive for preparation of due list of children to be immunised & updated in monthly basis	Per ASHA p.m	300	0.00	599880	1,439.71	599880	1,439.71	Ongoing activity Proposed as per revised norm of Gol Budgeted 80% In order to get this incentive, ASHA prepares the due list of children to be immunized in her assigned area on a monthly basis, inform and mobilize the identified families to bring their children for immunization as per schedule. She maintains updated record in her diary. ASHA will share this information with ANM for uploading the data in Ue-VIN portal, this list is required for her to monitor the immunization of children as per schedule. Hence may be recommended.
159.7	Preparation of due list of ANC beneficiaries to be updated on monthly basis.	Per ASHA p.m	300	0.00		-		-	Ongoing activity Budgeted under RCH-1 Maternal Health
159.8	ASHA Incentive for Preparation of due list of Eligible Couples for updation of RCH register on monthly basis.	Per ASHA p.m	300	0.00	599880	1,439.71	599880	1,439.71	Ongoing activity In order to get this incentive, ASHA prepares the details of eligible couples in her assigned area and update the list on a monthly basis. The list is required for her to counsel the eligible couple for adopting family planning methods, distribute FP contraceptives and maintain stock of the use of FP contraceptives. Hence may be recommended. Budget proposed for 80%
159.9	ASHA Incentive for performing activities under NCD Programme	Per ASHA p.m	1000	0.010	599880	4,799.04	599880	4,799.04	Ongoing Activity Deliverables : Budget proposed as proposed in 2022-23 with revised ASHA nos.@ Rs. 1000/- per month per ASHA for 49149 ASHAs as clubbed incentive for providing services related to delivery of NCD & other services like geriatric care, eye care & Mental Health Care. Budgeted 80% looking into vacancy, non-performance etc.
159.10	ASHA Incentive for regular reporting of Diseases and outbreak situation in her village	Per ASHA p.m	75	0.001	599880	359.93	599880	359.93	Ongoing Activity Deliverables : Line listing of all disease & conditions & reporting to ANM. Plan: State has initiated mobile based reporting system by ASHA which is being piloted in two of the districts in State. Budgeted 80% looking into vacancy, non-performance etc.
159.11	ASHA Incentive for Focus Group Discussion (FGD) at village level targeting Adolescent girls & Eligible couples	Per ASHA p.m	100	0.001	599880	479.90	599880	479.90	Ongoing Activity Deliverables : Conduct at least one FGD with expectant/pregnant & lactating mothers on breast feeding & nutrition counseling, adolescent girls on ARSH. Budgeted 80% looking into vacancy, non-performance etc.

D. B. / 15/3/2024

S.No.	Scheme/ Activity	Approval 2024-26							State's Remarks
		Unit of Measure	Unit Cost (Rs)	Unit Cost (Rs. Lakhs)	F.Y. 2024-25		F.Y. 2025-26		
					Quantity/ Target	Budget (Rs. Lakhs)	Quantity/ Target	Budget (Rs. Lakhs)	
159.12	ASHA Incentive for Mobilization of children for Immunisation	Per session	150	0.00		-			Ongoing Activity Ongoing Activity- Part of Routine & Recurring Activities Total immunization sessions planned in 2024-26 p.a. : 360302 Budgeted 90% as NFHS shows 90% + FIC and the key deliverable is more than 90%, Hence proposed 90%) Budgeted under RCH-4 Immunisation
159.13	ASHA incentive for Supporting ANM in updating RCH register, maintaining due list for different beneficiary and EC Register	Per ASHA p.m		-		-		-	Activity dropped
159.14	ASHA Incentive for fever testing	Per Test	15	0.00015		0.00		0.00	Ongoing Activity ASHA Incentive for fever testing: Background: To Strengthen EDCT at village level, ASHAs are trained on EDCT & Functioning as FTD Current Status: 49990 ASHAs are targeted as FTD in all 30 Districts. Surveillance Contribution of ASHA is 70%. In 2022-23 total 8160202 no. of tests were done. Expected total test to be done in 2024-25: 89,76,222 (with expected 10% increase). Expected total test to be done by ASHA in 2024-25: 6283355. Expected total test to be done in 2025-26: 9873844 (with expected 10% increase). Expected total test to be done by ASHA in 2025-26: 6911691. Budget Provision: Rs. 15/- per test x 52,39,628 tests = Rs. 785.94 Lakhs Proposed under NDCP-2 NVBDCP Budget
159.15	ASHA Incentive for treatment	Per Case	200	0.002		0.00		0.00	Ongoing Activity ASHA Incentive for treatment: Background: Complete treatment of each positive case is required to prevent transmission. Current Status: State has recorded 23770 malaria positive cases in 2022. State is expected to record 30,000 cases in 2023-24 State is expected to record 27,000 cases in 2024-25 (with 10% reduction in cases) State is expected to record 24,300 cases in 2025-26 (with 10% reduction in cases) Budget Provision: Rs. 200/- per case Proposed under NDCP-2 NVBDCP Budget

D. B. G.
15/8/2024

S.No.	Scheme/ Activity	Approval 2024-26							State's Remarks
		Unit of Measure	Unit Cost (Rs)	Unit Cost (Rs. Lakhs)	F.Y. 2024-25		F.Y. 2025-26		
					Quantity/ Target	Budget (Rs. Lakhs)	Quantity/ Target	Budget (Rs. Lakhs)	
159.16	ASHA Incentive for Identification of Persons with Mental Illness (New Case)	Per ASHA/ Per Case	100	0.00	5000	5.00	5000	5.00	Ongoing Activity ASHA Incentive for Identification of Persons with Mental Illness (New Case) Deliverables: 1. Identification of suspected persons with mental illness. 2. Accompany/referral of persons with mental illness to DMHP unit for Diagnosis. 3. Ensure registration of diagnosed cases at DMHP. 4. Keeping record of line listing of persons with mental illness at her level. 5. Follow up will be a part of routine & recurring activities for NCD cases (New programme proposed separately). Incentive Proposed : Rs. 100/- per registered Patient with Mental Illness Total expected new cases: 5000
159.17	ASHA incentive for creation of ABHA ID	Per ABHA ID	10	0.00	1000000	100.00	1000000	100.00	Ongoing Activity Mandate: All population above 5 years of age shall have ABHA ID. Total Target: 417.00 lakhs Role of ASHA: Mobilising local people to SC HWCs for creation of ABHA ID Status: 251.00 lakhs till Sept'2023 Additional fund requirement if any will be proposed in supplementary PIP
159.18	ASHA incentive for Home Based Palliative Care	Per Case per annum	1000	0.01		-		-	Dropped as per NPCC Recommendation New Activity For delivering home based palliative care and Elderly care at home of the beneficiary involvement of ASHA is very important. The ASHA will identify the individuals requiring home based palliative care & elderly care and prepare the list of beneficiaries for home visit by the HWC team (Medical Officer, CHO and Physiotherapist). Seeing the line list the team will pay home visit to the beneficiary with consumables and recurring equipments. Each ASHA shall be provided an incentive of Rs. 500/- per annum to facilitate availability of services (nursing care, physio care, medical care) at home as per palliative care guideline. This incentive will be paid for 3000 identified cases in 1st year & 4000 cases in 2nd year. Detailed palliative care proposal is at write-up justification annexure.
159.19	Selection & Training of ASHA							-	

D. B. G.
15/8/2024

S.No.	Scheme/ Activity	Approval 2024-26							State's Remarks
		Unit of Measure	Unit Cost (Rs)	Unit Cost (Rs. Lakhs)	F.Y. 2024-25		F.Y. 2025-26		
					Quantity/ Target	Budget (Rs. Lakhs)	Quantity/ Target	Budget (Rs. Lakhs)	
159.19.1	Induction training	Per ASHA	5542	0.055	713	31.61	245	10.86	Ongoing Activity Existing number of ASHAs: 49149 (As per approval in PIP 2022-24) Proposal for 2024-25 Proposal-1: 245 new ASHAs to be selected against vacancy due to attrition (@ 0.5%). Proposal-2: 468 new ASHAs (337-Rural area & 131-Urban area) will be selected in villages/urban slum areas having 2000 or more population during 2024-25. Total 713 new ASHAs to be selected and imparted induction training during 2024-25. Unit Cost: Rs.500/- for selection of new ASHA & Rs.5042/- for conducting induction training (8 days residential) Fund approved 80% of the total requirement. Total ASHA for 2024-26: 49990 = 49149 (existing as per PIP 2022-24) + 373 (ASHA SATHIs opted to continue as ASHA) (Rest 250 are continuing as ASHA SATHI) + 468 (337-Rural area & 131-Urban area) new ASHAs to be selected in villages/urban slum areas having 2000 or more population. Approval for 2025-26 245 new ASHAs to be selected against vacancy due to attrition (@ 0.5%).
159.19.2	Module VI & VII (The newly selected ASHAs will be imparted 4 rounds of training on Module 6 & 7)	Per ASHA	3200	0.032	713	18.25	245	6.27	The newly selected ASHAs will be imparted training on Module 6 & 7 (HBNC Programme) Fund proposed 80% of the total requirement. Ongoing activity
159.19.3	Training of newly selected ASHAs on NCD (5 days residential)	Per ASHA	3200	0.032	713	18.25	245	6.27	The newly selected ASHAs will be imparted training on NCD Fund proposed 80% of the total requirement. Ongoing Activity
159.19.4	Training of newly selected ASHAs on HBYC (5 days residential)	Per ASHA	3200	0.032	713	18.25	245	6.27	The newly selected ASHAs will be imparted training on HBYC Fund proposed 80% of the total requirement. Ongoing activity
159.20	Certification of ASHA by NIOS			-				-	
159.20.1	Certification on RMNCAH+N							0.00	Ongoing Activity
159.20.1.1	Evaluation of ASHAs by NIOS for certification on RMNCAH+N	Per ASHA	930	0.009	6636	61.71	6636	61.71	Evaluation of ASHAs by NIOS for certification on RMNCAH+N - 2 days non-residential (including internal & external evaluation): Number of ASHAs having 7th & above educational qualification – 33180. Planned for 6636 ASHAs (20% of the total target) during 2024-25 & another 20 % during 2025-26.

D. B. / 15/3/2024

S.No.	Scheme/ Activity	Approval 2024-26							State's Remarks
		Unit of Measure	Unit Cost (Rs)	Unit Cost (Rs. Lakhs)	F.Y. 2024-25		F.Y. 2025-26		
					Quantity/ Target	Budget (Rs. Lakhs)	Quantity/ Target	Budget (Rs. Lakhs)	
159.20.1.2	Evaluation Kit for conducting internal & external evaluation of ASHAs			-		0.00		0.00	Evaluation Kit for conducting internal & external evaluation of ASHAs: Equipment and materials required for conducting internal and external evaluation of ASHAs is to be provided to each evaluation site @ 1 per each block for facilitating the evaluation process. As there is no mandate for accreditation of the training sites by NIOS, one training site in each block will be selected and designated as training-cum-evaluation site by the state for ASHA Certification programme Planned for 314 sites @ Rs. 3000/- per Site for 2024-25 & 2025-26. Budget: Rs. 9.42 lakhs @ Rs. 3000/- Per Site for 314 Sites. Not Recommended as per NPCC Recommendation.
159.20.1.3	Registration fee for enrolment in certification course of NIOS	Per ASHA	762	0.008	6636	50.57	6636	50.57	Registration fee for enrolment in certification course of NIOS: Registration fee @ Rs.762/- per ASHA is to be paid to NIOS for enrolment in certification programme. Proposed as per Gol Communication- D.O.No: Z-7-18015/11/2023-NHM-II- Part(1) Dated 1st June, 2023 from Joint Secy, Ministry of H &FW, Govt. of India Planned for 6636 ASHAs (20% of the total target) during 2024-25 & another 20 % during 2025-26. Budget: Rs.50.57 lakhs @ Rs. 762/- Per ASHA for 6636 ASHAs
159.20.1.4	Incentive for ASHAs for successfully completing certification course	Per ASHA	5000	0.050	6636	331.80	6636	331.80	Incentive for ASHAs for successfully completing certification course: ASHAs will be paid Rs. 5000/- as incentive for successfully completing certification on RMNCAH+N. (Proposed as per approval in Supplementary PIP 2022-24) Planned for 6636 ASHAs (20% of the total target) during 2024-25 & another 20 % during 2025-26. Budget: Rs.331.80 lakhs @ Rs. 5000/- Per ASHA for 6636 ASHAs
159.20.2	Certification on EPS							-	Planned for 3318 ASHAs (10% of the total target 33180) to be certified on EPS during 2025-26: Total Budget: Rs.222.04 lakhs
159.20.2.1	Evaluation of ASHAs by NIOS for certification on EPS	Per ASHA	930	0.009		-	3318	30.86	Evaluation of ASHAs by NIOS for certification on EPS - 2 days non-residential (including internal & external evaluation): Planned for 3318 ASHAs (50% of for those who completed the course of RMNCAH + N during 2024-25) Budget: Rs.30.85 lakhs @ Rs. 930/- Per ASHA for 3318 ASHAs.
159.20.2.2	Registration fee for enrolment in certification course of NIOS	Per ASHA	762	0.008		-	3318	25.28	Registration fee for enrolment in certification course of NIOS: Registration fee @ Rs.762/- per ASHA is to be paid to NIOS for enrolment in certification programme Budget: Rs.25.28 lakhs @ Rs. 762/- Per ASHA for 3318 ASHAs
159.20.2.3	Incentive for ASHAs for successfully completing certification course	Per ASHA	5000	0.050		-	3318	165.90	Incentive for ASHAs for successfully completing certification course: ASHAs will be paid Rs. 5000/- as incentive for successfully completing certification on EPS (New activity - Proposed as per approval in Supplementary PIP 2022-24) Budget: Rs.165.90 lakhs @ Rs. 5000/- Per ASHA for 3318 ASHAs
	Supplementary Training			-				-	
159.21	Refresher Training (Continuous Capacity Building of ASHAs							-	Ongoing activity Planned for 49990 ASHAs during 2024-25 & 2025-26

D. B. / 15/8/2024

S.No.	Scheme/ Activity	Approval 2024-26							
		Unit of Measure	Unit Cost (Rs)	Unit Cost (Rs. Lakhs)	F.Y. 2024-25		F.Y. 2025-26		State's Remarks
					Quantity/ Target	Budget (Rs. Lakhs)	Quantity/ Target	Budget (Rs. Lakhs)	
159.21.1	Orientation of District level Personnel on Continuous Capacity Building of ASHAs	Per Batch	146700	1.467	3	3.08	3	3.08	Orientation of District level Personnel on Continuous Capacity Building of ASHAs (2 days residential at State level): State level orientation will be conducted to orient District Level Personnel @ 3 from each district. Budget: Rs. 4.40 lakhs @ Rs. 1,46,700/- Per Batch for 3 batches @ 30 per Batch
159.21.2	Orientation of Block level Personnel on Continuous Capacity Building of ASHAs	Per Batch	69060	0.691	121	58.49	121	58.49	Orientation of Block level Personnel on Continuous Capacity Building of ASHAs (2 days residential): District level orientation will be conducted to orient block level personnel @ 2 from each PHC (1288 PHCs) & 3 from each block/urban unit (349 units). Budget: Rs. 83.56 lakhs @ Rs. 69,060/- Per Batch for 121 batches @ 30 per Batch
159.21.3	Continuous Capacity Building of ASHAs for up dation of knowledge, skill & information	Per ASHA	2320	0.023	49990	811.84	49990	811.84	Continuous Capacity Building of ASHAs for up dation of knowledge, skill & information (6 days non-residential @ 1 day in every two months): Continuous Capacity Building of ASHAs will be conducted at PHC level @ 1 day in every two months (Adopting both physical and digital blended mode). As it is a mandate to impart training to ASHAs to build up their capacity and further enhance their knowledge and skill to perform effectively, capacity building of ASHAs will be conducted once in every two months followed by an annual training calendar. Budget: Rs. 1159.77 lakhs @ Rs. 2320 /- Per ASHA for 49990 ASHAs
159.21.4	Development of Resource Materials	Lumpsum	500000	5.000	1	3.50	1	3.50	Development of Resource Materials (For conducting the sessions with Digital blend mode): Resource materials will be developed to be used for conducting continuous capacity building of ASHAs. Budget: Rs. 5.00 lakhs (lumpsum)
159.22	Support provisions to ASHA							-	-
159.22.1	Supervision costs by ASHA facilitators(12 months)	Per ASHA SATHI	36000	0.36	250	90.00	250	90.00	Total no. of ASHA SATHIs in the state after delinking the role of ASHA & ASHA SATHI is 250 Ongoing activity
159.22.2	Uniform	Per ASHA	1200	0.01	50240	602.88	50240	602.88	Ongoing activity - Approved with revised unit cost Total number - 50240 (ASHA-49990 + ASHA Sathi-250) Budget proposed @ Rs. 1200/- per ASHA with revised unit cost. As the unit cost i.e. Rs.1000/- approved in PIP 2023-24 is not adequate to meet the expenses of uniform of ASHAs for a year due to hike in market price, it is proposed enhancing the cost from Rs. 1000/- to Rs.1200/-per ASHA
159.22.3	ID cards	Per ASHA	100	0.00	713	0.71	245	0.25	Identity Card will be provided to the newly selected ASHAs Ongoing activity
159.22.4	CUG	Per ASHA p.a.	1119	0.01	49990	559.21	49990	559.21	Ongoing activity Rs 559.21 Lakh @ Rs 93.22/- (including GST) per month per ASHA for mobile reimbursement to 49990 ASHAs

D. B. Singh
15/8/2024

S.No.	Scheme/ Activity	Approval 2024-26							State's Remarks
		Unit of Measure	Unit Cost (Rs)	Unit Cost (Rs. Lakhs)	F.Y. 2024-25		F.Y. 2025-26		
					Quantity/ Target	Budget (Rs. Lakhs)	Quantity/ Target	Budget (Rs. Lakhs)	
159.22.5	ASHA Ghar	Per Gruha	126000	1.26	145	182.70	382	481.32	Ongoing activity - Approved with revised unit cost Budget proposed @ Rs. 126000/- per ASHA Gruha per annum with revised unit cost. (Rs. 9000/- towards performance incentive (Rs. 250/- as incentive per day & Rs.50/- as food cost to ASHA) & Rs.1500/- towards maintenance cost. As the ASHA is performing duty in the ASHA Gruha for 24 hours, the incentive she is getting towards performing duty in the ASHA Gruha proposed @ Rs.250/- to compente the cost of wage due to increase in market price and has not been enhanced since last 10 years.
159.22.6	Felicitation to best performing ASHAs with Award	Per Block	5000	0.05	349	17.45	349	17.45	Justification: Felicitate best performing ASHAs with award to encourage them to continue with the performance and to motivate others to perform better. Budget: @Rs.5000/- per unit for 349 units (blocks-314 & urban NAC/ Municipal areas-35)
159.22.7	Felicitation to best performing ASHAs with Award at district level ASHA Convention	Per Block	10000	0.10	349	34.90	349	34.90	Justification: A forum to provide opportunity to ASHAs for cross learning through peer facilitation. Budget: @ Rs. 10000/- per unit X 349
159.22.8	Carry Kit Bag for ASHAs	Per ASHA	250	0.00		-			Dropped as per NPCC Recommendation New Activity Justification: ASHAs will be provided a kit bag to carry their records and registers while moving in the community for providing health care services at the doorstep of the people and going to health facilities for various purposes. As the kit bag provided to ASHAs 5 years before and is no more in use condition a new kit bag will be provided to all ASHAs.
159.22.9	Name plate for ASHAs	Per ASHA	200	0.00		-			New Activity Justification: As ASHA is working as first port of call at community level, a name plate will be given to ASHA to display the name and telephone number in front of her house. To be met out of State budget.
159.23	Any other (please specify)							0.00	
159.23.1	ASHA Corpus Fund (Compensation for death and disability of ASHA and ASHA SATHIs)	Lumpsum	10000000	100.00	1	100.00	1	100.00	Ongoing activity - Approved with revised cost ASHA corpus fund is utilised to provide financial compensation for ASHAs in case of death or permanent disability of ASHAs. During 2022-23, death compensation has been given to 68 ASHAs @ Rs. 2.00 lakh per ASHAs. As the loss of the life of ASHA is putting the family in a huge financial burden and crisis, enhancement of the cost (Rs.2.00 lakhs to Rs.3.00 lakhs) of compensation for death and disability will be a financial support to the dependent members of the family.

D. B. / 15/3/2024

S.No.	Scheme/ Activity	Approval 2024-26							State's Remarks
		Unit of Measure	Unit Cost (Rs)	Unit Cost (Rs. Lakhs)	F.Y. 2024-25		F.Y. 2025-26		
					Quantity/ Target	Budget (Rs. Lakhs)	Quantity/ Target	Budget (Rs. Lakhs)	
159.23.2	Bi-annual re-orientation cum review of designated CP nodal persons on strengthening CP activities	Per person	1380	0.01	1500	20.70	1500	20.70	Ongoing activity Monthly meeting of ASHA is conducted at the PHC level by the PHC MO I/c. with the support of designated CP nodal persons from the block level. The activity is planned to reorient designated block level CP nodal persons on ASHA activities on how to further strengthen the capacity of ASHA for effective work performance.
159.23.3	Felicitate ASHAs as part of exit after 62 years of age	Per ASHA	100000.00	1.00	110	110.00	110	110.00	Ongoing activity - Approved with revised cost ASHAs who attains the age of 62 will be felicitated with a cash benefit of Rs. 1,00,000/- as part of her exit from the position of ASHA from the village. A total of 110 ASHAs are expected to attain age of 62 during 2024-26. As after leaving the health system ASHAs have no other source of livelihood support at her old age, enhancing the amount from Rs. 50,000/- to Rs. 1 lakh as financial assistance will be a support to meet the requirements for the rest part of her life.
159.23.4	Premium for enrollment of ASHAs and ASHA SATHIs under PMJJBY	Per person	436	0.00	38942	135.83	38942	135.83	Ongoing activity - Approved with revised cost Total no. of ASHAs (below 50 years of age)-38692 and ASHA SATHI - 250 Premium amount of Rs.436/- per person for ASHAs and ASHA SATHIs= 38942 Fund proposed 80% of the total requirement.
159.23.5	Premium for enrollment of ASHAs and ASHA SATHIs under PMSBY	Per person	20.00	0.00	50240	8.04	50240	8.04	Ongoing activity - Approved with revised cost Premium amount of Rs.20/- per person for all ASHAs & ASHA SATHIs (49990 + 250) Fund proposed 80% of the total requirement.
159.23.6	Travel allowance to ASHAs	Per ASHA p.a.	1200	0.01	49990	479.90	49990	479.90	Ongoing Activity ASHA will be paid Rs. 100/- per month as travel allowance to compensate the travel expenses as she visits to the health facility and other places for various purposes in every month. Further, the incentive provisions does not cover the travel cost of ASHA while performing different activities at field level. As she is travelling to many places during a month and the travel expenses increases due to increase in transportation fare, the travel allowance is proposed @ Rs. 100/- per month. Budgeted 80% due to vacancy, absence & non-performance of ASHAs etc.
159.23.7	Mobile Allowances to ASHAs	Per ASHA/ Per Month	250.00	0.00	49990	1049.79	49990	1049.79	Ongoing activity Fund proposed 70% of the total requirement based on the eligibility of ASHAs to avail the benefit. ASHAs are eligible to avail mobile allowance benefit those who are using android mobile handset and active in the whatsapp group of ASHAs created by the block health administration.

D. B. G.
15/3/2024

S.No.	Scheme/ Activity	Approval 2024-26							State's Remarks
		Unit of Measure	Unit Cost (Rs)	Unit Cost (Rs. Lakhs)	F.Y. 2024-25		F.Y. 2025-26		
					Quantity/ Target	Budget (Rs. Lakhs)	Quantity/ Target	Budget (Rs. Lakhs)	
159.23.8	Contingency cost for ASHAs	Per ASHA	1200.00	0.01	49990	599.88	49990	599.88	Ongoing Activity - Approved with revised cost ASHA will be paid Rs. 100/- per month towards contingency cost to meet the expenses she incurs for different purposes in performing her day to day activities and stationary. As the expenses of ASHAs towards contingency increases due to increase in the cost of the commodities over the years, it is proposed with revised cost of Rs. 100 perASHA per month.
159.23.9	Mobile Academy								Ongoing Activity Proposed for 30% ASHAs
159.23.9.1	Printing of Certificate for ASHAs under Mobile Academy Programme	Per unit	10	0.00	15000	1.50	10000	1.00	Justification: ASHAs who will qualify Mobile Academy Course will be provided with a certificate after completion of the course. As perthe GOI guidelines, all the ASHAs should be conferred with a certificate of recognition after their course completion.
159.23.9.2	Incentive to ASHAs	Per ASHA	150	0.00		0.00	10000	15.00	Approved for 2025-26 Justification: Mobile Academy is a 4 hour mobile-based course that all the ASHAs of the state needs to complete. As a wage loss compensation an incentive of Rs. 150/- will be given to ASHAs to motivate them to pursue the course.
159.24	Drugs & supplies for ASHA							0.00	
159.24.1	New ASHA Drug Kits			0.00		0.00		0.00	Integrated with SC drugs
159.24.2	Replenishment of ASHA drug kits			0.00		0.00		0.00	Integrated with SC drugs
159.25	Printing activities under ASHA							-	-
159.25.1	Printing of ASHA diary	Per Diary	100	0.00	49990	49.99	49990	49.99	Approved for existing 49990 ASHAs Ongoing activity with revised unit no.
159.25.2	Printing of ASHA Modules and formats	Per Module	50	0.00		-		-	Not Proposed
159.25.3	ASHA communication kit			-		-		-	No proposal for the current year.
159.26	Any other (please specify)			-				-	-
159.26.1	HBNC Format for ASHAs (@ 25 formats per ASHA for 49990 ASHAs)	Per Format	4	0.00		-		-	Ongoing activity Budget Shifted to RCH-3_ Child Health- SI.No.-23 (Community Base care- HBNC/HBYC) Revised as per NPCC Recommendation
159.26.2	Monthly meeting register	Per Register	100	0.00	1500	1.50	1500	1.50	Ongoing activity
159.26.3	Report cards for ASHAs	Per card	5	0.00	50000	2.50	50000	2.50	Ongoing activity with revised unit cost Justification: Report card for ASHAs will be provided to access the performance of ASHA as per performance monitoring indicators.
159.26.4	Incentive voucher book	Per voucher book	100	0.00	49990	49.99	49990	49.99	Ongoing activity Justification : Incentive voucher book will be provided to ASHAs to submit their claim of incentive on a monthly basis. Single voucher book will be printed as per the requirement of ASHA soft application. Booking will be done as per bidding cost.

D. B. G.
15/3/2024

S.No.	Scheme/ Activity	Approval 2024-26							State's Remarks
		Unit of Measure	Unit Cost (Rs)	Unit Cost (Rs. Lakhs)	F.Y. 2024-25		F.Y. 2025-26		
					Quantity/ Target	Budget (Rs. Lakhs)	Quantity/ Target	Budget (Rs. Lakhs)	
159.26.5	Village Health Register (For ASHA)	Per Register	100	0.00	49990	49.99	49990	49.99	New Activity Village Health register will be maintained by ASHAs to record the detailed information of different target beneficiaries for her own reference and reporting/record keeping
159.26.6	Compendium of ASHA Incentive Guidelines	Per Booklet	100	0.00	1600	1.60	1600	1.60	Ongoing Activity Compendium of ASHA incentive payment guidelines will be prepared and shared with all field level functionaries for their reference
159.26.7	Printing of Certificate for ASHAs under Mobile Academy Programme	Per Certificate	10	0.00		-		-	Not Proposed
159.27	Planning and M&E								
159.27.1	Mobility Costs for ASHA Resource Centre/ASHA Mentoring Group (Kindly Specify)			-		0.00		0.00	To be met out of 16.1.3.1.1
159.27.2	Mobility Costs for ASHA Resource Centre/ASHA Mentoring Group (Kindly Specify)			-		0.00		0.00	To be met out of 16.1.3.3.3
159.27.3	Monthly Review meeting of ASHAs at PHC level - Cost of travel and meeting expenses	Per sector	2400	0.02	1500	36.00	1500	36.00	Facilitation and travel cost for block level CP nodal persons towards attending monthly meeting of ASHAs at PHC level Budget @Rs.200/- per PHC p.m. for 12 months Total PHCs - 1288 + additional meeting to be conducted at 222 PHCs where no. of ASHAs are more than 50 Ongoing activity
159.27.4	Monthly review meeting of ASHA SATHIs with BPM & Asst. Manager, ASHA at sub-district level (cost of travel and meeting expenses)	Per ASHA SATHI	3000	0.03		0.00		0.00	Not Proposed
159.27.5	Cost for organising the meeting and refreshment of ASHAs attending the review meeting	Per ASHA	600	0.01	49990	299.94	49990	299.94	Ongoing Activity Review meeting of ASHAs at PHC level is a half day activity. ASHAs attending the meeting needs to be provided refreshment during the meeting.
159.27.6	Travel cost for PHC CP nodal persons	Per PHC	2400	0.02	1288	30.91	1288	30.91	Ongoing Activity Travel cost for PHC CP nodal person towards monitoring and supervision of CP activities at SC and community level.
159.27.7	Review meeting of PHC CP nodal persons to review CP activities on bi-annual basis at district level	Per Person	1230	0.01	1288	15.84	1288	15.84	Ongoing Activity Meeting of PHC CP nodal person will be held on quarterly basis at district level to review the CP activity implementation
159.27.8	State level workshop on Experience sharing, sharing of best practices & felicitation of best performing ASHAs & GKSs	Lumpsum	1000000	10.00	1	10.00		0.00	Ongoing Activity A platform at state level for experience sharing and sharing of best practices on community process with involvement of ASHA and GKS members at state level.
159.27.9	Orientation of Assistant Manager, CP on newer activities and programme (2 Days residential)	Per Person	4900	0.05	30	1.47		0.00	New Activity Justification: All AM, CPs are to be oriented on newer activities and programmes related to community process to enhance their capacity and competency for managing the programme at field level effectively.

D. B. J.
15/3/2024

S.No.	Scheme/ Activity	Approval 2024-26							State's Remarks
		Unit of Measure	Unit Cost (Rs)	Unit Cost (Rs. Lakhs)	F.Y. 2024-25		F.Y. 2025-26		
					Quantity/ Target	Budget (Rs. Lakhs)	Quantity/ Target	Budget (Rs. Lakhs)	
160	VHSNC					626.17		373.27	-
160.1	Panchayati Raj Institutions (PRIs)							-	
160.1.1	Orientation of Community leader & of VHSC,SHC,PHC,CHC etc.							-	
160.1.2	State ToT	Per batch	129800	1.30	4	5.19		0.00	Ongoing Activity with revised budget State level ToT for district level trainers Total Trainers: 120 (Four from each district) Total four batch @ 30 per batch.
160.1.3	District ToT	Per participant	2135	0.02	1256	26.82			Ongoing Activity with revised budget - District level ToT for block level trainers Total Trainers: 1256 (Four from each block)
160.1.4	Field Training	Per participant	433	0.00	92324	279.83	92324	279.83	Ongoing Activity Field training of Two GKS ex-officio & two active selected members on CPHC, SCHWC, JAS & GKS. Total GKS: 46162 Approval for 2024-25 50% of Total GKS (23081 GKS) @ four members from each GKS= Total 92324 members Approval for 2025-26 Remaining 50% GKS Four members from each GKS: Total 92324 Members Budgeted: 70%
160.1.5	State level workshop to develop training & learning materials. (One Day Duration)	Per meeting	30000	0.30	1	0.30			New Activity - State level workshop on to develop training & learning materials for Trainers & GKS members at the State level with active participation officials from different Directorates & Development partners.
160.1.6	Develop & Printing of GKS training & learning materials for Capacity building Training Programme of GKS Members.	Per copy	100	0.00	190000	190.00			New Activity - Training and learning materials to be used as part of field training programme of GKS members on CPHC service mandate, service delivery, issues related to health & social determinants of health. One copy per participants (Four participants of each GKS)
160.1.7	State level			-		-		-	Not Proposed
160.1.8	District level			-		-		-	Not Proposed
160.1.9	Any other (please specify)							-	
160.1.9.1	Bi Annual Block level convergence meeting (Health, ICDS, PR & RWSS)	Per meeting	500	0.01	628	3.14	628	3.14	Ongoing activity Forum for review & progress of GKS activity implementation and better inter-sectoral convergence with other line department.
160.1.9.2	Quarterly GP level meeting for Integration of health related activity with PR system.			-		-		-	Not Proposed
160.1.9.3	GKS Convention	Per Convention	10000	0.10	314	31.40	314	31.40	Ongoing activity Forum for experience sharing & develop better inter-sectoral convergence with line Departments at block level

D. B. G.
15/3/2024

S.No.	Scheme/ Activity	Approval 2024-26							State's Remarks
		Unit of Measure	Unit Cost (Rs)	Unit Cost (Rs. Lakhs)	F.Y. 2024-25		F.Y. 2025-26		
					Quantity/ Target	Budget (Rs. Lakhs)	Quantity/ Target	Budget (Rs. Lakhs)	
160.1.9.4	Award to Sustha Panchayat Puraskar	Per GP	11250	0.11	0	-	0	-	Not Proposed
160.1.9.5	Award to Sustha Gaon	Per block	10000	0.10	314	31.40	314	31.40	Ongoing activity
160.1.9.6	Gradation of GKS	Per GKS	50	0.00		-		-	Not Proposed
160.1.9.7	Printing of GKS Register	Per GKS	60	0.00	46500	27.90			Ongoing Activity GKS register is the user manual of GKS and all records related to GKS activities are being maintained in the register. The register is being provided to each GKS in two year interval.
160.1.9.8	Printing of Brochure for field training programme of GKS on CPHC, SCHWC-JAS functioning & role of GKS	Per copy	5	0.00		-		-	Not Proposed
160.1.9.9	GKS Study (Role of GKS in addressing issues related to Health and Social determinants	Lumpsum	300000	3.00		0.00		0.00	Not Proposed
160.1.9.10	Printing of CP news letter	Per copy	25	0.00	110000	27.50	110000	27.50	New Activity To share the information related to the best practices and major innovations/exemplary activities related to GKS, ASHA & JAS. The news letter will be shared among the ASHA, GKS & JAS once in a year. (Two times during 2024-26) Total Printing- 110000
160.1.9.11	Facilitation support cost for formation of new GKS at revenue village level with opening of bank account opening. (224 New GKS to be formed)	Per GKS	1200	0.01	224	2.69		0.00	New Activity GKS to be formed at the 224 newly formed revenue village level with facilitation support by assigned person responsible. New GKS-224 Total GKS - 46162
161	JAS					845.66		384.52	
161.1	State level	Per batch	129800	1.30	4	5.19		0.00	Two Days State level ToT for district level trainers on Capacity building programme of SCHWC - JAS Members as per GoI module (Two days Residential) Total Trainers: 120 (Four from each district) Total four batch @ 30 per batch. Ongoing Activity with revised budget
161.2	District level	Per participant	2135	0.02	942	20.11		0.00	Two Days District ToT for block level trainers on Capacity building programme of SCHWC - JAS Members (Two days Residential) Total Trainer-942 (Three participants from each block) 314 blocks-942 participants

D. B. / 15/3/2024

S.No.	Scheme/ Activity	Approval 2024-26							State's Remarks
		Unit of Measure	Unit Cost (Rs)	Unit Cost (Rs. Lakhs)	F.Y. 2024-25		F.Y. 2025-26		
					Quantity/ Target	Budget (Rs. Lakhs)	Quantity/ Target	Budget (Rs. Lakhs)	
161.3	Block level training for SC-HWC JAS (Non-residential)	Per participant	960	0.01	30100	202.27	3340	22.44	Block level Training of selected SCHWC-JAS members (Two days non - residential) as per Gol module 6020 SCHWC-JAS x 5 Members from each JAS = Total 30100 persons (2024-25) (6020 SCHWC for the year 2024-25, 668 for the year 2025-26) 2025-26: 668 X 5= 3340 Budgeted: 70%
161.4	Develop & Printing of SCHWC-JAS training & learning materials as per Gol for capacity building programme of SCHWC-JAS Members.	Per copy	100	0.00	35000	35.00		0.00	New Activity: Training and learning materials to be used as part of field training programme of SCHWC-JAS members One copy per participants (Five participants from each SCHWC-JAS)
161.5	One day Orientation of Newly elected GP Sarpanchs & CHOs of 3634 SCHWC-JAS.	Per participant	433	0.00		0.00		0.00	Not Proposed
161.6	Printing of SC HWC JAS module in Odia	Per unit	30	0.00		0.00		0.00	Not Proposed
161.7	Printing of SCHWC-JAS Register	Per SC HWC JAS	100	0.00	7100	7.10		0.00	Ongoing activity: SCHWC-JAS register is the user manual of each SCHWC JAS and record related to JAS activities & others are being maintained in the register. SCHWC-JAS register is being provided to each JAS in two years interval.
161.8	Award to best performing SC HWC JAS	Per SC HWC	15000	0.15	300	45.00	300	45.00	Ongoing activity: with revised target
161.9	Monitoring SCHWC JAS activity implementation on a monthly basis through Mobile app	Lumpsum	300000	3.00	1	3.00		0.00	New Activity: Develop mobile app to update information of each GKS and SCHWC JAS activity implementation on a monthly basis. The following activities need to be update. • Monthly meeting details, Expenditure, SoE submission & others as per the guideline.
161.10	Swasthya Sampark							0.00	Ongoing Activity Background: The programme covers 42 PHCs located in difficult areas managed by partners in PPP mode in 37 Blocks of 15 districts. The programme intended to accelerate community involvement in the health and wellness activities, maximise delivery of CPHC through HWC and thereby improve the health related indicators and health status of the population. Details Proposal and budget is at Swasthya Sampark write-up Justification Annexure
161.10.1	State level bi-annual review -cum- Orientation programme of Stakeholders for the implementation of Swasthya Sampark	Per Batch	129800	1.30	8	10.38	8	10.38	Participants: AM CP-15, PPP Co-ordinator-15, BPM-37 & PC-42, Total-109 Two rounds of meeting in each Year Budget: Rs.129800/- X 8 batch= 10.38 lakh

D. B. / 15/3/2024

S.No.	Scheme/ Activity	Approval 2024-26							State's Remarks
		Unit of Measure	Unit Cost (Rs)	Unit Cost (Rs. Lakhs)	F.Y. 2024-25		F.Y. 2025-26		
					Quantity/ Target	Budget (Rs. Lakhs)	Quantity/ Target	Budget (Rs. Lakhs)	
161.10.2	District level bi-annual review -cum- Orientation programme of Stakeholders on implementation of Swasthya Sampark	Per participant	2135	0.02	121	2.58	242	5.17	Two Days Residential review on the progress of the Swasthya Sampark implementation and also provide need based support to the stakeholders related to the programme through Orientation at the district level Participants: BPM-37, SSP Co-ordinator-42, PHC MO-42 Total: 121 Budget: Rs.2135/- Per participant X 121 participants = 2.58 lakh (2024-25) One Round in 2024-25 & Two round in 2025-26 Budget: Rs.2135/- Per participant X 242 participants = 5.17 lakh (2025-26)
161.10.3	Orientation of selected SCHWC JAS members on " Swasthya Sampark Implementation at block level	Per participant	960	0.01	600	5.76	600	5.76	Two days non-residential orient the SCHWC- JAS members on the implementation of Swasthya Sampark programme at the block level. It needs to organize two days non-residential Orientation programme of selected SCHWC-JAS members of PHCs. Total Members: 600 members Budget: Budget: Rs.960/- Per participant X 600 participants = 5.76 lakh Budget 2024-25 & 2025-26: Rs.5.76 lakhs in each year
161.10.4	Entitlement and community mobilization campaign on CPHC and other services in 120- SCHWCs.	Per HWC	5000	0.05	120	6.00	120	6.00	Entitlement and community mobilization campaign on CPHC and other services in 120- SCHWCs. The activity is intended to raise awareness among the people on CPHC services, conducting entitlement drives, promoting community action for CPHC service implementation Budget: @ Rs.5000/- per SC HWC X 120 SC HWCs= 6.00 lakh (2024-25 & 2025-26)
161.10.5	Bi annual Jan Sambad in 120 SCHWC	Per HWC	2000	0.02	120	2.40	120	2.40	Bi annual Jan Sambad in 120 SCHWC Forum to discuss delivery of health services in SC HWC, community partnership in activity implementation, feedback and measures to improve CPHC service delivery. One round of meeting during 2024-25 & 2025-26. Budget: @ Rs.2000/- Per SC HWC X 120 SC HWCs= 2.40 lakh (2024-25)
161.10.6	Annual Jan Sambad at PHC level	Per HWC	5000	0.05	30	1.50	30	1.50	Annual Jan Sambad at PHC level. Forum to discuss delivery on health services in SCHWC, community partnership in activity implementation, feedback and measures to improve CPHC service delivery @ Rs.5000/- per PHCs Budget: @ Rs.5000/- Per PHC X 30 PHCs = 1.5 lakh (2024-25 & 2025-26) Budget 2024-25 & 2025-26: Rs.1.50 lakhs in each year

D. B. G.
15/3/2024

S.No.	Scheme/ Activity	Approval 2024-26							State's Remarks
		Unit of Measure	Unit Cost (Rs)	Unit Cost (Rs. Lakhs)	F.Y. 2024-25		F.Y. 2025-26		
					Quantity/ Target	Budget (Rs. Lakhs)	Quantity/ Target	Budget (Rs. Lakhs)	
161.11	Special plan to strengthen CPHC Services through HWC using participatory learning and action	Lumpsum	49936000	499.36	1	499.36	1	285.86	New Activity Revised as per NPCC Recommendation Details of Proposal is at Community Engagement Write-up Justification Annexure
162	RKS					-		-	
163	Other Community Engagements Components			-		1218.44		1223.54	IEC/BCC activities common in nature and applicable for all programmes across the components for demand generation have been proposed under this section
163.1	Leveraging Technologies in Health Communication and Promotion					-		-	Ongoing Activity: Details at IEC/BCC Write-up Justification Annexure
163.1.1	Social Media Engagement for Health Communication & Promotion								
163.1.1.1	Social media Handler and media management (including posting, analysis and reporting)	Per month	100000	1.00	12	12.00	12	12.60	
163.1.1.2	Development of creative's for social media posts @ Rs. 1000/ per creative's for 50 creative's per month	Per Creative's	1000	0.01	600	6.00	600	6.30	
163.1.1.3	Development of videos for social media @ Rs. 60,000/- per video for 10 videos in a month including animated video	Per Video	60000	0.60	120	72.00	120	75.60	
163.1.1.4	Purchasing of slots for social media posts @ Rs. 1,00,000/- per months	Per month	100000	1.00	12	12.00	12	12.60	
163.1.2	Operation Management of Digital Display Boards at DHHs & MCHs	Per unit/ per annum	1020000	10.20	35	357.00	35	357.00	
163.1.3	Improving communication through bulk SMS services	Lumpsum	50420000	504.20	1	504.20	1	504.20	1 lakh bulk SMS per district for all 30 districts in each time * 5 times in a month * 12 months * @ Rs0.28 Paise per SMS (TRAI exempted Cost) = Rs.5,04,20,000/-(new rate chart of BSNL)
163.1.4	Development of animated web series for adolescents with special focus on anemia control among adolescents	Lumpsum	1440000	14.40	1	14.40	1	14.40	2 minutes spot @ 1 for each month in 12 different themes for the whole year.@60000 per minute for 1 minutes every month Rs.60,000*2*12= 14.40 lakh
163.1.5	Development of new AV Spots, Editing/ Dubbing of existing AV spots and development of prototypes for advertisement/ display	Lumpsum	3000000	30.00	1	30.00	1	30.00	
163.1.6	Documentation	Lumpsum	1500000	15.00	1	15.00	1	15.00	
163.1.7	Purchase of Software's for designing of IEC materials	Lumpsum	450000	4.50	1	4.50	1	4.50	
163.1.8	Sponsoring IEC materials in Seminars in Medical College	Lumpsum	500000	5.00	1	5.00	1	5.00	
163.1.9	Intensive IEC/BCC Activities for Non-Slum Areas in Municipal Corporation cities								
163.1.9.1	Infolet/Invitation cards through School Diary for Pvt. School parents	Per theme	700000	7.00	4	28.00	4	28.00	

D. B. G.
15/3/2024

S.No.	Scheme/ Activity	Approval 2024-26							
		Unit of Measure	Unit Cost (Rs)	Unit Cost (Rs. Lakhs)	F.Y. 2024-25		F.Y. 2025-26		State's Remarks
					Quantity/ Target	Budget (Rs. Lakhs)	Quantity/ Target	Budget (Rs. Lakhs)	
163.1.9.2	Adv. at digital cinema@ 41000 per day for 83 cinema hall for 4 shows a day	Per day	163000	1.63	28	45.64	28	45.64	
163.1.9.3	Adv. In 3 panel Bus Queue Shelters (BQS) in Bhubaneswar	Per BQS per Month	80000	0.80	28	22.40	28	22.40	
163.1.9.4	Adv. In 3 panel Bus Queue Shelters (BQS) in Cuttack	Per BQS per Month	25000	0.25	48	12.00	48	12.00	
163.1.9.5	Hired Hoardings in 5 Municipal Corporation Cities	Per Sq. Ft.	12000	0.12	350	42.00	350	42.00	
163.1.9.6	Digital Wall Painting in other 45 Cities	Per Wall Painting	6000	0.06	80	4.80	80	4.80	
163.1.9.7	Sensitization meeting of Lions Club members,Rotary, Youth clubs. Apartment Owners Associations, NYK etc other citizen forums etc. in 5 Municipal Cities	Per Meeting	3000	0.03	600	18.00	600	18.00	
163.1.9.8	Sensitization meeting of Lions Club members, Rotary,Youth clubs. Apartment Owners Associations, NYK etc. other citizen forums etc. in 45 Other Cities	Per Meeting	3000	0.03	450	13.50	450	13.50	

D. B. G.
15/8/2024

HSS-3_Community Engagement_2024-26

Sl. No.	Name of the District	Budget Approved		Total
		2024-25	2025-26	
1	Angul	489.36	495.62	984.97
2	Balasore	839.30	855.02	1694.32
3	Baragarh	610.68	624.83	1235.51
4	Bhadrak	609.34	607.25	1216.59
5	Bolangir	885.37	900.12	1785.49
6	Boudh	259.00	261.71	520.70
7	Cuttack	884.07	897.25	1781.31
8	Deogarh	162.28	165.99	328.28
9	Dhenkanal	467.74	476.10	943.85
10	Gajapati	523.33	530.99	1054.32
11	Ganjam	1293.50	1312.77	2606.27
12	Jagatsinghpur	456.01	464.30	920.31
13	Jajpur	775.75	781.58	1557.33
14	Jharsuguda	262.77	270.28	533.04
15	Kalahandi	766.95	780.15	1547.10
16	Kandhamal	631.24	637.97	1269.21
17	Kendrapara	621.37	622.97	1244.34
18	Keonjhar	852.80	870.40	1723.21
19	Khurda	602.16	611.80	1213.97
20	Koraput	1022.41	1031.92	2054.34
21	Malkanagiri	434.40	435.97	870.37
22	Mayurbhanj	1323.05	1345.73	2668.78
23	Nawarangpur	785.62	787.93	1573.55
24	Nayagarh	395.43	404.87	800.30
25	Nuapada	449.56	456.04	905.60
26	Puri	680.68	694.57	1375.24
27	Rayagada	722.79	729.38	1452.17
28	Sambalpur	432.06	440.01	872.07
29	Subarnapur	257.24	256.56	513.80
30	Sundargarh	1041.67	1045.14	2086.81
31	Capital Hospital, BBSR	0.00	0.00	0.00
32	RGH, Rourkella	0.00	0.00	0.00
33	SCB MCH, Cuttack	0.00	0.00	0.00
34	MKCG, MCH Berhampur	0.00	0.00	0.00
35	VIMSAR, MCH Burla	0.00	0.00	0.00
36	SVPPGIP, Cuttack	0.00	0.00	0.00
37	Bhubaneswar CHS	0.00	3.78	3.78
38	Cuttack CHS	0.00	0.00	0.00
39	Sambalpur CHS	0.00	0.00	0.00
40	Berhampur CHS	0.00	0.00	0.00
41	Rourkella CHS	0.00	0.00	0.00
58	State	2048.42	1552.88	3601.30
Total		21586.35	21351.92	42938.27



NHM PIP

2024-26

Programme Implementation Plan

HSS-4
Public Health
Institutions
as per IPHS norms

Budget Approval for NHM PIP 2024-26 (IPHS / Civil)

SI No.	Activity	No. of works			Approved Amount (in Lakh)		
		Total	2024-25	2025-26	Total Project Cost	Approved in 2024-25	Approved in 2025-26
A. New Construction							
1	Const. of SC Building as per IPHS	409	217	192	22495.00	11,935.00	10,560.00
2	Const. of CHC Building as per IPHS	19	19	19	32880.00	9,367.00	9,367.00
3	Const. of SDH Building as per IPHS	5	1	1	5240.00	3,144.00	3,144.00
	Total (A)	433			60615.00	24,446.00	23,071.00
B. Upgradation							
1	Vertical Extension of SC Building	273	204	69	10374.00	-	-
2	Const./ Extension of DWH	27	27	27	2866.87	1,408.08	1,408.08
3	Upgradation of CHC	2	2	2	653.28	326.64	326.64
4	Upgradation of DHH level (Trg. Hub)	4	4	0	1560.00	-	-
5	Upgradation of DHH level (MLCU)	7	3	4	140.00	60.00	80.00
6	MNCU at MCHs Level	3	3		90.00	90.00	-
7	Upgradation of HWCs (SC & PHC)	1296	628	668	9048.00	-	-
	Total (B)	1612			24732.15	1,884.72	1,814.72
C. Spill over							
1	Spill over works	1101			173159.60	10,690.83	8,318.35
	Total (C)				173159.60	10,690.83	8,318.35
D. Quality / IPHS							
1	Renovation/ Repair/ Upgradation of facilities for IPHS/ NQAS / MUSQAN/ SUMAN Compliant	2	1	1	2000.00	1,000.00	1,000.00
	Grand Total (A+B+C)				260506.75	38,021.55	34,204.07

D. B. / 15/3/2024

Annexure - 1: Budgeting format for FY 2024-25

S.No.	Scheme/ Activity	Approved in 2024-25					
		Unit of Measure	Unit Cost (Rs)	Unit Cost (Rs. Lakhs)	Quantity/ Target	Budget (Rs. Lakhs)	State's Remarks
HSS-4						38,021.55	
164	District Hospitals					283.48	Detailed at Annexure
164.1	New Construction			0		-	
164.2	Upgradation works					155.58	
164.2.1	Const./ Extension of DWH	Lumpsum	9558000	95.58	1	95.58	
164.2.2	Upgradation of DHH level (Trg. Hub)	Lumpsum	0	0	1	-	
164.2.3	Upgradation of DHH level (MLCU)	Lumpsum	6000000	60	1	60.00	
164.3	Ongoing/Spillover Works	Lumpsum	12789500	127.895	1	127.90	
165	Sub-District Hospitals					3,144.00	Detailed at Annexure
165.1	New Construction	Lumpsum	314400000	3144	1	3,144.00	
165.2	Upgradation works			0		-	
165.3	Ongoing/Spillover Works		0	0	0	-	
166	Community Health Centers					17,849.21	Detailed at Annexure
166.1	New Construction	Lumpsum	936700000	9367	1	9,367.00	
166.2	Upgradation works			0		1,639.14	
166.2.1	Const./ Extension of DWH	Lumpsum	131250000	1312.5	1	1,312.50	
166.2.2	Other Upgradation work of CHC	Lumpsum	32664000.00	326.64	1	326.64	
166.3	Ongoing/Spillover Works	Lumpsum	684307000	6843.07	1	6,843.07	
167	Primary Health Centers					3,196.21	Detailed at Annexure
167.1	New Construction			0		-	
167.2	Upgradation works		40162000	401.62		-	Revised as per NPCC Recommendation Budget Shifted to HSS(U)_NUHM_SI.No.137
167.3	Ongoing/Spillover Works					3,196.21	
167.3.1	At PHCs	Lumpsum	319620500	3196.205	1	3,196.21	
167.3.2	At UPHCs	Lumpsum	72600000	726.00		-	Revised as per NPCC Recommendation Budget Shifted to HSS(U)_NUHM_SI.No.137
168	Sub-Health Centers					12,458.66	Detailed at Annexure
168.1	New Construction	Per SC	5500000	55.00	217	11,935.00	
168.2	Ongoing/Spillover Works	Lumpsum	52365570	523.66	1	523.66	
169	Other Infrastructure/Civil works/expansion etc.					90.00	Detailed at Annexure
169.1	New Construction			0.00		-	
169.2	Upgradation works	Lumpsum		0.00		90.00	
169.2.1	MNCU at MCHs Level	Lumpsum	9000000	90.00	1	90.00	
169.3	Ongoing/Spillover Works			0.00		-	
170	Renovation/ Repair/ Upgradation of facilities for IPHS/ NQAS / MUSQAN/ SUMAN Compliant	Lumpsum	100000000	1000	1	1,000.00	
HSS Sub						38,021.55	
	Grand Total 2024-26					72,225.62	

15/3/2024

Annexure - 1: Budgeting format for FY 2025-26

S.No.	Scheme/ Activity	Approved in 2025-26					
		Unit of Measure	Unit Cost (Rs)	Unit Cost (Rs. Lakhs)	Quantity/ Target	Budget (Rs. Lakhs)	State's Remarks
HSS-4						34,204.07	
164	District Hospitals					246.69	Detailed at Annexure
164.1	New Construction			0		-	
164.2	Upgradation works			0		175.58	
164.2.1	Const./ Extension of DWH	Lumpsum	9558000	95.58	1	95.58	
164.2.2	Upgradation of DHH level (Trg. Hub)	Lumpsum		0		-	
164.2.3	Upgradation of DHH level (MLCU)	Lumpsum	8000000	80	1	80.00	
164.3	Ongoing/Spillover Works	Lumpsum	7110500	71.105	1	71.11	
165	Sub-District Hospitals					3,144.00	Detailed at Annexure
165.1	New Construction	Lumpsum	314400000	3144	1	3,144.00	
165.2	Upgradation works			0		-	
165.3	Ongoing/Spillover Works		0	0	0	-	
166	Community Health Centers					17,784.54	Detailed at Annexure
166.1	New Construction	Lumpsum	936700000	9367	1	9,367.00	
166.2	Upgradation works			0		1,639.14	
166.2.1	Const./ Extension of DWH	Lumpsum	131250000	1312.5	1	1,312.50	
166.2.2	Other Upgradation work of CHC	Lumpsum	32664000.00	326.64	1	326.64	
166.3	Ongoing/Spillover Works	Lumpsum	677840000	6778.4	1	6,778.40	
167	Primary Health Centers					1,468.85	Detailed at Annexure
167.1	New Construction			0		-	
167.2	Upgradation works			0		-	Revised as per NPCC Recommendation Budget Shifted to HSS(U)_NUHM_SI.No.137
167.3	Ongoing/Spillover Works					1,468.85	
167.3.1	At PHCs	Lumpsum	146884500	1468.845	1	1,468.85	
167.3.2	At UPHCs	Lumpsum		0.00		-	Revised as per NPCC Recommendation Budget Shifted to HSS(U)_NUHM_SI.No.137
168	Sub-Health Centers					10,560.00	Detailed at Annexure
168.1	New Construction	Per SC	5500000	55	192	10,560.00	
168.2	Ongoing/Spillover Works	Lumpsum		0		-	
169	Other Infrastructure/Civil works/expansion etc.					-	Detailed at Annexure
169.1	New Construction			0		-	
169.2	Upgradation works	Lumpsum		0		-	
169.2.1	MNCU at MCHs Level	Lumpsum		0	0	-	
169.3	Ongoing/Spillover Works			0		-	
170	Renovation/ Repair/ Upgradation of facilities for IPHS/ NQAS / MUSQAN/ SUMAN Compliant	Lumpsum	100000000	1000	1	1,000.00	
HSS Sub						34,204.07	

D. B. / 15/3/2024

Public Health Institutions as per IPHS norms 2024-26

Sl.No.	Name of the District	Public Health Institutions as per IPHS norms - 2024-26																	Grand Total 2024-26
		164		165		166		167		168		169		170		Total			
		District Hospitals		Sub-District Hospitals		Community Health Centers		Primary Health Centers		Sub-Health Centers		Other Infrastructure/Civil works/expansion etc.		Renovation/ Repair/ Upgradation of facilities for IPHS/ NQAS /					
		2024-25	2025-26	2024-25	2025-26	2024-25	2025-26	2024-25	2025-26	2024-25	2025-26	2024-25	2025-26	2024-25	2025-26	2024-25	2025-26		
1	Angul	0.00	0.00	0.00	0.00	491.86	491.86	141.50	111.90	275.00	220.00	0.00	0.00	0.00	0.00	908.36	823.76	1732.11	
2	Balasore	0.00	0.00	0.00	0.00	539.28	539.28	83.18	83.18	624.88	440.00	0.00	0.00	0.00	0.00	1247.34	1062.46	2309.79	
3	Baragarh	0.00	0.00	0.00	0.00	1017.10	1017.10	107.57	107.57	823.00	275.00	0.00	0.00	0.00	0.00	1947.67	1399.67	3347.34	
4	Bhadrak	35.61	35.61	0.00	0.00	737.32	737.32	84.02	54.42	55.00	0.00	0.00	0.00	0.00	0.00	911.95	827.35	1739.29	
5	Bolangir	35.40	35.40	0.00	0.00	1468.35	1423.85	495.26	110.46	605.00	440.00	0.00	0.00	0.00	0.00	2604.01	2009.71	4613.72	
6	Boudh	0.00	20.00	0.00	0.00	184.20	184.20	50.88	50.88	401.50	275.00	0.00	0.00	0.00	0.00	636.58	530.08	1166.66	
7	Cuttack	0.00	0.00	0.00	0.00	635.88	635.88	27.59	27.59	165.00	165.00	0.00	0.00	0.00	0.00	828.47	828.47	1656.94	
8	Deogarh	0.00	0.00	0.00	0.00	302.50	302.50	72.98	0.00	220.00	275.00	0.00	0.00	0.00	0.00	595.48	577.50	1172.98	
9	Dhenkanal	0.00	0.00	0.00	0.00	525.21	525.21	52.42	52.42	0.00	0.00	0.00	0.00	0.00	0.00	577.63	577.63	1155.25	
10	Gajapati	0.00	0.00	0.00	0.00	670.02	670.02	109.08	109.08	0.00	0.00	0.00	0.00	0.00	0.00	779.10	779.10	1558.20	
11	Ganjam	0.00	0.00	0.00	0.00	493.00	493.00	0.00	0.00	559.28	440.00	0.00	0.00	0.00	0.00	1052.28	933.00	1985.28	
12	Jagatsinghpur	20.00	0.00	0.00	0.00	986.00	986.00	0.00	0.00	770.00	440.00	0.00	0.00	0.00	0.00	1776.00	1426.00	3202.00	
13	Jajpur	20.00	0.00	0.00	0.00	60.50	60.50	0.00	0.00	0.00	0.00	0.00	0.00	0.00	0.00	80.50	60.50	141.00	
14	Jharsuguda	4.19	0.00	0.00	0.00	0.00	0.00	0.00	0.00	330.00	275.00	0.00	0.00	0.00	0.00	334.19	275.00	609.19	
15	Kalahandi	0.00	0.00	0.00	0.00	1162.72	1162.72	203.50	55.50	605.00	440.00	0.00	0.00	0.00	0.00	1971.22	1658.22	3629.43	
16	Kandhamal	35.71	35.71	0.00	0.00	573.20	573.20	233.59	55.99	660.00	385.00	0.00	0.00	0.00	0.00	1502.49	1049.89	2552.38	
17	Kendrapara	66.60	0.00	0.00	0.00	231.09	231.09	0.00	0.00	440.00	440.00	0.00	0.00	0.00	0.00	737.69	671.09	1408.78	
18	Keonjhar	0.00	0.00	0.00	0.00	493.00	493.00	0.00	0.00	550.00	550.00	0.00	0.00	0.00	0.00	1043.00	1043.00	2086.00	
19	Khurda	59.97	59.97	0.00	0.00	539.30	539.30	0.00	0.00	495.00	495.00	0.00	0.00	0.00	0.00	1094.27	1094.27	2188.54	
20	Koraput	0.00	0.00	0.00	0.00	953.29	953.29	120.00	0.00	110.00	165.00	0.00	0.00	0.00	0.00	1183.29	1118.29	2301.57	
21	Malkanagiri	0.00	0.00	0.00	0.00	863.19	863.19	52.54	52.54	605.00	440.00	0.00	0.00	0.00	0.00	1520.73	1355.73	2876.45	
22	Mayurbhanj	0.00	0.00	1572.00	1572.00	1389.45	1369.28	131.00	112.25	298.00	220.00	0.00	0.00	0.00	0.00	3390.45	3273.53	6663.98	
23	Nawarangpur	0.00	0.00	0.00	0.00	585.78	585.78	364.17	45.35	440.00	605.00	0.00	0.00	0.00	0.00	1389.94	1236.12	2626.06	
24	Nayagarh	0.00	0.00	0.00	0.00	187.50	187.50	314.12	136.52	385.00	550.00	0.00	0.00	0.00	0.00	886.62	874.02	1760.63	
25	Nuapada	0.00	20.00	0.00	0.00	180.39	180.39	27.83	27.83	220.00	165.00	0.00	0.00	0.00	0.00	428.22	393.22	821.43	
26	Puri	0.00	0.00	0.00	0.00	656.32	656.32	0.00	0.00	660.00	495.00	0.00	0.00	0.00	0.00	1316.32	1151.32	2467.64	
27	Rayagada	0.00	0.00	0.00	0.00	256.65	256.65	42.41	0.00	550.00	495.00	0.00	0.00	0.00	0.00	849.06	751.65	1600.71	
28	Sambalpur	6.00	20.00	1572.00	1572.00	493.00	493.00	82.20	82.20	660.00	715.00	0.00	0.00	0.00	0.00	2813.20	2882.20	5695.39	
29	Sonepur	0.00	0.00	0.00	0.00	680.14	680.14	400.40	193.20	567.00	495.00	0.00	0.00	0.00	0.00	1647.54	1368.34	3015.88	
30	Sundargarh	0.00	20.00	0.00	0.00	493.00	493.00	0.00	0.00	385.00	660.00	0.00	0.00	0.00	0.00	878.00	1173.00	2051.00	
31	Capital Hospital, BBSR	0.00	0.00	0.00	0.00	0.00	0.00	0.00	0.00	0.00	0.00	0.00	0.00	0.00	0.00	0.00	0.00	0.00	
32	RGH, Rourkella	0.00	0.00	0.00	0.00	0.00	0.00	0.00	0.00	0.00	0.00	0.00	0.00	0.00	0.00	0.00	0.00	0.00	
33	SCB MCH, Cuttack	0.00	0.00	0.00	0.00	0.00	0.00	0.00	0.00	0.00	0.00	30.00	0.00	0.00	0.00	30.00	0.00	30.00	
34	MKCG, MCH Berhampur	0.00	0.00	0.00	0.00	0.00	0.00	0.00	0.00	0.00	0.00	30.00	0.00	0.00	0.00	30.00	0.00	30.00	
35	PRM MCH, Mayurbhanj	0.00	0.00	0.00	0.00	0.00	0.00	0.00	0.00	0.00	0.00	30.00	0.00	0.00	0.00	30.00	0.00	30.00	
36	State	0.00	0.00	0.00	0.00	0.00	0.00	0.00	0.00	0.00	0.00	0.00	0.00	1000.00	1000.00	1000.00	1000.00	2000.00	
	Total	283.48	246.69	3144.00	3144.00	17849.21	17784.54	3196.21	1468.85	12458.66	10560.00	90.00	0.00	1000.00	1000.00	38021.55	34204.07	72225.62	

Status of Sub Centre Building

Sl No	District	No. of approved SC		SC Approved under different sources	Appropval under		Remarks
		Existing	New		NHM PIP 2024-26	PM-ABHIM/ XV-FC	
1	Anugul	166	68	121	9	-	Approval Panding, District to take action on this only after receiving due approval from MD, NHM
2	Baleshwar	275	110	148	19	-	
3	Bargarh	204	66	107	18	-	
4	Bhadrak	178	55	96	1	-	
5	Balangir	226	103	152	19	-	
6	Boudh	67	12	38	9	-	
7	Cuttack	332	88	181	6	-	
8	Deogarh	42	28	49	9	-	
9	Dhenkanal	167	52	106		-	
10	Gajapati	136	32	63		-	
11	Ganjam	460	104	252	17	-	
12	Jagatsinghapur	189	42	109	22	-	
13	Jajapur	260	77	200		-	
14	Jharsuguda	66	17	32	11	-	
15	Kalahandi	242	82	140	19	-	
16	Kandhamal	172	19	78	19	-	
17	Kendrapara	227	48	91	16	-	
18	Kendujhar	351	33	123	20	-	
19	Khordha	202	28	90	18	-	
20	Koraput	307	14	102	5	-	
21	Malkangiri	158	6	40	19	-	
22	Mayurbhanj	589	23	240	8	-	
23	Nabarangpur	289	4	22	19	-	
24	Nayagarh	166	47	99	17	-	
25	Nuapada	95	40	66	7	-	
26	Puri	241	65	107	21	-	
27	Rayagada	235	11	68	19	-	
28	Sambalpur	167	19	60	25	-	
29	Sonepur	89	27	37	18	-	
30	Sundargarh	390	18	123	19	-	
Total		6688	1338	3140	409	0	

D. B. G.
15/3/2024

Civil Annexure (for New Works) - 2024-26

Sl. No.	Name of the District	Name of the Block	Name of the Facility	Type of the Facility	Whether land is available- (Y/N)	Proposed area of construction (Sq Ft.)	Total Project Cost (in Rs. Lakhs)	Amount Approved for (Rs in Lakhs)		Remarks
								2024-25	2025-26	
1	Angul	R.K.Nagar	Badagovindapur	SC	Y	3000	55	55		Approval Pending, District to take action on this only after receiving due approval from MD, NHM
2	Angul	Kaniha	Badagunduri	SC	Y	3000	55	55		
3	Angul	Banarpal	Badakerjang	SC	Y	3000	55	55		
4	Angul	Kaniha	Bajrakote	SC	Y	3000	55		55	
5	Angul	Talcher	Dharampur	SC	Y	3000	55		55	
6	Angul	Athamallik	Kaintragarh	SC	Y	3000	55		55	
7	Angul	R.K.Nagar	Persumal	SC	Y	3000	55		55	
8	Angul	Angul	Shradhapur B	SC	Y	3000	55	55		
9	Angul	Athamallik	Thakurgharh	SC	Y	3000	55	55		
10	Bolangir	Deogaon	Arjunpur	SC	Y	1800	55	55		
11	Bolangir	Turekela	Badbanki	SC	Y	1800	55	55		
12	Bolangir	Khaprakhhol	Bagmunda	SC	Y	1800	55	55		
13	Bolangir	Deogaon	Bandhpara	SC	Y	1800	55	55		
14	Bolangir	Titilagarh	Banjipadar	SC	Y	1800	55	55		
15	Bolangir	Loisingha	Budhipadar	SC	Y	1800	55	55		
16	Bolangir	Muribahal	Chalki	SC	Y	1800	55	55		
17	Bolangir	Bangomunda	Chandotora	SC	Y	1800	55		55	
18	Bolangir	Turekela	Chaulsukha	SC	Y	1800	55		55	
19	Bolangir	Patnagarh	Gangasagar	SC	Y	1800	55		55	
20	Bolangir	Patnagarh	Jhankarpali	SC	Y	1800	55		55	
21	Bolangir	Bangomunda	Jharial	SC	Y	1800	55		55	
22	Bolangir	Turekela	Jharni	SC	Y	1800	55		55	
23	Bolangir	Saintala	Kandhkelgaon	SC	Y	1800	55	55		
24	Bolangir	Belpada	Kanut	SC	Y	1800	55	55		
25	Bolangir	Saintala	Karamtala	SC	Y	1800	55	55		
26	Bolangir	Bangomunda	Khaira	SC	Y	1800	55	55		
27	Bolangir	Khaprakhhol	Khaprakhhol	SC	Y	1800	55		55	
28	Bolangir	Titilagarh	Kursud	SC	Y	1800	55		55	
29	Balasore	Bhogarai	Alalbindha	SC	N	1150	55	55		
30	Balasore	Baliapal	Asti	SC	N	1150	55		55	
31	Balasore	Jaleswar	Baradiha SC	SC	N	1150	55		55	
32	Balasore	Jaleswar	Bartana SC	SC	N	1150	55	55		
33	Balasore	Remuna	Bhuinpada	SC	N	1100	55		55	
34	Balasore	Baliapal	Chaumukh	SC	N	1150	55	55		
35	Balasore	Bhogarai	Dehurda	SC	N	1150	55	55		
36	Balasore	Remuna	Durgadevi	SC	N	1150	55		55	
37	Balasore	Bhogarai	Fulbani	SC	N	1150	55		55	

D. B. Singh
15/3/2024

Civil Annexure (for New Works) - 2024-26

Sl. No.	Name of the District	Name of the Block	Name of the Facility	Type of the Facility	Whether land is available- (Y/N)	Proposed area of construction (Sq Ft.)	Total Project Cost (in Rs. Lakhs)	Amount Approved for (Rs in Lakhs)		Remarks
								2024-25	2025-26	
38	Balasore	Bhogarai	Kalehi	SC	N	1150	55	55		Approval Pending, District to take action on this only after receiving due approval from MD, NHM
39	Balasore	Simulia	Khirkona	SC	Y	1200	55	55		
40	Balasore	Bhogarai	Kusuda	SC	N	1150	55	55		
41	Balasore	Remuna	Makanda	SC	N	1100	55		55	
42	Balasore	Soro	Mangalpur	SC	N	1200	55	55		
43	Balasore	Bhogarai	Mohagab	SC	N	1150	55	55		
44	Balasore	Bhogarai	Nahara	SC	N	1150	55	55		
45	Balasore	Bhogarai	Putina	SC	N	1150	55	55		
46	Balasore	Bhogarai	Rankotha	SC	N	1150	55		55	
47	Balasore	Baliapal	Ratai	SC	N	1150	55		55	
48	Baragarh	Ambabhona	SC Ambabhona	SC	Y	1149	55	55		
49	Baragarh	Ambabhona	SC Dunguri	SC	Y	1149	55	55		
50	Baragarh	Bheden	SC Gandturm	SC	Y	1149	55	55		
51	Baragarh	Padampur	SC Ghanamal	SC	Y	1149	55	55		
52	Baragarh	Attabira	SC Janhapada	SC	Y	1149	55	55		
53	Baragarh	Paikmal	SC Jhitiki	SC	Y	1149	55	55		
54	Baragarh	Attabira	SC Kadobahal	SC	Y	1149	55	55		
55	Baragarh	Bhatli	SC Kamgaon	SC	Y	1149	55	55		
56	Baragarh	Bijepur	SC Kharmunda	SC	Y	1149	55	55		
57	Baragarh	Bargarh	SC Khuntpali	SC	Y	1149	55	55		
58	Baragarh	Barpali	SC Kumbhari	SC	Y	1149	55		55	
59	Baragarh	Ambabhona	SC Lakhanpur	SC	Y	1149	55		55	
60	Baragarh	Attabira	SC Larambha	SC	Y	1149	55		55	
61	Baragarh	Jharbandh	SC Laudiidhara	SC	Y	1149	55	55		
62	Baragarh	Padampur	SC Luharpalii	SC	Y	1149	55	55	0	
63	Baragarh	Attabira	SC Paharsirgida	SC	Y	1149	55		55	
64	Baragarh	Sohela	SC Panimora	SC	Y	1149	55		55	
65	Baragarh	Bheden	SC Remunda	SC	Y	1149	55	55	0	
66	Bhadrak	Bhandaripokhari	SC Akhuapada	SC	Y	3500	55	55		
67	Boudh	Harbhanga	Adenigarh	SC	Y	1148	55	55		
68	Boudh	Boudh	Badhigaon	SC	Y	1148	55	55		
69	Boudh	Kantamal	Bargochha	SC	Y	1148	55		55	
70	Boudh	Harbhanga	Charichak	SC	Y	1148	55		55	
71	Boudh	Boudh	Gochhapada	SC	Y	1148	55		55	
72	Boudh	Harbhanga	Harbhanga	SC	Y	1148	55		55	
73	Boudh	Kantamal	Kantamal	SC	Y	1148	55		55	
74	Boudh	Boudh	Rugudikanpa	SC	Y	1148	55	55		
75	Boudh	Boudh	Tilpanga	SC	Y	1148	55	55		

2.2/4
15/3/2024



Civil Annexure (for New Works) - 2024-26

Sl. No.	Name of the District	Name of the Block	Name of the Facility	Type of the Facility	Whether land is available- (Y/N)	Proposed area of construction (Sq Ft.)	Total Project Cost (in Rs. Lakhs)	Amount Approved for (Rs in Lakhs)		Remarks
								2024-25	2025-26	
76	Cuttack	Tigiria	Bindhanima	SC	Y	1050	55		55	Approval Pending, District to take action on this only after receiving due approval from MD, NHM
77	Cuttack	Narasinghpur	Ekdal	SC	Y	1050	55		55	
78	Cuttack	Baramba	Gopinathpur	SC	Y	1050	55		55	
79	Cuttack	Badamba	Jhajia	SC	Y	1050	55	55		
80	Cuttack	Badamba	Maniabandha	SC	Y	1050	55	55		
81	Cuttack	Narasinghpur	Narsinghpur	SC	Y	1050	55	55		
82	Deogarh	Tileibani	Badchhapal	SC	Y	4500	55	55		
83	Deogarh	Barkote	Barkote	SC	N	4500	55	55		
84	Deogarh	Barkote	Basalai	SC	Y	4500	55	55		
85	Deogarh	Reamal	Chadheimara	SC	Y	4500	55	55		
86	Deogarh	Reamal	Chhatabar	SC	Y	4500	55		55	
87	Deogarh	Tileibani	Dimrikuda	SC	Y	4500	55		55	
88	Deogarh	Barkote	Kaliaapal	SC	N	4500	55		55	
89	Deogarh	Tileibani	Kendeijuri	SC	Y	4500	55		55	
90	Deogarh	Reamal	Rengalbeda	SC	Y	4500	55		55	
91	Ganjam	Buguda	A.Karadabadi	SC	N	1200	55		55	
92	Ganjam	Purusottampur	B.Baragaon	SC	N	1200	55		55	
93	Ganjam	Rangeilunda	Badakushasthali	SC	Y	1200	55		55	
94	Ganjam	Purusottampur	Baghala	SC	Y	1200	55		55	
95	Ganjam	Hinjilicut	Belagam	SC	N	1200	55	55		
96	Ganjam	Patrapur	Buratala	SC	N	1200	55	55		
97	Ganjam	Hinjilicut	Burupada	SC	N	1200	55	55		
98	Ganjam	Sheragada	Gothagam	SC	N	1200	55	55		
99	Ganjam	Kukudakhandi	Hugulapata	SC	N	1200	55	55		
100	Ganjam	Patrapur	Jarada	SC	N	1200	55	55		
101	Ganjam	Sorada	Kulangi	SC	N	1200	55		55	
102	Ganjam	Sanakhemundi	Moulabhanja	SC	N	1200	55		55	
103	Ganjam	Ganjam	Palanga	SC	N	1200	55		55	
104	Ganjam	Sanakhemundi	Patiguda	SC	N	1200	55		55	
105	Ganjam	Purusottampur	Raipur	SC	N	1200	55	55		
106	Ganjam	Dharakote	Saba	SC	Y	1200	55	55	0	
107	Ganjam	Chikiti	Surola	SC	N	1200	55	55		
108	Jagatsinghpur	Biridi	Arana SC	SC	Y	1150	55	55		
109	Jagatsinghpur	Kujanga	Atharabanki	SC	N	1150	55		55	
110	Jagatsinghpur	Raghunathpur	Babujanga	SC	Y	1150	55		55	
111	Jagatsinghpur	Balikuda	Balikuda_Mc	SC	Y	1150	55		55	
112	Jagatsinghpur	Balikuda	Barmundali SC	SC	Y	1150	55		55	
113	Jagatsinghpur	Naugaon	Derik SC	SC	Y	1150	55		55	

15/3/2024



Civil Annexure (for New Works) - 2024-26

Sl. No.	Name of the District	Name of the Block	Name of the Facility	Type of the Facility	Whether land is available- (Y/N)	Proposed area of construction (Sq Ft.)	Total Project Cost (in Rs. Lakhs)	Amount Approved for (Rs in Lakhs)		Remarks
								2024-25	2025-26	
114	Jagatsinghpur	Erasama	Erasama MC	SC	Y	1150	55	55		Approval Pending, District to take action on this only after receiving due approval from MD, NHM
115	Jagatsinghpur	Kujanga	Hansura	SC	Y	1150	55	55		
116	Jagatsinghpur	Tirtol	Kanakpur	SC	Y	1150	55	55		
117	Jagatsinghpur	Tirtol	Kanimul	SC	Y	1150	55	55		
118	Jagatsinghpur	Tirtol	Kolara	SC	Y	1150	55	55		
119	Jagatsinghpur	Tirtol	Krishnandapaur	SC	Y	1150	55	55		
120	Jagatsinghpur	Kujanga	Kujanga MC	SC	Y	1150	55	55		
121	Jagatsinghpur	Balikuda	Machhagaon SC	SC	Y	1150	55	55		
122	Jagatsinghpur	Jagatsinghpur	Mandasahi_Mc	SC		1150	55	55		
123	Jagatsinghpur	Tirtol	Manijanga MC	SC	Y	1150	55	55		
124	Jagatsinghpur	Jagatsinghpur	mundio	SC		1150	55	55		
125	Jagatsinghpur	Kujanga	Neherubangla	SC	Y	1150	55	55		
126	Jagatsinghpur	Erasama	Nuadhi	SC	Y	1150	55	55		
127	Jagatsinghpur	Naugaon	Nuagaon16 SC	SC	Y	1150	55		55	
128	Jagatsinghpur	Kujanga	Nuagarh	SC	Y	1150	55		55	
129	Jagatsinghpur	Erasama	Olara	SC	Y	1150	55		55	
130	Jharsuguda	Kirmira	Arda SC	SC	Y	1150	55	55		
131	Jharsuguda	Kirmira	Bhimjore SC	SC	Y	1150	55	55		
132	Jharsuguda	Kirmira	Chandrapur SC	SC	Y	1150	55	55		
133	Jharsuguda	Kirmira	Kadobahal SC	SC	Y	1150	55	55		
134	Jharsuguda	Kirmira	Laikera SC	SC	Y	1150	55	55		
135	Jharsuguda	Jharsuguda	Hirma SC	SC	Y	1150	55	55		
136	Jharsuguda	Jharsuguda	Marakuta SC	SC	Y	1150	55		55	
137	Jharsuguda	Lakhanpur	Pandri SC	SC	Y	1150	55		55	
138	Jharsuguda	Lakhanpur	Kirithmal SC	SC	Y	1150	55		55	
139	Jharsuguda	Lakhanpur	Tilia SC	SC	Y	1150	55		55	
140	Jharsuguda	Lakhanpur	Sarandamal SC	SC	Y	1150	55		55	
141	Kalahandi	Kesinga	Amath	SC	Y	1148.8	55	55		
142	Kalahandi	Junagarh	Atigaon	SC	Y	1148.8	55	55		
143	Kalahandi	Th.Rampur	Badchatrang	SC	Y	1148.8	55	55		
144	Kalahandi	Jaipatna	Badtemri	SC	Y	1148.8	55	55		
145	Kalahandi	Th.Rampur	Balisara	SC	Y	1148.8	55	55		
146	Kalahandi	Kalampur	Bankapala	SC	Y	1148.8	55		55	
147	Kalahandi	Jaipatna	Bhairipali	SC	Y	1148.8	55		55	
148	Kalahandi	Lanjigarh	Bhatangpadar	SC	Y	1148.8	55		55	
149	Kalahandi	Kalampur	Bijmara	SC	Y	1148.8	55		55	
150	Kalahandi	Bhawanipatna	Chahagaon	SC	Y	1148.8	55		55	
151	Kalahandi	Bhawanipatna	Chheliamal	SC	Y	1148.8	55		55	

2.2/4
15/3/2024



Civil Annexure (for New Works) - 2024-26

Sl. No.	Name of the District	Name of the Block	Name of the Facility	Type of the Facility	Whether land is available- (Y/N)	Proposed area of construction (Sq Ft.)	Total Project Cost (in Rs. Lakhs)	Amount Approved for (Rs in Lakhs)		Remarks
								2024-25	2025-26	
152	Kalahandi	M.Rampur	Dam Kar lakhunta	SC	Y	1148.8	55	55		Approval Pending, District to take action on this only after receiving due approval from MD, NHM
153	Kalahandi	Golamunda	Dasapur	SC	Y	1148.8	55	55		
154	Kalahandi	Bhawanipatna	Gudalipaar	SC	Y	1148.8	55	55		
155	Kalahandi	Lanjigarh	Kankutru	SC	Y	1148.8	55	55		
156	Kalahandi	Kesinga	Kerokuda	SC	Y	1148.8	55	55		
157	Kalahandi	Kesinga	Kikia	SC	Y	1148.8	55		55	
158	Kalahandi	Lanjigarh	Malipada	SC	Y	1148.8	55		55	
159	Kalahandi	Lanjigarh	Musanal	SC	Y	1148.8	55	55		
160	Kandhamal	Tumudibandha	Sirla	SC	Y	3000	55	55	0	
161	Kandhamal	K.Nuagaon	Baligeda	SC	Y	3000	55	0	55	
162	Kandhamal	Chakapada	Baradakhole	SC	Y	3000	55	55	0	
163	Kandhamal	Phiringia	Bhrungijodi	SC	Y	3000	55	55	0	
164	Kandhamal	Daringbadi	Kundupanga	SC	Y	3000	55	0	55	
165	Kandhamal	Balliguda	Kutikia	SC	Y	3000	55	55	0	
166	Kandhamal	Balliguda	Landagaon	SC	Y	3000	55	55	0	
167	Kandhamal	G.Udayagiri	Malikpodi	SC	Y	3000	55	0	55	
168	Kandhamal	K.Nuagaon	Badeketa	SC	Y	3000	55	0	55	
169	Kandhamal	Phiringia	Balandapada	SC	Y	3000	55	0	55	
170	Kandhamal	Daringbadi	Bamuigaon	SC	Y	3000	55	55	0	
171	Kandhamal	Chakapada	Bapilmendi-L	SC	Y	3000	55	55	0	
172	Kandhamal	Balliguda	Bataguda	SC	Y	3000	55	55	0	
173	Kandhamal	Chakapada	Beheragaon	SC	Y	3000	55	55	0	
174	Kandhamal	Tumudibandha	Bhandarangi	SC	Y	3000	55	55	0	
175	Kandhamal	Tumudibandha	Bilamala	SC	Y	3000	55	0	55	
176	Kandhamal	Tikabali	Burbinaju	SC	Y	3000	55	55	0	
177	Kandhamal	Chakapada	Chakapada	SC	Y	3000	55	55	0	
178	Kandhamal	Raikia	Dadingia	SC	Y	3000	55	0	55	
179	Kendrapara	Kendrapara	Balia	SC	Y	1300	55	55		
180	Kendrapara	Pattamundai	Andra	SC	Y	1300	55	55		
181	Kendrapara	Derabish	Baliabibhutipada	SC	Y	1300	55		55	
182	Kendrapara	Marshaghai	Bandhakata	SC	Y	1300	55		55	
183	Kendrapara	Mahakalapada	Barkanda	SC	Y	1300	55		55	
184	Kendrapara	Derabish	Danpur	SC	Y	1300	55		55	
185	Kendrapara	Kendrapara	Dhumat	SC	Y	1300	55	55		
186	Kendrapara	Marshaghai	Dumuka	SC	Y	1300	55	55		
187	Kendrapara	Kendrapara	Kalapada	SC	Y	1300	55		55	
188	Kendrapara	Mahakalapada	Kalatunga	SC	Y	1300	55	55		
189	Kendrapara	Marshaghai	Karilopatna	SC	Y	1300	55	55		

15/3/2024




Civil Annexure (for New Works) - 2024-26

Sl. No.	Name of the District	Name of the Block	Name of the Facility	Type of the Facility	Whether land is available- (Y/N)	Proposed area of construction (Sq Ft.)	Total Project Cost (in Rs. Lakhs)	Amount Approved for (Rs in Lakhs)		Remarks
								2024-25	2025-26	
190	Kendrapara	Derabish	Raghudeipur	SC	Y	1300	55		55	Approval Pending, District to take action on this only after receiving due approval from MD, NHM
191	Kendrapara	Derabish	Santhapura	SC	Y	1300	55		55	
192	Kendrapara	Garadapur	Talakusuma	SC	Y	1300	55		55	
193	Kendrapara	Mahakalapada	Tarapada	SC	Y	1300	55	55		
194	Kendrapara	Derabish	Tripuraripur	SC	Y	1300	55	55		
195	Keonjhar	Sadar	Jharbelda	SC	Y	3000	55	55	0	
196	Keonjhar	Sadar	Bodapalasa	SC	Y	3000	55	0	55	
197	Keonjhar	Harichandanpur	SC Badapalaspal	SC	Y	3000	55	55	0	
198	Keonjhar	Harichandanpur	SC Budhakhamana	SC	Y	3000	55	55	0	
199	Keonjhar	Harichandanpur	SC Dhagotho	SC	Y	3000	55	55	0	
200	Keonjhar	Harichandanpur	SC Gaunighasa	SC	Y	3000	55	0	55	
201	Keonjhar	Ghasipura	SC GB Goda	SC	Y	3000	55	55	0	
202	Keonjhar	Jhumpura	SC Gumura	SC	Y	3000	55	55	0	
203	Keonjhar	Joda	SC Jalahari	SC	Y	3000	55		55	
204	Keonjhar	Jhumpura	SC Khuntapada	SC	Y	3000	55		55	
205	Keonjhar	Banspal	SC Kumundi	SC	Y	3000	55		55	
206	Keonjhar	Hatadihi	SC Orali	SC	Y	3000	55	55	0	
207	Keonjhar	Harichandanpur	SC Pitapiti	SC	Y	3000	55	55	0	
208	Keonjhar	Telkoi	SC Raisuan	SC	Y	3000	55		55	
209	Keonjhar	Joda	SC Rugudi	SC	Y	3000	55		55	
210	Keonjhar	Ghasipura	SC Saladei	SC	Y	3000	55		55	
211	Keonjhar	Telkoi	SC Sibanarayanpurguda	SC	Y	3000	55		55	
212	Keonjhar	Harichandanpur	SC Tambahara	SC	Y	3000	55		55	
213	Keonjhar	Champua	SC Ucchabali	SC	Y	3000	55	55	0	
214	Keonjhar	Sadar	Sirisipal	SC	Y	3000	55	55	0	
215	Khurda	Tangi	Achyutpur SC	SC	Y	3000	55		55	
216	Khurda	Bolagarh	Arakhapali SC	SC	Y	3000	55	55		
217	Khurda	Chilika	Badakul SC	SC	Y	3000	55	55		
218	Khurda	Balianta	Balakati_Mc SC	SC	Y	3000	55	55		
219	Khurda	Balipatna	Balipatna_Mc SC	SC	Y	3000	55		55	
220	Khurda	Chilika	Balugaon MC	SC	Y	3000	55		55	
221	Khurda	Bolagarh	Bankoi_Mc SC	SC	Y	3000	55	55		
222	Khurda	Banapur	Bhimpur SC	SC	Y	3000	55	55		
223	Khurda	Balianta	Bhingarpur SC	SC	Y	3000	55		55	
224	Khurda	Bolagarh	Bolagarh SC	SC	Y	3000	55		55	
225	Khurda	Chilika	Chasangara SC	SC	Y	3000	55	55		
226	Khurda	Chilika	Haripur SC	SC	Y	3000	55		55	
227	Khurda	Khurda	Kaipadar SC	SC	Y	3000	55		55	

15/3/2024

Civil Annexure (for New Works) - 2024-26

Sl. No.	Name of the District	Name of the Block	Name of the Facility	Type of the Facility	Whether land is available- (Y/N)	Proposed area of construction (Sq Ft.)	Total Project Cost (in Rs. Lakhs)	Amount Approved for (Rs in Lakhs)		Remarks
								2024-25	2025-26	
228	Khurda	Bhubaneswar	Kalyanpur SC	SC	Y	3000	55	55		Approval Pending, District to take action on this only after receiving due approval from MD, NHM
229	Khurda	Tangi	Lalitpatpur SC	SC	Y	3000	55	55		
230	Khurda	Bhubaneswar	Mendhasal_Mc SC	SC	Y	3000	55		55	
231	Khurda	Banapur	Nandapur SC	SC	Y	3000	55	55		
232	Khurda	Khurda	Narangarh SC	SC	Y	3000	55		55	
233	Koraput	Semiliguda	Aligaon	sc	Y	2000	55		55	
234	Koraput	Borigumma	Bsingpur	sc	Y	2000	55		55	
235	Koraput	Bandhugaon	Kaberibadi	SC	Y	2000	55	55	0	
236	Koraput	Laxmipur	Laxmipur	sc	Y	2000	55		55	
237	Koraput	Bandhugaon	Nilabadi	SC	Y	2000	55	55	0	
238	Malkanagiri	Malkangiri	SC B.L Pur	SC	Y	2100	55	55		
239	Malkanagiri	Mathili	SC Bhejaguda	SC	Y	2100	55	55		
240	Malkanagiri	Korukonda	SC Challanguda	SC	Y	2100	55	55		
241	Malkanagiri	Mathili	SC Chaulmendi	SC	Y	2100	55	55		
242	Malkanagiri	Mathili	SC Dalpatiguda	SC	Y	2100	55	55		
243	Malkanagiri	Mathili	SC Dhungiaput	SC	Y	2100	55	55		
244	Malkanagiri	Malkangiri	SC Goudaguda	SC	Y	2100	55		55	
245	Malkanagiri	Khairput	SC Kadamguda	SC	Y	2100	55		55	
246	Malkanagiri	Mathili	SC Kaliaguda	SC	Y	2100	55		55	
247	Malkanagiri	Mathili	SC Korapalli	SC	Y	2100	55		55	
248	Malkanagiri	Khairput	SC Kunmarput	SC	Y	2100	55		55	
249	Malkanagiri	Korukonda	SC M.V.-109	SC	Y	2100	55	55		
250	Malkanagiri	Malkangiri	SC M.V-92	SC	Y	2100	55	55		
251	Malkanagiri	Kalimela	SC Manyamkonda	SC	Y	2100	55	55		
252	Malkanagiri	Podia	SC Materu	SC	Y	2100	55	55		
253	Malkanagiri	Podia	SC Motu	SC	Y	2100	55	55		
254	Malkanagiri	Khairput	SC Muduliguda	SC	Y	2100	55		55	
255	Malkanagiri	K.Gumma	SC Muduliguda	SC	Y	2100	55		55	
256	Malkanagiri	K.Gumma	SC Naliguda	SC	Y	2100	55		55	
257	Mayurbhanj	Khunta	Badapather	SC	Y	1200Sqft	55	55		
258	Mayurbhanj	Khunta	Bahanada	SC	Y	1200Sqft	55	55		
259	Mayurbhanj	Khunta	Dhanapana	SC	Y	1200Sqft	55		55	
260	Mayurbhanj	Khunta	Dhanghera	SC	Y	1200Sqft	55		55	
261	Mayurbhanj	Kaptipada	Katuria	SC	Y	1200.00 Sqft	55		55	
262	Mayurbhanj	Khunta	Mahuldihi	SC	Y	1200Sqft	55		55	
263	Mayurbhanj	Khunta	Tikerpada	SC	Y	1200Sqft	55	55		
264	Mayurbhanj	G.B Nager	Vandagaon	SC	Y	1200Sqft	55	55		
265	Nawarangpur	tentulikhunti	Amlabhata	Sc	Y	1150	55	55		


 15/3/2024

Civil Annexure (for New Works) - 2024-26

Sl. No.	Name of the District	Name of the Block	Name of the Facility	Type of the Facility	Whether land is available- (Y/N)	Proposed area of construction (Sq Ft.)	Total Project Cost (in Rs. Lakhs)	Amount Approved for (Rs in Lakhs)		Remarks
								2024-25	2025-26	
266	Nawarangpur	Chandahandi	Anabeda	SC	Y	1150	55	55		Approval Pending, District to take action on this only after receiving due approval from MD, NHM
267	Nawarangpur	Tentulikhunti	Anchalaguma	SC	Y	1150	55		55	
268	Nawarangpur	Kosagumuda	Asanga	SC	Y	1150	55	55		
269	Nawarangpur	Kosagumuda	Bada-amada	SC	Y	1150	55		55	
270	Nawarangpur	Umerkote	Bada-bharandi	SC	Y	1150	55	55		
271	Nawarangpur	Umerkote	Bakada	SC	Y	1150	55		55	
272	Nawarangpur	Sanomosigam	Basini	Sc	Y	1150	55		55	
273	Nawarangpur	Chandahandi	Beheramunda	SC	Y	1150	55		55	
274	Nawarangpur	Jharigam	Belgam	SC	Y	1150	55	55		
275	Nawarangpur	Papadahandi	Biriguda	SC	Y	1150	55		55	
276	Nawarangpur	Umerkote	Chachanbeda	SC	Y	1150	55		55	
277	Nawarangpur	Chandahandi	Chandahandi	SC	Y	1150	55		55	
278	Nawarangpur	Sanomosigam	Chatahandi	Sc	Y	1150	55	55		
279	Nawarangpur	Dabugam	Dabugam	SC	Y	1150	55	55		
280	Nawarangpur	Chandahandi	Dalabeda	SC	Y	1150	55	55		
281	Nawarangpur	Nandahandi	Dangarbheja	SC	Y	1150	55		55	
282	Nawarangpur	Jharigam	Deulakana	SC	Y	1150	55		55	
283	Nawarangpur	Jharigam	Dhodra	SC	Y	1150	55		55	
284	Nayagarh	Odagaon	sc Badagorada	SC	Y	4000	55	55		
285	Nayagarh	Gania	sc Badasilinga	SC	Y	5000	55		55	
286	Nayagarh	Nuagaon	sc Balandia	SC	Y	6000	55		55	
287	Nayagarh	Nayagarh	sc Baunsiapada	SC	Y	5000	55	55		
288	Nayagarh	Nuagaon	sc Beruanbari	SC	Y	5000	55	55		
289	Nayagarh	Ranpur	sc Brajarajpur	SC	Y	3500	55	55		
290	Nayagarh	Gania	sc Gania MC	SC	Y	4000	55	55		
291	Nayagarh	Daspalla	sc Ghugudipada	SC	Y	5000	55	55		
292	Nayagarh	Daspalla	sc Golahandi	SC	Y	3500	55	55		
293	Nayagarh	Odagaon	sc Goudaput	SC	Y	3500	55		55	
294	Nayagarh	Khandapada	sc J. Prasad	SC	Y	3500	55		55	
295	Nayagarh	Bhapur	sc Kainfulia	SC	Y	4000	55		55	
296	Nayagarh	Odagaon	sc Kesapania	SC	Y	5000	55		55	
297	Nayagarh	Khandapada	sc Koska	SC	Y	4000	55		55	
298	Nayagarh	Khandapada	sc Laxmiprasad	SC	Y	5000	55		55	
299	Nayagarh	Ranpur	sc Majhiakhanda	SC	Y	4000	55		55	
300	Nayagarh	Bhapur	sc Marada	SC	Y	4000	55		55	
301	Nuapada	Khariar	SC-Badamaheswr	SC	Y	2500	55		55	
302	Nuapada	Nuapada	SC-Beltukuri	SC	Y	2500	55		55	
303	Nuapada	Komna	SC-Bhela	SC	Y	2500	55	55		

2.2/4
15/3/2024

Civil Annexure (for New Works) - 2024-26

Sl. No.	Name of the District	Name of the Block	Name of the Facility	Type of the Facility	Whether land is available- (Y/N)	Proposed area of construction (Sq Ft.)	Total Project Cost (in Rs. Lakhs)	Amount Approved for (Rs in Lakhs)		Remarks
								2024-25	2025-26	
304	Nuapada	Sinapali	SC-Kendumunda	SC	Y	2500	55	55		Approval Pending, District to take action on this only after receiving due approval from MD, NHM
305	Nuapada	Khariar	SC-Kirkita	SC	Y	2500	55		55	
306	Nuapada	Khariar	SC-Lanji	SC	Y	2500	55	55		
307	Nuapada	Sinapali	SC-Makhapadar	SC	Y	2500	55	55		
308	Puri	Pipili	Binayakpur	SC	Y	2500	55	55		
309	Puri	Kakatpur	Amuniapatana	SC	Y	2500	55	55		
310	Puri	Astaranga	Astaranga	SC	Y	2500	55	55		
311	Puri	GOP	Balibasta	SC	Y	2500	55		55	
312	Puri	Kakatpur	Balidokan	SC	Y	2500	55		55	
313	Puri	Puri Sadar	Baliput	SC	N	2500	55		55	
314	Puri	GOP	Bedapur	SC	Y	2500	55		55	
315	Puri	GOP	Birtunga	SC	Y	2500	55		55	
316	Puri	Nimapara	Brahamakundi	SC	Y	2500	55	55		
317	Puri	Puri Sadar	Chalisibatia	SC	Y	2500	55	55		
318	Puri	Puri Sadar	Chandanpur	SC	N	2500	55		55	
319	Puri	GOP	Chhaitana	SC	Y	2500	55	55		
320	Puri	Krushnaprasad	Chilikanuapada	SC	Y	1148..81	55	55		
321	Puri	Delanga	Delanga	SC	N	2500	55		55	
322	Puri	satalyabadi	Gabakunda	SC	Y	2500	55		55	
323	Puri	GOP	Inchara	SC	Y	2500	55	55		
324	Puri	Delanga	Kalyanpur	SC	Y	2500	55	55		
325	Puri	Kanas	Kanas	SC	N	2500	55		55	
326	Puri	GOP	Konark	SC	Y	2500	55	55		
327	Puri	Kakatpur	Kurujanga	SC	Y	2500	55	55		
328	Puri	satalyabadi	Mahura	SC	Y	2500	55	55		
329	Rayagada	Ramanaguda	construction Parikhiti SC	sc	Y	6000	55		55	
330	Rayagada	Kasipur	Sub Centre Building at	SC	Y	6000	55	55		
331	Rayagada	K. Singpur	Sub Centre Building at	SC	Y	6000	55	55		
332	Rayagada	Rayagada	Sub Centre Building at	SC	Y	6000	55		55	
333	Rayagada	K. Singpur	Sub Centre Building at	SC	Y	6000	55		55	
334	Rayagada	K. Singpur	Sub Centre Building at	SC	Y	6000	55	55		
335	Rayagada	Muniguda	Sub Centre Building at	SC	Y	6000	55	55		
336	Rayagada	Kasipur	Sub Centre Building at	SC	Y	6000	55		55	
337	Rayagada	Gunupur	Sub Centre Building at	SC	Y	6000	55		55	
338	Rayagada	Padmapur	Sub Centre Building at	SC	Y	6000	55		55	
339	Rayagada	Kasipur	Sub Centre Building at	SC	Y	6000	55	55		
340	Rayagada	Kolnara	Sub Centre Building at	SC	Y	6000	55	55		
341	Rayagada	Kasipur	Sub Centre Building at	SC	Y	6000	55		55	

2.2/4
15/3/2024

Civil Annexure (for New Works) - 2024-26

Sl. No.	Name of the District	Name of the Block	Name of the Facility	Type of the Facility	Whether land is available- (Y/N)	Proposed area of construction (Sq Ft.)	Total Project Cost (in Rs. Lakhs)	Amount Approved for (Rs in Lakhs)		Remarks
								2024-25	2025-26	
342	Rayagada	Chandrapur	Sub Centre Building at	SC	Y	6000	55		55	Approval Pending, District to take action on this only after receiving due approval from MD, NHM
343	Rayagada	Bisamakatak	Sub Centre Building at	SC	Y	6000	55	55		
344	Rayagada	Ramanaguda	Sub Centre Building at	SC	Y	6000	55	55		
345	Rayagada	Bisamakatak	Sub Centre Building at	SC	Y	6000	55	55		
346	Rayagada	Gunupur	Sub Centre Building at	SC	Y	6000	55		55	
347	Rayagada	Chandrapur	Sub Centre Building at	SC	Y	6000	55	55		
348	Sambalpur	Dhankauda	SC A.Katapali	SC	N	2000	55		55	
349	Sambalpur	Jujumura	SC Badasahir	SC	N	2000	55		55	
350	Sambalpur	Dhankauda	SC Berhampura	SC	N	2000	55		55	
351	Sambalpur	Jamankira	SC Bhojpur	SC	N	2000	55		55	
352	Sambalpur	Jujumura	SC Birsingharh	SC	N	2000	55	55		
353	Sambalpur	Dhankauda	SC Bisalkhinda - II	SC	N	2000	55		55	
354	Sambalpur	Kuchinda	SC Boxama	SC	N	2000	55		55	
355	Sambalpur	Dhankauda	SC Chaurmpur	SC	N	2000	55	55		
356	Sambalpur	Jujumura	SC Dangarpada	SC	N	2000	55	55		
357	Sambalpur	Dhankauda	SC Dengimocha	SC	N	2000	55		55	
358	Sambalpur	Maneswar	SC Dhama	SC	N	2000	55		55	
359	Sambalpur	Naktideul	SC Doincha	SC	N	2000	55		55	
360	Sambalpur	Kuchinda	SC Gochhara	SC	N	2000	55	55		
361	Sambalpur	Jujumura	SC Jujumura	SC	N	2000	55	55		
362	Sambalpur	Dhankauda	SC Kainsir	SC	N	2000	55		55	
363	Sambalpur	Jamankira	SC Kenadhipa	SC	N	2000	55		55	
364	Sambalpur	Rengali	SC Khuntlamal	SC	N	2000	55	55		
365	Sambalpur	Dhankauda	SC Kilasama	SC	N	2000	55	55		
366	Sambalpur	Naktideul	SC Kisinda	SC	N	2000	55		55	
367	Sambalpur	Dhankauda	SC Kudgunderpur	SC	N	2000	55		55	
368	Sambalpur	Jujumura	SC Kukudapali	SC	N	2000	55	55		
369	Sambalpur	Kuchinda	SC Kuturachuan	SC	N	2000	55	55		
370	Sambalpur	Kuchinda	SC Laidaguna	SC	N	2000	55	55		
371	Sambalpur	Jujumura	SC Lipinda	SC	N	2000	55	55		
372	Sambalpur	Jamankira	SC Mahada	SC	N	2000	55	55		
373	Sonepur	Sonepur	Babupali	SC	Y	1919	55		55	
374	Sonepur	Sonepur	Badynath	SC	Y	1919	55		55	
375	Sonepur	B.M.Pur	Bahalpadar	SC	Y	1919	55		55	
376	Sonepur	Binika	Bankighiridi	SC	Y	1919	55		55	
377	Sonepur	Dunguripali	Beheramal	SC	Y	1919	55		55	
378	Sonepur	Ullunda	Bidurupali	SC	Y	1919	55	55		
379	Sonepur	Dunguripali	Dunguripali MC	SC	Y	1919	55	55		

15/3/2024



Civil Annexure (for New Works) - 2024-26

Sl. No.	Name of the District	Name of the Block	Name of the Facility	Type of the Facility	Whether land is available- (Y/N)	Proposed area of construction (Sq Ft.)	Total Project Cost (in Rs. Lakhs)	Amount Approved for (Rs in Lakhs)		Remarks
								2024-25	2025-26	
380	Sonepur	B.M.Pur	Jatesingha	SC	Y	1919	55	55		Approval Panding, District to take action on this only after receiving due approval from MD, NHM
381	Sonepur	Ullunda	Jaunbhaunra	SC	Y	1919	55	55		
382	Sonepur	Ullunda	KALAPATHAR	SC	Y	1919	55	55		
383	Sonepur	Binika	Mahulpali	SC	Y	1919	55		55	
384	Sonepur	B.M.Pur	Masinapali	SC	Y	1919	55		55	
385	Sonepur	Tarva	Naktikana	SC	Y	1919	55		55	
386	Sonepur	Ullunda	Panchmahala	SC	Y	1919	55		55	
387	Sonepur	Sonepur	Rengali	SC	Y	1919	55	55		
388	Sonepur	Ullunda	Sindhol	SC	Y	1919	55	55		
389	Sonepur	Binika	SINDURPUR	SC	Y	1919	55	55		
390	Sonepur	Dunguripali	Tamamura	SC	Y	1919	55	55		
391	Sundargarh	Nuagaon	SC (HWC) Badjojoda	SC (HWC)	Y	4356	55		55	
392	Sundargarh	Balisankara	SC (HWC) Balisankara	SC (HWC)	Y	4356	55		55	
393	Sundargarh	Bonaigarh	SC (HWC) Bandhabhuin	SC (HWC)	Y	4356	55		55	
394	Sundargarh	Gurundia	SC (HWC) Banki	SC (HWC)	Y	4356	55		55	
395	Sundargarh	Lathikata	SC (HWC) Beldihi	SC (HWC)	Y	4356	55		55	
396	Sundargarh	Gurundia	SC (HWC) Bijadihi	SC (HWC)	Y	4356	55		55	
397	Sundargarh	Balisankara	SC (HWC) Bondega	SC (HWC)	Y	4356	55	55	0	
398	Sundargarh	Gurundia	SC (HWC) Boneikela	SC (HWC)	Y	4356	55	55	0	
399	Sundargarh	Koira	SC (HWC) Chordhara	SC (HWC)	Y	4356	55	55	0	
400	Sundargarh	Lephripa	SC (HWC) Darlipali	SC (HWC)	Y	4356	55	55	0	
401	Sundargarh	Hemgir	SC (HWC) Duduka	SC (HWC)	Y	4356	55		55	
402	Sundargarh	Lephripa	SC (HWC) Dumabahal	SC (HWC)	Y	4356	55		55	
403	Sundargarh	Lahunipara	SC (HWC) Fuljhar	SC (HWC)	Y	4356	55		55	
404	Sundargarh	Kutra	SC (HWC) Gairbahal	SC (HWC)	Y	4356	55		55	
405	Sundargarh	Bonaigarh	SC (HWC) Ghosra	SC (HWC)	Y	4356	55		55	
406	Sundargarh	Lephripa	SC (HWC) Gundiadihi	SC (HWC)	Y	4356	55		55	
407	Sundargarh	Hemgir	SC (HWC) Hemgir	SC (HWC)	Y	4356	55	55	0	
408	Sundargarh	Gurundia	SC (HWC) Jarada	SC (HWC)	Y	4356	55	55	0	
409	Sundargarh	Gurundia	SC (HWC) Jhaliadihi	SC (HWC)	Y	4356	55	55	0	
Total							22495	11935	10560	
							409	217	192	

D. B. G.
15/8/2024

Position of CHC Building

Sl No	District	No. of approved CHC	CHC Approved under different sources	Approved under		Remarks
				NHM 24-26	PM-ABHIM/ XV-FC	
1	Angul	9	11		-	Approval Pending, District to take action on this only after receiving due approval from MD, NHM
2	Balasore	17	3		-	
3	Bargarh	16	6	1	-	
4	Bhadrak	7	6	1	-	
5	Bolangir	15	8	1	-	
6	Boudh	5	1		-	
7	Cuttack	19	9	1	-	
8	Deogarh	4	4		-	
9	Dhenkanal	10	8		-	
10	Gajapati	8	4	1	-	
11	Ganjam	28	14	1	-	
12	Jagatsinghpur	11	4	2	-	
13	Jajpur	12	10		-	
14	Jharsuguda	6	6		-	
15	Kalahandi	17	8	2	-	
16	Kandhamal	14	11	1	-	
17	Kendrapara	8	5		-	
18	Keonjhar	17	8	1	-	
19	Khurda	12	12		-	
20	Koraput	16	16	1	-	
21	Malkangiri	6	4	1	-	
22	Mayurbhanj	28	17	1	-	
23	Nawarangpur	10	6		-	
24	Nayagarh	12	6		-	
25	Nuapada	5	4		-	
26	Puri	16	11	1	-	
27	Rayagada	11	10		-	
28	Sambalpur	11	5	1	-	
29	Sonepur	5	1	1	-	
30	Sundargarh	20	3	1	-	
Total		375	221	19	0	

D. B. G.
15/3/2024

Construction of Complte New Building for Existing CHCs for NHM PIP 2024-26
Following institutions identified those need new construction during exercise for revamping public health institutions as per IPHS norms

Sl. No	District	Name of the Block	Name of the C.H.C	Population Covered	Land available for new construction- Yes/No	No. of existing beds	Proposed Beds	Total Project Cost (in Lakhs)	Budget Approved		Justification
									2024-25	2025-26	
1	Bolangir	Balangir	Chudapali	142650	Yes	6	30	1644	493	493	Approval Pending, District to take action on this only after receiving due approval from MD, NHM
2	Baragarh	Paikamal	Paikmal	129451	Yes	6	30	1644	493	493	
3	Bhadrak	Tihidi	Tihidi	200594	Yes	30	30	1644	493	493	
4	Cuttack	Narsinghpur	Narsinghpur	170143	Yes	50	50	1644	493	493	
5	Gajapati	Kashinagar	Kashinagar	87992	Yes	16	30	1644	493	493	
6	Ganjam	Purushottampur	Bhatakumarada	147596	Yes	16	30	1644	493	493	
7	Jagatsinghpur	Biridi	Biridi	182883	Yes	6	30	1644	493	493	
8	Jagatsinghpur	Erasama	Ersama	91616	Yes	30	30	1644	493	493	
9	Kalahandi	Kalampur	Kalampur	192161	Yes	6	30	1644	493	493	
10	Kalahandi	Madanpur Rampur	Madanpur Rampur	103106	Yes	30	30	1644	493	493	
11	Kandhamal	Raikia	Raikia	44204	Yes	16	30	1644	493	493	
12	Keonjhar	Jhumpura	Jhumpura	182168	Yes	16	30	1644	493	493	
13	Koraput	Similiguda	Sunabeda	50000	Yes	20	30	1644	493	493	
14	Koraput	Jeypore	Rabanaguda	137509	Yes	16	30	1644			
15	Malkangiri	Malkangiri	Pandripani	68781	Yes	6	30	1644	493	493	
16	Mayurbhanj	Kaptipada	Kaptipada	111824	Yes	16	30	1644	493	493	
17	Puri	Pipili	Managapur	210128	Yes	6	30	1644	493	493	
18	Sambalpur	Bamra	Garposh	103237	Yes	16	30	1644	493	493	
19	Sonepur	Binka	Binka	113269	Yes	16	30	1644	493	493	
20	Sundargarh	Bisra	Bisra	78832	Yes	16	30	1644	493	493	
Total								32880	9367	9367	

Budget Proposed 30% in 1st Year & 30% in 2nd Year

If required additional funds will be proposed at supplementary stage

D. B. S.
15/3/2024

Construction of Complete New Building for Existing SDHs for NHM PIP 2024-26

Following institutions identified those need new construction during exercise for revamping public health institutions as per IPHS norms

Sl. No	District	Name of the Block	Name of the SDH	Land available for	No. of existing beds	Proposed Beds	Total Project Cost (in Lakhs)	Budget Approved		Justification
								2024-25	2025-26	
1	2	3	4	6	7	8	13	14	15	State's Mandate: As per mandate, all SDHs will be upgraded with minimum 100 beds as per the IPHS norms.
1	Dhenkanal	Hindol	Hindol	Yes	30	100	5240			To be taken up through State budget.
2	Keonjhar	Anandapur	Anandapur	Yes	74	100	5240			To be taken up through State budget.
3	Mayurbhanj	Udala	Udala	Yes	61	100	5240			To be taken up through State budget.
4	Mayurbhanj	Rairangpur	Rairangpur	Yes	136	100(additional)	5240	1572	1572	Letter from NHSRC along with detailed assessment report attached at Annexure in Civil folder. This is an existing SDH. It has about 29000 Sq.ft., built up area (which is about 75% less than the Model IPHS SDH Plan). Further, about 20% of the building is having Asbestos roof. The existing building is about 25 years old & needs major repair. It has also reported good footfall in OPD & IPD. Further, State Govt. has decided to expand the Bed strength of SDH to 236 beds (Currently 136 Beds). Hence, New SDH building of 100 bedded is proposed.
5	Sambalpur	Kuchinda	Kuchinda	Yes	45	100	5240	1572	1572	This is an existing SDH. It has about 20000 Sq.ft., built up area (which is about 83% less than the Model IPHS SDH Plan). Further, about 30% of the building is having Asbestos roof. The existing building is about 25 years old & needs major repair. It has also reported good footfall in OPD & IPD. Further, State Govt. has decided to expand the Bed strength of SDH to 100 beds (Currently 45 Beds). Hence, New SDH building is proposed.
Total			5				26200	3144.00	3144.00	

Budget Proposed 30% in 1st Year & 30% in 2nd Year

If required additional funds will be proposed at supplementary stage



Civil Annexure (for Upgradation Works) - 2024-26										
Sl. No.	Name of the District	Name of the Block	Name of the Facility	Type of the Facility	Whether land is available- (Y/N)	Proposed area of construction (Sq Ft.)	Total Project Cost (in Rs. Lakhs)	Amount Approved for (Rs in Lakhs)		Remarks
								2024-25	2025-26	
Vertical extension of SC Building										
1	Angul	Athamallik	Madhapur	SC	Y	1000	38			To be sourced out of State Budget
2	Bargarh	Paiikkmal	SC Badikata	SC	Y	1066	38			To be sourced out of State Budget
3	Bargarh	Bijepur	SC Badipali	SC	Y	1066	38			To be sourced out of State Budget
4	Bargarh	Sohela	SC Baidespali	SC	Y	1142	38			To be sourced out of State Budget
5	Bargarh	Barpali	SC Baramkela	SC	Y	1142	38			To be sourced out of State Budget
6	Bargarh	Jharbandh	SC Bhandarpuri	SC	Y	1142	38			To be sourced out of State Budget
7	Bargarh	Bargarh	SC Birmal	SC	Y	1066	38			To be sourced out of State Budget
8	Bargarh	Paiikkmal	SC Chhindekela	SC	Y	1066	38			To be sourced out of State Budget
9	Bargarh	Bargarh	SC Gaisama	SC	Y	1066	38			To be sourced out of State Budget
10	Bargarh	Bijepur	SC Gathiapali	SC	Y	1066	38			To be sourced out of State Budget
11	Bargarh	Gaisilet	SC Gourenmunda	SC	Y	1142	38			To be sourced out of State Budget
12	Bargarh	Gaisilet	SC Kamalpadar	SC	Y	1066	38			To be sourced out of State Budget
13	Bargarh	Barpali	SC Katapali	SC	Y	1066	38			To be sourced out of State Budget
14	Bargarh	Bhatli	SC Kelendapali	SC	Y	1142	38			To be sourced out of State Budget
15	Bargarh	Padampur	SC Khaliapali	SC	Y	1066	38			To be sourced out of State Budget
16	Bargarh	Bheden	SC Kubedega	SC	Y	1066	38			To be sourced out of State Budget
17	Bargarh	Ambabhona	SC Lather	SC	Y	1066	38			To be sourced out of State Budget
18	Bargarh	Bargarh	SC Nagenpali	SC	Y	1066	38			To be sourced out of State Budget
19	Bargarh	Bhatli	SC Nilzi	SC	Y	1066	38			To be sourced out of State Budget
20	Bargarh	Barpali	SC Remta	SC	Y	1142	38			To be sourced out of State Budget
21	Bargarh	Sohela	SC Rengali	SC	Y	1142	38			To be sourced out of State Budget
22	Bargarh	Bijepur	SC Saipali	SC	Y	1066	38			To be sourced out of State Budget
23	Bargarh	Gaisilet	SC Sardhapali	SC	Y	1066	38			To be sourced out of State Budget
24	Bargarh	Padampur	SC Sargibahal	SC	Y	1142	38			To be sourced out of State Budget
25	Bargarh	Attapura	SC Silet	SC	Y	1066	38			To be sourced out of State Budget
26	Bargarh	Bhatli	SC Sirapali	SC	Y	1066	38			To be sourced out of State Budget
27	Bargarh	Bheden	SC Sunalarambha	SC	Y	1066	38			To be sourced out of State Budget
28	Bargarh	Attapura	SC Tamparsara	SC	Y	1066	38			To be sourced out of State Budget
29	Bargarh	Ambabhona	SC Uttam	SC	Y	1066	38			To be sourced out of State Budget
30	Boudh	Harbhanga	H.K Pur	SC	Y	950	38			To be sourced out of State Budget
31	Boudh	Harbhanga	Mahalikpada	SC	Y	950	38			To be sourced out of State Budget
32	Dhenkanal	Hindol	SC Babandha	SC	Y	950	38			To be sourced out of State Budget
33	Dhenkanal	Parjang	SC Badajhara	SC	Y	950	38			To be sourced out of State Budget
34	Dhenkanal	Odapada	SC Badalo	SC	Y	950	38			To be sourced out of State Budget
35	Dhenkanal	Parjang	SC Barihapur	SC	Y	950	38			To be sourced out of State Budget
36	Dhenkanal	Parjang	SC Basoi	SC	Y	950	38			To be sourced out of State Budget
37	Dhenkanal	Hindol	SC Chhotapada	SC	Y	950	38			To be sourced out of State Budget
38	Dhenkanal	Sadar	SC Derasingh	SC	Y	950	38			To be sourced out of State Budget
39	Dhenkanal	Odapada	SC Ghatipiri	SC	Y	950	38			To be sourced out of State Budget
40	Dhenkanal	Sadar	SC Govindpur	SC	Y	950	38			To be sourced out of State Budget
41	Dhenkanal	Kamakhyia Nagar	SC Jagannathpur	SC	Y	950	38			To be sourced out of State Budget

D. B. J.
15/8/2024

Sl. No.	Name of the District	Name of the Block	Name of the Facility	Type of the Facility	Whether land is available- (Y/N)	Proposed area of construction (Sq Ft.)	Total Project Cost (in Rs. Lakhs)	Amount Approved for (Rs in Lakhs)		Remarks
								2024-25	2025-26	
42	Dhenkanal	Bhuban	SC Jamunakote	SC	Y	950	38			To be sourced out of State Budget
43	Dhenkanal	Kamakhya Nagar	SC Kadua	SC	Y	950	38			To be sourced out of State Budget
44	Dhenkanal	Kamakhya Nagar	SC Kanapura	SC	Y	950	38			To be sourced out of State Budget
45	Dhenkanal	Parjang	SC Kandarsingh	SC	Y	950	38			To be sourced out of State Budget
46	Dhenkanal	Parjang	SC Kankadasoda	SC	Y	950	38			To be sourced out of State Budget
47	Dhenkanal	Kamakhya Nagar	SC Kantapal	SC	Y	950	38			To be sourced out of State Budget
48	Dhenkanal	Odapada	SC Khadagprasad	SC	Y	950	38			To be sourced out of State Budget
49	Dhenkanal	Parjang	SC Khairamunda	SC	Y	950	38			To be sourced out of State Budget
50	Dhenkanal	Hindol	SC Khaliberena	SC	Y	950	38			To be sourced out of State Budget
51	Dhenkanal	Odapada	SC Kottam	SC	Y	950	38			To be sourced out of State Budget
52	Dhenkanal	Parjang	SC Kualo	SC	Y	950	38			To be sourced out of State Budget
53	Dhenkanal	Gondia	SC Laulei	SC	Y	950	38			To be sourced out of State Budget
54	Dhenkanal	Kankadahad	SC Mahabiroad	SC	Y	950	38			To be sourced out of State Budget
55	Dhenkanal	Parjang	SC Muktapasi	SC	Y	950	38			To be sourced out of State Budget
56	Dhenkanal	Hindol	SC Naukiari	SC	Y	950	38			To be sourced out of State Budget
57	Dhenkanal	Odapada	SC Nimidha	SC	Y	950	38			To be sourced out of State Budget
58	Dhenkanal	Hindol	SC Nua	SC	Y	950	38			To be sourced out of State Budget
59	Dhenkanal	Hindol	SC Nuakote	SC	Y	950	38			To be sourced out of State Budget
60	Dhenkanal	Hindol	SC Patala	SC	Y	950	38			To be sourced out of State Budget
61	Dhenkanal	Sadar	SC Patrabhaga	SC	Y	950	38			To be sourced out of State Budget
62	Dhenkanal	Parjang	SC Patrapada	SC	Y	950	38			To be sourced out of State Budget
63	Dhenkanal	Odapada	SC Sadasivpur	SC	Y	950	38			To be sourced out of State Budget
64	Dhenkanal	Bhuban	SC Surapratapur	SC	Y	950	38			To be sourced out of State Budget
65	Gajapati	Mohana	balibandha	SC	Y	950	38			To be sourced out of State Budget
66	Gajapati	Mohana	Buduli	SC	Y	950	38			To be sourced out of State Budget
67	Gajapati	Kasinagar	Gouri	SC	Y	950	38			To be sourced out of State Budget
68	Gajapati	Mohana	Guluba	SC	Y	950	38			To be sourced out of State Budget
69	Gajapati	Gosani	Kantragada	SC	Y	950	38			To be sourced out of State Budget
70	Gajapati	Gosani	Katalakitha	SC	Y	950	38			To be sourced out of State Budget
71	Gajapati	Gosani	Kerandi	SC	Y	950	38			To be sourced out of State Budget
72	Gajapati	Kashinagar	Kitingi	SC	Y	950	38			To be sourced out of State Budget
73	Gajapati	R.udyagiri	Lubursing	SC	Y	950	38			To be sourced out of State Budget
74	Gajapati	R.udyagiri	sialilati	SC	Y	950	38			To be sourced out of State Budget
75	Gajapati	Nuagada	Tabarada	SC	Y	950	38			To be sourced out of State Budget
76	Gajapati	Gosani	Uppalada	SC	Y	950	38			To be sourced out of State Budget
77	Jagatsinghpur	Kujanga	Borik SC	SC	Y	950	38			To be sourced out of State Budget
78	Jagatsinghpur	Kujanga	Dagarpada SC	SC	Y	950	38			To be sourced out of State Budget
79	Jagatsinghpur	Balikuda	Ichhapur1 SC	SC		950	38			To be sourced out of State Budget
80	Jagatsinghpur	Naugaon	Jamugaon SC	SC	Y	950	38			To be sourced out of State Budget
81	Jagatsinghpur	Jagatsinghpur	Jankothi SC	SC		950	38			To be sourced out of State Budget
82	Jagatsinghpur	Balikuda	Khaleri SC	SC		950	38			To be sourced out of State Budget
83	Jagatsinghpur	Raghunathpur	Manijanga SC	SC	Y	950	38			To be sourced out of State Budget
84	Jagatsinghpur	Naugaon	Rohia SC	SC	Y	950	38			To be sourced out of State Budget
85	Jagatsinghpur	Tirtol	Sankheswar SC	SC	Y	950	38			To be sourced out of State Budget

D. B. Singh
15/8/2024

Sl. No.	Name of the District	Name of the Block	Name of the Facility	Type of the Facility	Whether land is available- (Y/N)	Proposed area of construction (Sq Ft.)	Total Project Cost (in Rs. Lakhs)	Amount Approved for (Rs in Lakhs)		Remarks
								2024-25	2025-26	
86	Jagatsinghpur	Jagatsinghpur	Sidhala SC	SC		950	38			To be sourced out of State Budget
87	Jagatsinghpur	Jagatsinghpur	Singharpur SC	SC		950	38			To be sourced out of State Budget
88	Jagatsinghpur	Tirtol	Alana	SC	Y	950	38			To be sourced out of State Budget
89	Jagatsinghpur	Biridi	Alando Sc	SC		950	38			To be sourced out of State Budget
90	Jagatsinghpur	Balikuda	alavar	SC		950	38			To be sourced out of State Budget
91	Jagatsinghpur	Balikuda	Ambasala	SC		950	38			To be sourced out of State Budget
92	Jagatsinghpur	Erasama	Ambiki SC	SC	Y	950	38			To be sourced out of State Budget
93	Jagatsinghpur	Balikuda	anlikanta	SC		950	38			To be sourced out of State Budget
94	Jagatsinghpur	Naugaon	Arakhakud SC	SC	Y	950	38			To be sourced out of State Budget
95	Jagatsinghpur	Raghunathpur	Badakorkara	SC	Y	950	38			To be sourced out of State Budget
96	Jagatsinghpur	Kujanga	Bagadia	SC	Y	950	38			To be sourced out of State Budget
97	Jagatsinghpur	Jagatsinghpur	balarampur	SC		950	38			To be sourced out of State Budget
98	Jagatsinghpur	Kujanga	Balarampur	SC	Y	950	38			To be sourced out of State Budget
99	Jagatsinghpur	Kujanga	Balia	SC	Y	950	38			To be sourced out of State Budget
100	Jagatsinghpur	Kujanga	Balidia	SC	Y	950	38			To be sourced out of State Budget
101	Jagatsinghpur	Raghunathpur	Barti	SC	Y	950	38			To be sourced out of State Budget
102	Jagatsinghpur	Biridi	Basandhra	SC		950	38			To be sourced out of State Budget
103	Jagatsinghpur	Tirtol	Begunia	SC	Y	950	38			To be sourced out of State Budget
104	Jagatsinghpur	Biridi	Beleswarpur	SC		950	38			To be sourced out of State Budget
105	Jagatsinghpur	Tirtol	Bhansar	SC	Y	950	38			To be sourced out of State Budget
106	Jagatsinghpur	Kujanga	Bhutamundei SC	SC	Y	950	38			To be sourced out of State Budget
107	Jagatsinghpur	Raghunathpur	Biratkatik	SC	Y	950	38			To be sourced out of State Budget
108	Jagatsinghpur	Raghunathpur	Chapada	SC	Y	950	38			To be sourced out of State Budget
109	Jagatsinghpur	Raghunathpur	Dharadarpur	SC	Y	950	38			To be sourced out of State Budget
110	Jagatsinghpur	Erasama	Dhobei SC	SC	Y	950	38			To be sourced out of State Budget
111	Jagatsinghpur	Kujanga	Dhunpur	SC	Y	950	38			To be sourced out of State Budget
112	Jagatsinghpur	Kujanga	Fatepur	SC	Y	950	38			To be sourced out of State Budget
113	Jagatsinghpur	Erasama	Gadabisampur	SC	Y	950	38			To be sourced out of State Budget
114	Jagatsinghpur	Kujanga	Gadikipur	SC	Y	950	38			To be sourced out of State Budget
115	Jagatsinghpur	Balikuda	garam	SC		950	38			To be sourced out of State Budget
116	Jagatsinghpur	Erasama	Garh Harishpur	SC	Y	950	38			To be sourced out of State Budget
117	Jagatsinghpur	Kujanga	Gobardhanpur	SC	Y	950	38			To be sourced out of State Budget
118	Jagatsinghpur	Tirtol	Gobindpur	SC	Y	950	38			To be sourced out of State Budget
119	Jagatsinghpur	Tirtol	Gopalpur	SC	Y	950	38			To be sourced out of State Budget
120	Jagatsinghpur	Kujanga	Gopiakuda	SC	Y	950	38			To be sourced out of State Budget
121	Jagatsinghpur	Biridi	Hajipur	SC		950	38			To be sourced out of State Budget
122	Jagatsinghpur	Kujanga	Hasina	SC	Y	950	38			To be sourced out of State Budget
123	Jagatsinghpur	Tirtol	lbrising	SC	Y	950	38			To be sourced out of State Budget
124	Jagatsinghpur	Tirtol	Ittatikiri	SC	Y	950	38			To be sourced out of State Budget
125	Jagatsinghpur	Tirtol	Jaganathpur	SC	Y	950	38			To be sourced out of State Budget
126	Jagatsinghpur	Kujanga	Jagannathpur	SC	Y	950	38			To be sourced out of State Budget
127	Jagatsinghpur	Erasama	Jankadeipur	SC	Y	950	38			To be sourced out of State Budget
128	Jagatsinghpur	Erasama	Jireilo	SC	Y	950	38			To be sourced out of State Budget
129	Jagatsinghpur	Jagatsinghpur	Jotta	SC		950	38			To be sourced out of State Budget

D. B. J.
15/3/2024

Sl. No.	Name of the District	Name of the Block	Name of the Facility	Type of the Facility	Whether land is available- (Y/N)	Proposed area of construction (Sq Ft.)	Total Project Cost (in Rs. Lakhs)	Amount Approved for (Rs in Lakhs)		Remarks
								2024-25	2025-26	
130	Jagatsinghpur	Jagatsinghpur	katsinghpur	SC		950	38			To be sourced out of State Budget
131	Jagatsinghpur	Raghunathpur	Korkara	SC	Y	950	38			To be sourced out of State Budget
132	Jagatsinghpur	Kujanga	Kothi	SC	Y	950	38			To be sourced out of State Budget
133	Jagatsinghpur	Tirtol	Mahilo	SC	Y	950	38			To be sourced out of State Budget
134	Jagatsinghpur	Biridi	Manguli SC	SC		950	38			To be sourced out of State Budget
135	Jagatsinghpur	Balikuda	Marchipur SC	SC	Y	950	38			To be sourced out of State Budget
136	Jagatsinghpur	Tirtol	Nimakan	SC	Y	950	38			To be sourced out of State Budget
137	Jagatsinghpur	Balikuda	Osakana SC	SC	Y	950	38			To be sourced out of State Budget
138	Jagatsinghpur	Kujanga	Patapur	SC	Y	950	38			To be sourced out of State Budget
139	Jagatsinghpur	Kujanga	Pipal	SC	Y	950	38			To be sourced out of State Budget
140	Jagatsinghpur	Balikuda	Podana SC	SC		950	38			To be sourced out of State Budget
141	Jagatsinghpur	Raghunathpur	Radhanga	SC	Y	950	38			To be sourced out of State Budget
142	Jagatsinghpur	Balikuda	Rahan SC	SC	Y	950	38			To be sourced out of State Budget
143	Jagatsinghpur	Jagatsinghpur	Rasalpur	SC		950	38			To be sourced out of State Budget
144	Jagatsinghpur	Biridi	Sadhei SC	SC		950	38			To be sourced out of State Budget
145	Jagatsinghpur	Tirtol	Sankheswar	SC	Y	950	38			To be sourced out of State Budget
146	Jagatsinghpur	Erasama	Sompur SC	SC	Y	950	38			To be sourced out of State Budget
147	Jagatsinghpur	Kujanga	Taladanda	SC	Y	950	38			To be sourced out of State Budget
148	Jagatsinghpur	Kujanga	Talapada	SC	Y	950	38			To be sourced out of State Budget
149	Jagatsinghpur	Balikuda	Talgaon SC	SC		950	38			To be sourced out of State Budget
150	Jagatsinghpur	Raghunathpur	Tarpur	SC	Y	950	38			To be sourced out of State Budget
151	Jagatsinghpur	Tirtol	Tartole	SC	Y	950	38			To be sourced out of State Budget
152	Jagatsinghpur	Balikuda	titira	SC		950	38			To be sourced out of State Budget
153	Jagatsinghpur	Kujanga	Zillanasi	SC	Y	950	38			To be sourced out of State Budget
154	Kalahandi	Dharmagarh	SC at Boden	SC	Y	950	38			To be sourced out of State Budget
155	Kalahandi	Karlamunda	SC at Kusurla	SC	Y	950	38			To be sourced out of State Budget
156	Kalahandi	Karlamunda	SC at Turchi	SC	Y	950	38			To be sourced out of State Budget
157	Kalahandi	Th.Rampur	SC at Adri	SC	Y	950	38			To be sourced out of State Budget
158	Kalahandi	Lanjigarh	SC at Bijepur	SC	Y	950	38			To be sourced out of State Budget
159	Kalahandi	Lanjigarh	SC at Champadeipur	SC	Y	950	38			To be sourced out of State Budget
160	Kalahandi	Narla	SC at Ghatmal	SC	Y	950	38			To be sourced out of State Budget
161	Kalahandi	Kesinga	SC at Gokuleswar	SC	Y	950	38			To be sourced out of State Budget
162	Kalahandi	Th.Rampur	SC at Gopalpur	SC	Y	950	38			To be sourced out of State Budget
163	Kalahandi	Bhawaniapatna	SC at Palna	SC	Y	950	38			To be sourced out of State Budget
164	Kalahandi	Narla	SC at Nishanpur	SC	Y	950	38			To be sourced out of State Budget
165	Kalahandi	Th.Rampur	SC at Saisurni	SC	Y	950	38			To be sourced out of State Budget
166	Kalahandi	Narla	SC at Santpur	SC	Y	950	38			To be sourced out of State Budget
167	Kalahandi	Golamunda	SC Dhamanpur	SC	Y	950	38			To be sourced out of State Budget
168	Kalahandi	Koksara	SC Rengalpali	SC	Y	950	38			To be sourced out of State Budget
169	Kalahandi	Narla	SC Sarian	SC	Y	950	38			To be sourced out of State Budget
170	Kendrapara	Derabish	SC, Bampu	SC	Y	950	38			To be sourced out of State Budget
171	Kendrapara	Pattamundai	SC, Govindpur	SC	Y	950	38			To be sourced out of State Budget
172	Kendrapara	Derabish	SC, Harianka	SC	Y	950	38			To be sourced out of State Budget
173	Kendrapara	Derabish	SC, Khamarbelarpa	SC	Y	950	38			To be sourced out of State Budget

D. B. J.
15/12/2024

Sl. No.	Name of the District	Name of the Block	Name of the Facility	Type of the Facility	Whether land is available- (Y/N)	Proposed area of construction (Sq Ft.)	Total Project Cost (in Rs. Lakhs)	Amount Approved for (Rs in Lakhs)		Remarks
								2024-25	2025-26	
174	Kendrapara	Rajnagar	SC, Krushnanagar	SC	Y	950	38			To be sourced out of State Budget
175	Kendrapara	Rajnagar	SC, Mahulia	SC	Y	950	38			To be sourced out of State Budget
176	Kendrapara	Derabish	SC, Oldi	SC	Y	950	38			To be sourced out of State Budget
177	Kendrapara	Aul	SC, Patrapur	SC	Y	950	38			To be sourced out of State Budget
178	Kendrapara	Aul	SC, Siopada	SC	Y	950	38			To be sourced out of State Budget
179	Kendrapara	Aul	SC, Taras	SC	Y	950	38			To be sourced out of State Budget
180	Khordha	Bhubaneswar	Andharua SC	SC	Y	950	38			To be sourced out of State Budget
181	Khordha	Jatni	Arugul SC	SC	Y	950	38			To be sourced out of State Budget
182	Khordha	Bolagarh	Asarala SC	SC	Y	950	38			To be sourced out of State Budget
183	Khordha	Banapur	Baladihi SC	SC	Y	950	38			To be sourced out of State Budget
184	Khordha	Khordha	Balapur SC	SC	Y	950	38			To be sourced out of State Budget
185	Khordha	Balianta	Bhainchua SC	SC	Y	950	38			To be sourced out of State Budget
186	Khordha	Bolagarh	Bhimpada SC	SC	Y	950	38			To be sourced out of State Budget
187	Khordha	Tangi	Bhusandarapur SC	SC	Y	950	38			To be sourced out of State Budget
188	Khordha	Balianta	Brahmana sarangi SC	SC	Y	950	38			To be sourced out of State Budget
189	Khordha	Khordha	Brajamohanapur SC	SC	Y	950	38			To be sourced out of State Budget
190	Khordha	Chilika	Dhuna SC	SC	Y	950	38			To be sourced out of State Budget
191	Khordha	Begunia	Goda SC	SC	Y	950	38			To be sourced out of State Budget
192	Khordha	Balianta	Jagannathpur SC	SC	Y	950	38			To be sourced out of State Budget
193	Khordha	Jatni	Janla SC	SC	Y	950	38			To be sourced out of State Budget
194	Khordha	Bhubaneswar	Kalarahanga SC	SC	Y	950	38			To be sourced out of State Budget
195	Khordha	Bhubaneswar	Kendupatana SC	SC	Y	950	38			To be sourced out of State Budget
196	Khordha	Chilika	KK Nuagaon SC	SC	Y	950	38			To be sourced out of State Budget
197	Khordha	Balipatana	Kulintara SC	SC	Y	950	38			To be sourced out of State Budget
198	Khordha	Begunia	Laxmiprasad SC	SC	Y	950	38			To be sourced out of State Budget
199	Khordha	Jatni	Madanapur SC	SC	Y	950	38			To be sourced out of State Budget
200	Khordha	Bhubaneswar	Mahura SC	SC	Y	950	38			To be sourced out of State Budget
201	Khordha	Bhubaneswar	Mancheswar SC	SC	Y	950	38			To be sourced out of State Budget
202	Khordha	Tangi	Mangalajodi SC	SC	Y	950	38			To be sourced out of State Budget
203	Khordha	Bhubaneswar	Nakhaura SC	SC	Y	950	38			To be sourced out of State Budget
204	Khordha	Chilika	Nimikhet SC	SC	Y	950	38			To be sourced out of State Budget
205	Khordha	Bhubaneswar	Paikarapur SC	SC	Y	950	38			To be sourced out of State Budget
206	Khordha	Khordha	paikatigiria SC	SC	Y	950	38			To be sourced out of State Budget
207	Khordha	Khordha	Palatotapada SC	SC	Y	950	38			To be sourced out of State Budget
208	Khordha	Bolagarh	Patabhanda SC	SC	Y	950	38			To be sourced out of State Budget
209	Khordha	Baliapatana	Pubagarh SC	SC	Y	950	38			To be sourced out of State Budget
210	Khordha	Bhubaneswar	Raghunathpur SC	SC	Y	950	38			To be sourced out of State Budget
211	Khordha	Balipatana	Sekhapatana SC	SC	Y	950	38			To be sourced out of State Budget
212	Khordha	Tangi	Singarama SC	SC	Y	950	38			To be sourced out of State Budget
213	Khordha	Tangi	Tangi SC	SC	Y	950	38			To be sourced out of State Budget
214	Khordha	Bhubaneswar	Tikarapada SC	SC	Y	950	38			To be sourced out of State Budget
215	Khordha	Balipatana	Tulintira SC	SC	Y	950	38			To be sourced out of State Budget
216	Khordha	Banapur	Veteswar SC	SC	Y	950	38			To be sourced out of State Budget
217	Puri	Brahmagiri	Golara	SC	Y	950	38			To be sourced out of State Budget

D. B. J.
15/8/2024



Sl. No.	Name of the District	Name of the Block	Name of the Facility	Type of the Facility	Whether land is available- (Y/N)	Proposed area of construction (Sq Ft.)	Total Project Cost (in Rs. Lakhs)	Amount Approved for (Rs in Lakhs)		Remarks
								2024-25	2025-26	
218	Puri	Kanas	Pahilundi	SC	Y	950	38			To be sourced out of State Budget
219	Puri	Brahmagiri	Palanka	SC	Y	950	38			To be sourced out of State Budget
220	Subarnapur	Tarva	SC-Cum-HWC. Badbhainro	SC	Y	950	38			To be sourced out of State Budget
221	Subarnapur	Dunguripali	SC-Cum-HWC. Badkerle	SC	Y	950	38			To be sourced out of State Budget
222	Subarnapur	Dunguripali	SC-Cum-HWC. Bankipali	SC	Y	950	38			To be sourced out of State Budget
223	Subarnapur	Tarva	SC-Cum-HWC. Brahmani	SC	Y	950	38			To be sourced out of State Budget
224	Subarnapur	Tarva	SC-Cum-HWC. Charvata	SC	Y	950	38			To be sourced out of State Budget
225	Subarnapur	Dunguripali	SC-Cum-HWC. Cherupali	SC	Y	950	38			To be sourced out of State Budget
226	Subarnapur	Dunguripali	SC-Cum-HWC. Chinajuri	SC	Y	950	38			To be sourced out of State Budget
227	Subarnapur	Tarva	SC-Cum-HWC. Deulpadar	SC	Y	950	38			To be sourced out of State Budget
228	Subarnapur	Dunguripali	SC-Cum-HWC. Digsira	SC	Y	950	38			To be sourced out of State Budget
229	Subarnapur	Dunguripali	SC-Cum-HWC. Gajband	SC	Y	950	38			To be sourced out of State Budget
230	Subarnapur	Dunguripali	SC-Cum-HWC. Ichhapur	SC	Y	950	38			To be sourced out of State Budget
231	Subarnapur	Tarva	SC-Cum-HWC. Jhartarva	SC	Y	950	38			To be sourced out of State Budget
232	Subarnapur	Dunguripali	SC-Cum-HWC. Lingmarni	SC	Y	950	38			To be sourced out of State Budget
233	Subarnapur	Tarva	SC-Cum-HWC. Menda	SC	Y	950	38			To be sourced out of State Budget
234	Subarnapur	Tarva	SC-Cum-HWC. Pua	SC	Y	950	38			To be sourced out of State Budget
235	Subarnapur	Tarva	SC-Cum-HWC. Ranisarda	SC	Y	950	38			To be sourced out of State Budget
236	Subarnapur	Tarva	SC-Cum-HWC. Sargaj	SC	Y	950	38			To be sourced out of State Budget
237	Subarnapur	Sonepur	SC-Cum-HWC. Sarganamunda	SC	Y	950	38			To be sourced out of State Budget
238	Subarnapur	Dunguripali	SC-Cum-HWC. Sargul	SC	Y	950	38			To be sourced out of State Budget
239	Subarnapur	Tarva	SC-Cum-HWC. Singari	SC	Y	950	38			To be sourced out of State Budget
240	Subarnapur	Tarva	SC-Cum-HWC. Tarva MC	SC	Y	950	38			To be sourced out of State Budget
241	Subarnapur	B.M.Pur	SC-Cum-HWC.Bagbar	SC	Y	950	38			To be sourced out of State Budget
242	Subarnapur	Sonepur	SC-Cum-HWC.Baslat	SC	Y	950	38			To be sourced out of State Budget
243	Subarnapur	Binika	SC-Cum-HWC.BAUSUNI	SC	Y	950	38			To be sourced out of State Budget
244	Subarnapur	Sonepur	SC-Cum-HWC.Bisimunda	SC	Y	950	38			To be sourced out of State Budget
245	Subarnapur	Sonepur	SC-Cum-HWC.Dovlong	SC	Y	950	38			To be sourced out of State Budget
246	Subarnapur	B.M.Pur	SC-Cum-HWC.Hilung	SC	Y	950	38			To be sourced out of State Budget
247	Subarnapur	Ullunda	SC-Cum-HWC.Jaloi	SC	Y	950	38			To be sourced out of State Budget
248	Subarnapur	Binika	SC-Cum-HWC.Julunda	SC	Y	950	38			To be sourced out of State Budget
249	Subarnapur	B.M.Pur	SC-Cum-HWC.Kamira	SC	Y	950	38			To be sourced out of State Budget
250	Subarnapur	Binika	SC-Cum-HWC.Kaudiamunda	SC	Y	950	38			To be sourced out of State Budget
251	Subarnapur	B.M.Pur	SC-Cum-HWC.Kenjiriapali	SC	Y	950	38			To be sourced out of State Budget
252	Subarnapur	B.M.Pur	SC-Cum-HWC.Khanahata	SC	Y	950	38			To be sourced out of State Budget
253	Subarnapur	Sonepur	SC-Cum-HWC.Kharjura	SC	Y	950	38			To be sourced out of State Budget
254	Subarnapur	Ullunda	SC-Cum-HWC.KHEMALOI	SC	Y	950	38			To be sourced out of State Budget
255	Subarnapur	Ullunda	SC-Cum-HWC.Kotsamalai	SC	Y	950	38			To be sourced out of State Budget
256	Subarnapur	B.M.Pur	SC-Cum-HWC.Kudapada	SC	Y	950	38			To be sourced out of State Budget
257	Subarnapur	Sonepur	SC-Cum-HWC.Lachhipur	SC	Y	950	38			To be sourced out of State Budget
258	Subarnapur	Ullunda	SC-Cum-HWC.Mahada	SC	Y	950	38			To be sourced out of State Budget
259	Subarnapur	Ullunda	SC-Cum-HWC.Mundoghat	SC	Y	950	38			To be sourced out of State Budget

D. B. S.
15/12/2024

Sl. No.	Name of the District	Name of the Block	Name of the Facility	Type of the Facility	Whether land is available- (Y/N)	Proposed area of construction (Sq Ft.)	Total Project Cost (in Rs. Lakhs)	Amount Approved for (Rs in Lakhs)		Remarks
								2024-25	2025-26	
260	Subarnapur	B.M.Pur	SC-Cum-HWC.Mursundhi	SC	Y	950	38			To be sourced out of State Budget
261	Subarnapur	Binika	SC-Cum-HWC.Papi	SC	Y	950	38			To be sourced out of State Budget
262	Subarnapur	Binika	SC-Cum-HWC.Phulmuthi	SC	Y	950	38			To be sourced out of State Budget
263	Subarnapur	B.M.Pur	SC-Cum-HWC.Pitamahul	SC	Y	950	38			To be sourced out of State Budget
264	Subarnapur	B.M.Pur	SC-Cum-HWC.Sangrampur	SC	Y	950	38			To be sourced out of State Budget
265	Subarnapur	Binika	SC-Cum-HWC.Seledi	SC	Y	950	38			To be sourced out of State Budget
266	Subarnapur	Binika	SC-Cum-HWC.Singhijuba	SC	Y	950	38			To be sourced out of State Budget
267	Sundargarh	Lahunipada	SC (HWC) Bandhbhuin	SC (HWC)	Y	950	38			To be sourced out of State Budget
268	Sundargarh	Lahunipada	SC (HWC) Barasuan	SC (HWC)	Y	950	38			To be sourced out of State Budget
269	Sundargarh	Lahunipada	SC (HWC) Barasuan	SC (HWC)	Y	950	38			To be sourced out of State Budget
270	Sundargarh	Koira	SC (HWC) Dengula	SC (HWC)	Y	950	38			To be sourced out of State Budget
271	Sundargarh	Lathikata	SC (HWC) Gapapali	SC (HWC)	Y	950	38			To be sourced out of State Budget
272	Sundargarh	Kuanramunda	SC (HWC) Jhurmur	SC (HWC)	Y	950	38			To be sourced out of State Budget
273	Sundargarh	Koira	SC (HWC) Patmunda	SC (HWC)	Y	950	38			To be sourced out of State Budget
		Sub Total					10374	0	0	
Const./ Extension of DWH										
1	Khurda	Khurda	RVS at DHH Khurda	DHH	Y	3789	150.00	59.97	59.97	
2	Bhadrak	Bhadrak	DHH	DHH	Y	2250	91.87	35.61	35.61	
3	Angul	Athamallik	Madhapur	CHC	Y	3000	121	60.5	60.5	
4	Angul	Chhendipada	Kosala	CHC	Y	3000	121	60.5	60.5	
5	Angul	R.K.Nagar	R.K.Nagar	CHC	Y	3000	121	60.5	60.5	
6	Angul	Angul	Bantala	CHC	Y	2000	81.00	40.50	40.50	
7	Angul	Kaniha	Kaniha	CHC	Y	2000	81.00	40.50	40.50	
8	Angul	Pallahara	Khamar	CHC	Y	2000	81.00	40.50	40.50	
9	Balasore	Bhogarai	Jaleswarpur	CHC	Y	2000	81.00	40.50	40.50	
10	Balasore	Baliapal	Baliapal CHC	CHC	Y	2000	81.00	40.50	40.50	
11	Balasore	Jaleswar	Hatigarh	CHC	Y	2000	81.00	40.50	40.50	
12	Balasore	Bahanaga	Khantapada	CHC	Y	2000	81.00	40.50	40.50	
13	Bhadrak	Dhamnagar	CHC Dhamnagar	CHC	Y	2000	81.00	40.50	40.50	
14	Bhadrak	Chandbali	CHC Chandbali	CHC	Y	2000	81.00	40.50	40.50	
15	Deogarh	Barkote	CHC, Bamparda	CHC	Y	3000	121	60.5	60.5	
16	Deogarh	Tileibani	CHC, Tileibani	CHC	Y	3000	121	60.5	60.5	
17	Deogarh	Barkote	CHC, Bamparda	CHC	Y	3000	121	60.5	60.5	
18	Deogarh	Reamal	CHC, Chhatabar	CHC	Y	3000	121	60.5	60.5	
19	Deogarh	Tileibani	CHC, Tileibani	CHC	Y	3000	121	60.5	60.5	
20	Jajpur	Korei	CHC Jajpur Road	CHC	Y	3000	121	60.5	60.5	
21	Koraput	Kotpad	Kotpad	CHC		3000	121.00	60.50	60.50	

D. B. J.
15/3/2024

Sl. No.	Name of the District	Name of the Block	Name of the Facility	Type of the Facility	Whether land is available- (Y/N)	Proposed area of construction (Sq Ft.)	Total Project Cost (in Rs. Lakhs)	Amount Approved for (Rs in Lakhs)		Remarks
								2024-25	2025-26	
22	Koraput	Borigumma	Borigumma	CHC		2000	81.00	40.50	40.50	
23	Malkanagiri	Malkangiri	CHC Pandripani	CHC	Y	3500	121.00	60.50	60.50	
24	Malkanagiri	Khairput	CHC Khairput	CHC	Y	3500	121.00	60.50	60.50	
25	Malkanagiri	Korukonda	CHC Korukonda	CHC	Y	3500	121.00	60.50	60.50	
26	Mayurbhanj	Badasahi	Badasahi	CHC	Y	3000	121.00	60.50	60.50	
27	Mayurbhanj	Betnoti	Betnoti	CHC	Y	3000	121.00	60.50	60.50	
		Sub Total					2866.87	1408.08	1408.08	
Upgradation of CHC										
1	Bhadrak	Bonth	CHC Agarpada	CHC	Y	8000	326.64	163.32	163.32	Revised as per NPCC Recommendation
2	Puri	Brahmagiri	CHC Rebananuagaon	CHC	Y	8000	326.64	163.32	163.32	Revised as per NPCC Recommendation
		Sub Total					653.28	326.64	326.64	
Training Hub at DHH level										
1	Bhadrak	Bhadrak	DHH	DHH	Y	2500	390.00			To be sourced out of State Budget
2	Ganjam	BeMC	DHH Berhampur	DHH	Y	3000	390.00			To be sourced out of State Budget
3	Puri	Puri Sadar	Puri	DHH	Y	15000	390.00			To be sourced out of State Budget
4	Subarnapur	Sonepur	DHH Sonepur	DHH	Y		390.00			To be sourced out of State Budget
		Sub Total					1560	0	0	
MLCU at DHH level										
1	Jagatsinghpur	Jagatsinghpur	DHH Jagatsinghpur	DHH	Y		20.00	20.00		
2	Jajpur	Jajpur	DHH jajpur	DHH	Y		20.00	20.00		
3	Kendrapara	Kendrapara	DHH Kendrapara	DHH	Y		20.00	20.00		
4	Sambalpur	Sambalpur	DHH Sambalpur	DHH	Y		20.00		20.00	
5	Sundargarh	Sundargarh	DHH Sundargarh	DHH	Y		20.00		20.00	
6	Boudh	Boudh	DHH Boudh	DHH	Y		20.00		20.00	
7	Nuapada	Nuapada	DHH Nuapada	DHH	Y		20.00		20.00	
		Sub Total					140	60	80	
MNCU at MCH level										
1	Cuttack		SCB MCH, Cuttack	MCH	Y		30.00	30.00		Details Annexed in Civil folder
2	Ganjam		MKCG, MCH Berhampur	MCH	Y		30.00	30.00		Details Annexed in Civil folder
3	Mayurbhanj		PRM MCH, Mayurbhanj	Co-locational MCH	Y		30.00	30.00		Details Annexed in Civil folder
		Sub Total					90	90	0	
Grnad Total										
								1884.72	1814.72	



Upgradation of HWCs (SC & PHC)

Sl. No.	Name of the Activity	Unit of Measure	Unit Cost		No. of Units		Budget Proposed (in Lakhs)			Remarks
			In Rs	In Lakhs	2024-25	2025-26	2024-25	2025-26	Total	
A	Upgradation of HWCs (SC & PHCs)									Upgradation Cost for HWCs: In the previous PIPs, up-gradation cost was sanctioned for 5400 SHC HWCs and 1288 PHC HWCs. Based on the target for upcoming financial year, budget proposed as follows: Detailed at Civil Annexure
1	SC-HWCs	Lumpsum per SC	700000	7.00	620	668			9,016.00	FY 2024-25 Total SC – 6688 SC Targeted in FY 2024-25 for HWC: 6020 Already approved in previous FY / PIP SC – 5400 Proposal: Balance SC (6020 – 5400 = 620) Budget: For SHC HWCs: Rs. 4340 Lakhs (@ 7 lakhs as per GoI norms per SHC HWC for 620 SHCs) FY 2025-26 Total SC – 6688 SC Targeted in FY 2025-26 for HWC : 6688 Already approved in previous FY / PIP SC – 6020 Proposal: Balance SC (6688 – 6020 = 668) Budget: For SHC HWCs: 4676 Lakhs (@ 7 lakhs as per GoI norms per SHC HWC for 668 SHCs) Detailed in SC-HWC Target Annexure
2	PHC-HWCs	Lumpsum per SC	400000	4.00	8				32.00	FY 2024-25 Total PHC – 1296 PHC Targeted in FY 2024-25 for HWC : 1296 Already approved in previous FY / PIP PHC – 1288 Proposal: Balance PHC (1296 – 1288 = 8) Budget: For PHC HWCs: Rs. 32 Lakhs (@ 4 Lakhs as per GoI norms per PHC) FY 2025-26 PHC-HWCs saturated in 2024-25 Required Budget to be sourced out State Budget
		Total					0.00	0.00	9048.00	Required Budget to be sourced out State Budget



Proposed SC-HWC Target in F.Y. 2024-26

Sl.No.	Name of the District	Total SC	Approved as on	Proposed Target in PIP	
			F.Y. 2022-24	F.Y 2024-25	F.Y 2025-26
1	Angul	166	135	15	16
2	Balasore	275	204	34	37
3	Baragarh	204	157	23	24
4	Bhadrak	178	126	25	27
5	Bolangir	226	180	22	24
6	Boudh	67	55	6	6
7	Cuttack	332	273	28	31
8	Deogarh	42	34	4	4
9	Dhenkanal	167	130	18	19
10	Gajapati	136	115	10	11
11	Ganjam	460	367	45	48
12	Jagatsinghpur	189	154	17	18
13	Jajpur	260	198	30	32
14	Jharsuguda	66	49	8	9
15	Kalahandi	242	197	22	23
16	Kandhamal	172	132	19	21
17	Kendrapara	227	181	22	24
18	Keonjhar	351	285	32	34
19	Khurda	202	152	24	26
20	Koraput	307	259	23	25
21	Malkanagiri	158	131	13	14
22	Mayurbhanj	589	503	41	45
23	Nawarangpur	289	248	20	21
24	Nayagarh	166	128	18	20
25	Nuapada	95	78	8	9
26	Puri	241	194	23	24
27	Rayagada	235	197	18	20
28	Sambalpur	167	138	14	15
29	Sonepur	89	69	10	10
30	Sundargarh	390	331	28	31
Total		6688	5400	620	668

D. B. G.
15/8/2024

Detail Renovation proposal of Civil work for PIP 2024-26 (UPHC)						Remarks
Sl. No	District Name	City Name	UPHC Name	Particulars of Work	Tentative Budget Approved in FY 2024-25	
1	Balasore	Balasore	Sahadevkhunta	Store Room	10.00	Budget Shifted to HSS(U)_NUHM_SI.No.137 Revised as per NPCC Recommendation
2	Balasore	Balasore	Sovarampur	Store Room	10.00	
3	Bhadrak	Bhadrak	UPHC Bagurai	Extension of UPHC Bagurai (1st floor)	55.00	
4	Khurda	Khordha	Mukundaprasad	Training hall	15.00	
5	Koraput	Koraput	Gandhinagar	ILR Point	3.52	
6	Koraput	Koraput	Gandhinagar	General store	2.50	
7	Koraput	Jeypore	Jeypore LR	General store	2.50	
8	Jharsuguda	Jharsuguda	Panchapada	Addl. room at 1st floor for Meeting hall & ANM workstation.	30.00	
9	Bhubaneswar CHS	Bhubaneswar	Chandrasekharpur	Stair Case	4.50	
10	Bhubaneswar CHS	Bhubaneswar	Chandrasekharpur	Store room	6.60	
11	Bhubaneswar CHS	Bhubaneswar	Niladri Vihar	Stair Case	4.50	
12	Bhubaneswar CHS	Bhubaneswar	Niladri Vihar	Addl. room at 1st floor for ANM workstation.	6.60	
13	Bhubaneswar CHS	Bhubaneswar	Niladri Vihar	Store room	6.60	
14	Bhubaneswar CHS	Bhubaneswar	Sikharchandi	Stair Case	4.50	
15	Bhubaneswar CHS	Bhubaneswar	Sikharchandi	Addl. room at 1st floor for ANM workstation.	6.60	
16	Bhubaneswar CHS	Bhubaneswar	Sikharchandi	Store room	6.60	
17	Bhubaneswar CHS	Bhubaneswar	Samanatpuri	Stair Case	4.50	
18	Bhubaneswar CHS	Bhubaneswar	Samanatpuri	Addl. room at 1st floor for ANM workstation.	6.60	
19	Bhubaneswar CHS	Bhubaneswar	Samanatpuri	Store room	6.60	
20	Bhubaneswar CHS	Bhubaneswar	Pokhariput	Stair Case	4.50	
21	Bhubaneswar CHS	Bhubaneswar	Pokhariput	Addl. room at 1st floor for ANM workstation.	6.60	
22	Bhubaneswar CHS	Bhubaneswar	Pokhariput	Store room	6.60	
23	Bhubaneswar CHS	Bhubaneswar	Jharpada	Stair Case	4.50	
24	Bhubaneswar CHS	Bhubaneswar	Jharpada	Addl. room at 1st floor for ANM workstation.	6.60	
25	Bhubaneswar CHS	Bhubaneswar	Jharpada	Store room	6.60	
26	Bhubaneswar CHS	Bhubaneswar	Pahala	Stair Case	4.50	
27	Bhubaneswar CHS	Bhubaneswar	Pahala	Store room	6.60	
28	Koraput	jeypore	LR Mouza	New construction(First floor)	40.0	
29	Koraput	Koraput	Gandhinagar	New construction (First floor)	40.0	
30	Rourkella CHS	Rourkela	Tilkanagar	Stair Case	8.00	
31	Rourkella CHS	Rourkela	Tilkanagar	Meeting hall at 1st Floor	18.00	
32	Rourkella CHS	Rourkela	Mahatabroad	Meeting hall at 1st Floor	18.00	
33	Rourkella CHS	Rourkela	DAVMAC	Stair Case	5.40	
34	Rourkella CHS	Rourkela	Koel nagar	Stair Case	8.00	
35	Sambalpur CHS	Sambalpur	Dhankauda	Stair Case	15.00	
36	Sambalpur CHS	Sambalpur	Dhankauda	Store Room	5.00	
37	Sambalpur CHS	Sambalpur	UFWC	Store Room	5.00	
TOTAL					401.62	

D. B. S.
15/8/2024

Fund Requirement for Spillover /Ongoing Works approved under NHM

Sl. No.	Name of the District	Name of the Facility	Type of Facility	Name of the work	Year of Sanction of works	Total Project Cost approved (in Rs. Lakhs)	Revised cost (In lakh)	Amount Sanctioned till 2023-24 (Rs in Lakh)	Estimated year / month of completion of work	Additional Fund Requirement in		Remarks
										2024-25	2025-26	
1	Angul	DHH Angul	DHH	Construction of Central Sterile Services Department (CSSD)	2021-22	231.00	255.94	231.00	2025-26	0.00		May ask for funds at Supplementary Stage
2	Angul	DHH Angul	DHH	Construction of Modular Kitchen	2021-22	185.00	205.06	185.00	2025-26	0.00		May ask for funds at Supplementary Stage
3	Angul	OBC DHH, Angul	DHH	Construction of New Blood Bank	2022-24	176.00	176.00	176.00	2025-26	0.00		May ask for funds at Supplementary Stage
4	Balasore	DHH Balasore	DHH	Construction of New Drug Warehouse	2019-20	198.00	162.62	198.00	2025-26	0.00		May ask for funds at Supplementary Stage
5	Baragarh	DHH Bargarh	DHH	Construction of Modular Kitchen	2021-22	185.00	185.00	185.00	2023-24	0.00		May ask for funds at Supplementary Stage
6	Bhadrak	DHH Bhadrak	DHH	Construction of Modular Kitchen	2021-22	185.00	185.00	185.00	2025-26	0.00		May ask for funds at Supplementary Stage
7	Bolangir	OBC DHH, Bolangir	DHH	Construction of New Blood Bank	2022-24	176.00	176.00	70.00	Jun-24	35.40	35.40	May ask for funds at Supplementary Stage
8	Boudh	DHH Boudh	DHH	Extension of Existing Drug Ware House	2019-20	120.00	120.00	120.00	2025-26	0.00		May ask for funds at Supplementary Stage
9	Boudh	DHH Boudh	DHH	Construction of New District Vaccine Store	2019-20	106.00	106.00	106.00	2025-26	0.00		May ask for funds at Supplementary Stage
10	Dhenkanal	DHH Dhenkanal	DHH	Construction of Central Sterile Services Department (CSSD)	2021-22	231.00	436.71	231.00	2025-26	0.00		May ask for funds at Supplementary Stage
11	Dhenkanal	DHH Dhenkanal	DHH	Construction of Modular Kitchen	2021-22	185.00	a/a not done	185.00	2025-26	0.00		May ask for funds at Supplementary Stage
12	Jagatsinghpur	DHH Jagatsinghpur	DHH	Construction of 100 bedded MCH wing	2017-18	1628.00	1628.00	1628.00	2023-24	0.00		May ask for funds at Supplementary Stage
13	Jagatsinghpur	DHH Jagatsinghpur	DHH	Const. of Casulaty with 10 bedded ICU	2019-20	230.00	230.00	230.00		0.00		Revised as per NPCC Recommendation
14	Jajpur	DHH Jajpur	DHH	Extension of Existing Drug Ware House	2019-20	198.00	198.00	198.00	2025-26	0.00		May ask for funds at Supplementary Stage

15/3/2024

Sl. No.	Name of the District	Name of the Facility	Type of Facility	Name of the work	Year of Sanction of works	Total Project Cost approved (in Rs. Lakhs)	Revised cost (In lakh)	Amount Sanctioned till 2023-24 (Rs in Lakh)	Estimated year / month of completion of work	Additional Fund Requirement in		Remarks
										2024-25	2025-26	
15	Jharsuguda	DHH Jharsuguda	DHH	Construction of Central Sterile Services Department (CSSD)	2021-22	231.00	235.19	231.00	2024-25	4.19		May ask for funds at Supplementary Stage
16	Jharsuguda	DHH Jharsuguda	DHH	Construction of Modular Kitchen	2021-22	185.00	199.19	185.00	2025-26	0.00		May ask for funds at Supplementary Stage
17	Kalahandi	DHH Kalahandi	DHH	Construction of Central Sterile Services Department (CSSD)	2021-22	231.00	231.00	231.00	2025-26	0.00		May ask for funds at Supplementary Stage
18	Kalahandi	OBC DHH, Bhawanipatna	DHH	Construction of New Blood Bank	2022-24	176.00	176.00	176.00	Mar-24	0.00		May ask for funds at Supplementary Stage
19	Kandhamal	DHH Kandhamal	DHH	Construction of Training/ Knowledge Hub at DHH Kandhamal	2021-22	330.00	308.00	330.00	2024-25	0.00		May ask for funds at Supplementary Stage
20	Kandhamal	OBC DHH, Phulbani	DHH	Construction of New Blood Bank	2022-24	176.00	176.76	70.00	2024-25	35.71	35.71	May ask for funds at Supplementary Stage
21	Kendrapara	DHH, Kendrapara	DHH	Construction of Modular Kitchen	2021-22	185.00	a/a not done	185.00		0.00		May ask for funds at Supplementary Stage
22	Kendrapara	DHH, Kendrapara	DHH	Replacement of internal electrical installation work at DHH Kendrapara	2019-20	55.00	55.00	35.00		20.00		May ask for funds at Supplementary Stage
23	Kendrapara	DHH, Kendrapara	DHH	Renovation of Conference Hall at DHH	2019-20	27.00	27.00	10.00	Oct-23	11.60		May ask for funds at Supplementary Stage
24	Kendrapara	DHH, Kendrapara	DHH	Repair & renovation of OPD & IPD, DHH, Kendrapara	2019-20	17.00	17.00	10.00		7.00		May ask for funds at Supplementary Stage
25	Kendrapara	DHH, Kendrapara	DHH	Repair & renovation of DPMU unit	2019-20	8.00	8.00	5.00		3.00		May ask for funds at Supplementary Stage
26	Kendrapara	DHH, Kendrapara	DHH	Repair & renovation of Administrative Building	2019-20	7.50	7.50	5.00		2.50		May ask for funds at Supplementary Stage
27	Kendrapara	DHH, Kendrapara	DHH	Renovation of DVS	2019-20	6.50	6.50	4.00		2.50		May ask for funds at Supplementary Stage
28	Keonjhar	OBC DHH, Keonjhar	DHH	Construction of New Blood Bank	2022-24	176.00	175.00	176.00	2023-24	0.00		May ask for funds at Supplementary Stage
29	Khurda	Capital Hospital	DHH	Extension of Existing Drug Ware House	2019-20	198.00	123.05	198.00		0.00		May ask for funds at Supplementary Stage
30	Khurda	OBC DHH, Khurda	DHH	Construction of New Blood Bank	2022-24	176.00	186.00	176.00	2024-25	0.00		May ask for funds at Supplementary Stage
31	Khurda	DHH, Khordha	DHH	Extension of Existing Drug Ware House	2019-20	172.00	141.34	172.00		0.00		May ask for funds at Supplementary Stage
32	Koraput	DHH, Jeypore	DHH	Construction of New Drug Warehouse	2017-18	198.00	198.00	198.00	30.08.2023	0.00		May ask for funds at Supplementary Stage
33	Koraput	DHH, Jeypore	DHH	Construction of Modular Kitchen	2021-22	185.00	185.00	185.00	2024-25	0.00		May ask for funds at Supplementary Stage

D. B. S.
15/8/2024

Sl. No.	Name of the District	Name of the Facility	Type of Facility	Name of the work	Year of Sanction of works	Total Project Cost approved (in Rs. Lakhs)	Revised cost (In lakh)	Amount Sanctioned till 2023-24 (Rs in Lakh)	Estimated year / month of completion of work	Additional Fund Requirement in		Remarks
										2024-25	2025-26	
34	Malkanagiri	DHH Malkangiri	DHH	Construction of Central Sterile Services Department (CSSD)	2021-22	231.00	230.98	231.00	13.04.2023	0.00		May ask for funds at Supplementary Stage
35	Malkanagiri	DHH Malkangiri	DHH	Construction of Modular Kitchen	2021-22	185.00	185.00	185.00	13.03.2023	0.00		May ask for funds at Supplementary Stage
36	Mayurbhanj	Baripada DHH	DHH	Construction of Training/ Knowledge Hub at DHH Baripada	2021-22	330.00	312.49	330.00	01-12-2024	0.00		May ask for funds at Supplementary Stage
37	Mayurbhanj	Baripada DHH	DHH	Construction of New Drug Warehouse	2019-20	172.00	168.62	172.00		0.00		May ask for funds at Supplementary Stage
38	Nawarangpur	OBC DHH, Nabarangpur	DHH	Construction of New Blood Bank	2022-24	176.00	a/a not done	70.00	01-09-2024	0.00		May ask for funds at Supplementary Stage
39	Nuapada	DHH Nuapada	DHH	Firefighting at MCH Nuapada(50beded)	2017-18	162.71	162.71	162.71	2024-25	0.00		May ask for funds at Supplementary Stage
40	Puri	DHH Puri	DHH	Construction of New DHH Building	2021-22	3511.82	3511.82	3511.82	01-04-2025	0.00		May ask for funds at Supplementary Stage
41	Puri	DHH Puri	DHH	Construction of Central Sterile Services Department (CSSD)	2021-22	231.00		231.00	01-04-2025	0.00		May ask for funds at Supplementary Stage
42	Rayagada	DHH Rayagada	DHH	Construction of Central Sterile Services Department (CSSD)	2021-22	231.00	a/a not done	231.00		0.00		May ask for funds at Supplementary Stage
43	Sambalpur	DHH Sambalpur	DHH	Construction of Training/ Knowledge Hub at DHH Sambalpur	2021-22	330.00	337.09	330.00		0.00		May ask for funds at Supplementary Stage
44	Sambalpur	DHH Sambalpur	DHH	Construction of Central Sterile Services Department (CSSD)	2021-22	231.00	253.74	231.00		0.00		May ask for funds at Supplementary Stage
45	Sambalpur	DHH Sambalpur	DHH	Extension of Existing Drug Ware House	2019-20	172.00	178.00	172.00		6.00		May ask for funds at Supplementary Stage
46	Sonepur	DHH Sonepur	DHH	Construction of Modular Kitchen	2021-22	185.00	185.00	185.00	2025-26	0.00		May ask for funds at Supplementary Stage
47	Sundargarh	OBC DHH, Sundergarh	DHH	Construction of New Blood Bank	2022-24	176.00	192.41	176.00		0.00		May ask for funds at Supplementary Stage
			DHH Total			13098.53				127.90	71.11	
48	Bolangir	SDH Patnagarh	SDH	Construction of 50 bedded MCH Complex	2017-18	1392.80	1392.80	1392.80	Mar-24	0.00		May ask for funds at Supplementary Stage
49	Cuttack	Athagarh SDH	SDH	Additional Building/ Major Upgradation of existing Structure (SDH)- Construction of 50 Bedded IPD Building & OPD Complex	2017-18	315.00	315.00	315.00	2023-24	0.00		May ask for funds at Supplementary Stage

15/3/2024

Sl. No.	Name of the District	Name of the Facility	Type of Facility	Name of the work	Year of Sanction of works	Total Project Cost approved (in Rs. Lakhs)	Revised cost (In lakh)	Amount Sanctioned till 2023-24 (Rs in Lakh)	Estimated year / month of completion of work	Additional Fund Requirement in		Remarks
										2024-25	2025-26	
50	Ganjam	SDH ASKA	SDH	Construction of 30 bedded MCH wing	2021-22	975.00	975.00	608.80	2025-26	0.00		May ask for funds at Supplementary Stage
51	Kalahandi	SDH Dharmagarh	SDH	Construction of 30 bedded MCH wing	2018-19	981.25	981.25	981.25	Sep-23	0.00		May ask for funds at Supplementary Stage
52	Kandhamal	SDH Baliguda	SDH	Construction of 30 bedded MCH wing	2021-22	975.00	a/a not done	608.80	2025-26	0.00		May ask for funds at Supplementary Stage
53	Kendrapara	SDH, Pattamundai	SDH	Construction of Drug-ware House at SDH Pattamundai	2020-21	75.00	65.00	75.00	Aug-24	0.00		May ask for funds at Supplementary Stage
54	Rayagada	SDH Gunupur	SDH	Construction of 30 bedded MCH wing	2021-22	975.00	a/a not done	608.80		0.00		May ask for funds at Supplementary Stage
			SDH Total			5689.05				0.00	0.00	
55	Angul	Khamar CHC	CHC	New Building for Existing CHC	2022-24	994.00	1093.40	497.00	2024-25	188.86	188.86	May ask for funds at Supplementary Stage
56	Balasore	Jaleswarpur CHC	CHC	New Building for Existing CHC	2022-24	994.00	1092.85	497.00	Dec-24	188.64	188.64	May ask for funds at Supplementary Stage
57	Balasore	Hatigarh CHC	CHC	New Building for Existing CHC	2022-24	994.00	1092.85	497.00	Oct-24	188.64	188.64	May ask for funds at Supplementary Stage
58	Balasore	Basta CHC	CHC	Construction of 30 bedded MCH wing	2017-18	800.00	800.00	800.00	Nov-23	0.00		May ask for funds at Supplementary Stage
59	Balasore	Simulia CHC	CHC	Construction of 30 bedded MCH wing	2017-18	800.00	800.00	800.00	Oct-23	0.00		May ask for funds at Supplementary Stage
60	Balasore	CHC Berhampur	CHC	OPD&IPD	2017-18	98.00	98.00	98.00	31st october	0.00		May ask for funds at Supplementary Stage
61	Baragarh	Bhukta CHC	CHC	New Building for Existing CHC	2022-24	994.00	1073.50	497.00	2023-24	180.90	180.90	May ask for funds at Supplementary Stage
62	Baragarh	Agalpur CHC	CHC	New Building for Existing CHC	2022-24	994.00	1032.13	497.00	2023-24	164.35	164.35	May ask for funds at Supplementary Stage
63	Baragarh	Gaisilet CHC	CHC	New Building for Existing CHC	2022-24	994.00	1068.37	497.00	2023-24	178.85	178.85	May ask for funds at Supplementary Stage
64	Baragarh	CHC Attabira	CHC	Construction of 30 bedded CHC (IPD)	2021-22	183.00	183.00	183.00	2025-26	0.00		May ask for funds at Supplementary Stage
65	Bhadrak	Agarapada CHC	CHC	New Building for Existing CHC	2022-24	994.00	1068.37	497.00	2025-26	0.00		May ask for funds at Supplementary Stage
66	Bhadrak	CHC Bhandaripokhari	CHC	Const. of New CHC Building	2020-21	990.00	990.00	990.00	2025-26	0.00		May ask for funds at Supplementary Stage

D. B. Singh
15/3/2024

Sl. No.	Name of the District	Name of the Facility	Type of Facility	Name of the work	Year of Sanction of works	Total Project Cost approved (in Rs. Lakhs)	Revised cost (In lakh)	Amount Sanctioned till 2023-24 (Rs in Lakh)	Estimated year / month of completion of work	Additional Fund Requirement in		Remarks
										2024-25	2025-26	
67	Bhadrak	CHC Chandbali	CHC	Const. of New CHC Building	2020-21	990.00	1000.04	990.00	2025-26	0.00		May ask for funds at Supplementary Stage
68	Bolangir	Belpara	CHC	Construction of 30 bedded MCH wing	2022-24	975.00	1088.29	964.33	2025-26	0.00		May ask for funds at Supplementary Stage
69	Bolangir	Sindheikela CHC	CHC	New Building for Existing CHC	2022-24	994.00	1087.09	497.00	Jun-24	186.34	186.34	May ask for funds at Supplementary Stage
70	Bolangir	Agalpur CHC	CHC	New Building for Existing CHC	2022-24	994.00	1088.95	497.00	Jun-24	187.08	187.08	May ask for funds at Supplementary Stage
71	Bolangir	Loisingha CHC	CHC	New Building for Existing CHC	2022-24	994.00	1083.66	497.00	Jun-24	184.97	184.97	May ask for funds at Supplementary Stage
72	Bolangir	Muribahal CHC	CHC	New Building for Existing CHC	2022-24	994.00	1086.30	497.00	Jun-24	186.02	186.02	May ask for funds at Supplementary Stage
73	Bolangir	Saintala CHC	CHC	New Building for Existing CHC	2022-24	994.00	1087.37	497.00	Jun-24	186.45	186.45	May ask for funds at Supplementary Stage
74	Bolangir	CHC Jamgaon	CHC	New Construction of 30 bedded CHC Building	2021-22	990.00	990.00	747.50	Jun-24	44.50		May ask for funds at Supplementary Stage
75	Boudh	Purunakatak	CHC	New Building for Existing CHC	2022-24	994.00	1081.75	497.00	2023-24	184.20	184.20	May ask for funds at Supplementary Stage
76	Cuttack	Subarnapur CHC	CHC	New Building for Existing CHC	2022-24	994.00	1092.95	497.00	2025-26	0.00		May ask for funds at Supplementary Stage
77	Cuttack	CHC Jodum	CHC	New Construction of 30 bedded CHC Building	2021-22	990.00	985.95	647.50	2024-25	70.63	70.63	May ask for funds at Supplementary Stage
78	Cuttack	CHC Tangi	CHC	New Construction of 30 bedded CHC Building	2021-22	990.00	990.00	647.50	2024-25	72.25	72.25	May ask for funds at Supplementary Stage
79	Cuttack	CHC Tigiria	CHC	Construction of 30 bedded MCH wing	2019-20	824.00	824.00	824.00	2023-24	0.00		May ask for funds at Supplementary Stage
80	Deogarh	CHC Bamparda	CHC	New Construction of 30 bedded CHC Building	2021-22	990.00	1088.90	647.50	2025-26	0.00		May ask for funds at Supplementary Stage
81	Deogarh	CHC Tileibani	CHC	New Construction of 30 bedded CHC Building	2021-22	990.00	1088.82	647.50	2025-26	0.00		May ask for funds at Supplementary Stage
82	Dhenkanal	AnlabarenI CHC	CHC	New Building for Existing CHC	2022-24	994.00	1040.79	497.00	Dec-24	167.82	167.82	May ask for funds at Supplementary Stage
83	Dhenkanal	OdapadaCHC	CHC	New Building for Existing CHC	2022-24	994.00	1040.79	497.00	Dec-24	167.82	167.82	May ask for funds at Supplementary Stage
84	Dhenkanal	CHC Sriramchandrapur	CHC	New Construction of 30 bedded CHC Building	2021-22	990.00	1053.36	647.50	Dec-24	97.60	97.60	May ask for funds at Supplementary Stage
85	Dhenkanal	CHC Khajuriakata	CHC	New Construction of 30 bedded CHC Building	2021-22	990.00	1039.32	647.50	Dec-24	91.98	91.98	May ask for funds at Supplementary Stage

15/3/2024

Sl. No.	Name of the District	Name of the Facility	Type of Facility	Name of the work	Year of Sanction of works	Total Project Cost approved (in Rs. Lakhs)	Revised cost (In lakh)	Amount Sanctioned till 2023-24 (Rs in Lakh)	Estimated year / month of completion of work	Additional Fund Requirement in		Remarks
										2024-25	2025-26	
86	Gajapati	Gumma CHC	CHC	New Building for Existing CHC	2022-24	994.00	1063.80	497.00	2024-25	177.02	177.02	May ask for funds at Supplementary Stage
87	Ganjam	CHC Soroda	CHC	Construction of 30 bedded MCH wing	2019-20	1125.00	1195.33	1125.00	2023-24	0.00		May ask for funds at Supplementary Stage
88	Ganjam	Balisira CHC	CHC	New Building for Existing CHC	2022-24	994.00	a/a not done	497.00	2024-25	0.00		May ask for funds at Supplementary Stage
89	Ganjam	CHC KS Nagar	CHC	Construction of 30 bedded CHC	2021-22	990.00	1088.78	647.50	2022-23	0.00		May ask for funds at Supplementary Stage
90	Jajpur	CHC Binjharpur	CHC	New Construction of 30 bedded CHC Building Binjharpur	2021-22	990.00	988.48	647.50	2025-26	0.00		May ask for funds at Supplementary Stage
91	Jajpur	CHC Badachana	CHC	Construction of 30 bedded MCH wing	2018-19	800.00	800.00	800.00	2023-24	0.00		May ask for funds at Supplementary Stage
92	Jajpur	CHC Bari	CHC	Const. of New CHC Building (Supplementary PIP)	2019-20	479.18	479.18	479.18	2023-24	0.00		May ask for funds at Supplementary Stage
93	Jharsuguda	Kolabira CHC	CHC	New Building for Existing CHC	2022-24	994.00	1087.07	497.00	2025-26	0.00		May ask for funds at Supplementary Stage
94	Jharsuguda	Mundrajore CHC	CHC	New Building for Existing CHC	2022-24	994.00	a/a not done	497.00	2025-26	0.00		May ask for funds at Supplementary Stage
95	Jharsuguda	CHC Brajarajnagar	CHC	New Construction of 30 bedded CHC Building	2021-22	990.00	1083.78	647.50	2025-26	0.00		May ask for funds at Supplementary Stage
96	Kalahandi	Karlamunda CHC	CHC	New Building for Existing CHC	2022-24	994.00	1063.04	497.00	Mar-24	176.72	176.72	May ask for funds at Supplementary Stage
97	Kandhamal	Khajuripada CHC	CHC	New Building for Existing CHC	2022-24	994.00	1089.04	497.00	2025-26	0.00		May ask for funds at Supplementary Stage
98	Kandhamal	Tumudibandha CHC	CHC	New Building for Existing CHC	2022-24	994.00	1081.75	497.00	2025-26	0.00		May ask for funds at Supplementary Stage
99	Kandhamal	CHC Barakhama	CHC	New Construction of 30 bedded CHC Building	2021-22	990.00	990.00	647.50	2025-26	0.00		May ask for funds at Supplementary Stage
100	Kandhamal	CHC Saranga	CHC	New Construction of 30 bedded CHC Building	2021-22	990.00	990.00	647.50	2025-26	0.00		May ask for funds at Supplementary Stage
101	Kandhamal	CHC Subarnagiri	CHC	New Construction of 30 bedded CHC Building	2021-22	990.00	990.00	647.50	2025-26	0.00		May ask for funds at Supplementary Stage
102	Kandhamal	CHC Brahmanpada	CHC	New Construction of 30 bedded CHC Building	2021-22	513.00	513.00	250.00	2024-25	80.20	80.20	May ask for funds at Supplementary Stage
103	Kendrapara	Aul CHC	CHC	New Building for Existing CHC	2022-24	994.00	1198.97	497.00	Dec-24	231.09	231.09	May ask for funds at Supplementary Stage
104	Kendrapara	Derabish CHC	CHC	New Building for Existing CHC	2022-24	994.00	1162.20	497.00	Mar-25	0.00		May ask for funds at Supplementary Stage

D. B. Singh
15/3/2024

Sl. No.	Name of the District	Name of the Facility	Type of Facility	Name of the work	Year of Sanction of works	Total Project Cost approved (in Rs. Lakhs)	Revised cost (In lakh)	Amount Sanctioned till 2023-24 (Rs in Lakh)	Estimated year / month of completion of work	Additional Fund Requirement in		Remarks
										2024-25	2025-26	
105	Kendrapara	Rajkanika CHC	CHC	New Building for Existing CHC	2022-24	994.00	1172.15	497.00	Mar-25	0.00		May ask for funds at Supplementary Stage
106	Keonjhar	CHC Patna	CHC	Construction of 30 bedded CHC	2020-21	990.00	913.00	990.00	2023-24	0.00		May ask for funds at Supplementary Stage
107	Keonjhar	CHC Salania	CHC	Expansion of 30beded IPD Complex	2021-22	184.00	184.00	184.00	2023-24	0.00		May ask for funds at Supplementary Stage
108	Keonjhar	CHC Bansapal	CHC	Expansion of 30beded IPD Complex	2021-22	184.00	184.00	184.00	2023-24	0.00		May ask for funds at Supplementary Stage
109	Keonjhar	Kaliahota AH	CHC	New construction of AH Building	2021-22	78.00	78.00	78.00	2023-24	0.00		May ask for funds at Supplementary Stage
110	Khurda	Gambharimunda CHC	CHC	New Building for Existing CHC	2022-24	994.00	1067.00	497.00	2024-25	178.30	178.30	May ask for funds at Supplementary Stage
111	Khurda	Bankoi CHC	CHC	New Building for Existing CHC	2022-24	994.00	1055.00	497.00	2024-25	173.50	173.50	May ask for funds at Supplementary Stage
112	Khurda	Haladia CHC	CHC	New Building for Existing CHC	2022-24	994.00	1090.00	497.00	2024-25	187.50	187.50	May ask for funds at Supplementary Stage
113	Khurda	CHC Banapur	CHC	Const. of New CHC Building	2019-20	691.34	691.34	691.34	2024-25	0.00		May ask for funds at Supplementary Stage
114	Koraput	CHC Kuduli	CHC	Construction of 30 bedded CHC	2021-22	1198.00	1082.00	747.50	01.07.2024	0.00		May ask for funds at Supplementary Stage
115	Koraput	CHC Borigumma	CHC	Construction of 30 bedded MCH wing	2019-20	1060.00	1060.00	1060.00	31.12.2023	0.00		May ask for funds at Supplementary Stage
116	Koraput	CHC Kotpad	CHC	Construction of 30 bedded MCH wing	2019-20	1060.00	1060.00	1060.00	31.12.2023	0.00		May ask for funds at Supplementary Stage
117	Koraput	Dasmatpur CHC	CHC	New Building for Existing CHC	2022-24	994.00	1074.96	497.00		181.49	181.49	May ask for funds at Supplementary Stage
118	Koraput	Nandapur CHC	CHC	New Building for Existing CHC	2022-24	994.00	1065.75	497.00		177.80	177.80	May ask for funds at Supplementary Stage
119	Koraput	CHC Badhugaon	CHC	Const. of New CHC Building	2019-20	470.00	470.00	470.00		0.00		May ask for funds at Supplementary Stage
120	Malkanagiri	Kudumulugumma CHC	CHC	New Building for Existing CHC	2022-24	994.00	1092.96	497.00	2022-23	188.69	188.69	May ask for funds at Supplementary Stage
121	Malkanagiri	CHC Balimela	CHC	Construction of 30 bedded CHC	2020-21	990.00	990.00	745.00	2025-26	0.00		May ask for funds at Supplementary Stage
122	Mayurbhanj	Barasahi CHC	CHC	New Building for Existing CHC	2022-24	994.00	1093.40	497.00	01-12-2024	188.86	188.86	May ask for funds at Supplementary Stage
123	Mayurbhanj	K.C. Pur CHC	CHC	New Building for Existing CHC	2022-24	994.00	1093.40	497.00	01-12-2024	188.86	188.86	May ask for funds at Supplementary Stage
124	Mayurbhanj	Badampahara CHC	CHC	New Building for Existing CHC	2022-24	994.00	1093.00	497.00	01-12-2024	188.70	188.70	May ask for funds at Supplementary Stage
125	Mayurbhanj	Thakurmunda CHC	CHC	New Building for Existing CHC	2022-24	994.00	1093.40	497.00	01-12-2024	188.86	188.86	May ask for funds at Supplementary Stage

D. B. S.
15/12/2024

Sl. No.	Name of the District	Name of the Facility	Type of Facility	Name of the work	Year of Sanction of works	Total Project Cost approved (in Rs. Lakhs)	Revised cost (In lakh)	Amount Sanctioned till 2023-24 (Rs in Lakh)	Estimated year / month of completion of work	Additional Fund Requirement in		Remarks
										2024-25	2025-26	
126	Mayurbhanj	CHC Sirsha	CHC	Construction of CHC Building	2021-22	990.00	1086.15	647.50		0.00		May ask for funds at Supplementary Stage
127	Mayurbhanj	CHC Kostha	CHC	Construction of Labour room at Kostha CHC	2021-22	35.00	34.84	7.70	01-10-2023	20.17		May ask for funds at Supplementary Stage
128	Nawarangpur	Nandahandi	CHC	New Building for Existing CHC	2022-24	994.00	1075.10	497.00	01-03-2024	181.54	181.54	May ask for funds at Supplementary Stage
129	Nawarangpur	Hatabharandi	CHC	New Building for Existing CHC	2022-24	994.00	1157.23	497.00	01-03-2024	214.39	214.39	May ask for funds at Supplementary Stage
130	Nawarangpur	Pujariguda	CHC	New Building for Existing CHC	2022-24	994.00	1095.86	497.00	01-03-2024	189.85	189.85	May ask for funds at Supplementary Stage
131	Nawarangpur	CHC Papadahandi	CHC	Construction of CHC Building	2021-22	990.00	999.28	647.50	01-03-2025	0.00		May ask for funds at Supplementary Stage
132	Nawarangpur	CHC Dabugam	CHC	Construction of CHC Building	2021-22	990.00	999.41	647.50	01-03-2025	0.00		May ask for funds at Supplementary Stage
133	Nawarangpur	CHC Umerkote	CHC	Construction of 30 bedded MCH wing	2017-18	883.04	883.04	883.04	01-12-2023	0.00		May ask for funds at Supplementary Stage
134	Nawarangpur	CHC Sanomosigam	CHC	Construction of CHC Building	Supplementary PIP-	680.46	674.61	680.46	01-03-2024	0.00		May ask for funds at Supplementary Stage
135	Nayagarh	Bhapur CHC	CHC	New Building for Existing CHC	2022-24	994.00	1090.00	497.00	2022-23/June-2024	187.50	187.50	May ask for funds at Supplementary Stage
136	Nayagarh	CHC Sarankul	CHC	New construction of CHC Building Sarankul	2021-22	990.00	990.00	647.50		0.00		May ask for funds at Supplementary Stage
137	Nayagarh	CHC Gania	CHC	New construction of CHC Building Gania	2021-22	990.00	990.00	647.50		0.00		May ask for funds at Supplementary Stage
138	Nayagarh	CHC Khandapada	CHC	New construction of OPD& IPD Khandapada	2018-19	138.00	138.00	138.00	2022-23/Dec-2023	0.00		May ask for funds at Supplementary Stage
139	Nuapada	KhariarRoad CHC	CHC	New Building for Existing CHC	2022-24	994.00	1072.21	497.00	Mar-25	180.39	180.39	May ask for funds at Supplementary Stage
140	Nuapada	Sinapali CHC	CHC	New Building for Existing CHC	2022-24	994.00	1074.01	497.00	Mar-25	0.00		May ask for funds at Supplementary Stage
141	Rayagada	CHC Muniguda	CHC	New Building for Existing CHC	2022-24	994.00	1078.25	497.00	01-03-2024	182.80	182.80	May ask for funds at Supplementary Stage
142	Rayagada	CHC Bisamcuttack	CHC	New Construction of 30 bedded CHC Building	2021-22	990.00	994.00	647.50	01-08-2024	73.85	73.85	May ask for funds at Supplementary Stage
143	Sambalpur	CHC Charmal	CHC	New Construction of 30 bedded CHC Building	2021-22	990.00	1089.00	647.50		0.00		May ask for funds at Supplementary Stage

D. B. G.
15/3/2024

Sl. No.	Name of the District	Name of the Facility	Type of Facility	Name of the work	Year of Sanction of works	Total Project Cost approved (in Rs. Lakhs)	Revised cost (In lakh)	Amount Sanctioned till 2023-24 (Rs in Lakh)	Estimated year / month of completion of work	Additional Fund Requirement in		Remarks
										2024-25	2025-26	
144	Sonepur	Tarava CHC	CHC	New Building for Existing CHC	2022-24	994.00	1089.10	497.00	31.08.2024	187.14	187.14	May ask for funds at Supplementary Stage
			CHC Total			80755.02				6843.07	6778.40	
145	Angul	Purunagarh	PHC	PHC 24x7 Building	2022-24	200.00	219.86	120.00	2023-24	27.95	27.95	May ask for funds at Supplementary Stage
146	Angul	Thakurgarh	PHC	PHC 24x7 Building	2022-24	200.00	220.00	120.00	2023-24	28.00	28.00	May ask for funds at Supplementary Stage
147	Angul	Badakerjang	PHC	PHC 24x7 Building	2022-24	200.00	220.00	120.00	2023-24	28.00	28.00	May ask for funds at Supplementary Stage
148	Angul	Kankili	PHC	PHC 24x7 Building	2022-24	200.00	219.88	120.00	2023-24	27.95	27.95	May ask for funds at Supplementary Stage
149	Angul	Pabitrnagar	PHC	Construction of New PHC Building as per IPHS	2020-21	97.00	97.00	97.00	2023-24	0.00		May ask for funds at Supplementary Stage
150	Angul	Balaramprasad PHC	PHC	Construction of New PHC Building as per IPHS	2021-22	97.00	97.00	97.00	2025-26	0.00		May ask for funds at Supplementary Stage
151	Angul	Biru PHC	PHC	Construction of New PHC Building as per IPHS	2021-22	97.00	97.00	97.00	2023-24	0.00		May ask for funds at Supplementary Stage
152	Angul	Jagannathpur PHC	PHC	Construction of New PHC Building as per IPHS	2021-22	97.00	97.00	97.00	2024-25	0.00		May ask for funds at Supplementary Stage
153	Angul	Jamardiha PHC	PHC	Construction of New PHC Building as per IPHS	2021-22	97.00	97.00	97.00	2023-24	0.00		May ask for funds at Supplementary Stage
154	Angul	Jharabeda PHC	PHC	Construction of New PHC Building as per IPHS	2021-22	97.00	97.00	97.00	2023-24	0.00		May ask for funds at Supplementary Stage
155	Angul	Rajdang PHC	PHC	Construction of New PHC Building as per IPHS	2021-22	97.00	97.00	97.00	2023-24	0.00		May ask for funds at Supplementary Stage
156	Angul	Saharagurujang PHC	PHC	Construction of New PHC Building as per IPHS	2021-22	97.00	97.00	97.00	2023-24	0.00		May ask for funds at Supplementary Stage
157	Angul	Tainsi PHC	PHC	Construction of New PHC Building as per IPHS	2021-22	97.00	97.00	97.00	2025-26	0.00		May ask for funds at Supplementary Stage
158	Angul	Talmula PHC (N)	PHC	Construction of New PHC Building as per IPHS	2021-22	97.00	97.00	97.00	2025-26	0.00		May ask for funds at Supplementary Stage
159	Angul	Purunakote	PHC	PHC Day Care Building	2022-24	97.00	97.00	48.00	2023-24	29.60		May ask for funds at Supplementary Stage
160	Balasore	Rasalpur	PHC	PHC 24x7 Building	2022-24	200.00	217.36	120.00	2025-26	0.00		May ask for funds at Supplementary Stage
161	Balasore	Irda	PHC	PHC 24x7 Building	2022-24	200.00	219.91	120.00	2025-26	0.00		May ask for funds at Supplementary Stage

D. B. Singh
15/3/2024

Sl. No.	Name of the District	Name of the Facility	Type of Facility	Name of the work	Year of Sanction of works	Total Project Cost approved (in Rs. Lakhs)	Revised cost (In lakh)	Amount Sanctioned till 2023-24 (Rs in Lakh)	Estimated year / month of completion of work	Additional Fund Requirement in		Remarks
										2024-25	2025-26	
162	Balasore	Saradhapur	PHC	PHC 24x7 Building	2022-24	200.00	219.87	120.00	2025-26	0.00		May ask for funds at Supplementary Stage
163	Balasore	Balikhanda	PHC	PHC 24x7 Building	2022-24	200.00	219.43	120.00	May-24	27.77	27.77	May ask for funds at Supplementary Stage
164	Balasore	Khirakona	PHC	PHC 24x7 Building	2022-24	200.00	218.69	120.00	May-24	27.48	27.48	May ask for funds at Supplementary Stage
165	Balasore	Manipur	PHC	PHC 24x7 Building	2022-24	200.00	219.83	120.00	May-24	27.93	27.93	May ask for funds at Supplementary Stage
166	Balasore	Bishnupur	PHC	PHC Day Care Building	2022-24	97.00	105.00	48.00	2025-26	0.00		May ask for funds at Supplementary Stage
167	Balasore	Ranasahi	PHC	PHC Day Care Building	2022-24	97.00	97.00	48.00	2025-26	0.00		May ask for funds at Supplementary Stage
168	Balasore	Khuard	PHC	PHC Day Care Building	2022-24	97.00	96.75	48.00	2025-26	0.00		May ask for funds at Supplementary Stage
169	Balasore	Salabani	PHC	PHC Day Care Building	2022-24	97.00	96.75	48.00	2025-26	0.00		May ask for funds at Supplementary Stage
170	Balasore	Shikharpur	PHC	PHC Day Care Building	2022-24	97.00	97.23	48.00	2025-26	0.00		May ask for funds at Supplementary Stage
171	Balasore	Sergarh	PHC	PHC Day Care Building	2022-24	97.00	102.24	48.00	2025-26	0.00		May ask for funds at Supplementary Stage
172	Balasore	Bagudi	PHC	PHC Day Care Building	2022-24	97.00	103.60	48.00	2025-26	0.00		May ask for funds at Supplementary Stage
173	Baragarh	Kharamunda	PHC	PHC 24x7 Building	2022-24	200.00	217.13	120.00	2023-24	26.85	26.85	May ask for funds at Supplementary Stage
174	Baragarh	Talpadar	PHC	PHC 24x7 Building	2022-24	200.00	217.23	120.00	2023-24	26.89	26.89	May ask for funds at Supplementary Stage
175	Baragarh	Jharabandha	PHC	PHC 24x7 Building	2022-24	200.00	217.89	120.00	2023-24	27.16	27.16	May ask for funds at Supplementary Stage
176	Baragarh	Jamsat	PHC	PHC 24x7 Building	2022-24	200.00	216.69	120.00	2023-24	26.68	26.68	May ask for funds at Supplementary Stage
177	Baragarh	Buden	PHC	Construction of New PHC Building as per IPHS	2021-22	97.00	106.05	97.00	2025-26	0.00		May ask for funds at Supplementary Stage
178	Baragarh	Ambabhana	PHC	PHC Day Care Building	2022-24	97.00	106.47	48.00	2025-26	0.00		May ask for funds at Supplementary Stage
179	Baragarh	Larambha	PHC	PHC Day Care Building	2022-24	97.00	106.66	48.00	2025-26	0.00		May ask for funds at Supplementary Stage
180	Baragarh	Birmal	PHC	PHC Day Care Building	2022-24	97.00	106.24	48.00	2025-26	0.00		May ask for funds at Supplementary Stage
181	Baragarh	Kumbhari	PHC	PHC Day Care Building	2022-24	97.00	106.69	48.00	2025-26	0.00		May ask for funds at Supplementary Stage
182	Baragarh	Dahita	PHC	PHC Day Care Building	2022-24	97.00	105.56	48.00	2025-26	0.00		May ask for funds at Supplementary Stage

D. B. S.
15/3/2024

Sl. No.	Name of the District	Name of the Facility	Type of Facility	Name of the work	Year of Sanction of works	Total Project Cost approved (in Rs. Lakhs)	Revised cost (In lakh)	Amount Sanctioned till 2023-24 (Rs in Lakh)	Estimated year / month of completion of work	Additional Fund Requirement in		Remarks
										2024-25	2025-26	
183	Bhadrak	Aradi	PHC	PHC 24x7 Building	2022-24	200.00	217.11	120.00	2023-24	26.85	26.85	May ask for funds at Supplementary Stage
184	Bhadrak	Baincha	PHC	PHC 24x7 Building	2022-24	200.00	218.92	120.00	2023-24	27.57	27.57	May ask for funds at Supplementary Stage
185	Bhadrak	PHC(N) Asurali	PHC	Construction of New PHC Building as per IPHS	2021-22	97.00	97.00	97.00	2023-24	0.00		May ask for funds at Supplementary Stage
186	Bhadrak	PHC(N) Balipatana	PHC	Construction of New PHC Building as per IPHS	2021-22	97.00	97.00	97.00	2023-24	0.00		May ask for funds at Supplementary Stage
187	Bhadrak	PHC(N) Bodak	PHC	Construction of New PHC Building as per IPHS	2021-22	97.00	97.00	97.00	2023-24	0.00		May ask for funds at Supplementary Stage
188	Bhadrak	PHC(N) Kaupur	PHC	Construction of New PHC Building as per IPHS	2021-22	97.00	97.00	97.00	2023-24	0.00		May ask for funds at Supplementary Stage
189	Bhadrak	PHC(N) Manjuri road	PHC	Construction of New PHC Building as per IPHS	2021-22	97.00	97.00	97.00	2023-24	0.00		May ask for funds at Supplementary Stage
190	Bhadrak	PHC(N) Saheed nagar	PHC	Construction of New PHC Building as per IPHS	2021-22	97.00	97.00	97.00	2023-24	0.00		May ask for funds at Supplementary Stage
191	Bhadrak	Ambroli	PHC	PHC Day Care Building	2022-24	97.00	97.00	48.00	2023-24	29.60		May ask for funds at Supplementary Stage
192	Bhadrak	Nadigaon	PHC	PHC Day Care Building	2022-24	97.00	97.00	48.00	2025-26	0.00		May ask for funds at Supplementary Stage
193	Bhadrak	Guamal	PHC	PHC Day Care Building	2022-24	97.00	97.00	48.00	2025-26	0.00		May ask for funds at Supplementary Stage
194	Bolangir	Bangomunda	PHC	PHC 24x7 Building	2022-24	200.00	219.96	120.00	Mar-24	27.99	27.99	May ask for funds at Supplementary Stage
195	Bolangir	Kusanga	PHC	PHC 24x7 Building	2022-24	200.00	217.62	120.00	Mar-24	27.05	27.05	May ask for funds at Supplementary Stage
196	Bolangir	Mahimunda	PHC	PHC 24x7 Building	2022-24	200.00	219.89	120.00	Mar-24	27.96	27.96	May ask for funds at Supplementary Stage
197	Bolangir	Tikrapada	PHC	PHC 24x7 Building	2022-24	200.00	218.68	120.00	Mar-24	27.47	27.47	May ask for funds at Supplementary Stage
198	Bolangir	Duduka	PHC	PHC Day Care Building	2022-24	97.00	97.00	48.00	Dec-23	29.60		May ask for funds at Supplementary Stage
199	Bolangir	Roth	PHC	PHC Day Care Building	2022-24	97.00	97.00	48.00	Dec-23	29.60		May ask for funds at Supplementary Stage
200	Bolangir	Chulifunka	PHC	PHC Day Care Building	2022-24	97.00	97.00	48.00	Dec-23	29.60		May ask for funds at Supplementary Stage
201	Bolangir	Mandal	PHC	PHC Day Care Building	2022-24	97.00	97.00	48.00	Dec-23	29.60		May ask for funds at Supplementary Stage
202	Bolangir	Bandhpara	PHC	PHC Day Care Building	2022-24	97.00	97.00	48.00	Dec-23	29.60		May ask for funds at Supplementary Stage
203	Bolangir	Harisankar	PHC	PHC Day Care Building	2022-24	97.00	97.00	48.00	Dec-23	29.60		May ask for funds at Supplementary Stage

D. B. G.
15/3/2024

Sl. No.	Name of the District	Name of the Facility	Type of Facility	Name of the work	Year of Sanction of works	Total Project Cost approved (in Rs. Lakhs)	Revised cost (In lakh)	Amount Sanctioned till 2023-24 (Rs in Lakh)	Estimated year / month of completion of work	Additional Fund Requirement in		Remarks
										2024-25	2025-26	
204	Bolangir	Dhandamunda	PHC	PHC Day Care Building	2022-24	97.00	97.00	48.00	Dec-23	29.60		May ask for funds at Supplementary Stage
205	Bolangir	Badimunda	PHC	PHC Day Care Building	2022-24	97.00	97.00	48.00	Dec-23	29.60		May ask for funds at Supplementary Stage
206	Bolangir	Patrapali	PHC	PHC Day Care Building	2022-24	97.00	97.00	48.00	Dec-23	29.60		May ask for funds at Supplementary Stage
207	Bolangir	Bhainsa	PHC	PHC Day Care Building	2022-24	97.00	97.00	48.00	Dec-23	29.60		May ask for funds at Supplementary Stage
208	Bolangir	Solabandha	PHC	PHC Day Care Building	2022-24	97.00	97.00	48.00	Dec-23	29.60		May ask for funds at Supplementary Stage
209	Bolangir	Belgaon	PHC	PHC Day Care Building	2022-24	97.00	97.00	48.00	Dec-23	29.60		May ask for funds at Supplementary Stage
210	Bolangir	Bhatipada	PHC	PHC Day Care Building	2022-24	97.00	97.00	48.00	Dec-23	29.60		May ask for funds at Supplementary Stage
211	Boudh	Baghiapada	PHC	PHC 24x7 Building	2022-24	200.00	214.64	120.00	2023-24	25.86	25.86	May ask for funds at Supplementary Stage
212	Boudh	Sagada	PHC	PHC 24x7 Building	2022-24	200.00	212.56	120.00	2023-24	25.03	25.03	May ask for funds at Supplementary Stage
213	Boudh	Talagaon	PHC	PHC 24x7 Building	2022-24	200.00	200.00	120.00	2025-26	0.00		May ask for funds at Supplementary Stage
214	Boudh	Charichak	PHC	PHC Day Care Building	2022-24	97.00	97.00	48.00	2025-26	0.00		May ask for funds at Supplementary Stage
215	Boudh	Ghantapada	PHC	PHC Day Care Building	2022-24	97.00	97.00	48.00	2025-26	0.00		May ask for funds at Supplementary Stage
216	Boudh	Palasaguda	PHC	PHC Day Care Building	2022-24	97.00	97.00	48.00	2025-26	0.00		May ask for funds at Supplementary Stage
217	Cuttack	Tulasipur	PHC	PHC 24x7 Building	2022-24	200.00	218.98	120.00	2023-24	27.59	27.59	May ask for funds at Supplementary Stage
218	Cuttack	Govindpur	PHC	PHC 24x7 Building	2022-24	200.00	219.92	120.00	2025-26	0.00		May ask for funds at Supplementary Stage
219	Cuttack	Bhiruda	PHC	PHC 24x7 Building	2022-24	200.00	a/a not done	120.00	2025-26	0.00		May ask for funds at Supplementary Stage
220	Cuttack	Bhadreswar	PHC	Construction of New PHC Building as per IPHS	2021-22	97.00	a/a not done	97.00	2025-26	0.00		May ask for funds at Supplementary Stage
221	Cuttack	Bhagatpur A.H	PHC	Construction of New PHC Building as per IPHS	2021-22	97.00	a/a not done	97.00	2025-26	0.00		May ask for funds at Supplementary Stage
222	Cuttack	Kalapathar	PHC	Construction of New PHC Building as per IPHS	2021-22	97.00	a/a not done	97.00	2025-26	0.00		May ask for funds at Supplementary Stage
223	Cuttack	Nadiasahaspur	PHC	Construction of New PHC Building as per IPHS	2021-22	97.00	a/a not done	97.00	2025-26	0.00		May ask for funds at Supplementary Stage
224	Cuttack	Safa	PHC	Construction of New PHC Building as per IPHS	2021-22	97.00	a/a not done	97.00	2025-26	0.00		May ask for funds at Supplementary Stage

D. B. G.
15/3/2024

Sl. No.	Name of the District	Name of the Facility	Type of Facility	Name of the work	Year of Sanction of works	Total Project Cost approved (in Rs. Lakhs)	Revised cost (In lakh)	Amount Sanctioned till 2023-24 (Rs in Lakh)	Estimated year / month of completion of work	Additional Fund Requirement in		Remarks
										2024-25	2025-26	
225	Cuttack	Santapur	PHC	Construction of New PHC Building as per IPHS	2021-22	97.00	97.00	97.00	2025-26	0.00		May ask for funds at Supplementary Stage
226	Cuttack	Talabasta	PHC	Construction of New PHC Building as per IPHS	2021-22	97.00	a/a not done	97.00	2025-26	0.00		May ask for funds at Supplementary Stage
227	Cuttack	Tentol PHC(N)	PHC	Construction of New PHC Building as per IPHS	2021-22	97.00	a/a not done	97.00	2025-26	0.00		May ask for funds at Supplementary Stage
228	Cuttack	Khuntuni	PHC	PHC Day Care Building	2022-24	97.00	a/a not done	48.00	2025-26	0.00		May ask for funds at Supplementary Stage
229	Cuttack	Bangurisinga	PHC	PHC Day Care Building	2022-24	97.00	a/a not done	48.00	2025-26	0.00		May ask for funds at Supplementary Stage
230	Cuttack	Brahmapura	PHC	PHC Day Care Building	2022-24	97.00	a/a not done	48.00	2025-26	0.00		May ask for funds at Supplementary Stage
231	Cuttack	Mundali	PHC	PHC Day Care Building	2022-24	97.00	a/a not done	48.00	2025-26	0.00		May ask for funds at Supplementary Stage
232	Cuttack	Kishorenagar	PHC	PHC Day Care Building	2022-24	97.00	a/a not done	48.00	2025-26	0.00		May ask for funds at Supplementary Stage
233	Cuttack	Handibhanga	PHC	PHC Day Care Building	2022-24	97.00	97.00	48.00	2025-26	0.00		May ask for funds at Supplementary Stage
234	Cuttack	Kundipadia	PHC	PHC Day Care Building	2022-24	97.00	a/a not done	48.00	2025-26	0.00		May ask for funds at Supplementary Stage
235	Cuttack	Sagar	PHC	PHC Day Care Building	2022-24	97.00	a/a not done	48.00	2025-26	0.00		May ask for funds at Supplementary Stage
236	Cuttack	Asureswar	PHC	PHC Day Care Building	2022-24	97.00	97.00	48.00	2025-26	0.00		May ask for funds at Supplementary Stage
237	Cuttack	Badanuaput	PHC	PHC Day Care Building	2022-24	97.00	a/a not done	48.00	2025-26	0.00		May ask for funds at Supplementary Stage
238	Deogarh	Palasama OH	PHC	PHC 24x7 Building	2022-24	200.00	219.92	120.00	2025-26	0.00		May ask for funds at Supplementary Stage
239	Deogarh	Budhapal PHC(N)	PHC	Construction of New PHC Building as per IPHS	2021-22	97.00	103.25	97.00	2023-24	0.00		May ask for funds at Supplementary Stage
240	Deogarh	Kandhal PHC(N)	PHC	Construction of New PHC Building as per IPHS	2021-22	97.00	103.07	97.00	2023-24	0.00		May ask for funds at Supplementary Stage
241	Deogarh	Reamal	PHC	PHC Day Care Building	2022-24	97.00	106.00	48.00	2023-24	36.80		May ask for funds at Supplementary Stage
242	Deogarh	Kansar	PHC	PHC Day Care Building	2022-24	97.00	105.22	48.00	2023-24	36.18		May ask for funds at Supplementary Stage
243	Dhenkanal	Marthapur	PHC	PHC 24x7 Building	2022-24	200.00	215.52	120.00	2023-24	26.21	26.21	May ask for funds at Supplementary Stage
244	Dhenkanal	Baladiabandha	PHC	PHC 24x7 Building	2022-24	200.00	215.52	120.00	2023-24	26.21	26.21	May ask for funds at Supplementary Stage
245	Dhenkanal	Barua	PHC	PHC Day Care Building	2022-24	97.00	a/a not done	48.00	2025-26	0.00		May ask for funds at Supplementary Stage

D. B. S.
15/3/2024

Sl. No.	Name of the District	Name of the Facility	Type of Facility	Name of the work	Year of Sanction of works	Total Project Cost approved (in Rs. Lakhs)	Revised cost (In lakh)	Amount Sanctioned till 2023-24 (Rs in Lakh)	Estimated year / month of completion of work	Additional Fund Requirement in		Remarks
										2024-25	2025-26	
246	Dhenkanal	Dadaraghati	PHC	PHC Day Care Building	2022-24	97.00	a/a not done	48.00	2025-26	0.00		May ask for funds at Supplementary Stage
247	Dhenkanal	Bedapada	PHC	PHC Day Care Building	2022-24	97.00	a/a not done	48.00	2025-26	0.00		May ask for funds at Supplementary Stage
248	Dhenkanal	Paikapurunakote	PHC	PHC Day Care Building	2022-24	97.00	a/a not done	48.00	2025-26	0.00		May ask for funds at Supplementary Stage
249	Dhenkanal	Guneibili	PHC	PHC Day Care Building	2022-24	97.00	a/a not done	48.00	2025-26	0.00		May ask for funds at Supplementary Stage
250	Dhenkanal	Kantiokateni	PHC	PHC Day Care Building	2022-24	97.00	a/a not done	48.00	2025-26	0.00		May ask for funds at Supplementary Stage
251	Dhenkanal	Muktapasi	PHC	PHC Day Care Building	2022-24	97.00	a/a not done	48.00	2025-26	0.00		May ask for funds at Supplementary Stage
252	Dhenkanal	Pingua	PHC	PHC Day Care Building	2022-24	97.00	a/a not done	48.00	2025-26	0.00		May ask for funds at Supplementary Stage
253	Dhenkanal	Mahabiroad PHC	PHC	Construction of New PHC Building as per IPHS	2021-22	78.00	78.00	78.00	2023-24	0.00		May ask for funds at Supplementary Stage
254	Dhenkanal	Pangatira PHC	PHC	Construction of New PHC Building as per IPHS	2021-22	78.00	78.00	78.00	2023-24	0.00		May ask for funds at Supplementary Stage
255	Gajapati	Koinpur	PHC	PHC 24x7 Building	2022-24	200.00	218.17	120.00	2024-25	27.27	27.27	May ask for funds at Supplementary Stage
256	Gajapati	Nuagada	PHC	PHC 24x7 Building	2022-24	200.00	218.17	120.00	2023-24	27.27	27.27	May ask for funds at Supplementary Stage
257	Gajapati	Ramagiri	PHC	PHC 24x7 Building	2022-24	200.00	218.17	120.00	2024-25	27.27	27.27	May ask for funds at Supplementary Stage
258	Gajapati	Jeerango	PHC	PHC 24x7 Building	2022-24	200.00	218.17	120.00	2023-24	27.27	27.27	May ask for funds at Supplementary Stage
259	Gajapati	Birikote	PHC	Construction of New PHC Building as per IPHS	2021-22	97.00	106.69	97.00	2025-26	0.00		May ask for funds at Supplementary Stage
260	Gajapati	Keradango	PHC	Construction of New PHC Building as per IPHS	2021-22	97.00	106.69	97.00	2025-26	0.00		May ask for funds at Supplementary Stage
261	Gajapati	Loba	PHC	PHC Day Care Building	2022-24	97.00	106.69	48.00	2025-26	0.00		May ask for funds at Supplementary Stage
262	Gajapati	Namanguda	PHC	PHC Day Care Building	2022-24	97.00	106.69	48.00	2025-26	0.00		May ask for funds at Supplementary Stage
263	Gajapati	Khandava	PHC	PHC Day Care Building	2022-24	97.00	106.69	48.00	2025-26	0.00		May ask for funds at Supplementary Stage
264	Ganjam	Nuapada	PHC	PHC 24x7 Building	2022-24	200.00	217.53	120.00	2023-24	0.00		May ask for funds at Supplementary Stage
265	Ganjam	Bhismagiri	PHC	PHC 24x7 Building	2022-24	200.00	219.95	120.00	2023-24	0.00		May ask for funds at
266	Ganjam	Sunadei	PHC	PHC 24x7 Building	2022-24	200.00	219.79	120.00	2023-24	0.00		May ask for funds at Supplementary Stage
267	Ganjam	Dengaosta	PHC	PHC 24x7 Building	2022-24	200.00	216.89	120.00	2023-24	0.00		May ask for funds at Supplementary Stage

15/3/2024

Sl. No.	Name of the District	Name of the Facility	Type of Facility	Name of the work	Year of Sanction of works	Total Project Cost approved (in Rs. Lakhs)	Revised cost (In lakh)	Amount Sanctioned till 2023-24 (Rs in Lakh)	Estimated year / month of completion of work	Additional Fund Requirement in		Remarks
										2024-25	2025-26	
268	Ganjam	Pudamari	PHC	PHC 24x7 Building	2022-24	200.00	218.75	120.00	2023-24	0.00		May ask for funds at Supplementary Stage
269	Ganjam	Gochha	PHC	PHC 24x7 Building	2022-24	200.00	219.63	120.00	2023-24	0.00		May ask for funds at Supplementary Stage
270	Ganjam	Alarigada	PHC	Construction of New PHC Building as per IPHS	2021-22	97.00	97.00	97.00	2023-24	0.00		May ask for funds at Supplementary Stage
271	Ganjam	PHC(N) Bahadapadar	PHC	Construction of New PHC Building as per IPHS	2021-22	97.00	a/a not done	97.00	2023-24	0.00		May ask for funds at Supplementary Stage
272	Ganjam	PHC(N) Banthapalli	PHC	Construction of New PHC Building as per IPHS	2021-22	97.00	97.00	97.00	2023-24	0.00		May ask for funds at Supplementary Stage
273	Ganjam	PHC(N) Bhattanai	PHC	Construction of New PHC Building as per IPHS	2021-22	97.00	97.00	97.00	2023-24	0.00		May ask for funds at Supplementary Stage
274	Ganjam	PHC(N) Chamunda	PHC	Construction of New PHC Building as per IPHS	2021-22	97.00	a/a not done	97.00	2023-24	0.00		May ask for funds at Supplementary Stage
275	Ganjam	PHC(N) B.N.Pur	PHC	Construction of New PHC Building as per IPHS	2021-22	97.00	a/a not done	97.00	2023-24	0.00		May ask for funds at Supplementary Stage
276	Ganjam	PHC(N) Chirikipadasasan	PHC	Construction of New PHC Building as per IPHS	2021-22	97.00	97.00	97.00	2023-24	0.00		May ask for funds at Supplementary Stage
277	Ganjam	PHC(N) Daha	PHC	Construction of New PHC Building as per IPHS	2021-22	97.00	a/a not done	97.00	2023-24	0.00		May ask for funds at Supplementary Stage
278	Ganjam	PHC(N) Jagamohan	PHC	Construction of New PHC Building as per IPHS	2021-22	97.00	97.00	97.00	2023-24	0.00		May ask for funds at Supplementary Stage
279	Ganjam	PHC(N) Jharipadar	PHC	Construction of New PHC Building as per IPHS	2021-22	97.00	97.00	97.00	2023-24	0.00		May ask for funds at Supplementary Stage
280	Ganjam	PHC(N) Kahneipur	PHC	Construction of New PHC Building as per IPHS	2021-22	97.00	a/a not done	97.00	2023-24	0.00		May ask for funds at Supplementary Stage
281	Ganjam	PHC(N) Karabalua	PHC	Construction of New PHC Building as per IPHS	2021-22	97.00	97.00	97.00	2023-24	0.00		May ask for funds at Supplementary Stage
282	Ganjam	PHC(N) Kotilingi	PHC	Construction of New PHC Building as per IPHS	2021-22	97.00	97.00	97.00	2023-24	0.00		May ask for funds at Supplementary Stage
283	Ganjam	PHC(N) Alasu	PHC	Construction of New PHC Building as per IPHS	2021-22	97.00	a/a not done	97.00	2023-24	0.00		May ask for funds at Supplementary Stage
284	Ganjam	PHC(N) Padhalo jaypur	PHC	Construction of New PHC Building as per IPHS	2021-22	97.00	97.00	97.00	2023-24	0.00		May ask for funds at Supplementary Stage
285	Ganjam	PHC(N) Pandia	PHC	Construction of New PHC Building as per IPHS	2021-22	97.00	97.00	97.00	2023-24	0.00		May ask for funds at Supplementary Stage
286	Ganjam	PHC(N) Pathara	PHC	Construction of New PHC Building as per IPHS	2021-22	97.00	a/a not done	97.00	2023-24	0.00		May ask for funds at Supplementary Stage

D. B. / 15/3/2024

Sl. No.	Name of the District	Name of the Facility	Type of Facility	Name of the work	Year of Sanction of works	Total Project Cost approved (in Rs. Lakhs)	Revised cost (In lakh)	Amount Sanctioned till 2023-24 (Rs in Lakh)	Estimated year / month of completion of work	Additional Fund Requirement in		Remarks
										2024-25	2025-26	
287	Ganjam	PHC(N) Rambha	PHC	Construction of New PHC Building as per IPHS	2021-22	97.00	97.00	97.00	2023-24	0.00		May ask for funds at Supplementary Stage
288	Ganjam	PHC(N) Sidheswara	PHC	Construction of New PHC Building as per IPHS	2021-22	97.00	97.00	97.00	2023-24	0.00		May ask for funds at Supplementary Stage
289	Ganjam	PHC(N) Sundarpur	PHC	Construction of New PHC Building as per IPHS	2021-22	97.00	97.00	97.00	2023-24	0.00		May ask for funds at Supplementary Stage
290	Ganjam	Saru	PHC	Construction of New PHC Building as per IPHS	2021-22	97.00	97.00	97.00	2023-24	0.00		May ask for funds at Supplementary Stage
291	Ganjam	Beguniapada	PHC	PHC Day Care Building	2022-24	97.00	a/a not done	48.00	2023-24	0.00		May ask for funds at Supplementary Stage
292	Ganjam	Sumandi	PHC	PHC Day Care Building	2022-24	97.00	97.00	48.00	2023-24	0.00		May ask for funds at Supplementary Stage
293	Ganjam	Surala	PHC	PHC Day Care Building	2022-24	97.00	97.00	48.00	2023-24	0.00		May ask for funds at Supplementary Stage
294	Ganjam	Padmanavpur	PHC	PHC Day Care Building	2022-24	97.00	97.00	48.00	2023-24	0.00		May ask for funds at Supplementary Stage
295	Ganjam	Dayanidhipur	PHC	PHC Day Care Building	2022-24	97.00	a/a not done	48.00	2023-24	0.00		May ask for funds at Supplementary Stage
296	Ganjam	Surangi	PHC	PHC Day Care Building	2022-24	97.00	97.00	48.00	2023-24	0.00		May ask for funds at Supplementary Stage
297	Ganjam	B.Kharida	PHC	PHC Day Care Building	2022-24	97.00	97.00	48.00	2023-24	0.00		May ask for funds at Supplementary Stage
298	Ganjam	Pratapur	PHC	PHC Day Care Building	2022-24	97.00	97.00	48.00	2023-24	0.00		May ask for funds at Supplementary Stage
299	Ganjam	Sunathara	PHC	PHC Day Care Building	2022-24	97.00	97.00	48.00	2023-24	0.00		May ask for funds at Supplementary Stage
300	Ganjam	Karadakana	PHC	PHC Day Care Building	2022-24	97.00	97.00	48.00	2023-24	0.00		May ask for funds at Supplementary Stage
301	Jagatsinghpur	DASABATIA	PHC	PHC Day Care Building	2022-24	97.00	a/a not done	48.00	2025-26	0.00		May ask for funds at Supplementary Stage
302	Jagatsinghpur	TARASAH	PHC	PHC Day Care Building	2022-24	97.00	a/a not done	48.00	2025-26	0.00		May ask for funds at Supplementary Stage
303	Jagatsinghpur	Bagalpur	PHC	PHC Day Care Building	2022-24	97.00	a/a not done	48.00	2025-26	0.00		May ask for funds at Supplementary Stage
304	Jagatsinghpur	Kolar	PHC	PHC Day Care Building	2022-24	97.00	a/a not done	48.00	2025-26	0.00		May ask for funds at Supplementary Stage
305	Jajpur	PHC Barapada	PHC	Construction of New PHC Building as per IPHS	2021-22	97.00	97.00	97.00	2025-26	0.00		May ask for funds at Supplementary Stage

15/3/2024

Sl. No.	Name of the District	Name of the Facility	Type of Facility	Name of the work	Year of Sanction of works	Total Project Cost approved (in Rs. Lakhs)	Revised cost (In lakh)	Amount Sanctioned till 2023-24 (Rs in Lakh)	Estimated year / month of completion of work	Additional Fund Requirement in		Remarks
										2024-25	2025-26	
306	Jajpur	PHC Haladidiha	PHC	Construction of New PHC Building as per IPHS	2021-22	97.00	97.00	97.00	2025-26	0.00		May ask for funds at Supplementary Stage
307	Jajpur	PHC Kanyagola	PHC	Construction of New PHC Building as per IPHS	2021-22	97.00	97.00	97.00	2025-26	0.00		May ask for funds at Supplementary Stage
308	Jajpur	PHC Pritipur	PHC	Construction of New PHC Building as per IPHS	2021-22	97.00	97.00	97.00	2025-26	0.00		May ask for funds at Supplementary Stage
309	Jharsuguda	Bhadimal	PHC	PHC Day Care Building	2022-24	97.00	a/a not done	48.00	2025-26	0.00		May ask for funds at Supplementary Stage
310	Jharsuguda	Adhapara	PHC	PHC Day Care Building	2022-24	97.00	a/a not done	48.00	2025-26	0.00		May ask for funds at Supplementary Stage
311	Kalahandi	Artal	PHC	PHC 24x7 Building	2022-24	200.00	219.00	120.00	Mar-24	27.75	27.75	May ask for funds at Supplementary Stage
312	Kalahandi	Nakrundi	PHC	PHC 24x7 Building	2022-24	200.00	219.00	120.00	Mar-24	27.75	27.75	May ask for funds at Supplementary Stage
313	Kalahandi	Mahaling PHC	PHC	Construction of New PHC Building as per IPHS	2021-22	97.00	97.00	97.00	Oct-23	0.00		May ask for funds at Supplementary Stage
314	Kalahandi	Kulhari	PHC	PHC Day Care Building	2022-24	97.00	97.00	48.00	Mar-24	29.60		May ask for funds at Supplementary Stage
315	Kalahandi	Mahichalla	PHC	PHC Day Care Building	2022-24	97.00	97.00	48.00	Mar-24	29.60		May ask for funds at Supplementary Stage
316	Kalahandi	Badapadaguda	PHC	PHC Day Care Building	2022-24	97.00	97.00	48.00	Mar-24	29.60		May ask for funds at Supplementary Stage
317	Kalahandi	Bengaon	PHC	PHC Day Care Building	2022-24	97.00	97.00	48.00	Mar-24	29.60		May ask for funds at Supplementary Stage
318	Kalahandi	Madanpur	PHC	PHC Day Care Building	2022-24	97.00	97.00	48.00	Mar-24	29.60		May ask for funds at Supplementary Stage
319	Kandhamal	Sudra	PHC	PHC 24x7 Building	2022-24	200.00	219.97	120.00	2024-25	0.00		May ask for funds at Supplementary Stage
320	Kandhamal	Mardipanga	PHC	PHC 24x7 Building	2022-24	200.00	220.00	120.00	2024-25	0.00		May ask for funds at Supplementary Stage
321	Kandhamal	Kelamaha	PHC	PHC 24x7 Building	2022-24	200.00	219.99	120.00	2024-25	28.00	28.00	May ask for funds at Supplementary Stage
322	Kandhamal	Bilabadi	PHC	PHC 24x7 Building	2022-24	200.00	220.00	120.00	2024-25	0.00		May ask for funds at Supplementary Stage
323	Kandhamal	Balandapada OH	PHC	PHC 24x7 Building	2022-24	200.00	219.98	120.00	2024-25	27.99	27.99	May ask for funds at Supplementary Stage
324	Kandhamal	Sindhirigaon	PHC	PHC 24x7 Building	2022-24	200.00	219.85	120.00	2024-25	0.00		May ask for funds at Supplementary Stage
325	Kandhamal	Bamunigaon	PHC	Construction of New PHC Building as per IPHS	2021-22	97.00	97.00	97.00	2024-25	0.00		May ask for funds at Supplementary Stage
326	Kandhamal	Simanbadi	PHC	Construction of New PHC Building as per IPHS	2021-22	97.00	97.00	97.00	2024-25	0.00		May ask for funds at Supplementary Stage

D. B. S.
15/3/2024

Sl. No.	Name of the District	Name of the Facility	Type of Facility	Name of the work	Year of Sanction of works	Total Project Cost approved (in Rs. Lakhs)	Revised cost (In lakh)	Amount Sanctioned till 2023-24 (Rs in Lakh)	Estimated year / month of completion of work	Additional Fund Requirement in		Remarks
										2024-25	2025-26	
327	Kandhamal	Jidubadi	PHC	Construction of New PHC Building as per IPHS	2021-22	97.00	97.00	97.00	2024-25	0.00		May ask for funds at Supplementary Stage
328	Kandhamal	PHC(N) Indragarh	PHC	Construction of New PHC Building as per IPHS	2021-22	97.00	97.00	97.00	2024-25	0.00		May ask for funds at Supplementary Stage
329	Kandhamal	Sudrukumpa	PHC	Construction of New PHC Building as per IPHS	2021-22	97.00	97.00	97.00	2023-24	0.00		May ask for funds at Supplementary Stage
330	Kandhamal	Khamankhole	PHC	PHC Day Care Building	2022-24	97.00	97.00	48.00	2023-24	29.60		May ask for funds at Supplementary Stage
331	Kandhamal	Possara	PHC	PHC Day Care Building	2022-24	97.00	97.00	48.00	2023-24	29.60		May ask for funds at Supplementary Stage
332	Kandhamal	Naringijhola	PHC	PHC Day Care Building	2022-24	97.00	97.00	48.00	2023-24	29.60		May ask for funds at Supplementary Stage
333	Kandhamal	Sikarmaha	PHC	PHC Day Care Building	2022-24	97.00	97.00	48.00	2023-24	29.60		May ask for funds at Supplementary Stage
334	Kandhamal	Srirampur	PHC	PHC Day Care Building	2022-24	97.00	97.00	48.00	2024-25	0.00		May ask for funds at Supplementary Stage
335	Kandhamal	Sugudabadi	PHC	PHC Day Care Building	2022-24	97.00	97.00	48.00	2024-25	29.60		May ask for funds at Supplementary Stage
336	Kandhamal	Lankagada	PHC	PHC Day Care Building	2022-24	97.00	97.00	48.00	2024-25	0.00		May ask for funds at Supplementary Stage
337	Kandhamal	Sunagaon	PHC	PHC Day Care Building	2022-24	97.00	97.00	48.00	2023-24	29.60		May ask for funds at Supplementary Stage
338	Kendrapara	Mundala-Harianka	PHC	PHC 24x7 Building	2022-24	200.00	238.80	120.00	Dec-24	0.00		May ask for funds at Supplementary Stage
339	Kendrapara	Batighar	PHC	PHC 24x7 Building	2022-24	200.00	219.87	120.00	Dec-24	0.00		May ask for funds at Supplementary Stage
340	Kendrapara	Sanajaria	PHC	PHC 24x7 Building	2022-24	200.00	240.91	120.00	2025-26	0.00		May ask for funds at Supplementary Stage
341	Kendrapara	Rankalaraghunathpur	PHC	PHC 24x7 Building	2022-24	200.00	245.08	120.00	2024-25	0.00		May ask for funds at Supplementary Stage
342	Kendrapara	Badapada	PHC	PHC 24x7 Building	2022-24	200.00	219.86	120.00	2024-25	0.00		May ask for funds at Supplementary Stage
343	Kendrapara	Gupti	PHC	PHC 24x7 Building	2022-24	200.00	246.39	120.00	2024-25	0.00		May ask for funds at Supplementary Stage
344	Kendrapara	Tendakuda	PHC	PHC Day Care Building	2022-24	97.00	106.20	48.00	Aug-24	0.00		May ask for funds at Supplementary Stage
345	Kendrapara	Ayaba	PHC	PHC Day Care Building	2022-24	97.00	105.40	48.00	Aug-24	0.00		May ask for funds at Supplementary Stage
346	Kendrapara	Balia	PHC	PHC Day Care Building	2022-24	97.00	105.60	48.00	Aug-24	0.00		May ask for funds at Supplementary Stage
347	Kendrapara	Korua	PHC	PHC Day Care Building	2022-24	97.00	105.75	48.00	Aug-24	0.00		May ask for funds at Supplementary Stage

D. B. G.
15/3/2024

Sl. No.	Name of the District	Name of the Facility	Type of Facility	Name of the work	Year of Sanction of works	Total Project Cost approved (in Rs. Lakhs)	Revised cost (In lakh)	Amount Sanctioned till 2023-24 (Rs in Lakh)	Estimated year / month of completion of work	Additional Fund Requirement in		Remarks
										2024-25	2025-26	
348	Kendrapara	Pailo	PHC	PHC Day Care Building	2022-24	97.00	106.35	48.00	Aug-24	0.00		May ask for funds at Supplementary Stage
349	Kendrapara	Katana	PHC	PHC Day Care Building	2022-24	97.00	105.45	48.00	Aug-24	0.00		May ask for funds at Supplementary Stage
350	Keonjhar	Baikala PHC	PHC	Construction of New PHC Building as per IPHS	2021-22	97.00	97.00	97.00	2023-24	0.00		May ask for funds at Supplementary Stage
351	Keonjhar	Kaliahota AH	PHC	Construction of New PHC Building as per IPHS	2021-22	78.00	78.00	97.00	2023-24	0.00		May ask for funds at Supplementary Stage
352	Keonjhar	Mugupur PHC	PHC	Construction of New PHC Building as per IPHS	2021-22	78.00	78.00	97.00	2023-24	0.00		May ask for funds at Supplementary Stage
353	Keonjhar	PB Goda PHC	PHC	Construction of New PHC Building as per IPHS	2021-22	78.00	78.00	97.00	2023-24	0.00		May ask for funds at Supplementary Stage
354	Keonjhar	Rajnagar PHC	PHC	Construction of New PHC Building as per IPHS	2021-22	78.00	78.00	97.00	2023-24	0.00		May ask for funds at Supplementary Stage
355	Keonjhar	Talajagar PHC	PHC	Construction of New PHC Building as per IPHS	2021-22	78.00	78.00	97.00	2023-24	0.00		May ask for funds at Supplementary Stage
356	Khurda	Malipada	PHC	PHC 24x7 Building	2022-24	200.00	206.00	120.00	2023/31.12.2024	0.00		May ask for funds at Supplementary Stage
357	Khurda	PHC(N)Niladriprasad	PHC	Construction of New PHC Building as per IPHS	2021-22	97.00	102.67	97.00	2023/31.12.2024	0.00		May ask for funds at Supplementary Stage
358	Khurda	PHC(N)Pichukuli	PHC	Construction of New PHC Building as per IPHS	2021-22	97.00	104.00	97.00	2023/31.12.2024	0.00		May ask for funds at Supplementary Stage
359	Khurda	PHC(N)Podadiha	PHC	Construction of New PHC Building as per IPHS	2021-22	97.00	95.37	97.00	2023/31.12.2024	0.00		May ask for funds at Supplementary Stage
360	Khurda	PHC(N)Rajas	PHC	Construction of New PHC Building as per IPHS	2021-22	97.00	97.00	97.00	2023/31.12.2024	0.00		May ask for funds at Supplementary Stage
361	Khurda	PHC(N)Sunakhala	PHC	Construction of New PHC Building as per IPHS	2021-22	97.00	102.29	97.00	2023/31.12.2024	0.00		May ask for funds at Supplementary Stage
362	Khurda	Halanda	PHC	PHC Day Care Building	2022-24	97.00	102.67	48.00	2023/31.12.2024	0.00		May ask for funds at Supplementary Stage
363	Khurda	Chandaka	PHC	PHC Day Care Building	2022-24	97.00	102.00	48.00	2023/31.12.2024	0.00		May ask for funds at Supplementary Stage
364	Koraput	Ramgiri	PHC	PHC 24x7 Building	2022-24	200.00	200.00	120.00	2024-25	0.00		May ask for funds at Supplementary Stage
365	Koraput	Katharagada	PHC	PHC 24x7 Building	2022-24	200.00	200.00	120.00	2024-25	0.00		May ask for funds at Supplementary Stage
366	Koraput	Dumbaguda	PHC	PHC 24x7 Building	2022-24	200.00	200.00	120.00	2024-25	40.00		May ask for funds at Supplementary Stage
367	Koraput	Suku	PHC	PHC 24x7 Building	2022-24	200.00	200.00	120.00	2024-25	40.00		May ask for funds at Supplementary Stage
368	Koraput	Kusumi	PHC	PHC 24x7 Building	2022-24	200.00	200.00	120.00	2024-25	40.00		May ask for funds at Supplementary Stage

D. B. S.
15/12/2024

Sl. No.	Name of the District	Name of the Facility	Type of Facility	Name of the work	Year of Sanction of works	Total Project Cost approved (in Rs. Lakhs)	Revised cost (In lakh)	Amount Sanctioned till 2023-24 (Rs in Lakh)	Estimated year / month of completion of work	Additional Fund Requirement in		Remarks
										2024-25	2025-26	
369	Koraput	Nilabadi	PHC	PHC Day Care Building	2022-24	97.00	97.00	48.00	2024-25	0.00		May ask for funds at Supplementary Stage
370	Koraput	Dasmanthpur	PHC	PHC Day Care Building	2022-24	97.00	97.00	48.00	2024-25	0.00		May ask for funds at Supplementary Stage
371	Koraput	Hordoli	PHC	PHC Day Care Building	2022-24	97.00	97.00	48.00	2024-25	0.00		May ask for funds at Supplementary Stage
372	Koraput	Girliguma	PHC	PHC Day Care Building	2022-24	97.00	97.00	48.00	2024-25	0.00		May ask for funds at Supplementary Stage
373	Koraput	Ranigada	PHC	PHC Day Care Building	2022-24	97.00	97.00	48.00	2024-25	0.00		May ask for funds at Supplementary Stage
374	Koraput	Digapur	PHC	PHC Day Care Building	2022-24	97.00	97.00	48.00	2024-25	0.00		May ask for funds at Supplementary Stage
375	Koraput	Mattaput	PHC	PHC Day Care Building	2022-24	97.00	97.00	48.00	2024-25	0.00		May ask for funds at Supplementary Stage
376	Koraput	S.Bilaput	PHC	PHC Day Care Building	2022-24	97.00	97.00	48.00	2024-25	0.00		May ask for funds at Supplementary Stage
377	Koraput	Kosandi	PHC	Construction of New PHC Building as per IPHS	2021-22	78.00	78.00	78.00	2024-25	0.00		May ask for funds at Supplementary Stage
378	Koraput	Kumbhariput	PHC	Construction of New PHC Building as per IPHS	2021-22	78.00	78.00	78.00	2024-25	0.00		May ask for funds at Supplementary Stage
379	Koraput	Oraberi	PHC	Construction of New PHC Building as per IPHS	2021-22	78.00	78.00	78.00	2024-25	0.00		May ask for funds at Supplementary Stage
380	Koraput	Talagumandi	PHC	Construction of New PHC Building as per IPHS	2021-22	78.00	78.00	78.00	2024-25	0.00		May ask for funds at Supplementary Stage
381	Malkanagiri	Bhejangiwada	PHC	PHC 24x7 Building	2022-24	200.00	215.45	120.00	04.02.2023	26.18	26.18	May ask for funds at Supplementary Stage
382	Malkanagiri	Pedakonda	PHC	PHC 24x7 Building	2022-24	200.00	215.90	120.00	04.02.2023	26.36	26.36	May ask for funds at Supplementary Stage
383	Malkanagiri	Motu	PHC	PHC 24x7 Building	2022-24	200.00	215.86	120.00	2025-26	0.00		May ask for funds at Supplementary Stage
384	Malkanagiri	PHC(N) Janbai	PHC	Construction of New PHC Building as per IPHS	2021-22	97.00	97.00	97.00	2025-26	0.00		May ask for funds at Supplementary Stage
385	Malkanagiri	PHC(N) Jodamba	PHC	Construction of New PHC Building as per IPHS	2021-22	97.00	97.00	97.00	2025-26	0.00		May ask for funds at Supplementary Stage
386	Malkanagiri	Koikunda	PHC	PHC Day Care Building	2022-24	97.00	a/a not done	48.00	2025-26	0.00		May ask for funds at Supplementary Stage
387	Malkanagiri	Govindapalli	PHC	PHC Day Care Building	2022-24	97.00	a/a not done	48.00	2025-26	0.00		May ask for funds at Supplementary Stage
388	Malkanagiri	Badapada	PHC	PHC Day Care Building	2022-24	97.00	a/a not done	48.00	2025-26	0.00		May ask for funds at Supplementary Stage
389	Malkanagiri	Padmagiri	PHC	PHC Day Care Building	2022-24	97.00	a/a not done	48.00	2025-26	0.00		May ask for funds at Supplementary Stage

D. B. S.
15/3/2024

Sl. No.	Name of the District	Name of the Facility	Type of Facility	Name of the work	Year of Sanction of works	Total Project Cost approved (in Rs. Lakhs)	Revised cost (In lakh)	Amount Sanctioned till 2023-24 (Rs in Lakh)	Estimated year / month of completion of work	Additional Fund Requirement in		Remarks
										2024-25	2025-26	
390	Mayurbhanj	Kanjiasole	PHC	PHC 24x7 Building	2022-24	200.00	220.00	120.00	01-03-2024	0.00		May ask for funds at Supplementary Stage
391	Mayurbhanj	Baisinga OH	PHC	PHC 24x7 Building	2022-24	200.00	220.00	120.00	01-03-2024	0.00		May ask for funds at Supplementary Stage
392	Mayurbhanj	Kuamara OH	PHC	PHC 24x7 Building	2022-24	200.00	220.00	120.00	01-03-2024	0.00		May ask for funds at Supplementary Stage
393	Mayurbhanj	Suleipat	PHC	PHC 24x7 Building	2022-24	200.00	220.00	120.00	01-03-2024	0.00		May ask for funds at Supplementary Stage
394	Mayurbhanj	Moroda OH	PHC	PHC 24x7 Building	2022-24	200.00	220.00	120.00	01-03-2024	0.00		May ask for funds at Supplementary Stage
395	Mayurbhanj	Ghagarbeda	PHC	PHC 24x7 Building	2022-24	200.00	a/a not done	120.00		0.00		May ask for funds at Supplementary Stage
396	Mayurbhanj	Amarada	PHC	PHC 24x7 Building	2022-24	200.00	220.00	120.00	01-03-2024	28.00	28.00	May ask for funds at Supplementary Stage
397	Mayurbhanj	Manida	PHC	PHC 24x7 Building	2022-24	200.00	220.00	120.00	01-03-2024	0.00		May ask for funds at Supplementary Stage
398	Mayurbhanj	Nalagaza	PHC	PHC 24x7 Building	2022-24	200.00	220.00	120.00	01-03-2024	28.00	28.00	May ask for funds at Supplementary Stage
399	Mayurbhanj	Badaliya HWC	PHC	Construction of New PHC Building as per IPHS	2021-22	97.00	99.50	97.00	01-12-2024	0.00		May ask for funds at Supplementary Stage
400	Mayurbhanj	BHALUKI	PHC	Construction of New PHC Building as per IPHS	2021-22	97.00	78.00	97.00	01-10-2023	0.00		May ask for funds at Supplementary Stage
401	Mayurbhanj	BHANJKIA	PHC	Construction of New PHC Building as per IPHS	2021-22	97.00	78.00	97.00	01-12-2023	0.00		May ask for funds at Supplementary Stage
402	Mayurbhanj	Kalamagadia PHC	PHC	Construction of New PHC Building as per IPHS	2021-22	97.00	78.00	97.00	01-08-2024	0.00		May ask for funds at Supplementary Stage
403	Mayurbhanj	Mankadkenda HWC	PHC	Construction of New PHC Building as per IPHS	2021-22	97.00	78.00	97.00	01-12-2023	0.00		May ask for funds at Supplementary Stage
404	Mayurbhanj	Sarat OH	PHC	Construction of New PHC Building as per IPHS	2021-22	97.00	78.00	97.00	01-08-2024	0.00		May ask for funds at Supplementary Stage
405	Mayurbhanj	Tangabila	PHC	PHC Day Care Building	2022-24	97.00	a/a not done	48.00	01-12-2024	0.00		May ask for funds at Supplementary Stage
406	Mayurbhanj	Guhaldangiri	PHC	PHC Day Care Building	2022-24	97.00	a/a not done	48.00	01-12-2024	0.00		May ask for funds at Supplementary Stage
407	Mayurbhanj	Suliapada	PHC	PHC Day Care Building	2022-24	97.00	98.00	48.00	01-12-2024	0.00		May ask for funds at Supplementary Stage
408	Mayurbhanj	Ranibandh	PHC	Construction of New PHC Building as per IPHS	2020-21	78.00	125.00	50.00	2024-25	37.50	18.75	
409	Mayurbhanj	Anlakuda	PHC	Construction of New PHC Building as per IPHS	2020-21	50.00	125.00	50.00	2024-25	37.50	37.50	
410	Nawarangpur	Dumurimunda	PHC	PHC 24x7 Building	2022-24	200.00	210.42	120.00	01-03-2024	48.37		May ask for funds at Supplementary Stage

D. B. Singh
15/3/2024

Sl. No.	Name of the District	Name of the Facility	Type of Facility	Name of the work	Year of Sanction of works	Total Project Cost approved (in Rs. Lakhs)	Revised cost (In lakh)	Amount Sanctioned till 2023-24 (Rs in Lakh)	Estimated year / month of completion of work	Additional Fund Requirement in		Remarks
										2024-25	2025-26	
411	Nawarangpur	Ichapur	PHC	PHC 24x7 Building	2022-24	200.00	209.27	120.00	01-03-2024	47.42		May ask for funds at Supplementary Stage
412	Nawarangpur	Ankabeda	PHC	PHC 24x7 Building	2022-24	200.00	210.69	120.00	01-03-2024	45.35	45.35	May ask for funds at Supplementary Stage
413	Nawarangpur	PHC Kumuli	PHC	Construction of New PHC Building as per IPHS	2021-22	97.00	106.43	97.00	01-03-2024	0.00		May ask for funds at Supplementary Stage
414	Nawarangpur	PHC Motigam	PHC	Construction of New PHC Building as per IPHS	2021-22	97.00	106.43	97.00	01-03-2024	0.00		May ask for funds at Supplementary Stage
415	Nawarangpur	PHC Tumberlla	PHC	Construction of New PHC Building as per IPHS	2021-22	97.00	106.43	97.00	01-06-2024	0.00		May ask for funds at Supplementary Stage
416	Nawarangpur	PHC Raighar	PHC	Construction of New PHC Building as per IPHS	2021-22	97.00	106.27	97.00	01-06-2024	0.00		May ask for funds at Supplementary Stage
417	Nawarangpur	PHC Singsari	PHC	Construction of New PHC Building as per IPHS	2021-22	97.00	106.43	97.00	01-06-2024	0.00		May ask for funds at Supplementary Stage
418	Nawarangpur	Kodinga	PHC	PHC Day Care Building	2022-24	97.00	106.20	48.00	01-03-2024	36.96		May ask for funds at Supplementary Stage
419	Nawarangpur	Maidalpur	PHC	PHC Day Care Building	2022-24	97.00	106.51	48.00	01-03-2024	37.21		May ask for funds at Supplementary Stage
420	Nawarangpur	Anchalguma	PHC	PHC Day Care Building	2022-24	97.00	106.43	48.00	01-03-2024	37.14		May ask for funds at Supplementary Stage
421	Nawarangpur	Mangordora	PHC	PHC Day Care Building	2022-24	97.00	106.68	48.00	01-03-2024	37.34		May ask for funds at Supplementary Stage
422	Nawarangpur	Patraput	PHC	PHC Day Care Building	2022-24	97.00	106.39	48.00	01-03-2024	37.11		May ask for funds at Supplementary Stage
423	Nawarangpur	Umarkote OH	PHC	PHC Day Care Building	2022-24	97.00	106.68	48.00	2025-26	0.00		May ask for funds at Supplementary Stage
424	Nawarangpur	Sunabeda	PHC	PHC Day Care Building	2022-24	97.00	106.59	48.00	01-03-2024	37.27		May ask for funds at Supplementary Stage
425	Nayagarh	Banigochha	PHC	PHC 24x7 Building	2022-24	200.00	a/a not done	120.00		0.00		May ask for funds at Supplementary Stage
426	Nayagarh	Kujamendhi	PHC	PHC 24x7 Building	2022-24	200.00	a/a not done	120.00		0.00		May ask for funds at Supplementary Stage
427	Nayagarh	Kantilo	PHC	PHC 24x7 Building	2022-24	200.00	a/a not done	120.00		0.00		May ask for funds at Supplementary Stage
428	Nayagarh	Bahadajhola	PHC	PHC 24x7 Building	2022-24	200.00	218.90	120.00	2022-23/Dec-2023	27.56	27.56	May ask for funds at Supplementary Stage
429	Nayagarh	Dimiripali	PHC	PHC 24x7 Building	2022-24	200.00	218.62	120.00	2022-23/Dec-2023	27.45	27.45	May ask for funds at Supplementary Stage
430	Nayagarh	Godipada	PHC	PHC 24x7 Building	2022-24	200.00	216.35	120.00	2022-23/Dec-2023	26.54	26.54	May ask for funds at Supplementary Stage
431	Nayagarh	Magarbandha	PHC	PHC 24x7 Building	2022-24	200.00	217.52	120.00	2022-23/Dec-2023	27.01	27.01	May ask for funds at Supplementary Stage

D. B. G.
15/3/2024

Sl. No.	Name of the District	Name of the Facility	Type of Facility	Name of the work	Year of Sanction of works	Total Project Cost approved (in Rs. Lakhs)	Revised cost (In lakh)	Amount Sanctioned till 2023-24 (Rs in Lakh)	Estimated year / month of completion of work	Additional Fund Requirement in		Remarks
										2024-25	2025-26	
432	Nayagarh	Sunamuhi	PHC	PHC 24x7 Building	2022-24	200.00	219.89	120.00	2022-23/Jan-2024	27.96	27.96	May ask for funds at Supplementary Stage
433	Nayagarh	PHC,Chadeypalli	PHC	Construction of New PHC Building as per IPHS	2021-22	78.00	78.00	78.00		0.00		May ask for funds at Supplementary Stage
434	Nayagarh	PHC,Damasahi	PHC	Construction of New PHC Building as per IPHS	2021-22	78.00	78.00	78.00	2022-23/Dec-2023	0.00		May ask for funds at Supplementary Stage
435	Nayagarh	PHC,Rasanga	PHC	Construction of New PHC Building as per IPHS	2021-22	78.00	78.00	78.00	2022-23/Dec-2023	0.00		May ask for funds at Supplementary Stage
436	Nayagarh	Nimani	PHC	PHC Day Care Building	2022-24	97.00	97.00	48.00		0.00		May ask for funds at Supplementary Stage
437	Nayagarh	Balugaon	PHC	PHC Day Care Building	2022-24	97.00	97.00	48.00	2022-23/Dec-2023	29.60		May ask for funds at Supplementary Stage
438	Nayagarh	Itamati	PHC	PHC Day Care Building	2022-24	97.00	97.00	48.00	2022-23/March-2024	29.60		May ask for funds at Supplementary Stage
439	Nayagarh	Kaliaka prasad	PHC	PHC Day Care Building	2022-24	97.00	97.00	48.00	2022-23/Jan-2024	29.60		May ask for funds at Supplementary Stage
440	Nayagarh	Kajalaipalli	PHC	PHC Day Care Building	2022-24	97.00	97.00	48.00	2022-23/March-2024	29.60		May ask for funds at Supplementary Stage
441	Nayagarh	Komanda	PHC	PHC Day Care Building	2022-24	97.00	97.00	48.00	2022-23/Jan-2024	29.60		May ask for funds at Supplementary Stage
442	Nayagarh	Darpanarayanpur	PHC	PHC Day Care Building	2022-24	97.00	97.00	48.00	2022-23/March-2024	0.00		May ask for funds at Supplementary Stage
443	Nayagarh	Majhikhanda	PHC	PHC Day Care Building	2022-24	97.00	97.00	48.00	2022-23/Jan-2024	29.60		May ask for funds at Supplementary Stage
444	Nayagarh	Mayurjhalia	PHC	PHC Day Care Building	2022-24	97.00	97.00	48.00	2024-25	0.00		May ask for funds at Supplementary Stage
445	Nuapada	Sunabeda-Nuapada	PHC	PHC 24x7 Building	2022-24	200.00	219.58	120.00	Mar-24	27.83	27.83	May ask for funds at Supplementary Stage
446	Nuapada	Damjhar	PHC	Construction of New PHC Building as per IPHS	2021-22	97.00	96.51	97.00	30.08.2024	0.00		May ask for funds at Supplementary Stage
447	Nuapada	Duajhar	PHC	Construction of New PHC Building as per IPHS	2021-22	97.00	96.51	97.00	30.08.2024	0.00		May ask for funds at Supplementary Stage

15/3/2024

Sl. No.	Name of the District	Name of the Facility	Type of Facility	Name of the work	Year of Sanction of works	Total Project Cost approved (in Rs. Lakhs)	Revised cost (In lakh)	Amount Sanctioned till 2023-24 (Rs in Lakh)	Estimated year / month of completion of work	Additional Fund Requirement in		Remarks
										2024-25	2025-26	
448	Nuapada	Hatibandha	PHC	Construction of New PHC Building as per IPHS	2021-22	97.00	96.51	97.00	30.08.2024	0.00		May ask for funds at Supplementary Stage
449	Nuapada	Bainsadhini	PHC	PHC Day Care Building	2022-24	97.00	96.51	48.00	30.08.2024	0.00		May ask for funds at Supplementary Stage
450	Nuapada	Darlimunda	PHC	PHC Day Care Building	2022-24	97.00	96.51	48.00	30.08.2024	0.00		May ask for funds at Supplementary Stage
451	Puri	Patapur	PHC	PHC 24x7 Building	2022-24	200.00	220.00	120.00	01-03-2024	0.00		May ask for funds at Supplementary Stage
452	Puri	Satapada	PHC	PHC 24x7 Building	2022-24	200.00	220.00	120.00	01-03-2024	0.00		May ask for funds at Supplementary Stage
453	Puri	Ghoradia	PHC	Construction of New PHC Building as per IPHS	2020-21	97.00	64.00	97.00	01-03-2024	0.00		May ask for funds at Supplementary Stage
454	Puri	Bantala	PHC	PHC Day Care Building	2022-24	97.00	97.00	48.00	01-03-2024	0.00		May ask for funds at Supplementary Stage
455	Puri	Harirajapur	PHC	PHC Day Care Building	2022-24	97.00	97.00	48.00	01-03-2024	0.00		May ask for funds at Supplementary Stage
456	Puri	Badatara	PHC	PHC Day Care Building	2022-24	97.00	97.00	48.00	01-03-2024	0.00		May ask for funds at Supplementary Stage
457	Puri	Titipa	PHC	PHC Day Care Building	2022-24	97.00	97.00	48.00	01-03-2024	0.00		May ask for funds at Supplementary Stage
458	Puri	KHANDAKAI	PHC	PHC Day Care Building	2022-24	97.00	97.00	48.00	01-03-2024	0.00		May ask for funds at Supplementary Stage
459	Puri	Kamakantia	PHC	PHC Day Care Building	2022-24	97.00	97.00	48.00	01-03-2024	0.00		May ask for funds at Supplementary Stage
460	Puri	Satasankha	PHC	PHC Day Care Building	2022-24	97.00	97.00	48.00	01-03-2024	0.00		May ask for funds at Supplementary Stage
461	Puri	Chalisbatia	PHC	PHC Day Care Building	2022-24	97.00	97.00	48.00	01-03-2024	0.00		May ask for funds at Supplementary Stage

D. B. S. / 15/3/2024

Sl. No.	Name of the District	Name of the Facility	Type of Facility	Name of the work	Year of Sanction of works	Total Project Cost approved (in Rs. Lakhs)	Revised cost (In lakh)	Amount Sanctioned till 2023-24 (Rs in Lakh)	Estimated year / month of completion of work	Additional Fund Requirement in		Remarks
										2024-25	2025-26	
462	Puri	Amulihana	PHC	Construction of New PHC Building as per IPHS	2021-22	78.00	64.03	78.00	01-08-2023	0.00		May ask for funds at Supplementary Stage
463	Puri	Panasapada	PHC	Construction of New PHC Building as per IPHS	2021-22	78.00	64.83	78.00	01-03-2022	0.00		May ask for funds at Supplementary Stage
464	Puri	Raibidhar	PHC	Construction of New PHC Building as per IPHS	2021-22	78.00	63.55	78.00	01-08-2023	0.00		May ask for funds at Supplementary Stage
465	Puri	Ratanpur	PHC	Construction of New PHC Building as per IPHS	2021-22	78.00	64.83	78.00	01-08-2023	0.00		May ask for funds at Supplementary Stage
466	Puri	Siruli	PHC	Construction of New PHC Building as per IPHS	2021-22	78.00	63.08	78.00	01-08-2023	0.00		May ask for funds at Supplementary Stage
467	Rayagada	Puttasing	PHC	PHC 24x7 Building	2022-24	200.00	203.01	120.00		42.41		May ask for funds at Supplementary Stage
468	Rayagada	Dangasil	PHC	PHC 24x7 Building	2022-24	200.00	y/a not done	120.00		0.00		May ask for funds at Supplementary Stage
469	Rayagada	Ambadola	PHC	PHC 24x7 Building	2022-24	200.00	y/a not done	120.00		0.00		May ask for funds at Supplementary Stage
470	Rayagada	Kumbhikote	PHC	PHC 24x7 Building	2022-24	200.00	203.01	120.00		0.00		May ask for funds at Supplementary Stage
471	Rayagada	Durgi	PHC	PHC Day Care Building	2022-24	97.00	97.00	48.00		0.00		May ask for funds at Supplementary Stage
472	Rayagada	Buduballi	PHC	PHC Day Care Building	2022-24	97.00	97.00	48.00		0.00		May ask for funds at Supplementary Stage
473	Rayagada	Goudadephaguda	PHC	PHC Day Care Building	2022-24	97.00	97.00	48.00		0.00		May ask for funds at Supplementary Stage
474	Rayagada	Sargiuda	PHC	PHC Day Care Building	2022-24	97.00	97.00	48.00		0.00		May ask for funds at Supplementary Stage
475	Rayagada	Kulsing	PHC	PHC Day Care Building	2022-24	97.00	97.00	48.00		0.00		May ask for funds at Supplementary Stage
476	Rayagada	Majhiguda	PHC	PHC Day Care Building	2022-24	97.00	97.00	48.00		0.00		May ask for funds at Supplementary Stage
477	Rayagada	Sikarpai	PHC	PHC Day Care Building	2022-24	97.00	97.00	48.00		0.00		May ask for funds at Supplementary Stage
478	Rayagada	Gorakhapur	PHC	PHC Day Care Building	2022-24	97.00	97.00	48.00		0.00		May ask for funds at Supplementary Stage
479	Rayagada	Derigaon	PHC	PHC Day Care Building	2022-24	97.00	97.00	48.00		0.00		May ask for funds at Supplementary Stage
480	Rayagada	Naira	PHC	PHC Day Care Building	2022-24	97.00	97.00	48.00		0.00		May ask for funds at Supplementary Stage

15/8/2024

Sl. No.	Name of the District	Name of the Facility	Type of Facility	Name of the work	Year of Sanction of works	Total Project Cost approved (in Rs. Lakhs)	Revised cost (In lakh)	Amount Sanctioned till 2023-24 (Rs in Lakh)	Estimated year / month of completion of work	Additional Fund Requirement in		Remarks
										2024-25	2025-26	
481	Rayagada	Tembaguda	PHC	PHC Day Care Building	2022-24	97.00	97.00	48.00		0.00		May ask for funds at Supplementary Stage
482	Sambalpur	Padiabahal	PHC	PHC 24x7 Building	2022-24	200.00	218.46	120.00		27.39	27.39	May ask for funds at Supplementary Stage
483	Sambalpur	Kusumi-Kuntara	PHC	PHC 24x7 Building	2022-24	200.00	218.50	120.00		27.40	27.40	May ask for funds at Supplementary Stage
484	Sambalpur	Tureiniktimal	PHC	PHC 24x7 Building	2022-24	200.00	218.52	120.00		27.41	27.41	May ask for funds at Supplementary Stage
485	Sambalpur	Keshapali	PHC	Construction of New PHC Building as per IPHS	2021-22	97.00	100.00	97.00		0.00		May ask for funds at Supplementary Stage
486	Sambalpur	Paramanpur	PHC	PHC Day Care Building	2022-24	97.00	97.00	48.00		0.00		May ask for funds at Supplementary Stage
487	Sambalpur	Girishchandrapur	PHC	PHC Day Care Building	2022-24	97.00	100.00	48.00		0.00		May ask for funds at Supplementary Stage
488	Sambalpur	Kadaligarh	PHC	PHC Day Care Building	2022-24	97.00	a/a not done	48.00		0.00		May ask for funds at Supplementary Stage
489	Sonepur	Mahadevpali	PHC	PHC 24x7 Building	2022-24	200.00	219.00	120.00	31.03.2024	27.60	27.60	May ask for funds at Supplementary Stage
490	Sonepur	Sankara	PHC	PHC 24x7 Building	2022-24	200.00	219.00	120.00	31.03.2024	27.60	27.60	May ask for funds at Supplementary Stage
491	Sonepur	Bhimtikira	PHC	PHC 24x7 Building	2022-24	200.00	219.00	120.00	31.03.2024	27.60	27.60	May ask for funds at Supplementary Stage
492	Sonepur	Kamsara	PHC	PHC 24x7 Building	2022-24	200.00	219.00	120.00	31.03.2024	27.60	27.60	May ask for funds at Supplementary Stage
493	Sonepur	Pua	PHC	PHC 24x7 Building	2022-24	200.00	219.00	120.00	31.03.2024	27.60	27.60	May ask for funds at Supplementary Stage
494	Sonepur	Jaloi	PHC	PHC 24x7 Building	2022-24	200.00	219.00	120.00	31.03.2024	27.60	27.60	May ask for funds at Supplementary Stage
495	Sonepur	Sindhol	PHC	PHC 24x7 Building	2022-24	200.00	219.00	120.00	31.03.2024	27.60	27.60	May ask for funds at Supplementary Stage
496	Sonepur	Bankighirdi	PHC	PHC Day Care Building	2022-24	97.00	97.00	48.00	31.03.2024	29.60		May ask for funds at Supplementary Stage
497	Sonepur	Menda	PHC	PHC Day Care Building	2022-24	97.00	97.00	48.00	31.03.2024	29.60		May ask for funds at Supplementary Stage
498	Sonepur	Murusundi	PHC	PHC Day Care Building	2022-24	97.00	97.00	48.00	31.03.2024	29.60		May ask for funds at Supplementary Stage
499	Sonepur	Beheramal	PHC	PHC Day Care Building	2022-24	97.00	97.00	48.00	31.03.2024	29.60		May ask for funds at Supplementary Stage
500	Sonepur	Digasara	PHC	PHC Day Care Building	2022-24	97.00	97.00	48.00	31.01.2024	29.60		May ask for funds at Supplementary Stage

D. B. S.
15/3/2024

Sl. No.	Name of the District	Name of the Facility	Type of Facility	Name of the work	Year of Sanction of works	Total Project Cost approved (in Rs. Lakhs)	Revised cost (In lakh)	Amount Sanctioned till 2023-24 (Rs in Lakh)	Estimated year / month of completion of work	Additional Fund Requirement in		Remarks
										2024-25	2025-26	
501	Sonepur	Sukha	PHC	PHC Day Care Building	2022-24	97.00	97.00	48.00	31.03.2024	29.60		May ask for funds at Supplementary Stage
502	Sonepur	Haradakhole	PHC	PHC Day Care Building	2022-24	97.00	97.00	48.00	31.03.2024	29.60		May ask for funds at Supplementary Stage
			PHC Total			44496.00				3196.21	1468.85	
503	Angul	Chheliapada	SC	New Building for Existing SCs	2022-24	46.00	46.00	46.00	2024-25	0.00		May ask for funds at Supplementary Stage
504	Angul	Bentapur	SC	New Building for Existing SCs	2022-24	46.00	46.00	46.00	2023-24	0.00		May ask for funds at Supplementary Stage
505	Angul	Ikarabandha	SC	New Building for Existing SCs	2022-24	46.00	46.00	46.00	2024-25	0.00		May ask for funds at Supplementary Stage
506	Angul	Saradhapur A	SC	New Building for Existing SCs	2022-24	46.00	46.00	46.00	2024-25	0.00		May ask for funds at Supplementary Stage
507	Angul	Talagarh	SC	New Building for Existing SCs	2022-24	46.00	46.00	46.00	2024-25	0.00		May ask for funds at Supplementary Stage
508	Angul	Tikerpada	SC	New Building for Existing SCs	2022-24	46.00	46.00	46.00	2025-26	0.00		May ask for funds at Supplementary Stage
509	Angul	Ambasarmunda	SC	New Building for Existing SCs	2022-24	46.00	46.00	46.00	2023-24	0.00		May ask for funds at Supplementary Stage
510	Angul	Kiakata	SC	New Building for Existing SCs	2022-24	46.00	46.00	46.00	2023-24	0.00		May ask for funds at Supplementary Stage
511	Angul	Kuteswar	SC	New Building for Existing SCs	2022-24	46.00	46.00	46.00	2023-24	0.00		May ask for funds at Supplementary Stage
512	Angul	Luhasingha	SC	New Building for Existing SCs	2022-24	46.00	46.00	46.00	2023-24	0.00		May ask for funds at Supplementary Stage
513	Angul	Lunahandi	SC	New Building for Existing SCs	2022-24	46.00	46.00	46.00	2023-24	0.00		May ask for funds at Supplementary Stage
514	Angul	Tapdhol	SC	New Building for Existing SCs	2022-24	46.00	46.00	46.00	2023-24	0.00		May ask for funds at Supplementary Stage
515	Angul	Tusar	SC	New Building for Existing SCs	2022-24	46.00	46.00	46.00	2023-24	0.00		May ask for funds at Supplementary Stage
516	Angul	Fulpada	SC	New Building for Existing SCs	2022-24	46.00	46.00	46.00	2023-24	0.00		May ask for funds at Supplementary Stage
517	Angul	Golabandha	SC	New Building for Existing SCs	2022-24	46.00	46.00	46.00	2025-26	0.00		May ask for funds at Supplementary Stage
518	Angul	Jarasingha	SC	New Building for Existing SCs	2022-24	46.00	46.00	46.00	2025-26	0.00		May ask for funds at Supplementary Stage
519	Angul	Kulad	SC	New Building for Existing SCs	2022-24	46.00	46.00	46.00	2025-26	0.00		May ask for funds at Supplementary Stage
520	Angul	Kumanda	SC	New Building for Existing SCs	2022-24	46.00	46.00	46.00	2024-25	0.00		May ask for funds at Supplementary Stage

15/3/2024

Sl. No.	Name of the District	Name of the Facility	Type of Facility	Name of the work	Year of Sanction of works	Total Project Cost approved (in Rs. Lakhs)	Revised cost (In lakh)	Amount Sanctioned till 2023-24 (Rs in Lakh)	Estimated year / month of completion of work	Additional Fund Requirement in		Remarks
										2024-25	2025-26	
521	Angul	Kurudol	SC	New Building for Existing SCs	2022-24	46.00	46.00	46.00	2025-26	0.00		May ask for funds at Supplementary Stage
522	Angul	Mahidharpur	SC	New Building for Existing SCs	2022-24	46.00	46.00	46.00	2025-26	0.00		May ask for funds at Supplementary Stage
523	Angul	Nuahata	SC	New Building for Existing SCs	2022-24	46.00	46.00	46.00	2025-26	0.00		May ask for funds at Supplementary Stage
524	Angul	Paratara	SC	New Building for Existing SCs	2022-24	46.00	46.00	46.00	2025-26	0.00		May ask for funds at Supplementary Stage
525	Angul	Raniguda J	SC	New Building for Existing SCs	2022-24	46.00	46.00	46.00	2024-25	0.00		May ask for funds at Supplementary Stage
526	Angul	Rankasinga	SC	New Building for Existing SCs	2022-24	46.00	46.00	46.00	2023-24	0.00		May ask for funds at Supplementary Stage
527	Angul	Santrapur	SC	New Building for Existing SCs	2022-24	46.00	46.00	46.00	2025-26	0.00		May ask for funds at Supplementary Stage
528	Angul	Tubey	SC	New Building for Existing SCs	2022-24	46.00	46.00	46.00	2025-26	0.00		May ask for funds at Supplementary Stage
529	Angul	Tulasipal	SC	New Building for Existing SCs	2022-24	46.00	46.00	46.00	2025-26	0.00		May ask for funds at Supplementary Stage
530	Angul	Bramanbil	SC	New Building for Existing SCs	2022-24	46.00	46.00	46.00	2023-24	0.00		May ask for funds at Supplementary Stage
531	Angul	Kuskila	SC	New Building for Existing SCs	2022-24	46.00	46.00	46.00	2023-24	0.00		May ask for funds at
532	Angul	Natada	SC	New Building for Existing SCs	2022-24	46.00	46.00	46.00	2023-24	0.00		May ask for funds at Supplementary Stage
533	Angul	Nuagaon	SC	New Building for Existing SCs	2022-24	46.00	46.00	46.00	2025-26	0.00		May ask for funds at Supplementary Stage
534	Angul	Tukuda	SC	New Building for Existing SCs	2022-24	46.00	46.00	46.00	2023-24	0.00		May ask for funds at Supplementary Stage
535	Angul	Bijigola	SC	New Building for Existing SCs	2022-24	46.00	46.00	46.00	2023-24	0.00		May ask for funds at Supplementary Stage
536	Angul	Gandhamala	SC	New Building for Existing SCs	2022-24	46.00	46.00	46.00	2025-26	0.00		May ask for funds at Supplementary Stage
537	Angul	Julibandha	SC	New Building for Existing SCs	2022-24	46.00	46.00	46.00	2023-24	0.00		May ask for funds at Supplementary Stage
538	Balasore	Bishnupur	SC	New Building for Existing SCs	2022-24	46.00	49.96	46.00	2025-26	0.00		May ask for funds at Supplementary Stage
539	Balasore	Kasipada	SC	New Building for Existing SCs	2022-24	46.00	49.99	46.00	2025-26	0.00		May ask for funds at Supplementary Stage
540	Balasore	Ambakuduchi	SC	New Building for Existing SCs	2022-24	46.00	49.99	46.00	2025-26	0.00		May ask for funds at Supplementary Stage

D. B. S.
15/3/2024

Sl. No.	Name of the District	Name of the Facility	Type of Facility	Name of the work	Year of Sanction of works	Total Project Cost approved (in Rs. Lakhs)	Revised cost (In lakh)	Amount Sanctioned till 2023-24 (Rs in Lakh)	Estimated year / month of completion of work	Additional Fund Requirement in		Remarks
										2024-25	2025-26	
541	Balasore	Kadrayan	SC	New Building for Existing SCs	2022-24	46.00	49.99	46.00	2025-26	0.00		May ask for funds at Supplementary Stage
542	Balasore	Nabara	SC	New Building for Existing SCs	2022-24	46.00	49.99	46.00	2025-26	0.00		May ask for funds at Supplementary Stage
543	Balasore	Putura	SC	New Building for Existing SCs	2022-24	46.00	49.99	46.00	2025-26	0.00		May ask for funds at Supplementary Stage
544	Balasore	Routpada	SC	New Building for Existing SCs	2022-24	46.00	49.99	46.00	2025-26	0.00		May ask for funds at Supplementary Stage
545	Balasore	Chafila	SC	New Building for Existing SCs	2022-24	46.00	49.99	46.00	2025-26	0.00		May ask for funds at Supplementary Stage
546	Balasore	D.P. Pur	SC	New Building for Existing SCs	2022-24	46.00	49.98	46.00	2025-26	0.00		May ask for funds at
547	Balasore	Suga	SC	New Building for Existing SCs	2022-24	46.00	49.99	46.00	Dec-23	3.99		
548	Balasore	Garsang	SC	New Building for Existing SCs	2022-24	46.00	49.98	46.00	Dec-23	3.98		
549	Balasore	Palaspur	SC	New Building for Existing SCs	2022-24	46.00	49.96	46.00	Dec-23	3.96		
550	Balasore	Antara	SC	New Building for Existing SCs	2022-24	46.00	49.99	46.00	Dec-23	3.99		
551	Balasore	Jamudihi	SC	New Building for Existing SCs	2022-24	46.00	49.98	46.00	2025-26	0.00		May ask for funds at Supplementary Stage
552	Balasore	Tentulia	SC	New Building for Existing SCs	2022-24	46.00	48.46	46.00	2025-26	0.00		May ask for funds at Supplementary Stage
553	Balasore	Fatepur	SC	New Building for Existing SCs	2022-24	46.00	49.98	46.00	2025-26	0.00		May ask for funds at Supplementary Stage
554	Balasore	Pakhara	SC	New Building for Existing SCs	2022-24	46.00	49.96	46.00	2023-24	3.96		
555	Balasore	Sabira	SC	New Building for Existing SCs	2022-24	46.00	49.91	46.00	2025-26	0.00		May ask for funds at Supplementary Stage
556	Baragarh	Banjipali	SC	New Building for Existing SCs	2022-24	46.00	55.00	46.00	2023-24	9.00		
557	Baragarh	Bhointara	SC	New Building for Existing SCs	2022-24	46.00	55.00	46.00	2025-26	0.00		May ask for funds at Supplementary Stage
558	Baragarh	Kandpala	SC	New Building for Existing SCs	2022-24	46.00	55.00	46.00	2023-24	9.00		
559	Baragarh	Kumbho	SC	New Building for Existing SCs	2022-24	46.00	55.00	46.00	2025-26	0.00		May ask for funds at Supplementary Stage
560	Baragarh	Ruchida	SC	New Building for Existing SCs	2022-24	46.00	55.00	46.00	2023-24	9.00		
561	Baragarh	Kharmunda	SC	New Building for Existing SCs	2022-24	46.00	55.00	46.00	2025-26	0.00		May ask for funds at Supplementary Stage
562	Baragarh	Rengalipali	SC	New Building for Existing SCs	2022-24	46.00	55.00	46.00	2023-24	9.00		
563	Baragarh	Tope	SC	New Building for Existing SCs	2022-24	46.00	55.00	46.00	2025-26	0.00		May ask for funds at Supplementary Stage
564	Baragarh	BARGAON	SC	New Building for Existing SCs	2022-24	46.00	55.00	46.00	2025-26	0.00		May ask for funds at Supplementary Stage
565	Baragarh	Jamurda	SC	New Building for Existing SCs	2022-24	46.00	55.00	46.00	2023-24	9.00		
566	Baragarh	Launsara	SC	New Building for Existing SCs	2022-24	46.00	55.00	46.00	2025-26	0.00		May ask for funds at Supplementary Stage
567	Baragarh	N. Jampali	SC	New Building for Existing SCs	2022-24	46.00	55.00	46.00	2023-24	9.00		

D. B. S.
15/3/2024

Sl. No.	Name of the District	Name of the Facility	Type of Facility	Name of the work	Year of Sanction of works	Total Project Cost approved (in Rs. Lakhs)	Revised cost (In lakh)	Amount Sanctioned till 2023-24 (Rs in Lakh)	Estimated year / month of completion of work	Additional Fund Requirement in		Remarks
										2024-25	2025-26	
568	Baragarh	Talsirgida	SC	New Building for Existing SCs	2022-24	46.00	55.00	46.00	2025-26	0.00		May ask for funds at Supplementary Stage
569	Baragarh	Bagbadi	SC	New Building for Existing SCs	2022-24	46.00	55.00	46.00	2025-26	0.00		May ask for funds at Supplementary Stage
570	Baragarh	Bandhpali	SC	New Building for Existing SCs	2022-24	46.00	55.00	46.00	2023-24	9.00		
571	Baragarh	Kusanpuri	SC	New Building for Existing SCs	2022-24	46.00	55.00	46.00	2023-24	9.00		
572	Baragarh	Lenda	SC	New Building for Existing SCs	2022-24	46.00	55.00	46.00	2025-26	0.00		May ask for funds at Supplementary Stage
573	Baragarh	Patkulunda	SC	New Building for Existing SCs	2022-24	46.00	55.00	46.00	2025-26	0.00		May ask for funds at Supplementary Stage
574	Baragarh	Tejagola	SC	New Building for Existing SCs	2022-24	46.00	55.00	46.00	2025-26	0.00		May ask for funds at Supplementary Stage
575	Baragarh	Jharpali	SC	New Building for Existing SCs	2022-24	46.00	55.00	46.00	2023-24	9.00		
576	Baragarh	Rusuda	SC	New Building for Existing SCs	2022-24	46.00	55.00	46.00	2025-26	0.00		May ask for funds at Supplementary Stage
577	Baragarh	Arda	SC	New Building for Existing SCs	2022-24	46.00	55.00	46.00	2023-24	9.00		
578	Baragarh	Budapali	SC	New Building for Existing SCs	2022-24	46.00	55.00	46.00	2025-26	0.00		May ask for funds at Supplementary Stage
579	Baragarh	Charpali	SC	New Building for Existing SCs	2022-24	46.00	55.00	46.00	2023-24	9.00		
580	Baragarh	Jaring	SC	New Building for Existing SCs	2022-24	46.00	55.00	46.00	2023-24	9.00		
581	Bhadrak	Bhabanibindha	SC	New Building for Existing SCs	2022-24	46.00	46.00	46.00	2023-24	0.00		May ask for funds at Supplementary Stage
582	Bhadrak	Chunida	SC	New Building for Existing SCs	2022-24	46.00	46.00	46.00	2023-24	0.00		May ask for funds at Supplementary Stage
583	Bhadrak	Dandisahi	SC	New Building for Existing SCs	2022-24	46.00	46.00	46.00	2025-26	0.00		May ask for funds at Supplementary Stage
584	Bhadrak	Erada	SC	New Building for Existing SCs	2022-24	46.00	46.00	46.00	2023-24	0.00		May ask for funds at Supplementary Stage
585	Bhadrak	Jitanga	SC	New Building for Existing SCs	2022-24	46.00	46.00	46.00	2023-24	0.00		May ask for funds at Supplementary Stage
586	Bhadrak	Koranta	SC	New Building for Existing SCs	2022-24	46.00	46.00	46.00	2023-24	0.00		May ask for funds at Supplementary Stage
587	Bhadrak	Rajmukundpur	SC	New Building for Existing SCs	2022-24	46.00	46.00	46.00	2025-26	0.00		May ask for funds at Supplementary Stage
588	Bhadrak	Rambhila	SC	New Building for Existing SCs	2022-24	46.00	46.00	46.00	2023-24	0.00		May ask for funds at Supplementary Stage
589	Bhadrak	Sabrang	SC	New Building for Existing SCs	2022-24	46.00	46.00	46.00	2023-24	0.00		May ask for funds at Supplementary Stage
590	Bhadrak	Barikpur	SC	New Building for Existing SCs	2022-24	46.00	46.00	46.00	2023-24	0.00		May ask for funds at Supplementary Stage
591	Bhadrak	Maninathpur	SC	New Building for Existing SCs	2022-24	46.00	46.00	46.00	2025-26	0.00		May ask for funds at Supplementary Stage

D. B. S.
15/3/2024

Sl. No.	Name of the District	Name of the Facility	Type of Facility	Name of the work	Year of Sanction of works	Total Project Cost approved (in Rs. Lakhs)	Revised cost (In lakh)	Amount Sanctioned till 2023-24 (Rs in Lakh)	Estimated year / month of completion of work	Additional Fund Requirement in		Remarks
										2024-25	2025-26	
592	Bhadrak	Raghunathpur	SC	New Building for Existing SCs	2022-24	46.00	46.00	46.00	2023-24	0.00		May ask for funds at Supplementary Stage
593	Bhadrak	Badaostia	SC	New Building for Existing SCs	2022-24	46.00	46.00	46.00	2025-26	0.00		May ask for funds at Supplementary Stage
594	Bhadrak	Kheranga	SC	New Building for Existing SCs	2022-24	46.00	46.00	46.00	2023-24	0.00		May ask for funds at Supplementary Stage
595	Bhadrak	Sundarpur	SC	New Building for Existing SCs	2022-24	46.00	46.00	46.00	2023-24	0.00		May ask for funds at Supplementary Stage
596	Bhadrak	Arasahi	SC	New Building for Existing SCs	2022-24	46.00	46.00	46.00	2023-24	0.00		May ask for funds at Supplementary Stage
597	Bhadrak	Baligaon	SC	New Building for Existing SCs	2022-24	46.00	46.00	46.00	2023-24	0.00		May ask for funds at Supplementary Stage
598	Bhadrak	Boulajoda	SC	New Building for Existing SCs	2022-24	46.00	46.00	46.00	2023-24	0.00		May ask for funds at Supplementary Stage
599	Bhadrak	Ghanteshwar	SC	New Building for Existing SCs	2022-24	46.00	46.00	46.00	2023-24	0.00		May ask for funds at Supplementary Stage
600	Bhadrak	Kuanrsar	SC	New Building for Existing SCs	2022-24	46.00	46.00	46.00	2023-24	0.00		May ask for funds at Supplementary Stage
601	Bhadrak	Nandapur	SC	New Building for Existing SCs	2022-24	46.00	46.00	46.00	2023-24	0.00		May ask for funds at Supplementary Stage
602	Bhadrak	Asurali	SC	New Building for Existing SCs	2022-24	46.00	46.00	46.00	2025-26	0.00		May ask for funds at Supplementary Stage
603	Bhadrak	Bandatia	SC	New Building for Existing SCs	2022-24	46.00	46.00	46.00	2025-26	0.00		May ask for funds at Supplementary Stage
604	Bhadrak	Chudakuti	SC	New Building for Existing SCs	2022-24	46.00	46.00	46.00	2025-26	0.00		May ask for funds at Supplementary Stage
605	Bhadrak	Bayangdihi	SC	New Building for Existing SCs	2022-24	46.00	46.00	46.00	2025-26	0.00		May ask for funds at Supplementary Stage
606	Bhadrak	Haladharbinda	SC	New Building for Existing SCs	2022-24	46.00	46.00	46.00	2025-26	0.00		May ask for funds at Supplementary Stage
607	Bolangir	Bharsuja	SC	New Building for Existing SCs	2022-24	46.00	46.00	46.00	Jan-24	0.00		May ask for funds at Supplementary Stage
608	Bolangir	Jharnipali	SC	New Building for Existing SCs	2022-24	46.00	46.00	46.00	Jan-24	0.00		May ask for funds at Supplementary Stage
609	Bolangir	Kutasingha	SC	New Building for Existing SCs	2022-24	46.00	46.00	46.00	Jan-24	0.00		May ask for funds at Supplementary Stage
610	Bolangir	Chandanbhati	SC	New Building for Existing SCs	2022-24	46.00	46.00	46.00	Jan-24	0.00		May ask for funds at Supplementary Stage
611	Bolangir	Sadeipali	SC	New Building for Existing SCs	2022-24	46.00	46.00	46.00	Jan-24	0.00		May ask for funds at Supplementary Stage
612	Bolangir	Badbandh	SC	New Building for Existing SCs	2022-24	46.00	46.00	46.00	Jan-24	0.00		May ask for funds at Supplementary Stage

D. B. S.
15/3/2024

Sl. No.	Name of the District	Name of the Facility	Type of Facility	Name of the work	Year of Sanction of works	Total Project Cost approved (in Rs. Lakhs)	Revised cost (In lakh)	Amount Sanctioned till 2023-24 (Rs in Lakh)	Estimated year / month of completion of work	Additional Fund Requirement in		Remarks
										2024-25	2025-26	
613	Bolangir	Gourgoth	SC	New Building for Existing SCs	2022-24	46.00	46.00	46.00	Jan-24	0.00		May ask for funds at Supplementary Stage
614	Bolangir	Rugudipali	SC	New Building for Existing SCs	2022-24	46.00	46.00	46.00	Jan-24	0.00		May ask for funds at Supplementary Stage
615	Bolangir	Nagaon	SC	New Building for Existing SCs	2022-24	46.00	46.00	46.00	Jan-24	0.00		May ask for funds at Supplementary Stage
616	Bolangir	Hirapur	SC	New Building for Existing SCs	2022-24	46.00	46.00	46.00	Jan-24	0.00		May ask for funds at Supplementary Stage
617	Bolangir	Kutenpali	SC	New Building for Existing SCs	2022-24	46.00	46.00	46.00	Jan-24	0.00		May ask for funds at Supplementary Stage
618	Bolangir	Uparbahal	SC	New Building for Existing SCs	2022-24	46.00	46.00	46.00	Jan-24	0.00		May ask for funds at Supplementary Stage
619	Bolangir	Icchapada	SC	New Building for Existing SCs	2022-24	46.00	46.00	46.00	Jan-24	0.00		May ask for funds at Supplementary Stage
620	Bolangir	Sahajpani	SC	New Building for Existing SCs	2022-24	46.00	46.00	46.00	Jan-24	0.00		May ask for funds at Supplementary Stage
621	Bolangir	Padhel	SC	New Building for Existing SCs	2022-24	46.00	46.00	46.00	Jan-24	0.00		May ask for funds at Supplementary Stage
622	Bolangir	Bubel	SC	New Building for Existing SCs	2022-24	46.00	46.00	46.00	Jan-24	0.00		May ask for funds at Supplementary Stage
623	Bolangir	Bhadra	SC	New Building for Existing SCs	2022-24	46.00	46.00	46.00	Jan-24	0.00		May ask for funds at Supplementary Stage
624	Bolangir	Jharbahali	SC	New Building for Existing SCs	2022-24	46.00	46.00	46.00	Jan-24	0.00		May ask for funds at Supplementary Stage
625	Bolangir	Amurla	SC	New Building for Existing SCs	2022-24	46.00	46.00	46.00	Jan-24	0.00		May ask for funds at Supplementary Stage
626	Bolangir	Desil	SC	New Building for Existing SCs	2022-24	46.00	46.00	46.00	Jan-24	0.00		May ask for funds at Supplementary Stage
627	Bolangir	Sagadghat	SC	New Building for Existing SCs	2022-24	46.00	46.00	46.00	Jan-24	0.00		May ask for funds at Supplementary Stage
628	Bolangir	Sihini	SC	New Building for Existing SCs	2022-24	46.00	46.00	46.00	Jan-24	0.00		May ask for funds at Supplementary Stage
629	Bolangir	Dholmandal	SC	New Building for Existing SCs	2022-24	46.00	46.00	46.00	Jan-24	0.00		May ask for funds at Supplementary Stage
630	Boudh	Bahira	SC	New Building for Existing SCs	2022-24	46.00	46.00	46.00	2025-26	0.00		May ask for funds at Supplementary Stage
631	Boudh	Dahya	SC	New Building for Existing SCs	2022-24	46.00	46.00	46.00	2025-26	0.00		May ask for funds at Supplementary Stage
632	Boudh	Gundulia	SC	New Building for Existing SCs	2022-24	46.00	46.00	46.00	2025-26	0.00		May ask for funds at Supplementary Stage
633	Boudh	Sarsara	SC	New Building for Existing SCs	2022-24	46.00	46.00	46.00	2025-26	0.00		May ask for funds at Supplementary Stage

D. B. S.
15/3/2024

Sl. No.	Name of the District	Name of the Facility	Type of Facility	Name of the work	Year of Sanction of works	Total Project Cost approved (in Rs. Lakhs)	Revised cost (In lakh)	Amount Sanctioned till 2023-24 (Rs in Lakh)	Estimated year / month of completion of work	Additional Fund Requirement in		Remarks
										2024-25	2025-26	
634	Boudh	BNPur	SC	New Building for Existing SCs	2022-24	46.00	46.00	46.00	2025-26	0.00		May ask for funds at Supplementary Stage
635	Boudh	Jabalpur Dhalpur	SC	New Building for Existing SCs	2022-24	46.00	46.00	46.00	2025-26	0.00		May ask for funds at Supplementary Stage
636	Boudh	Lunibahal	SC	New Building for Existing SCs	2022-24	46.00	46.00	46.00	2023-24	0.00		May ask for funds at Supplementary Stage
637	Boudh	Kusanga	SC	New Building for Existing SCs	2022-24	46.00	46.00	46.00	2025-26	0.00		May ask for funds at Supplementary Stage
638	Boudh	Talagaon	SC	New Building for Existing SCs	2022-24	46.00	46.00	46.00	2023-24	0.00		May ask for funds at Supplementary Stage
639	Boudh	Basudevpalli Mana	SC	New Building for Existing SCs	2022-24	46.00	46.00	46.00	2025-26	0.00		May ask for funds at Supplementary Stage
640	Boudh	Podapada Ghanatapa	SC	New Building for Existing SCs	2022-24	46.00	46.00	46.00	2025-26	0.00		May ask for funds at Supplementary Stage
641	Boudh	Udden	SC	New Building for Existing SCs	2022-24	46.00	46.00	46.00	2023-24	0.00		May ask for funds at Supplementary Stage
642	Boudh	Balasingha	SC	New Building for Existing SCs	2019-20 supplimentary PIP	33	33	14.85	01-10-2023	18.15		
643	Boudh	Sahajpal	SC	New Building for Existing SCs	2019-20 supplimentary PIP	33	33	14.85	01-10-2023	18.15		
644	Boudh	Jhanapank	SC	New Building for Existing SCs	2019-20 supplimentary PIP	33	33	14.85	01-10-2023	18.15		
645	Boudh	Tikarpada	SC	New Building for Existing SCs	2019-20 supplimentary PIP	33	33	14.85	01-10-2023	18.15		
646	Boudh	Ramgarh	SC	New Building for Existing SCs	2019-20 supplimentary PIP	33	33	14.85	01-10-2023	18.15		
647	Boudh	Bandhapathar	SC	New Building for Existing SCs	2019-20 supplimentary PIP	33	33	14.85	01-10-2023	18.15		
648	Boudh	Tileswar	SC	New Building for Existing SCs	2019-20 supplimentary PIP	33	33	14.85	01-10-2023	18.15		
649	Boudh	Sampoch	SC	New Building for Existing SCs	2019-20 supplimentary PIP	33	33	14.85	01-10-2023	18.15		

[Handwritten signature]
15/3/2024

Sl. No.	Name of the District	Name of the Facility	Type of Facility	Name of the work	Year of Sanction of works	Total Project Cost approved (in Rs. Lakhs)	Revised cost (In lakh)	Amount Sanctioned till 2023-24 (Rs in Lakh)	Estimated year / month of completion of work	Additional Fund Requirement in		Remarks
										2024-25	2025-26	
650	Boudh	Ratakhandi	SC	New Building for Existing SCs	2019-20 supplementary PIP	33	33	14.85	01-10-2023	18.15		
651	Boudh	Uma	SC	New Building for Existing SCs	2019-20 supplementary PIP	33	33	14.85	01-10-2023	18.15		
652	Cuttack	Sanbarsingh	SC	New Building for Existing SCs	2022-24	46.00	46.00	46.00	2023-24	0.00		May ask for funds at Supplementary Stage
653	Cuttack	Karadapali	SC	New Building for Existing SCs	2022-24	46.00	46.00	46.00	2023-24	0.00		May ask for funds at Supplementary Stage
654	Cuttack	Abhimanpur	SC	New Building for Existing SCs	2022-24	46.00	46.00	46.00	2025-26	0.00		May ask for funds at Supplementary Stage
655	Cuttack	Jemadeipur (N)	SC	New Building for Existing SCs	2022-24	46.00	46.00	46.00	2023-24	0.00		May ask for funds at Supplementary Stage
656	Cuttack	Kharada	SC	New Building for Existing SCs	2022-24	46.00	46.00	46.00	2025-26	0.00		May ask for funds at Supplementary Stage
657	Cuttack	Gangeswar	SC	New Building for Existing SCs	2022-24	46.00	46.00	46.00	2023-24	0.00		May ask for funds at Supplementary Stage
658	Cuttack	Harianta	SC	New Building for Existing SCs	2022-24	46.00	46.00	46.00	2025-26	0.00		May ask for funds at Supplementary Stage
659	Cuttack	Kurang Pradhan	SC	New Building for Existing SCs	2022-24	46.00	46.00	46.00	2025-26	0.00		May ask for funds at Supplementary Stage
660	Cuttack	Mundamunan	SC	New Building for Existing SCs	2022-24	46.00	46.00	46.00	2025-26	0.00		May ask for funds at Supplementary Stage
661	Cuttack	Usuma	SC	New Building for Existing SCs	2022-24	46.00	46.00	46.00	2024-25	0.00		May ask for funds at Supplementary Stage
662	Cuttack	Biswalpada	SC	New Building for Existing SCs	2022-24	46.00	46.00	46.00	2025-26	0.00		May ask for funds at Supplementary Stage
663	Cuttack	Kosida	SC	New Building for Existing SCs	2022-24	46.00	46.00	46.00	2025-26	0.00		May ask for funds at Supplementary Stage
664	Cuttack	Nayahat	SC	New Building for Existing SCs	2022-24	46.00	46.00	46.00	2025-26	0.00		May ask for funds at Supplementary Stage
665	Cuttack	Padanpur	SC	New Building for Existing SCs	2022-24	46.00	46.00	46.00	2023-24	0.00		May ask for funds at Supplementary Stage
666	Cuttack	Bairoi	SC	New Building for Existing SCs	2022-24	46.00	46.00	46.00	2023-24	0.00		May ask for funds at Supplementary Stage
667	Cuttack	Kamarsahi	SC	New Building for Existing SCs	2022-24	46.00	46.00	46.00	2025-26	0.00		May ask for funds at Supplementary Stage
668	Cuttack	Nahalpur	SC	New Building for Existing SCs	2022-24	46.00	46.00	46.00	2025-26	0.00		May ask for funds at Supplementary Stage
669	Cuttack	Patsundarpur	SC	New Building for Existing SCs	2022-24	46.00	46.00	46.00	2025-26	0.00		May ask for funds at Supplementary Stage

D. B. Singh
15/8/2024

Sl. No.	Name of the District	Name of the Facility	Type of Facility	Name of the work	Year of Sanction of works	Total Project Cost approved (in Rs. Lakhs)	Revised cost (In lakh)	Amount Sanctioned till 2023-24 (Rs in Lakh)	Estimated year / month of completion of work	Additional Fund Requirement in		Remarks
										2024-25	2025-26	
670	Cuttack	Sudusailo	SC	New Building for Existing SCs	2022-24	46.00	46.00	46.00	2025-26	0.00		May ask for funds at Supplementary Stage
671	Cuttack	Sundargram	SC	New Building for Existing SCs	2022-24	46.00	46.00	46.00	2024-25	0.00		May ask for funds at Supplementary Stage
672	Cuttack	Taradapada	SC	New Building for Existing SCs	2022-24	46.00	46.00	46.00	2024-25	0.00		May ask for funds at Supplementary Stage
673	Cuttack	Taratapada	SC	New Building for Existing SCs	2022-24	46.00	46.00	46.00	2025-26	0.00		May ask for funds at Supplementary Stage
674	Cuttack	Badabhuin	SC	New Building for Existing SCs	2022-24	46.00	46.00	46.00	2023-24	0.00		May ask for funds at Supplementary Stage
675	Cuttack	Ranashingpur	SC	New Building for Existing SCs	2022-24	46.00	46.00	46.00	2023-24	0.00		May ask for funds at Supplementary Stage
676	Cuttack	Saradhapur	SC	New Building for Existing SCs	2022-24	46.00	46.00	46.00	2023-24	0.00		May ask for funds at Supplementary Stage
677	Cuttack	Anlo	SC	New Building for Existing SCs	2022-24	46.00	46.00	46.00	2025-26	0.00		May ask for funds at Supplementary Stage
678	Cuttack	Bogalgarh	SC	New Building for Existing SCs	2022-24	46.00	46.00	46.00	2023-24	0.00		May ask for funds at Supplementary Stage
679	Cuttack	Madhab	SC	New Building for Existing SCs	2022-24	46.00	46.00	46.00	2024-25	0.00		May ask for funds at Supplementary Stage
680	Cuttack	Madhaba	SC	New Building for Existing SCs	2022-24	46.00	46.00	46.00	2024-25	0.00		May ask for funds at Supplementary Stage
681	Cuttack	Purbakhanda	SC	New Building for Existing SCs	2022-24	46.00	46.00	46.00	2023-24	0.00		May ask for funds at Supplementary Stage
682	Cuttack	Sadansa	SC	New Building for Existing SCs	2022-24	46.00	46.00	46.00	2023-24	0.00		May ask for funds at Supplementary Stage
683	Cuttack	Banahara	SC	New Building for Existing SCs	2022-24	46.00	46.00	46.00	2023-24	0.00		May ask for funds at Supplementary Stage
684	Cuttack	Baragodia	SC	New Building for Existing SCs	2022-24	46.00	46.00	46.00	2023-24	0.00		May ask for funds at Supplementary Stage
685	Cuttack	Betei	SC	New Building for Existing SCs	2022-24	46.00	46.00	46.00	2023-24	0.00		May ask for funds at Supplementary Stage
686	Cuttack	Guali	SC	New Building for Existing SCs	2022-24	46.00	46.00	46.00	2025-26	0.00		May ask for funds at Supplementary Stage
687	Cuttack	Lunahar	SC	New Building for Existing SCs	2022-24	46.00	46.00	46.00	2023-24	0.00		May ask for funds at Supplementary Stage
688	Cuttack	Madhyachha	SC	New Building for Existing SCs	2022-24	46.00	46.00	46.00	2025-26	0.00		May ask for funds at Supplementary Stage
689	Cuttack	Mahajanpur	SC	New Building for Existing SCs	2022-24	46.00	46.00	46.00	2025-26	0.00		May ask for funds at Supplementary Stage

D. B. G.
15/8/2024

Sl. No.	Name of the District	Name of the Facility	Type of Facility	Name of the work	Year of Sanction of works	Total Project Cost approved (in Rs. Lakhs)	Revised cost (In lakh)	Amount Sanctioned till 2023-24 (Rs in Lakh)	Estimated year / month of completion of work	Additional Fund Requirement in		Remarks
										2024-25	2025-26	
690	Cuttack	Patapur	SC	New Building for Existing SCs	2022-24	46.00	46.00	46.00	2023-24	0.00		May ask for funds at Supplementary Stage
691	Cuttack	Purusottampur	SC	New Building for Existing SCs	2022-24	46.00	46.00	46.00	2025-26	0.00		May ask for funds at Supplementary Stage
692	Cuttack	Sauri	SC	New Building for Existing SCs	2022-24	46.00	46.00	46.00	2024-25	0.00		May ask for funds at Supplementary Stage
693	Cuttack	Sidho	SC	New Building for Existing SCs	2022-24	46.00	46.00	46.00	2025-26	0.00		May ask for funds at Supplementary Stage
694	Cuttack	Bishnupur	SC	New Building for Existing SCs	2022-24	46.00	46.00	46.00	2025-26	0.00		May ask for funds at Supplementary Stage
695	Cuttack	Gadadharpur	SC	New Building for Existing SCs	2022-24	46.00	46.00	46.00	2023-24	0.00		May ask for funds at Supplementary Stage
696	Deogarh	Baghbar	SC	New Building for Existing SCs	2022-24	46.00	46.00	46.00	2023-24	0.00		May ask for funds at Supplementary Stage
697	Deogarh	Khilei	SC	New Building for Existing SCs	2022-24	46.00	46.00	46.00	2023-24	0.00		May ask for funds at Supplementary Stage
698	Deogarh	Palsama	SC	New Building for Existing SCs	2022-24	46.00	46.00	46.00	2023-24	0.00		May ask for funds at
699	Deogarh	Dudhiaanali	SC	New Building for Existing SCs	2022-24	46.00	46.00	46.00	2023-24	0.00		May ask for funds at Supplementary Stage
700	Deogarh	Jharmunda	SC	New Building for Existing SCs	2022-24	46.00	46.00	46.00	2023-24	0.00		May ask for funds at Supplementary Stage
701	Deogarh	Kansar	SC	New Building for Existing SCs	2022-24	46.00	46.00	46.00	2023-24	0.00		May ask for funds at Supplementary Stage
702	Deogarh	Sodo	SC	New Building for Existing SCs	2022-24	46.00	46.00	46.00	2023-24	0.00		May ask for funds at Supplementary Stage
703	Dhenkanal	Arakhapal	SC	New Building for Existing SCs	2022-24	46.00	50.40	46.00	2025-26	0.00		May ask for funds at Supplementary Stage
704	Dhenkanal	Dayanbil	SC	New Building for Existing SCs	2022-24	46.00	50.13	46.00	2025-26	0.00		May ask for funds at Supplementary Stage
705	Dhenkanal	Goradia	SC	New Building for Existing SCs	2022-24	46.00	50.28	46.00	2025-26	0.00		May ask for funds at Supplementary Stage
706	Dhenkanal	Kingol	SC	New Building for Existing SCs	2022-24	46.00	50.00	46.00	2025-26	0.00		May ask for funds at Supplementary Stage
707	Dhenkanal	Balabhadrapur	SC	New Building for Existing SCs	2022-24	46.00	49.80	46.00	2025-26	0.00		May ask for funds at Supplementary Stage
708	Dhenkanal	Bhaliabol kateni	SC	New Building for Existing SCs	2022-24	46.00	49.82	46.00	2025-26	0.00		May ask for funds at Supplementary Stage
709	Dhenkanal	Kaimati	SC	New Building for Existing SCs	2022-24	46.00	49.85	46.00	2025-26	0.00		May ask for funds at Supplementary Stage
710	Dhenkanal	Kankadapal	SC	New Building for Existing SCs	2022-24	46.00	49.75	46.00	2025-26	0.00		May ask for funds at Supplementary Stage
711	Dhenkanal	Koilipangi	SC	New Building for Existing SCs	2022-24	46.00	50.04	46.00	2025-26	0.00		May ask for funds at Supplementary Stage

15/3/2024

Sl. No.	Name of the District	Name of the Facility	Type of Facility	Name of the work	Year of Sanction of works	Total Project Cost approved (in Rs. Lakhs)	Revised cost (In lakh)	Amount Sanctioned till 2023-24 (Rs in Lakh)	Estimated year / month of completion of work	Additional Fund Requirement in		Remarks
										2024-25	2025-26	
712	Dhenkanal	Bega	SC	New Building for Existing SCs	2022-24	46.00	49.83	46.00	2025-26	0.00		May ask for funds at Supplementary Stage
713	Dhenkanal	Bidharpur	SC	New Building for Existing SCs	2022-24	46.00	49.77	46.00	2025-26	0.00		May ask for funds at Supplementary Stage
714	Dhenkanal	Kaluria	SC	New Building for Existing SCs	2022-24	46.00	50.26	46.00	2025-26	0.00		May ask for funds at Supplementary Stage
715	Dhenkanal	Mandar	SC	New Building for Existing SCs	2022-24	46.00	49.54	46.00	2025-26	0.00		May ask for funds at Supplementary Stage
716	Dhenkanal	Raitala	SC	New Building for Existing SCs	2022-24	46.00	49.74	46.00	2025-26	0.00		May ask for funds at Supplementary Stage
717	Dhenkanal	Ratanpur	SC	New Building for Existing SCs	2022-24	46.00	49.95	46.00	2025-26	0.00		May ask for funds at Supplementary Stage
718	Dhenkanal	Santhapur	SC	New Building for Existing SCs	2022-24	46.00	49.89	46.00	2025-26	0.00		May ask for funds at Supplementary Stage
719	Dhenkanal	Sorisiapada	SC	New Building for Existing SCs	2022-24	46.00	50.12	46.00	2025-26	0.00		May ask for funds at Supplementary Stage
720	Dhenkanal	Bausapokhari	SC	New Building for Existing SCs	2022-24	46.00	50.29	46.00	2025-26	0.00		May ask for funds at Supplementary Stage
721	Dhenkanal	Brahmanipal	SC	New Building for Existing SCs	2022-24	46.00	49.82	46.00	2025-26	0.00		May ask for funds at Supplementary Stage
722	Dhenkanal	Gulehi	SC	New Building for Existing SCs	2022-24	46.00	49.88	46.00	2025-26	0.00		May ask for funds at Supplementary Stage
723	Dhenkanal	Karanda	SC	New Building for Existing SCs	2022-24	46.00	49.49	46.00	2025-26	0.00		May ask for funds at Supplementary Stage
724	Dhenkanal	Kunua	SC	New Building for Existing SCs	2022-24	46.00	50.23	46.00	2025-26	0.00		May ask for funds at Supplementary Stage
725	Dhenkanal	Madhapur	SC	New Building for Existing SCs	2022-24	46.00	50.46	46.00	2025-26	0.00		May ask for funds at Supplementary Stage
726	Dhenkanal	Badasuanlo	SC	New Building for Existing SCs	2022-24	46.00	50.48	46.00	2025-26	0.00		May ask for funds at Supplementary Stage
727	Dhenkanal	Kangeilo	SC	New Building for Existing SCs	2022-24	46.00	50.37	46.00	2025-26	0.00		May ask for funds at Supplementary Stage
728	Dhenkanal	Kantioputasahi	SC	New Building for Existing SCs	2022-24	46.00	49.77	46.00	2025-26	0.00		May ask for funds at Supplementary Stage
729	Dhenkanal	Mahulpal	SC	New Building for Existing SCs	2022-24	46.00	50.12	46.00	2025-26	0.00		May ask for funds at Supplementary Stage
730	Dhenkanal	Rai Narsingh Pur	SC	New Building for Existing SCs	2022-24	46.00	49.54	46.00	2025-26	0.00		May ask for funds at Supplementary Stage
731	Dhenkanal	Sibalaposi	SC	New Building for Existing SCs	2022-24	46.00	50.47	46.00	2025-26	0.00		May ask for funds at Supplementary Stage
732	Gajapati	Badakoturu	SC	New Building for Existing SCs	2022-24	46.00	55.00	46.00	2025-26	0.00		May ask for funds at Supplementary Stage

D. B. S.
15/3/2024

Sl. No.	Name of the District	Name of the Facility	Type of Facility	Name of the work	Year of Sanction of works	Total Project Cost approved (in Rs. Lakhs)	Revised cost (In lakh)	Amount Sanctioned till 2023-24 (Rs in Lakh)	Estimated year / month of completion of work	Additional Fund Requirement in		Remarks
										2024-25	2025-26	
733	Gajapati	Bhuskudi	SC	New Building for Existing SCs	2022-24	46.00	55.00	46.00	2025-26	0.00		May ask for funds at Supplementary Stage
734	Gajapati	Gosani	SC	New Building for Existing SCs	2022-24	46.00	55.00	46.00	2025-26	0.00		May ask for funds at Supplementary Stage
735	Gajapati	Kharasanda	SC	New Building for Existing SCs	2022-24	46.00	55.00	46.00	2025-26	0.00		May ask for funds at Supplementary Stage
736	Gajapati	Vinala	SC	New Building for Existing SCs	2022-24	46.00	55.00	46.00	2025-26	0.00		May ask for funds at Supplementary Stage
737	Gajapati	Ajayagada	SC	New Building for Existing SCs	2022-24	46.00	55.00	46.00	2025-26	0.00		May ask for funds at Supplementary Stage
738	Gajapati	B Kalakote	SC	New Building for Existing SCs	2022-24	46.00	55.00	46.00	2025-26	0.00		May ask for funds at Supplementary Stage
739	Gajapati	Gaiba	SC	New Building for Existing SCs	2022-24	46.00	55.00	46.00	2025-26	0.00		May ask for funds at Supplementary Stage
740	Gajapati	Jeeba	SC	New Building for Existing SCs	2022-24	46.00	55.00	46.00	2025-26	0.00		May ask for funds at Supplementary Stage
741	Gajapati	Jhami	SC	New Building for Existing SCs	2022-24	46.00	55.00	46.00	2025-26	0.00		May ask for funds at Supplementary Stage
742	Gajapati	Tarangada	SC	New Building for Existing SCs	2022-24	46.00	55.00	46.00	2025-26	0.00		May ask for funds at Supplementary Stage
743	Gajapati	Linga	SC	New Building for Existing SCs	2022-24	46.00	55.00	46.00	2025-26	0.00		May ask for funds at Supplementary Stage
744	Gajapati	Allada	SC	New Building for Existing SCs	2022-24	46.00	55.00	46.00	2025-26	0.00		May ask for funds at Supplementary Stage
745	Gajapati	Haripur	SC	New Building for Existing SCs	2022-24	46.00	55.00	46.00	2025-26	0.00		May ask for funds at Supplementary Stage
746	Gajapati	Khandava	SC	New Building for Existing SCs	2022-24	46.00	55.00	46.00	2025-26	0.00		May ask for funds at Supplementary Stage
747	Gajapati	Hadubhangi	SC	New Building for Existing SCs	2022-24	46.00	55.00	46.00	2025-26	0.00		May ask for funds at Supplementary Stage
748	Gajapati	Antaraba	SC	New Building for Existing SCs	2022-24	46.00	55.00	46.00	2025-26	0.00		May ask for funds at Supplementary Stage
749	Gajapati	P.Govindpur	SC	New Building for Existing SCs	2022-24	46.00	55.00	46.00	2025-26	0.00		May ask for funds at Supplementary Stage
750	Gajapati	Koinpur	SC	New Building for Existing SCs	2022-24	46.00	55.00	46.00	2025-26	0.00		May ask for funds at Supplementary Stage
751	Gajapati	Narayanpur	SC	New Building for Existing SCs	2022-24	46.00	55.00	46.00	2025-26	0.00		May ask for funds at Supplementary Stage
752	Ganjam	Alipur	SC	New Building for Existing SCs	2022-24	46.00	46.00	46.00	2023-24	0.00		May ask for funds at Supplementary Stage
753	Ganjam	Dhunkuni	SC	New Building for Existing SCs	2022-24	46.00	46.00	46.00	2023-24	0.00		May ask for funds at Supplementary Stage

D. B. S.
15/3/2024

Sl. No.	Name of the District	Name of the Facility	Type of Facility	Name of the work	Year of Sanction of works	Total Project Cost approved (in Rs. Lakhs)	Revised cost (In lakh)	Amount Sanctioned till 2023-24 (Rs in Lakh)	Estimated year / month of completion of work	Additional Fund Requirement in		Remarks
										2024-25	2025-26	
754	Ganjam	Mantapada	SC	New Building for Existing SCs	2022-24	46.00	46.00	46.00	2023-24	0.00		May ask for funds at Supplementary Stage
755	Ganjam	Nalabanta	SC	New Building for Existing SCs	2022-24	46.00	46.00	46.00	2023-24	0.00		May ask for funds at Supplementary Stage
756	Ganjam	Nimina	SC	New Building for Existing SCs	2022-24	46.00	46.00	46.00	2023-24	0.00		May ask for funds at Supplementary Stage
757	Ganjam	Thenga Tumba Palli	SC	New Building for Existing SCs	2022-24	46.00	46.00	46.00	2023-24	0.00		May ask for funds at Supplementary Stage
758	Ganjam	Badagudiali	SC	New Building for Existing SCs	2022-24	46.00	46.00	46.00	2023-24	0.00		May ask for funds at Supplementary Stage
759	Ganjam	Behurabadi	SC	New Building for Existing SCs	2022-24	46.00	46.00	46.00	2023-24	0.00		May ask for funds at Supplementary Stage
760	Ganjam	K Barida	SC	New Building for Existing SCs	2022-24	46.00	46.00	46.00	2023-24	0.00		May ask for funds at Supplementary Stage
761	Ganjam	Mardakote	SC	New Building for Existing SCs	2022-24	46.00	46.00	46.00	2023-24	0.00		May ask for funds at Supplementary Stage
762	Ganjam	Mathasarsingh	SC	New Building for Existing SCs	2022-24	46.00	46.00	46.00	2023-24	0.00		May ask for funds at Supplementary Stage
763	Ganjam	S Chhachina	SC	New Building for Existing SCs	2022-24	46.00	46.00	46.00	2023-24	0.00		May ask for funds at Supplementary Stage
764	Ganjam	Talasara	SC	New Building for Existing SCs	2022-24	46.00	46.00	46.00	2023-24	0.00		May ask for funds at Supplementary Stage
765	Ganjam	Tirida	SC	New Building for Existing SCs	2022-24	46.00	46.00	46.00	2023-24	0.00		May ask for funds at Supplementary Stage
766	Ganjam	Barapalli	SC	New Building for Existing SCs	2022-24	46.00	46.00	46.00	2023-24	0.00		May ask for funds at Supplementary Stage
767	Ganjam	Bhagat Patana	SC	New Building for Existing SCs	2022-24	46.00	46.00	46.00	2023-24	0.00		May ask for funds at Supplementary Stage
768	Ganjam	Inginathi	SC	New Building for Existing SCs	2022-24	46.00	46.00	46.00	2023-24	0.00		May ask for funds at Supplementary Stage
769	Ganjam	Nettanga	SC	New Building for Existing SCs	2022-24	46.00	46.00	46.00	2023-24	0.00		May ask for funds at Supplementary Stage
770	Ganjam	Dhumakumpa	SC	New Building for Existing SCs	2022-24	46.00	46.00	46.00	2023-24	0.00		May ask for funds at Supplementary Stage
771	Ganjam	Kanasuka	SC	New Building for Existing SCs	2022-24	46.00	46.00	46.00	2023-24	0.00		May ask for funds at Supplementary Stage
772	Ganjam	Karsingh	SC	New Building for Existing SCs	2022-24	46.00	46.00	46.00	2023-24	0.00		May ask for funds at Supplementary Stage
773	Ganjam	Podapadar	SC	New Building for Existing SCs	2022-24	46.00	46.00	46.00	2023-24	0.00		May ask for funds at Supplementary Stage
774	Ganjam	Badapalanka	SC	New Building for Existing SCs	2022-24	46.00	46.00	46.00	2023-24	0.00		May ask for funds at Supplementary Stage

D. B. S.
15/3/2024

Sl. No.	Name of the District	Name of the Facility	Type of Facility	Name of the work	Year of Sanction of works	Total Project Cost approved (in Rs. Lakhs)	Revised cost (In lakh)	Amount Sanctioned till 2023-24 (Rs in Lakh)	Estimated year / month of completion of work	Additional Fund Requirement in		Remarks
										2024-25	2025-26	
775	Ganjam	Baharpur	SC	New Building for Existing SCs	2022-24	46.00	46.00	46.00	2023-24	0.00		May ask for funds at Supplementary Stage
776	Ganjam	Balarampur	SC	New Building for Existing SCs	2022-24	46.00	46.00	46.00	2023-24	0.00		May ask for funds at Supplementary Stage
777	Ganjam	Olamba	SC	New Building for Existing SCs	2022-24	46.00	46.00	46.00	2023-24	0.00		May ask for funds at Supplementary Stage
778	Ganjam	Gokornpur	SC	New Building for Existing SCs	2022-24	46.00	46.00	46.00	2023-24	0.00		May ask for funds at Supplementary Stage
779	Ganjam	Kushapalli	SC	New Building for Existing SCs	2022-24	46.00	46.00	46.00	2023-24	0.00		May ask for funds at Supplementary Stage
780	Ganjam	Pallur	SC	New Building for Existing SCs	2022-24	46.00	46.00	46.00	2023-24	0.00		May ask for funds at Supplementary Stage
781	Ganjam	B D Pur	SC	New Building for Existing SCs	2022-24	46.00	46.00	46.00	2023-24	0.00		May ask for funds at Supplementary Stage
782	Ganjam	Khetamundali	SC	New Building for Existing SCs	2022-24	46.00	46.00	46.00	2023-24	0.00		May ask for funds at Supplementary Stage
783	Ganjam	Budurungu	SC	New Building for Existing SCs	2022-24	46.00	46.00	46.00	2023-24	0.00		May ask for funds at Supplementary Stage
784	Ganjam	Kadapada	SC	New Building for Existing SCs	2022-24	46.00	46.00	46.00	2023-24	0.00		May ask for funds at Supplementary Stage
785	Ganjam	Khamarapalli	SC	New Building for Existing SCs	2022-24	46.00	46.00	46.00	2023-24	0.00		May ask for funds at Supplementary Stage
786	Ganjam	Panchabhuti	SC	New Building for Existing SCs	2022-24	46.00	46.00	46.00	2023-24	0.00		May ask for funds at Supplementary Stage
787	Ganjam	Titigaon	SC	New Building for Existing SCs	2022-24	46.00	46.00	46.00	2023-24	0.00		May ask for funds at Supplementary Stage
788	Ganjam	B Pankalabadi	SC	New Building for Existing SCs	2022-24	46.00	46.00	46.00	2023-24	0.00		May ask for funds at Supplementary Stage
789	Ganjam	Jhadabai	SC	New Building for Existing SCs	2022-24	46.00	46.00	46.00	2023-24	0.00		May ask for funds at Supplementary Stage
790	Ganjam	Golabandha	SC	New Building for Existing SCs	2022-24	46.00	46.00	46.00	2023-24	0.00		May ask for funds at Supplementary Stage
791	Ganjam	Gounju	SC	New Building for Existing SCs	2022-24	46.00	46.00	46.00	2023-24	0.00		May ask for funds at Supplementary Stage
792	Ganjam	Brahmanachai	SC	New Building for Existing SCs	2022-24	46.00	46.00	46.00	2023-24	0.00		May ask for funds at Supplementary Stage
793	Ganjam	Kumarpani	SC	New Building for Existing SCs	2022-24	46.00	46.00	46.00	2023-24	0.00		May ask for funds at Supplementary Stage
794	Ganjam	Kurala	SC	New Building for Existing SCs	2022-24	46.00	46.00	46.00	2023-24	0.00		May ask for funds at Supplementary Stage
795	Ganjam	Merikote	SC	New Building for Existing SCs	2022-24	46.00	46.00	46.00	2023-24	0.00		May ask for funds at Supplementary Stage

D. B. S.
15/3/2024

Sl. No.	Name of the District	Name of the Facility	Type of Facility	Name of the work	Year of Sanction of works	Total Project Cost approved (in Rs. Lakhs)	Revised cost (In lakh)	Amount Sanctioned till 2023-24 (Rs in Lakh)	Estimated year / month of completion of work	Additional Fund Requirement in		Remarks
										2024-25	2025-26	
796	Ganjam	SC Ankuli	SC	Additional fund requirement after enhancement of GST to 18% for SC Building at SC Ankuli	2019-20	46.00	48.16	46.00	2023-24	2.16		
797	Ganjam	SC Padadigi	SC	Additional fund requirement after enhancement of GST to 18% for SC Building at SC Padadigi	2019-20	46.00	48.00	46.00	2023-24	2.00		
798	Ganjam	SC S Nuagaon	SC	Additional fund requirement after enhancement of GST to 18% for SC	2019-20	46.00	47.99	46.00	2023-24	1.99		
799	Ganjam	SC Ankushpur	SC	Additional fund requirement after enhancement of GST to 18% for Daycare Subcentre Building at Ankushpur	2021-22	46.00	48.00	46.00	2023-24	2.00		
800	Ganjam	SC Bhabandha	SC	Additional fund requirement after enhancement of GST to 18% for Daycare Subcentre Building at Bhabandha	2021-22	46.00	48.00	46.00	2023-24	2.00		
801	Ganjam	SC Biruligada	SC	Additional fund requirement after enhancement of GST to 18% for Daycare Subcentre Building at Biruligada	2021-22	46.00	48.04	46.00	2023-24	2.04		
802	Ganjam	SC Jagamohan	SC	Additional fund requirement after enhancement of GST to 18% for Daycare Subcentre Building at Jagamohan	2021-22	46.00	48.00	46.00	2023-24	2.00		
803	Ganjam	SC Kalipalli	SC	Additional fund requirement after enhancement of GST to 18% for Daycare Subcentre Building at Kalipalli	2021-22	46.00	48.02	46.00	2023-24	2.02		
804	Ganjam	SC Karapada	SC	Additional fund requirement after enhancement of GST to 18% for Daycare Subcentre Building at Karapada	2021-22	46.00	48.00	46.00	2023-24	2.00		
805	Ganjam	SC Kharida	SC	Additional fund requirement after enhancement of GST to 18% for Daycare Subcentre Building at Kharida	2021-22	46.00	48.00	46.00	2023-24	2.00		
806	Ganjam	SC Kumarada	SC	Additional fund requirement after enhancement of GST to 18% for Day care Subcentre Building at Kumarada	2021-22	46.00	48.04	46.00	2023-24	2.04		

D. B. Singh
15/3/2024

Sl. No.	Name of the District	Name of the Facility	Type of Facility	Name of the work	Year of Sanction of works	Total Project Cost approved (in Rs. Lakhs)	Revised cost (In lakh)	Amount Sanctioned till 2023-24 (Rs in Lakh)	Estimated year / month of completion of work	Additional Fund Requirement in		Remarks
										2024-25	2025-26	
807	Ganjam	SC Sihala	SC	Additional fund requirement after enhancement of GST to 18% for Daycare Subcentre Building at Sihala	2021-22	46.00	48.00	46.00	2023-24	2.00		
808	Ganjam	SC Bikrampur	SC	Additional fund requirement after enhancement of GST to 18% for Day care sub-centre cum Health & wellness centre at SC Bikrampur	2018-19	46.00	48.02	46.00	2023-24	2.02		
809	Ganjam	SC Khalingi	SC	Construction of Subcentre building at Khalingi under Sanakhemundi block	2021-22	46.00	46.00	27.00	2023-24	19.00		
810	Ganjam	SC Borigam	SC	Construction of Subcentre building at Borigam under Ganjam block	2021-22	46.00	46.00	27.00	2023-24	19.00		
811	Jharsuguda	Dalki SC	SC	New Building for Existing SCs	2022-24	46.00	a/a not done	46.00	2025-26	0.00		May ask for funds at Supplementary Stage
812	Jharsuguda	H. Katapali	SC	New Building for Existing SCs	2022-24	46.00	a/a not done	46.00	2025-26	0.00		May ask for funds at Supplementary Stage
813	Jharsuguda	Jamkani SC	SC	New Building for Existing SCs	2022-24	46.00	a/a not done	46.00	2025-26	0.00		May ask for funds at Supplementary Stage
814	Jharsuguda	Katikela SC	SC	New Building for Existing SCs	2022-24	46.00	a/a not done	46.00	2025-26	0.00		May ask for funds at Supplementary Stage
815	Jharsuguda	Jhirlapali SC	SC	New Building for Existing SCs	2022-24	46.00	46.00	46.00	Jul-24	0.00		May ask for funds at Supplementary Stage
816	Jharsuguda	Raghuathpali SC	SC	New Building for Existing SCs	2022-24	46.00	46.00	46.00	Jul-24	0.00		May ask for funds at Supplementary Stage
817	Kalahandi	Borbhata	SC	New Building for Existing SCs	2022-24	46.00	46.00	46.00	Mar-24	0.00		May ask for funds at Supplementary Stage
818	Kalahandi	Karlaguda	SC	New Building for Existing SCs	2022-24	46.00	46.00	46.00	Mar-24	0.00		May ask for funds at Supplementary Stage
819	Kalahandi	Brahman Chhendia	SC	New Building for Existing SCs	2022-24	46.00	46.00	46.00	Mar-24	0.00		May ask for funds at Supplementary Stage
820	Kalahandi	Rourahaldi	SC	New Building for Existing SCs	2022-24	46.00	46.00	46.00	Mar-24	0.00		May ask for funds at Supplementary Stage
821	Kalahandi	Dumerguda	SC	New Building for Existing SCs	2022-24	46.00	46.00	46.00	Mar-24	0.00		May ask for funds at Supplementary Stage
822	Kalahandi	Chichia	SC	New Building for Existing SCs	2022-24	46.00	46.00	46.00	Mar-24	0.00		May ask for funds at Supplementary Stage
823	Kalahandi	Chancharamal	SC	New Building for Existing SCs	2022-24	46.00	46.00	46.00	Mar-24	0.00		May ask for funds at Supplementary Stage
824	Kalahandi	Sastuguda	SC	New Building for Existing SCs	2022-24	46.00	46.00	46.00	Mar-24	0.00		May ask for funds at Supplementary Stage
825	Kalahandi	Dasigaon	SC	New Building for Existing SCs	2022-24	46.00	46.00	46.00	Mar-24	0.00		May ask for funds at Supplementary Stage

15/3/2024

Sl. No.	Name of the District	Name of the Facility	Type of Facility	Name of the work	Year of Sanction of works	Total Project Cost approved (in Rs. Lakhs)	Revised cost (In lakh)	Amount Sanctioned till 2023-24 (Rs in Lakh)	Estimated year / month of completion of work	Additional Fund Requirement in		Remarks
										2024-25	2025-26	
826	Kalahandi	Dahagaon	SC	New Building for Existing SCs	2022-24	46.00	46.00	46.00	Mar-24	0.00		May ask for funds at Supplementary Stage
827	Kalahandi	Chatrapur	SC	New Building for Existing SCs	2022-24	46.00	46.00	46.00	Mar-24	0.00		May ask for funds at Supplementary Stage
828	Kalahandi	Lakhabali	SC	New Building for Existing SCs	2022-24	46.00	46.00	46.00	Mar-24	0.00		May ask for funds at Supplementary Stage
829	Kalahandi	Melkundai	SC	New Building for Existing SCs	2022-24	46.00	46.00	46.00	Mar-24	0.00		May ask for funds at Supplementary Stage
830	Kandhamal	Rutungia	SC	New Building for Existing SCs	2022-24	46.00	46.00	46.00	2023-24	0.00		May ask for funds at Supplementary Stage
831	Kandhamal	Jhinjiriguda	SC	New Building for Existing SCs	2022-24	46.00	46.00	46.00	2023-24	0.00		May ask for funds at Supplementary Stage
832	Kandhamal	Kattingia - II	SC	New Building for Existing SCs	2022-24	46.00	46.00	46.00	2023-24	0.00		May ask for funds at Supplementary Stage
833	Kandhamal	Mahasingi	SC	New Building for Existing SCs	2022-24	46.00	46.00	46.00	2023-24	0.00		May ask for funds at Supplementary Stage
834	Kandhamal	Solngia	SC	New Building for Existing SCs	2022-24	46.00	46.00	46.00	2023-24	0.00		May ask for funds at Supplementary Stage
835	Kandhamal	Dalapada	SC	New Building for Existing SCs	2022-24	46.00	46.00	46.00	2023-24	0.00		May ask for funds at Supplementary Stage
836	Kandhamal	Dharakote	SC	New Building for Existing SCs	2022-24	46.00	46.00	46.00	2023-24	0.00		May ask for funds at Supplementary Stage
837	Kandhamal	Ora (Adari)	SC	New Building for Existing SCs	2022-24	46.00	46.00	46.00	2023-24	0.00		May ask for funds at Supplementary Stage
838	Kandhamal	Gumamaha	SC	New Building for Existing SCs	2022-24	46.00	46.00	46.00	2023-24	0.00		May ask for funds at Supplementary Stage
839	Kandhamal	Guma	SC	New Building for Existing SCs	2022-24	46.00	46.00	46.00	2023-24	0.00		May ask for funds at Supplementary Stage
840	Kandhamal	Jhiripani	SC	New Building for Existing SCs	2022-24	46.00	46.00	46.00	2023-24	0.00		May ask for funds at Supplementary Stage
841	Kendrapara	Padanipal	SC	New Building for Existing SCs	2022-24	46.00	50.42	46.00	2024-25	0.00		May ask for funds at Supplementary Stage
842	Kendrapara	Ranipokhari	SC	New Building for Existing SCs	2022-24	46.00	49.95	46.00	2024-25	0.00		May ask for funds at Supplementary Stage
843	Kendrapara	Benipur	SC	New Building for Existing SCs	2022-24	46.00	48.26	46.00	2024-25	0.00		May ask for funds at Supplementary Stage
844	Kendrapara	Kusiapal	SC	New Building for Existing SCs	2022-24	46.00	48.26	46.00	Jul-24	0.00		May ask for funds at Supplementary Stage
845	Kendrapara	Naganpur	SC	New Building for Existing SCs	2022-24	46.00	49.56	46.00	Jul-24	0.00		May ask for funds at Supplementary Stage
846	Kendrapara	Nikirei	SC	New Building for Existing SCs	2022-24	46.00	48.61	46.00	Jul-24	0.00		May ask for funds at Supplementary Stage

15/3/2024

Sl. No.	Name of the District	Name of the Facility	Type of Facility	Name of the work	Year of Sanction of works	Total Project Cost approved (in Rs. Lakhs)	Revised cost (In lakh)	Amount Sanctioned till 2023-24 (Rs in Lakh)	Estimated year / month of completion of work	Additional Fund Requirement in		Remarks
										2024-25	2025-26	
847	Kendrapara	Manikpur	SC	New Building for Existing SCs	2022-24	46.00	48.41	46.00	Jul-24	0.00		May ask for funds at Supplementary Stage
848	Kendrapara	Akhua	SC	New Building for Existing SCs	2022-24	46.00	48.53	46.00	Jul-24	0.00		May ask for funds at Supplementary Stage
849	Kendrapara	Srirampur	SC	New Building for Existing SCs	2022-24	46.00	48.95	46.00	Jul-24	0.00		May ask for funds at Supplementary Stage
850	Khurda	Jhinti Sasan	SC	New Building for Existing SCs	2022-24	46.00	Revised a/a to be done.	46.00	2023/31.12.2024	0.00		May ask for funds at Supplementary Stage
851	Khurda	Kakarudrapur	SC	New Building for Existing SCs	2022-24	46.00	Revised a/a to be done.	46.00	2023/31.12.2024	0.00		May ask for funds at Supplementary Stage
852	Khurda	Satyabhampur	SC	New Building for Existing SCs	2022-24	46.00	Revised a/a to be done.	46.00	2023/31.12.2024	0.00		May ask for funds at Supplementary Stage
853	Khurda	Amanakuda	SC	New Building for Existing SCs	2022-24	46.00	Revised a/a to be done.	46.00	2023/31.12.2024	0.00		May ask for funds at Supplementary Stage
854	Khurda	Basantamala	SC	New Building for Existing SCs	2022-24	46.00	Revised a/a to be done.	46.00	2023/31.12.2024	0.00		May ask for funds at Supplementary Stage
855	Khurda	Bhatakudi	SC	New Building for Existing SCs	2022-24	46.00	Revised a/a to be done.	46.00	2023/31.12.2024	0.00		May ask for funds at Supplementary Stage
856	Khurda	Sishupalgarh	SC	New Building for Existing SCs	2022-24	46.00	Revised a/a to be done.	46.00	2023/31.12.2024	0.00		May ask for funds at Supplementary Stage
857	Khurda	Kalanga	SC	New Building for Existing SCs	2022-24	46.00	Revised a/a to be done.	46.00	2023/31.12.2024	0.00		May ask for funds at Supplementary Stage
858	Khurda	Khalikote	SC	New Building for Existing SCs	2022-24	46.00	Revised a/a to be done.	46.00	2023/31.12.2024	0.00		May ask for funds at Supplementary Stage
859	Khurda	Sampur	SC	New Building for Existing SCs	2022-24	46.00	Revised a/a to be done.	46.00	2023/31.12.2024	0.00		May ask for funds at Supplementary Stage
860	Khurda	Sanpadar	SC	New Building for Existing SCs	2022-24	46.00	Revised a/a to be done.	46.00	2023/31.12.2024	0.00		May ask for funds at Supplementary Stage
861	Khurda	Sompur	SC	New Building for Existing SCs	2022-24	46.00	Revised a/a to be done.	46.00	2023/31.12.2024	0.00		May ask for funds at Supplementary Stage

D. B. G.
15/3/2024

Sl. No.	Name of the District	Name of the Facility	Type of Facility	Name of the work	Year of Sanction of works	Total Project Cost approved (in Rs. Lakhs)	Revised cost (In lakh)	Amount Sanctioned till 2023-24 (Rs in Lakh)	Estimated year / month of completion of work	Additional Fund Requirement in		Remarks
										2024-25	2025-26	
862	Koraput	Almonda	SC	New Building for Existing SCs	2022-24	46.00	46.00	46.00	2024-25	0.00		May ask for funds at Supplementary Stage
863	Koraput	Bada bankidi	SC	New Building for Existing SCs	2022-24	46.00	a/a not done	46.00	2024-25	0.00		May ask for funds at Supplementary Stage
864	Koraput	Baunsaput	SC	New Building for Existing SCs	2022-24	46.00	46.00	46.00	2024-25	0.00		May ask for funds at Supplementary Stage
865	Koraput	Chintaguda	SC	New Building for Existing SCs	2022-24	46.00	46.00	46.00	2024-25	0.00		May ask for funds at Supplementary Stage
866	Koraput	Garida	SC	New Building for Existing SCs	2022-24	46.00	46.00	46.00	2024-25	0.00		May ask for funds at Supplementary Stage
867	Koraput	Kumbhariput	SC	New Building for Existing SCs	2022-24	46.00	a/a not done	46.00	2024-25	0.00		May ask for funds at Supplementary Stage
868	Koraput	Baligam	SC	New Building for Existing SCs	2022-24	46.00	46.00	46.00	2024-25	0.00		May ask for funds at Supplementary Stage
869	Koraput	Bhaluguda	SC	New Building for Existing SCs	2022-24	46.00	a/a not done	46.00	2024-25	0.00		May ask for funds at Supplementary Stage
870	Koraput	Dasmantpur	SC	New Building for Existing SCs	2022-24	46.00	a/a not done	46.00	2024-25	0.00		May ask for funds at Supplementary Stage
871	Koraput	Doraguda A	SC	New Building for Existing SCs	2022-24	46.00	46.00	46.00	2024-25	0.00		May ask for funds at Supplementary Stage
872	Koraput	Kathapada	SC	New Building for Existing SCs	2022-24	46.00	a/a not done	46.00	2024-25	0.00		May ask for funds at Supplementary Stage
873	Koraput	Limbaguda	SC	New Building for Existing SCs	2022-24	46.00	a/a not done	46.00	2024-25	0.00		May ask for funds at Supplementary Stage
874	Koraput	Majhiguda	SC	New Building for Existing SCs	2022-24	46.00	46.00	46.00	2024-25	0.00		May ask for funds at Supplementary Stage
875	Koraput	Ramagiri	SC	New Building for Existing SCs	2022-24	46.00	46.00	46.00	2024-25	0.00		May ask for funds at Supplementary Stage
876	Koraput	Anchala	SC	New Building for Existing SCs	2022-24	46.00	46.00	46.00	2024-25	0.00		May ask for funds at Supplementary Stage
877	Koraput	Aunali	SC	New Building for Existing SCs	2022-24	46.00	a/a not done	46.00	2024-25	0.00		May ask for funds at Supplementary Stage
878	Koraput	Banglaguda	SC	New Building for Existing SCs	2022-24	46.00	46.00	46.00	2024-25	0.00		May ask for funds at Supplementary Stage
879	Koraput	Benasur	SC	New Building for Existing SCs	2022-24	46.00	46.00	46.00	2024-25	0.00		May ask for funds at Supplementary Stage
880	Koraput	Bodigam	SC	New Building for Existing SCs	2022-24	46.00	46.00	46.00	2024-25	0.00		May ask for funds at Supplementary Stage
881	Koraput	Borigumma	SC	New Building for Existing SCs	2022-24	46.00	46.00	46.00	2024-25	0.00		May ask for funds at Supplementary Stage
882	Koraput	Champapadar	SC	New Building for Existing SCs	2022-24	46.00	46.00	46.00	2024-25	0.00		May ask for funds at Supplementary Stage

D. B. S.
15/3/2024

Sl. No.	Name of the District	Name of the Facility	Type of Facility	Name of the work	Year of Sanction of works	Total Project Cost approved (in Rs. Lakhs)	Revised cost (In lakh)	Amount Sanctioned till 2023-24 (Rs in Lakh)	Estimated year / month of completion of work	Additional Fund Requirement in		Remarks
										2024-25	2025-26	
883	Koraput	Chandbeda	SC	New Building for Existing SCs	2022-24	46.00	a/a not done	46.00	2024-25	0.00		May ask for funds at Supplementary Stage
884	Koraput	Dengapadar	SC	New Building for Existing SCs	2022-24	46.00	46.00	46.00	2024-25	0.00		May ask for funds at Supplementary Stage
885	Koraput	Kanagam	SC	New Building for Existing SCs	2022-24	46.00	a/a not done	46.00	2024-25	0.00		May ask for funds at Supplementary Stage
886	Koraput	Kathargada	SC	New Building for Existing SCs	2022-24	46.00	46.00	46.00	2024-25	0.00		May ask for funds at Supplementary Stage
887	Koraput	Kumuli	SC	New Building for Existing SCs	2022-24	46.00	a/a not done	46.00	2024-25	0.00		May ask for funds at Supplementary Stage
888	Koraput	Munja	SC	New Building for Existing SCs	2022-24	46.00	a/a not done	46.00	2024-25	0.00		May ask for funds at Supplementary Stage
889	Koraput	Nuagaon	SC	New Building for Existing SCs	2022-24	46.00	a/a not done	46.00	2024-25	0.00		May ask for funds at Supplementary Stage
890	Koraput	Ranaspur	SC	New Building for Existing SCs	2022-24	46.00	46.00	46.00	2024-25	0.00		May ask for funds at Supplementary Stage
891	Koraput	Sanaparia	SC	New Building for Existing SCs	2022-24	46.00	a/a not done	46.00	2024-25	0.00		May ask for funds at Supplementary Stage
892	Koraput	Sasahandi	SC	New Building for Existing SCs	2022-24	46.00	46.00	46.00	2024-25	0.00		May ask for funds at Supplementary Stage
893	Koraput	Semalaguda	SC	New Building for Existing SCs	2022-24	46.00	a/a not done	46.00	2024-25	0.00		May ask for funds at Supplementary Stage
894	Koraput	Tenkar	SC	New Building for Existing SCs	2022-24	46.00	46.00	46.00	2024-25	0.00		May ask for funds at Supplementary Stage
895	Koraput	Adamunda	SC	New Building for Existing SCs	2022-24	46.00	46.00	46.00	2024-25	0.00		May ask for funds at Supplementary Stage
896	Koraput	Chanabada	SC	New Building for Existing SCs	2022-24	46.00	46.00	46.00	2024-25	0.00		May ask for funds at Supplementary Stage
897	Koraput	Dunmbaguda	SC	New Building for Existing SCs	2022-24	46.00	a/a not done	46.00	2024-25	0.00		May ask for funds at Supplementary Stage
898	Koraput	Kapsiguda	SC	New Building for Existing SCs	2022-24	46.00	46.00	46.00	2024-25	0.00		May ask for funds at Supplementary Stage
899	Koraput	Lulla	SC	New Building for Existing SCs	2022-24	46.00	46.00	46.00	2024-25	0.00		May ask for funds at Supplementary Stage
900	Koraput	Mujanga	SC	New Building for Existing SCs	2022-24	46.00	a/a not done	46.00	2024-25	0.00		May ask for funds at Supplementary Stage
901	Koraput	Rgirliguma	SC	New Building for Existing SCs	2022-24	46.00	a/a not done	46.00	2024-25	0.00		May ask for funds at Supplementary Stage
902	Koraput	Baragachha	SC	New Building for Existing SCs	2022-24	46.00	a/a not done	46.00	2024-25	0.00		May ask for funds at Supplementary Stage
903	Koraput	Malingjodi	SC	New Building for Existing SCs	2022-24	46.00	a/a not done	46.00	2024-25	0.00		May ask for funds at Supplementary Stage

D. B. S.
15/3/2024

Sl. No.	Name of the District	Name of the Facility	Type of Facility	Name of the work	Year of Sanction of works	Total Project Cost approved (in Rs. Lakhs)	Revised cost (In lakh)	Amount Sanctioned till 2023-24 (Rs in Lakh)	Estimated year / month of completion of work	Additional Fund Requirement in		Remarks
										2024-25	2025-26	
904	Koraput	Baghachema	SC	New Building for Existing SCs	2022-24	46.00	46.00	46.00	2024-25	0.00		May ask for funds at Supplementary Stage
905	Koraput	Balipujariput	SC	New Building for Existing SCs	2022-24	46.00	46.00	46.00	2024-25	0.00		May ask for funds at Supplementary Stage
906	Koraput	Dhanpur	SC	New Building for Existing SCs	2022-24	46.00	46.00	46.00	2024-25	0.00		May ask for funds at Supplementary Stage
907	Koraput	Gadapadar	SC	New Building for Existing SCs	2022-24	46.00	a/a not done	46.00	2024-25	0.00		May ask for funds at Supplementary Stage
908	Koraput	Jayantigiri	SC	New Building for Existing SCs	2022-24	46.00	46.00	46.00	2024-25	0.00		May ask for funds at Supplementary Stage
909	Koraput	Kaligaon	SC	New Building for Existing SCs	2022-24	46.00	a/a not done	46.00	2024-25	0.00		May ask for funds at Supplementary Stage
910	Koraput	Kebidi	SC	New Building for Existing SCs	2022-24	46.00	a/a not done	46.00	2024-25	0.00		May ask for funds at Supplementary Stage
911	Koraput	Konga	SC	New Building for Existing SCs	2022-24	46.00	a/a not done	46.00	2024-25	0.00		May ask for funds at Supplementary Stage
912	Koraput	Ranigada	SC	New Building for Existing SCs	2022-24	46.00	46.00	46.00	2024-25	0.00		May ask for funds at Supplementary Stage
913	Koraput	Salpa	SC	New Building for Existing SCs	2022-24	46.00	46.00	46.00	2024-25	0.00		May ask for funds at Supplementary Stage
914	Koraput	Umuri	SC	New Building for Existing SCs	2022-24	46.00	a/a not done	46.00	2024-25	0.00		May ask for funds at Supplementary Stage
915	Koraput	Badanayakguda	SC	New Building for Existing SCs	2022-24	46.00	a/a not done	46.00	2024-25	0.00		May ask for funds at Supplementary Stage
916	Koraput	Kendar	SC	New Building for Existing SCs	2022-24	46.00	a/a not done	46.00	2024-25	0.00		May ask for funds at Supplementary Stage
917	Koraput	Mahadaiput	SC	New Building for Existing SCs	2022-24	46.00	46.00	46.00	31.03.24	0.00		May ask for funds at Supplementary Stage
918	Koraput	Suku	SC	New Building for Existing SCs	2022-24	46.00	46.00	46.00	31.03.24	0.00		May ask for funds at Supplementary Stage
919	Koraput	Ankula	SC	New Building for Existing SCs	2022-24	46.00	a/a not done	46.00	31.03.24	0.00		May ask for funds at Supplementary Stage
920	Koraput	Batamba	SC	New Building for Existing SCs	2022-24	46.00	46.00	46.00	31.03.24	0.00		May ask for funds at Supplementary Stage
921	Koraput	Bobia	SC	New Building for Existing SCs	2022-24	46.00	a/a not done	46.00	31.03.24	0.00		May ask for funds at Supplementary Stage
922	Koraput	Girila	SC	New Building for Existing SCs	2022-24	46.00	a/a not done	46.00	31.03.24	0.00		May ask for funds at Supplementary Stage
923	Koraput	Kotpad	SC	New Building for Existing SCs	2022-24	46.00	46.00	46.00	31.03.24	0.00		May ask for funds at Supplementary Stage
924	Koraput	Onkadeli	SC	New Building for Existing SCs	2022-24	46.00	46.00	46.00	31.03.24	0.00		May ask for funds at Supplementary Stage

D. B. S.
15/3/2024

Sl. No.	Name of the District	Name of the Facility	Type of Facility	Name of the work	Year of Sanction of works	Total Project Cost approved (in Rs. Lakhs)	Revised cost (In lakh)	Amount Sanctioned till 2023-24 (Rs in Lakh)	Estimated year / month of completion of work	Additional Fund Requirement in		Remarks
										2024-25	2025-26	
925	Koraput	Parjakubadi	SC	New Building for Existing SCs	2022-24	46.00	a/a not done	46.00	31.03.24	0.00		May ask for funds at Supplementary Stage
926	Koraput	Kosondi	SC	New Building for Existing SCs	2022-24	46.00	46.00	46.00	31.03.24	0.00		May ask for funds at Supplementary Stage
927	Koraput	Sekram	SC	New Building for Existing SCs	2022-24	46.00	a/a not done	46.00		0.00		May ask for funds at Supplementary Stage
928	Koraput	Icchapur	SC	New Building for Existing SCs	2022-24	46.00	46.00	46.00	31.03.24	0.00		May ask for funds at Supplementary Stage
929	Koraput	Deopattangi	SC	New Building for Existing SCs	2022-24	46.00	a/a not done	46.00	31.03.24	0.00		May ask for funds at Supplementary Stage
930	Koraput	Laudi	SC	New Building for Existing SCs	2022-24	46.00	46.00	46.00	31.03.24	0.00		May ask for funds at Supplementary Stage
931	Koraput	Podapadar	SC	New Building for Existing SCs	2022-24	46.00	46.00	46.00	31.03.24	0.00		May ask for funds at Supplementary Stage
932	Koraput	Sunki	SC	New Building for Existing SCs	2022-24	46.00	46.00	46.00	31.03.24	0.00		May ask for funds at Supplementary Stage
933	Koraput	Bhejaput	SC	New Building for Existing SCs	2022-24	46.00	a/a not done	46.00	31.03.24	0.00		May ask for funds at Supplementary Stage
934	Koraput	Kanti	SC	New Building for Existing SCs	2022-24	46.00	46.00	46.00	31.03.24	0.00		May ask for funds at Supplementary Stage
935	Mayurbhanj	Dhanputa	SC	New Building for Existing SCs	2020-21	27.00	55.00	27.00	2024-25	28.00		
936	Mayurbhanj	Kamali	SC	New Building for Existing SCs	2020-21	27.00	55.00	27.00	2024-25	28.00		
937	Mayurbhanj	Rangamatia	SC	New Building for Existing SCs	2020-21	33.00	55.00	33.00	2024-25	22.00		
938	Mayurbhanj	Agual	SC	New Building for Existing SCs	2022-24	46.00	50.00	46.00	01-03-2024	0.00		May ask for funds at Supplementary Stage
939	Mayurbhanj	Ambadali	SC	New Building for Existing SCs	2022-24	46.00	50.00	46.00	01-03-2024	0.00		May ask for funds at Supplementary Stage
940	Mayurbhanj	Bhimda	SC	New Building for Existing SCs	2022-24	46.00	50.00	46.00	01-03-2024	0.00		May ask for funds at Supplementary Stage
941	Mayurbhanj	Chelia B	SC	New Building for Existing SCs	2022-24	46.00	50.00	46.00	01-03-2024	0.00		May ask for funds at Supplementary Stage
942	Mayurbhanj	Dhanputa	SC	New Building for Existing SCs	2022-24	46.00	50.00	46.00	01-03-2024	0.00		May ask for funds at Supplementary Stage
943	Mayurbhanj	Durgapur	SC	New Building for Existing SCs	2022-24	46.00	50.00	46.00	01-03-2024	0.00		May ask for funds at Supplementary Stage
944	Mayurbhanj	Gudialbandh	SC	New Building for Existing SCs	2022-24	46.00	50.00	46.00	01-03-2024	0.00		May ask for funds at Supplementary Stage
945	Mayurbhanj	Haripur	SC	New Building for Existing SCs	2022-24	46.00	50.00	46.00	01-03-2024	0.00		May ask for funds at Supplementary Stage

D. B. S.
15/3/2024

Sl. No.	Name of the District	Name of the Facility	Type of Facility	Name of the work	Year of Sanction of works	Total Project Cost approved (in Rs. Lakhs)	Revised cost (In lakh)	Amount Sanctioned till 2023-24 (Rs in Lakh)	Estimated year / month of completion of work	Additional Fund Requirement in		Remarks
										2024-25	2025-26	
946	Mayurbhanj	Jadida	SC	New Building for Existing SCs	2022-24	46.00	50.00	46.00	01-03-2024	0.00		May ask for funds at Supplementary Stage
947	Mayurbhanj	Jadunathpur	SC	New Building for Existing SCs	2022-24	46.00	50.00	46.00	01-03-2024	0.00		May ask for funds at Supplementary Stage
948	Mayurbhanj	Kainfulia	SC	New Building for Existing SCs	2022-24	46.00	50.00	46.00	01-03-2024	0.00		May ask for funds at Supplementary Stage
949	Mayurbhanj	Khanua	SC	New Building for Existing SCs	2022-24	46.00	50.00	46.00	01-03-2024	0.00		May ask for funds at Supplementary Stage
950	Mayurbhanj	Kochilakhunta	SC	New Building for Existing SCs	2022-24	46.00	50.00	46.00	01-03-2024	0.00		May ask for funds at Supplementary Stage
951	Mayurbhanj	Pratappur	SC	New Building for Existing SCs	2022-24	46.00	50.00	46.00	01-03-2024	0.00		May ask for funds at Supplementary Stage
952	Mayurbhanj	Sialighaty	SC	New Building for Existing SCs	2022-24	46.00	50.00	46.00	01-03-2024	0.00		May ask for funds at Supplementary Stage
953	Mayurbhanj	Singatia	SC	New Building for Existing SCs	2022-24	46.00	50.00	46.00	01-03-2024	0.00		May ask for funds at Supplementary Stage
954	Mayurbhanj	Tentuligaon	SC	New Building for Existing SCs	2022-24	46.00	50.00	46.00	01-03-2024	0.00		May ask for funds at Supplementary Stage
955	Mayurbhanj	Uthaninuagaon	SC	New Building for Existing SCs	2022-24	46.00	50.00	46.00	01-03-2024	0.00		May ask for funds at Supplementary Stage
956	Mayurbhanj	Bhuasuni	SC	New Building for Existing SCs	2022-24	46.00	49.00	46.00	01-03-2024	0.00		May ask for funds at Supplementary Stage
957	Mayurbhanj	Budhikhamari	SC	New Building for Existing SCs	2022-24	46.00	49.00	46.00	01-03-2024	0.00		May ask for funds at Supplementary Stage
958	Mayurbhanj	Chandanpur	SC	New Building for Existing SCs	2022-24	46.00	49.00	46.00	01-03-2024	0.00		May ask for funds at Supplementary Stage
959	Mayurbhanj	Dhobanisol	SC	New Building for Existing SCs	2022-24	46.00	49.00	46.00	01-03-2024	0.00		May ask for funds at Supplementary Stage
960	Mayurbhanj	Ghatkuanri	SC	New Building for Existing SCs	2022-24	46.00	49.00	46.00	01-03-2024	0.00		May ask for funds at Supplementary Stage
961	Mayurbhanj	Kalabadia	SC	New Building for Existing SCs	2022-24	46.00	49.00	46.00	01-03-2024	0.00		May ask for funds at Supplementary Stage
962	Mayurbhanj	KM Kota	SC	New Building for Existing SCs	2022-24	46.00	49.00	46.00	01-03-2024	0.00		May ask for funds at Supplementary Stage
963	Mayurbhanj	Nischinta	SC	New Building for Existing SCs	2022-24	46.00	49.00	46.00	01-03-2024	0.00		May ask for funds at Supplementary Stage
964	Mayurbhanj	Nitei	SC	New Building for Existing SCs	2022-24	46.00	49.00	46.00	01-03-2024	0.00		May ask for funds at Supplementary Stage
965	Mayurbhanj	Pathuri	SC	New Building for Existing SCs	2022-24	46.00	49.00	46.00	01-03-2024	0.00		May ask for funds at Supplementary Stage
966	Mayurbhanj	B Kata	SC	New Building for Existing SCs	2022-24	46.00	50.00	46.00	01-03-2024	0.00		May ask for funds at Supplementary Stage

D. B. S.
15/3/2024

Sl. No.	Name of the District	Name of the Facility	Type of Facility	Name of the work	Year of Sanction of works	Total Project Cost approved (in Rs. Lakhs)	Revised cost (In lakh)	Amount Sanctioned till 2023-24 (Rs in Lakh)	Estimated year / month of completion of work	Additional Fund Requirement in		Remarks
										2024-25	2025-26	
967	Mayurbhanj	Basantapur	SC	New Building for Existing SCs	2022-24	46.00	50.00	46.00	01-03-2024	0.00		May ask for funds at Supplementary Stage
968	Mayurbhanj	Chandabila	SC	New Building for Existing SCs	2022-24	46.00	50.00	46.00	01-03-2024	0.00		May ask for funds at Supplementary Stage
969	Mayurbhanj	Kailashchandrapur	SC	New Building for Existing SCs	2022-24	46.00	50.00	46.00	01-03-2024	0.00		May ask for funds at Supplementary Stage
970	Mayurbhanj	Karanjia	SC	New Building for Existing SCs	2022-24	46.00	50.00	46.00	01-03-2024	0.00		May ask for funds at Supplementary Stage
971	Mayurbhanj	Laxmiposi	SC	New Building for Existing SCs	2022-24	46.00	50.00	46.00	01-03-2024	0.00		May ask for funds at Supplementary Stage
972	Mayurbhanj	Takatpur	SC	New Building for Existing SCs	2022-24	46.00	50.00	46.00	01-03-2024	0.00		May ask for funds at Supplementary Stage
973	Mayurbhanj	Dahikuti	SC	New Building for Existing SCs	2022-24	46.00	50.00	46.00	01-03-2024	0.00		May ask for funds at Supplementary Stage
974	Mayurbhanj	Demphauda	SC	New Building for Existing SCs	2022-24	46.00	50.00	46.00	01-03-2024	0.00		May ask for funds at Supplementary Stage
975	Mayurbhanj	Durgapur	SC	New Building for Existing SCs	2022-24	46.00	50.00	46.00	01-03-2024	0.00		May ask for funds at Supplementary Stage
976	Mayurbhanj	Gaddaulia	SC	New Building for Existing SCs	2022-24	46.00	50.00	46.00	01-03-2024	0.00		May ask for funds at Supplementary Stage
977	Mayurbhanj	Sukhilahar	SC	New Building for Existing SCs	2022-24	46.00	50.00	46.00	01-03-2024	0.00		May ask for funds at Supplementary Stage
978	Mayurbhanj	Badbantha	SC	New Building for Existing SCs	2022-24	46.00	49.00	46.00	01-03-2024	0.00		May ask for funds at Supplementary Stage
979	Mayurbhanj	Bankati	SC	New Building for Existing SCs	2022-24	46.00	49.00	46.00	01-03-2024	0.00		May ask for funds at Supplementary Stage
980	Mayurbhanj	Barajiani	SC	New Building for Existing SCs	2022-24	46.00	49.00	46.00	01-03-2024	0.00		May ask for funds at Supplementary Stage
981	Mayurbhanj	Bhalkichua	SC	New Building for Existing SCs	2022-24	46.00	49.00	46.00	01-03-2024	0.00		May ask for funds at Supplementary Stage
982	Mayurbhanj	Gopinathpur	SC	New Building for Existing SCs	2022-24	46.00	49.00	46.00	01-03-2024	0.00		May ask for funds at Supplementary Stage
983	Mayurbhanj	Khanta	SC	New Building for Existing SCs	2022-24	46.00	49.00	46.00	01-03-2024	0.00		May ask for funds at Supplementary Stage
984	Mayurbhanj	Mundathakura	SC	New Building for Existing SCs	2022-24	46.00	49.00	46.00	01-03-2024	0.00		May ask for funds at Supplementary Stage
985	Mayurbhanj	Bautibeda	SC	New Building for Existing SCs	2022-24	46.00	49.00	46.00	01-03-2024	0.00		May ask for funds at Supplementary Stage
986	Mayurbhanj	Mahubhandar	SC	New Building for Existing SCs	2022-24	46.00	49.00	46.00	01-03-2024	0.00		May ask for funds at Supplementary Stage
987	Mayurbhanj	Majhigaon	SC	New Building for Existing SCs	2022-24	46.00	49.00	46.00	01-03-2024	0.00		May ask for funds at Supplementary Stage

D. B. G.
15/3/2024

Sl. No.	Name of the District	Name of the Facility	Type of Facility	Name of the work	Year of Sanction of works	Total Project Cost approved (in Rs. Lakhs)	Revised cost (In lakh)	Amount Sanctioned till 2023-24 (Rs in Lakh)	Estimated year / month of completion of work	Additional Fund Requirement in		Remarks
										2024-25	2025-26	
988	Mayurbhanj	Pundida	SC	New Building for Existing SCs	2022-24	46.00	49.00	46.00	01-03-2024	0.00		May ask for funds at Supplementary Stage
989	Mayurbhanj	Sanpurunapani	SC	New Building for Existing SCs	2022-24	46.00	49.00	46.00	01-03-2024	0.00		May ask for funds at Supplementary Stage
990	Mayurbhanj	Deokundi	SC	New Building for Existing SCs	2022-24	46.00	49.00	46.00	01-03-2024	0.00		May ask for funds at Supplementary Stage
991	Mayurbhanj	Sandundu	SC	New Building for Existing SCs	2022-24	46.00	49.00	46.00	01-03-2024	0.00		May ask for funds at Supplementary Stage
992	Mayurbhanj	Badkasira	SC	New Building for Existing SCs	2022-24	46.00	49.00	46.00	01-03-2024	0.00		May ask for funds at Supplementary Stage
993	Mayurbhanj	Baunsnali	SC	New Building for Existing SCs	2022-24	46.00	49.00	46.00	01-03-2024	0.00		May ask for funds at Supplementary Stage
994	Mayurbhanj	Chheligoduli	SC	New Building for Existing SCs	2022-24	46.00	49.00	46.00	01-03-2024	0.00		May ask for funds at Supplementary Stage
995	Mayurbhanj	Dhalabani	SC	New Building for Existing SCs	2022-24	46.00	49.00	46.00	01-03-2024	0.00		May ask for funds at Supplementary Stage
996	Mayurbhanj	Ektali	SC	New Building for Existing SCs	2022-24	46.00	49.00	46.00	01-03-2024	0.00		May ask for funds at Supplementary Stage
997	Mayurbhanj	Gadsimilpal	SC	New Building for Existing SCs	2022-24	46.00	49.00	46.00	01-03-2024	0.00		May ask for funds at Supplementary Stage
998	Mayurbhanj	Manada	SC	New Building for Existing SCs	2022-24	46.00	49.00	46.00	01-03-2024	0.00		May ask for funds at Supplementary Stage
999	Mayurbhanj	Matiagarh	SC	New Building for Existing SCs	2022-24	46.00	49.00	46.00	01-03-2024	0.00		May ask for funds at Supplementary Stage
1000	Mayurbhanj	Podagarh	SC	New Building for Existing SCs	2022-24	46.00	49.00	46.00	01-03-2024	0.00		May ask for funds at Supplementary Stage
1001	Mayurbhanj	Beldiha	SC	New Building for Existing SCs	2022-24	46.00	50.00	46.00	01-03-2024	0.00		May ask for funds at Supplementary Stage
1002	Mayurbhanj	Dewanbahali	SC	New Building for Existing SCs	2022-24	46.00	50.00	46.00	01-03-2024	0.00		May ask for funds at Supplementary Stage
1003	Mayurbhanj	Golagadia	SC	New Building for Existing SCs	2022-24	46.00	50.00	46.00	01-03-2024	0.00		May ask for funds at Supplementary Stage
1004	Mayurbhanj	Gourachandrapur	SC	New Building for Existing SCs	2022-24	46.00	50.00	46.00	01-03-2024	0.00		May ask for funds at Supplementary Stage
1005	Mayurbhanj	Raipal	SC	New Building for Existing SCs	2022-24	46.00	50.00	46.00	01-03-2024	0.00		May ask for funds at Supplementary Stage
1006	Mayurbhanj	Baddeuli	SC	New Building for Existing SCs	2022-24	46.00	49.00	46.00	01-03-2024	0.00		May ask for funds at Supplementary Stage
1007	Mayurbhanj	Bala	SC	New Building for Existing SCs	2022-24	46.00	49.00	46.00	01-03-2024	0.00		May ask for funds at Supplementary Stage
1008	Mayurbhanj	Batpalsa	SC	New Building for Existing SCs	2022-24	46.00	49.00	46.00	01-03-2024	0.00		May ask for funds at Supplementary Stage

D. B. G.
15/3/2024

Sl. No.	Name of the District	Name of the Facility	Type of Facility	Name of the work	Year of Sanction of works	Total Project Cost approved (in Rs. Lakhs)	Revised cost (In lakh)	Amount Sanctioned till 2023-24 (Rs in Lakh)	Estimated year / month of completion of work	Additional Fund Requirement in		Remarks
										2024-25	2025-26	
1009	Mayurbhanj	Chadheibhol	SC	New Building for Existing SCs	2022-24	46.00	49.00	46.00	01-03-2024	0.00		May ask for funds at Supplementary Stage
1010	Mayurbhanj	Dudhiani	SC	New Building for Existing SCs	2022-24	46.00	49.00	46.00	01-03-2024	0.00		May ask for funds at Supplementary Stage
1011	Mayurbhanj	Kuliposi	SC	New Building for Existing SCs	2022-24	46.00	49.00	46.00	01-03-2024	0.00		May ask for funds at Supplementary Stage
1012	Mayurbhanj	Kurulia	SC	New Building for Existing SCs	2022-24	46.00	49.00	46.00	01-03-2024	0.00		May ask for funds at Supplementary Stage
1013	Mayurbhanj	Rodhang	SC	New Building for Existing SCs	2022-24	46.00	49.00	46.00	01-03-2024	0.00		May ask for funds at Supplementary Stage
1014	Mayurbhanj	Sangan	SC	New Building for Existing SCs	2022-24	46.00	49.00	46.00	01-03-2024	0.00		May ask for funds at Supplementary Stage
1015	Mayurbhanj	Bangra	SC	New Building for Existing SCs	2022-24	46.00	50.00	46.00	01-03-2024	0.00		May ask for funds at Supplementary Stage
1016	Mayurbhanj	Baiganbadia	SC	New Building for Existing SCs	2022-24	46.00	50.00	46.00	01-03-2024	0.00		May ask for funds at Supplementary Stage
1017	Mayurbhanj	Digarastia	SC	New Building for Existing SCs	2022-24	46.00	50.00	46.00	01-03-2024	0.00		May ask for funds at Supplementary Stage
1018	Mayurbhanj	Dudhiasole	SC	New Building for Existing SCs	2022-24	46.00	50.00	46.00	01-03-2024	0.00		May ask for funds at Supplementary Stage
1019	Mayurbhanj	Kamarpal	SC	New Building for Existing SCs	2022-24	46.00	50.00	46.00	01-03-2024	0.00		May ask for funds at Supplementary Stage
1020	Mayurbhanj	Kathsirshi	SC	New Building for Existing SCs	2022-24	46.00	50.00	46.00	01-03-2024	0.00		May ask for funds at Supplementary Stage
1021	Mayurbhanj	Kuabuda	SC	New Building for Existing SCs	2022-24	46.00	50.00	46.00	01-03-2024	0.00		May ask for funds at Supplementary Stage
1022	Mayurbhanj	Parulia	SC	New Building for Existing SCs	2022-24	46.00	50.00	46.00	01-03-2024	0.00		May ask for funds at Supplementary Stage
1023	Mayurbhanj	Bhandan	SC	New Building for Existing SCs	2022-24	46.00	49.00	46.00	01-03-2024	0.00		May ask for funds at Supplementary Stage
1024	Mayurbhanj	Jaypur	SC	New Building for Existing SCs	2022-24	46.00	49.00	46.00	01-03-2024	0.00		May ask for funds at Supplementary Stage
1025	Mayurbhanj	Kasiabeda	SC	New Building for Existing SCs	2022-24	46.00	49.00	46.00	01-03-2024	0.00		May ask for funds at Supplementary Stage
1026	Mayurbhanj	Kathabaria	SC	New Building for Existing SCs	2022-24	46.00	49.00	46.00	01-03-2024	0.00		May ask for funds at Supplementary Stage
1027	Mayurbhanj	Kusumi	SC	New Building for Existing SCs	2022-24	46.00	49.00	46.00	01-03-2024	0.00		May ask for funds at Supplementary Stage
1028	Mayurbhanj	Chuhat	SC	New Building for Existing SCs	2022-24	46.00	50.00	46.00	01-03-2024	0.00		May ask for funds at Supplementary Stage
1029	Mayurbhanj	Ufalgadia	SC	New Building for Existing SCs	2022-24	46.00	50.00	46.00	01-03-2024	0.00		May ask for funds at Supplementary Stage

D. B. S.
15/3/2024

Sl. No.	Name of the District	Name of the Facility	Type of Facility	Name of the work	Year of Sanction of works	Total Project Cost approved (in Rs. Lakhs)	Revised cost (In lakh)	Amount Sanctioned till 2023-24 (Rs in Lakh)	Estimated year / month of completion of work	Additional Fund Requirement in		Remarks
										2024-25	2025-26	
1030	Nawarangpur	Bada Olma	SC	New Building for Existing SCs	2022-24	46.00	46.00	46.00	01-06-2024	0.00		May ask for funds at Supplementary Stage
1031	Nawarangpur	Bhandimal	SC	New Building for Existing SCs	2022-24	46.00	46.00	46.00	01-04-2024	0.00		May ask for funds at Supplementary Stage
1032	Nawarangpur	Ghdakhunta	SC	New Building for Existing SCs	2022-24	46.00	46.00	46.00	01-06-2024	0.00		May ask for funds at Supplementary Stage
1033	Nawarangpur	Mendra	SC	New Building for Existing SCs	2022-24	46.00	46.00	46.00	01-04-2024	0.00		May ask for funds at Supplementary Stage
1034	Nawarangpur	Umerhandi	SC	New Building for Existing SCs	2022-24	46.00	46.00	46.00	01-06-2024	0.00		May ask for funds at Supplementary Stage
1035	Nawarangpur	Bajragada	SC	New Building for Existing SCs	2022-24	46.00	46.00	46.00	01-04-2024	0.00		May ask for funds at Supplementary Stage
1036	Nawarangpur	Ghadadhanua	SC	New Building for Existing SCs	2022-24	46.00	46.00	46.00	01-06-2024	0.00		May ask for funds at Supplementary Stage
1037	Nawarangpur	Majhidhanua	SC	New Building for Existing SCs	2022-24	46.00	46.00	46.00	01-04-2024	0.00		May ask for funds at Supplementary Stage
1038	Nawarangpur	Nishnahandi	SC	New Building for Existing SCs	2022-24	46.00	46.00	46.00	01-06-2024	0.00		May ask for funds at Supplementary Stage
1039	Nayagarh	Badasahar	SC	New Building for Existing SCs	2022-24	46.00	46.00	46.00	2022-23/Dec-2023	0.00		May ask for funds at Supplementary Stage
1040	Nayagarh	Chakradharaprasad	SC	New Building for Existing SCs	2022-24	46.00	46.00	46.00	2022-23/Dec-2023	0.00		May ask for funds at Supplementary Stage
1041	Nayagarh	Fatehgad	SC	New Building for Existing SCs	2022-24	46.00	46.00	46.00	2022-23/March-2024	0.00		May ask for funds at Supplementary Stage
1042	Nayagarh	Mahulaberena	SC	New Building for Existing SCs	2022-24	46.00	46.00	46.00	2022-23/Dec-2023	0.00		May ask for funds at Supplementary Stage
1043	Nayagarh	Kunjabanagarh	SC	New Building for Existing SCs	2022-24	46.00	46.00	46.00	2022-23/Jan-2024	0.00		May ask for funds at Supplementary Stage
1044	Nayagarh	Kishoreprasad	SC	New Building for Existing SCs	2022-24	46.00	46.00	46.00		0.00		May ask for funds at Supplementary Stage
1045	Nayagarh	Banapur	SC	New Building for Existing SCs	2022-24	46.00	46.00	46.00	2022-23/Dec-2023	0.00		May ask for funds at Supplementary Stage
1046	Nayagarh	Barakoli	SC	New Building for Existing SCs	2022-24	46.00	46.00	46.00		0.00		May ask for funds at Supplementary Stage
1047	Nayagarh	Benagadia	SC	New Building for Existing SCs	2022-24	46.00	46.00	46.00	2022-23/March-2024	0.00		May ask for funds at Supplementary Stage

D. B. G.
15/3/2024

Sl. No.	Name of the District	Name of the Facility	Type of Facility	Name of the work	Year of Sanction of works	Total Project Cost approved (in Rs. Lakhs)	Revised cost (In lakh)	Amount Sanctioned till 2023-24 (Rs in Lakh)	Estimated year / month of completion of work	Additional Fund Requirement in		Remarks
										2024-25	2025-26	
1048	Nayagarh	Bodasa	SC	New Building for Existing SCs	2022-24	46.00	46.00	46.00		0.00		May ask for funds at Supplementary Stage
1049	Nayagarh	Panusahipatna	SC	New Building for Existing SCs	2022-24	46.00	46.00	46.00		0.00		May ask for funds at Supplementary Stage
1050	Nayagarh	Ranichheli	SC	New Building for Existing SCs	2022-24	46.00	46.00	46.00	2022-23/March-2024	0.00		May ask for funds at Supplementary Stage
1051	Nayagarh	Biruda	SC	New Building for Existing SCs	2022-24	46.00	46.00	46.00	2022-23/Jan-2024	0.00		May ask for funds at Supplementary Stage
1052	Nayagarh	Haripur	SC	New Building for Existing SCs	2022-24	46.00	46.00	46.00	2022-23/March-2024	0.00		May ask for funds at Supplementary Stage
1053	Nayagarh	Natugaon	SC	New Building for Existing SCs	2022-24	46.00	46.00	46.00	2022-23/March-2024	0.00		May ask for funds at Supplementary Stage
1054	Nayagarh	Chahali	SC	New Building for Existing SCs	2022-24	46.00	46.00	46.00	2022-23/March-2024	0.00		May ask for funds at Supplementary Stage
1055	Nayagarh	Machhipada	SC	New Building for Existing SCs	2022-24	46.00	46.00	46.00	2022-23/March-2024	0.00		May ask for funds at Supplementary Stage
1056	Nayagarh	Sakeri	SC	New Building for Existing SCs	2022-24	46.00	46.00	46.00	2022-23/March-2024	0.00		May ask for funds at Supplementary Stage
1057	Nayagarh	Surukabadi	SC	New Building for Existing SCs	2022-24	46.00	46.00	46.00		0.00		May ask for funds at Supplementary Stage
1058	Nuapada	Karlakot	SC	New Building for Existing SCs	2022-24	46.00	45.77	46.00	31.12.2023	0.00		May ask for funds at Supplementary Stage
1059	Nuapada	Bargaon	SC	New Building for Existing SCs	2022-24	46.00	45.77	46.00	30.06.2024	0.00		May ask for funds at Supplementary Stage
1060	Nuapada	Birighat	SC	New Building for Existing SCs	2022-24	46.00	45.77	46.00	30.04.2024	0.00		May ask for funds at Supplementary Stage
1061	Nuapada	Dhankasar	SC	New Building for Existing SCs	2022-24	46.00	45.77	46.00	30.04.2024	0.00		May ask for funds at Supplementary Stage
1062	Nuapada	Kotamal	SC	New Building for Existing SCs	2022-24	46.00	45.77	46.00	30.06.2024	0.00		May ask for funds at Supplementary Stage
1063	Nuapada	Sukulimundi	SC	New Building for Existing SCs	2022-24	46.00	45.77	46.00	30.06.2024	0.00		May ask for funds at Supplementary Stage
1064	Nuapada	Nangalboard	SC	New Building for Existing SCs	2022-24	46.00	45.77	46.00	30.05.2024	0.00		May ask for funds at Supplementary Stage

D. B. G.
15/3/2024

Sl. No.	Name of the District	Name of the Facility	Type of Facility	Name of the work	Year of Sanction of works	Total Project Cost approved (in Rs. Lakhs)	Revised cost (In lakh)	Amount Sanctioned till 2023-24 (Rs in Lakh)	Estimated year / month of completion of work	Additional Fund Requirement in		Remarks
										2024-25	2025-26	
1065	Puri	Alasahi	SC	New Building for Existing SCs	2022-24	46.00	46.50	46.00	01-03-2023	0.00		May ask for funds at Supplementary Stage
1066	Puri	Edvans	SC	New Building for Existing SCs	2022-24	46.00	46.50	46.00	01-03-2023	0.00		May ask for funds at Supplementary Stage
1067	Puri	Barakera	SC	New Building for Existing SCs	2022-24	46.00	46.51	46.00	01-03-2023	0.00		May ask for funds at Supplementary Stage
1068	Puri	Dhanakera	SC	New Building for Existing SCs	2022-24	46.00	47.50	46.00	01-03-2023	0.00		May ask for funds at Supplementary Stage
1069	Puri	Kunjar	SC	New Building for Existing SCs	2022-24	46.00	47.50	46.00	01-03-2023	0.00		May ask for funds at Supplementary Stage
1070	Puri	Motari	SC	New Building for Existing SCs	2022-24	46.00	46.92	46.00	01-03-2023	0.00		May ask for funds at Supplementary Stage
1071	Puri	Nadakhanda	SC	New Building for Existing SCs	2022-24	46.00	47.50	46.00	01-03-2023	0.00		May ask for funds at Supplementary Stage
1072	Puri	Nuagaon	SC	New Building for Existing SCs	2022-24	46.00	46.51	46.00	01-03-2023	0.00		May ask for funds at Supplementary Stage
1073	Puri	Sauria	SC	New Building for Existing SCs	2022-24	46.00	46.48	46.00	01-03-2023	0.00		May ask for funds at Supplementary Stage
1074	Puri	Basudeipur	SC	New Building for Existing SCs	2022-24	46.00	46.00	46.00	01-03-2023	0.00		May ask for funds at Supplementary Stage
1075	Puri	Jaunli Pokhari	SC	New Building for Existing SCs	2022-24	46.00	47.50	46.00	01-03-2023	0.00		May ask for funds at Supplementary Stage
1076	Puri	Kanpur	SC	New Building for Existing SCs	2022-24	46.00	46.76	46.00	01-03-2023	0.00		May ask for funds at Supplementary Stage
1077	Puri	Olardi	SC	New Building for Existing SCs	2022-24	46.00	47.50	46.00	01-03-2023	0.00		May ask for funds at Supplementary Stage
1078	Puri	simili	SC	New Building for Existing SCs	2022-24	46.00	47.50	46.00	01-03-2023	0.00		May ask for funds at Supplementary Stage
1079	Puri	Siso	SC	New Building for Existing SCs	2022-24	46.00	47.50	46.00	01-03-2023	0.00		May ask for funds at Supplementary Stage
1080	Puri	Bangurigaon	SC	New Building for Existing SCs	2022-24	46.00	47.50	46.00	01-03-2023	0.00		May ask for funds at Supplementary Stage
1081	Puri	Chitraswari	SC	New Building for Existing SCs	2022-24	46.00	47.50	46.00	01-03-2023	0.00		May ask for funds at Supplementary Stage
1082	Puri	Gambharipada	SC	New Building for Existing SCs	2022-24	46.00	47.50	46.00	01-03-2023	0.00		May ask for funds at Supplementary Stage
1083	Puri	Satarash	SC	New Building for Existing SCs	2022-24	46.00	47.50	46.00	01-03-2023	0.00		May ask for funds at Supplementary Stage
1084	Puri	Analjodi	SC	New Building for Existing SCs	2022-24	46.00	47.50	46.00	01-03-2023	0.00		May ask for funds at Supplementary Stage
1085	Puri	Badal	SC	New Building for Existing SCs	2022-24	46.00	47.00	46.00	01-03-2023	0.00		May ask for funds at Supplementary Stage

D. B. S.
15/3/2024

Sl. No.	Name of the District	Name of the Facility	Type of Facility	Name of the work	Year of Sanction of works	Total Project Cost approved (in Rs. Lakhs)	Revised cost (In lakh)	Amount Sanctioned till 2023-24 (Rs in Lakh)	Estimated year / month of completion of work	Additional Fund Requirement in		Remarks
										2024-25	2025-26	
1086	Puri	Balabhadrapur	SC	New Building for Existing SCs	2022-24	46.00	47.00	46.00	01-03-2023	0.00		May ask for funds at Supplementary Stage
1087	Puri	Bindhana	SC	New Building for Existing SCs	2022-24	46.00	47.50	46.00	01-03-2023	0.00		May ask for funds at Supplementary Stage
1088	Puri	Telengapada	SC	New Building for Existing SCs	2022-24	46.00	47.50	46.00	01-03-2023	0.00		May ask for funds at Supplementary Stage
1089	Puri	Trilochanpur	SC	New Building for Existing SCs	2022-24	46.00	47.50	46.00	01-03-2023	0.00		May ask for funds at Supplementary Stage
1090	Puri	Malud	SC	New Building for Existing SCs	2022-24	46.00	47.50	46.00	01-03-2023	0.00		May ask for funds at Supplementary Stage
1091	Puri	Ansala	SC	New Building for Existing SCs	2022-24	46.00	47.50	46.00	01-03-2023	0.00		May ask for funds at Supplementary Stage
1092	Puri	Baku	SC	New Building for Existing SCs	2022-24	46.00	46.00	46.00	01-03-2023	0.00		May ask for funds at Supplementary Stage
1093	Puri	Garhatorihan	SC	New Building for Existing SCs	2022-24	46.00	46.00	46.00	01-03-2023	0.00		May ask for funds at Supplementary Stage
1094	Puri	Gadamurgasira	SC	New Building for Existing SCs	2022-24	46.00	46.82	46.00	01-03-2023	0.00		May ask for funds at Supplementary Stage
1095	Puri	Rua	SC	New Building for Existing SCs	2022-24	46.00	47.80	46.00	01-03-2023	0.00		May ask for funds at Supplementary Stage
1096	Rayagada	Jhigidi	SC	New Building for Existing SCs	2022-24	46.00	46.00	46.00		0.00		May ask for funds at Supplementary Stage
1097	Rayagada	Hanumantpur	SC	New Building for Existing SCs	2022-24	46.00	46.00	46.00		0.00		May ask for funds at Supplementary Stage
1098	Rayagada	Jarapa	SC	New Building for Existing SCs	2022-24	46.00	46.00	46.00		0.00		May ask for funds at Supplementary Stage
1099	Rayagada	Chalkamba	SC	New Building for Existing SCs	2022-24	46.00	46.00	46.00		0.00		May ask for funds at Supplementary Stage
1100	Rayagada	Korapa	SC	New Building for Existing SCs	2022-24	46.00	46.00	46.00		0.00		May ask for funds at Supplementary Stage
1101	Rayagada	D Korala	SC	New Building for Existing SCs	2022-24	46.00	46.00	46.00		0.00		May ask for funds at Supplementary Stage
1102	Rayagada	Sankarda	SC	New Building for Existing SCs	2022-24	46.00	46.00	46.00		0.00		May ask for funds at Supplementary Stage
1103	Rayagada	Dunduli	SC	New Building for Existing SCs	2022-24	46.00	46.00	46.00		0.00		May ask for funds at Supplementary Stage
1104	Rayagada	Jhorodi	SC	New Building for Existing SCs	2022-24	46.00	46.00	46.00		0.00		May ask for funds at Supplementary Stage
1105	Rayagada	Kailashpur	SC	New Building for Existing SCs	2022-24	46.00	46.00	46.00		0.00		May ask for funds at Supplementary Stage
1106	Rayagada	Khedapada	SC	New Building for Existing SCs	2022-24	46.00	46.00	46.00		0.00		May ask for funds at Supplementary Stage

15/3/2024

Sl. No.	Name of the District	Name of the Facility	Type of Facility	Name of the work	Year of Sanction of works	Total Project Cost approved (in Rs. Lakhs)	Revised cost (In lakh)	Amount Sanctioned till 2023-24 (Rs in Lakh)	Estimated year / month of completion of work	Additional Fund Requirement in		Remarks
										2024-25	2025-26	
1107	Rayagada	Agula	SC	New Building for Existing SCs	2022-24	46.00	46.00	46.00		0.00		May ask for funds at Supplementary Stage
1108	Rayagada	Bhairabagada	SC	New Building for Existing SCs	2022-24	46.00	46.00	46.00		0.00		May ask for funds at Supplementary Stage
1109	Rayagada	Indupur	SC	New Building for Existing SCs	2022-24	46.00	46.00	46.00		0.00		May ask for funds at Supplementary Stage
1110	Rayagada	Omidingi	SC	New Building for Existing SCs	2022-24	46.00	46.00	46.00		0.00		May ask for funds at Supplementary Stage
1111	Rayagada	Bairagi Halwa	SC	New Building for Existing SCs	2022-24	46.00	46.00	46.00		0.00		May ask for funds at Supplementary Stage
1112	Rayagada	Karubai	SC	New Building for Existing SCs	2022-24	46.00	46.00	46.00		0.00		May ask for funds at Supplementary Stage
1113	Rayagada	Penta	SC	New Building for Existing SCs	2022-24	46.00	46.00	46.00		0.00		May ask for funds at Supplementary Stage
1114	Sambalpur	Gurlla	SC	New Building for Existing SCs	2022-24	46.00	46.00	46.00		0.00		May ask for funds at Supplementary Stage
1115	Sambalpur	Sindurpank	SC	New Building for Existing SCs	2022-24	46.00	46.00	46.00	2025-26	0.00		May ask for funds at Supplementary Stage
1116	Sambalpur	Subarnapali	SC	New Building for Existing SCs	2022-24	46.00	46.00	46.00	2025-26	0.00		May ask for funds at Supplementary Stage
1117	Sambalpur	Chhamunda	SC	New Building for Existing SCs	2022-24	46.00	46.00	46.00		0.00		May ask for funds at Supplementary Stage
1118	Sambalpur	Tampergarh	SC	New Building for Existing SCs	2022-24	46.00	46.00	46.00		0.00		May ask for funds at Supplementary Stage
1119	Sambalpur	Kabarapali	SC	New Building for Existing SCs	2022-24	46.00	46.00	46.00		0.00		May ask for funds at Supplementary Stage
1120	Sambalpur	Teleitilaimal	SC	New Building for Existing SCs	2022-24	46.00	46.00	46.00		0.00		May ask for funds at Supplementary Stage
1121	Sambalpur	Bargaon	SC	New Building for Existing SCs	2022-24	46.00	46.00	46.00		0.00		May ask for funds at Supplementary Stage
1122	Sambalpur	Dakara	SC	New Building for Existing SCs	2022-24	46.00	46.00	46.00	2024-25	0.00		May ask for funds at Supplementary Stage
1123	Sambalpur	Deogaon	SC	New Building for Existing SCs	2022-24	46.00	46.00	46.00	2025-26	0.00		May ask for funds at Supplementary Stage
1124	Sambalpur	Sahaspur	SC	New Building for Existing SCs	2022-24	46.00	46.00	46.00		0.00		May ask for funds at Supplementary Stage
1125	Sambalpur	Badahindol	SC	New Building for Existing SCs	2022-24	46.00	46.00	46.00	2025-26	0.00		May ask for funds at Supplementary Stage
1126	Sonepur	Mahada	SC	New Building for Existing SCs	2022-24	46.00	46.00	46.00	30.12.2023	0.00		May ask for funds at Supplementary Stage
1127	Sonepur	Silati	SC	New Building for Existing SCs	2022-24	46.00	46.00	46.00	30.12.2023	0.00		May ask for funds at Supplementary Stage

D. B. S.
15/12/2024

Sl. No.	Name of the District	Name of the Facility	Type of Facility	Name of the work	Year of Sanction of works	Total Project Cost approved (in Rs. Lakhs)	Revised cost (In lakh)	Amount Sanctioned till 2023-24 (Rs in Lakh)	Estimated year / month of completion of work	Additional Fund Requirement in		Remarks
										2024-25	2025-26	
1128	Sonepur	Rampur	SC	New Building for Existing SCs	2022-24	46.00	46.00	46.00	30.02.2024	0.00		May ask for funds at Supplementary Stage
1129	Sonepur	Bisimunda	SC	New Building for Existing SCs	2022-24	46.00	46.00	46.00	30.12.2024	0.00		May ask for funds at Supplementary Stage
1130	Sonepur	Karlajuri	SC	New Building for Existing SCs	2022-24	46.00	46.00	46.00	20.11.2023	0.00		May ask for funds at Supplementary Stage
1131	Sonepur	Chadaipank	SC	New Building for Existing SCs	2022-24	46.00	46.00	46.00	30.03.2024	0.00		May ask for funds at Supplementary Stage
1132	Sonepur	Sukha	SC	New Building for Existing SCs	2022-24	46.00	55.00	46.00	30.12.2023	9.00		
1133	Sonepur	Gailgudi	SC	New Building for Existing SCs	2022-24	46.00	55.00	46.00	30.03.2024	9.00		
1134	Sonepur	Mayabarha	SC	New Building for Existing SCs	2022-24	46.00	55.00	46.00	20.11.2023	9.00		
1135	Sonepur	Sibtula	SC	New Building for Existing SCs	2022-24	46.00	55.00	46.00	30.03.2024	9.00		
1136	Sonepur	Bagdia	SC	New Building for Existing SCs	2022-24	46.00	55.00	46.00	30.03.2024	9.00		
1137	Sonepur	Sahala	SC	New Building for Existing SCs	2022-24	46.00	55.00	46.00	30.03.2024	9.00		
1138	Sonepur	Salepali	SC	New Building for Existing SCs	2022-24	46.00	55.00	46.00	30.03.2024	9.00		
1139	Sonepur	Bagbahali	SC	New Building for Existing SCs	2022-24	46.00	55.00	46.00	30.03.2024	9.00		
			SC Total			29121.00				523.66	0.00	
			Grand Total			173159.60				10690.83	8318.35	

D. B. G.
15/3/2024

Fund Requirement for Spillover /Ongoing Works approved under NUHM

Sl. No.	Name of the City	Type of the Facility (UCHC/ UPHC/ Others)	Name of the Facility	Type of Work	Proposed as per Gol norms (in Rs. Lakhs)	Approved in 2023-24 (40%)	Proposed during 2024-25 (60%)	Remarks
1	Puri	UPHC	KDMM	NEW Cons.	110.00	44.00	66.00	Budget Shifted to HSS(U)_NUHM_SI.No.137 Revised as per NPCC Recommendation
2	Bhubaneswar CHS	UPHC	Satyanagar	NEW Cons.	110.00	44.00	66.00	
3	Bhubaneswar CHS	UPHC	Saheed Nagar	NEW Cons.	110.00	44.00	66.00	
4	Cuttack CHS	UPHC	Nayabazar	NEW Cons.	110.00	44.00	66.00	
5	Jharsuguda	UPHC	Jharsuguda	NEW Cons.	110.00	44.00	66.00	
6	Angul	UPHC	Talcher	NEW Cons.	110.00	44.00	66.00	
7	Kendrapara	UPHC	Pattamundai	NEW Cons.	110.00	44.00	66.00	
8	Cuttack CHS	UPHC	Cuttack	NEW Cons.	110.00	44.00	66.00	
9	Jajapur	UPHC	Bysanagar	NEW Cons.	110.00	44.00	66.00	
10	Keonjhar	UPHC	Anandpur	NEW Cons.	110.00	44.00	66.00	
11	Jagatsingpur	UPHC	Jagatsinghpur	NEW Cons.	110.00	44.00	66.00	
Total							726.00	


 15/8/2024



NHM PIP

2024-26

Programme Implementation Plan

HSS-5

Referral Transport

HSS-5_Referral Transpor_Odisha

S.No.	Scheme/ Activity	Approval 2024-26							State's Remarks
		Unit of Measure	Unit Cost (Rs)	Unit Cost (Rs. Lakhs)	F.Y. 2024-25		F.Y. 2025-26		
					Quantity/ Target	Budget (Rs. Lakhs)	Quantity/ Target	Budget (Rs. Lakhs)	
	Total Referral Transport					9376.43		9378.45	
171	Advance Life Saving Ambulances					1748.07		1748.07	
171.1	Emergency ambulance/Dial 108 -ALS	Per ALS ambulance p.a.	1900080	19.00	92	1748.07	92	1748.07	Ongoing Activity
172	Basic Life Saving Ambulances					7402.47		7402.47	
172.1	State basic ambulance/Dial 102/Dial 104			0.00		0.00		0.00	
172.2	Emergency ambulance/Dial 108 -BLS	Per BLS ambulance p.a.	1648656	16.49	449	7402.47	449	7402.47	Ongoing Activity: Current Status/ Progress: Currently, 630 EMAS ambulances (213 BLS + 411 ALS+6 Boat Ambulances) are operational across the State. Out of 630 EMAS fleet , 213 BLS are operational across the State Additional 236 BLS Ambulances will be inducted to the EMAS fleet by end of November,2023. So total EMAS fleet size for 2024-25 will be 869 Ambulances (449 BLS + 411 ALS +6 Boat Ambulances). Proposal 2024-25 & 2025-26: As per the D.O No.V.11011/12022- NHM-II of date 26-10-2022, revised fund support under NHM per BLS Ambulance per month is Rs. 1,37,388/- (Revised as per NPCC Decision) and Total Budget for the year = Rs.7402.47 lakhs
172.3	Training/orientation (Ambulance)			0.00		0.00		0.00	Outsourced Agency managing 108 Ambulance Services conduct training on periodic Interval to their staff.
173	Patient Transport Vehicle					40.40		42.42	-
173.1	IEC/BCC activities under Referral transport	2times Advertisemen t (Per Year)	2020086	20.20	2	40.40	2	42.42	Ongoing Activity : Print media advertisement on : 1. For Awareness building on the Safety measures of Ambulances and equipment 2. Campaign for the service utilisation of 104 Call Center (Health Helpline) and Boat Ambulances 3. Any other media/print campaign activities relating to Ambulance /Referral Transport Services Proposed Budget 2024-25: Rs.40.40 lakhs (Rs. @20,20,086/- per advertisement activity (With 5% hike on the approved budget of the year : 2023-24)

D. B. / 15/3/2024



S.No.	Scheme/ Activity	Approval 2024-26							
		Unit of Measure	Unit Cost (Rs)	Unit Cost (Rs. Lakhs)	F.Y. 2024-25		F.Y. 2025-26		State's Remarks
					Quantity/ Target	Budget (Rs. Lakhs)	Quantity/ Target	Budget (Rs. Lakhs)	
173.2	Half yearly State level Review Meeting with Agency field & state Officials , DPMs & State Officials	Per meeting	124055	1.24	2		2		Ongoing Activity Background: State level meeting is proposed to involve all stakeholders (District level /state /Insurance companies/ RTOs for obtaining inputs for the improvisation of Service delivery & its utilisation mechanism through networking, coordination and performance monitoring etc. on the ongoing Ambulance services. *Half-yearly @1 meeting (Total: 2 meetings in a year) for all 30 districts (1 day-long) to be conducted @ 70 Participants/per meeting X 2 nos. of Meetings (in a year) List of Participants : (20 Cluster Leaders-Agency + 3 AOMs-Agency + 2 State Officials (Agency) + 30 DPMs/DMRCHs + 6 Officials from PT Cell + 8 State Officials (SPMU -Quality&Procurement/SPM/TL-SHRC /Finance iOngoing Activity : including AMD etc) + 2 State Officials (Insurance Company/RTOs etc)= @70 Participants per Meeting Proposed Budget 2024-25: Per Meeting @Rs.1,24,000/- X 2 nos. of meetings = Rs.2.48 lakh /- Activity In principle Approved Budget to be met out of Sl.No.194
173.3	National Mobile Medical Vans (smaller vehicles) and specialised Mobile Medical Units: Recurring grants for POL and others			-		-		0.00	
174	Other Ambulances					185.49		185.49	
174.1	Boat ambulance	Per boat ambulance p.a.	1648656	16.49	6	98.92	6	98.92	Ongoing Activity Current Status: Currently 6 Boat Ambulances are operational in the four reverine Districts of the State. Budget Proposed for 2024-25 & 2025-26 : As per D.O No.V.11011/ 12022- NHM-II of date 26-10-2022, revised fund support under NHM per per month of Rs.1,37,388/-, amounting to Rs.98.92 Lakhs Yearly fund support of NHM for both BLS Ambulance /Month & Boat Ambulance / Month is same.
174.2	Bike ambulance			0.00		0.00		0.00	Not Proposed



S.No.	Scheme/ Activity	Approval 2024-26							State's Remarks
		Unit of Measure	Unit Cost (Rs)	Unit Cost (Rs. Lakhs)	F.Y. 2024-25		F.Y. 2025-26		
					Quantity/ Target	Budget (Rs. Lakhs)	Quantity/ Target	Budget (Rs. Lakhs)	
174.3	Call centre-OPEX	Per month	8656911	86.57	1	86.57	1	86.57	Ongoing activity Integrated Call centre : 108 Ambulances & 104 Health Helpline Services : 1.1 Revised lease rent of space used by call center as per State Govt. rate @Rs.6,27,995/- per month for the space of 12036 sqft. X 12 months = Rs.75.36 lakhs 1.2 Municipal holding tax for the year is approximately Rs.11,20,971/- Budget proposed 2024-25 & 2025-26: Rs. 86.57 lakhs per year (Lease Rent + Municipal holding Tax) Budget Justification : As per the lease agreement signed with IDCO,Bhubaneswar, Odisha, monthly lease rent will be revised during the FY 2024-25 . Revised monthly lease rent for centralised Call center of Emergency Ambulance service, Referral Transport Service & Health Helpline Service will be @ Rs.6,27,995/- per month X12 months) + Municipal
174.4	Support for replacement of Vehicle/ Equipment (for meeting obligations of existing contract-signed before FY 2020-21, till tenancy of the same)	Per Ambulance	34,25,500	34.26		0.00		0.00	Background/ Progress: Replacement of 420 Ambulances was done in 2 phases (started in FY 2019-20 & completed in FY 2020-21) and Medical equipment for 420 Ambulances was replaced in 2021 . Budget Proposed (2024-25 & 2025-26) : So, proposed budget (unit cost) is only for 279 Ambulance without the Medical equipment cost. Total Unit Cost /Vehicle : @Rs.34.26 lakhs for 279 ambulances including Branding @Rs.32,000/- + Registration @Rs.3,08,500/- etc. amounting to total proposed Budget Rs.9557.15 lakh for 2024-25 & 2025-26 The required fund shall be met out of State budget





NHM PIP

2024-26

Programme Implementation Plan

HSS-6

Quality Assurance

HSS-6_Quality Assurance_Odisha

S.No.	Scheme/ Activity	Approval 2024-26							State's Remarks
		Unit of Measure	Unit Cost (Rs)	Unit Cost (Rs. Lakhs)	F.Y. 2024-25		F.Y. 2025-26		
					Quantity/ Target	Budget (Rs. Lakhs)	Quantity/ Target	Budget (Rs. Lakhs)	
	Total Quality Assurance					5490.12		5300.94	
175	Quality Assurance Implementation & Mera Aspataal					3862.84		3528.29	NQAS Target: Total DHH-32, SDH-32, CHC-375, PHC-1296, UPHC-116, HWC-SC-4813 are functional. Till June 2023, DHH-4, CHC-4, PHC-27, UPHC-28, HWC SC-125 (Total 197) facilities are NQAS Certified (National & State) out of targeted 1703. FY 2024-25: 22 DHH (70%), 16 SDH(50%), 187 CHC (50%), 648 PHC (50%), 58 UPHC (50%), 1925 HWC-SC (40%) are targeted for NQAS Certification. FY 2025-26 (progressive): 24 DHH (75%), 19 SDH(60%), 225 CHC (60%), 777 PHC (60%), 69 UPHC (60%), 2887 HWC-SC (60%) are targeted for NQAS Certification.
175.1	Quality Assurance Trainings					63.91		63.91	Total number of Qualified External Assessors in the State:22
175.1.1	Quality Assurance ToT	Per Batch	200000	2.00	5	10.00	5	10.00	Proposal 1: participants: 6 Master Trainer cum District mentor from each district (total 180 participants) to be trained in 2024-25, who will act as district Master Trainer, conduct mentoring visit to the targeted hospitals, act as External Assessors for PHC & HWC-SC targeted for NQAS certification. These trained assessors also utilised for conducting State Assessment of CHC, PHC & HWC SC. Budget proposal : For 2024-25: Rs.2.00 lakhs per batch X 5 batches = Rs.10.00 lakhs & same for 2025-26
175.1.2	2 days Quality Assurance Training (including training for internal assessors, service providers at State and District levels)	Per Batch	47000	0.47	46	21.62	46	21.62	Proposal 2: 2 days Quality Assurance Training (including training for internal assessors, service providers at District Level for PHC (MO, Pharmacist/LT) & HWC SC (CHO) from targeted PHC & SC HWCs. Batch Size: 30 1 batch for 14 districts having less than 10 Block and 2 batches for 16 districts having 10 or more blocks for creating pool of master trainer & internal assessors. Proposal 2024-25: Rs.47000/- per batch X 46 batch = Rs.21.62 lakhs Proposal 2025-26: Rs.47000/- per batch X 46 batch = Rs.21.62 lakhs

D. B. G.
15/8/2024

S.No.	Scheme/ Activity	Approval 2024-26							State's Remarks
		Unit of Measure	Unit Cost (Rs)	Unit Cost (Rs. Lakhs)	F.Y. 2024-25		F.Y. 2025-26		
					Quantity/ Target	Budget (Rs. Lakhs)	Quantity/ Target	Budget (Rs. Lakhs)	
175.1.3	Miscellaneous Activities under QA (Quality Course, etc.)	per person	215250	2.15	15	32.29	15	32.29	Revised as per NPCC Recommendation Ongoing Activity. Till Date 52 HMs are trained. Only Hospital Managers will be nominated for this training. Selection criteria will be year of services and Out Standing Performance. 1. PGDHQM Course at TISS, Mumbai @Rs.215250/- per person Target for 2024-25: 15 Nos Target for 2025-26: 15Nos
175.1.4	Mera Aspataal Training	33/ batch	0	0.00	0	-		-	Ongoing Activity Mera Aspatal is functional in all DHHs. Proposal 2024-26: No new proposal under NHM as MO Sarkar Patient feedback system is being implemented in the State wherein administrative officers of the Department used to take feedback from sample patients those who attended public health facilities for getting services.
175.1.5	Any other (please specify)	Per person	0	0.00		-			
175.2	IMEP Training					0.00		0.00	
175.2.1	TOT on IMEP			0.00		-		-	Not proposed separately. Integrated with Kayakalp training.
175.2.2	IMEP training for state and district programme managers			0.00		-		-	Not proposed separately. Integrated with Kayakalp training.
175.2.3	IMEP training for medical officers			0.00		-		-	Not proposed separately. Integrated with Kayakalp training.
175.2.4	Others (please specify)			0.00		-		-	Not proposed separately. Integrated with Kayakalp training.
175.3	IEC Activity under NQAP, LaQshya, Kayakalp & Mera-Aspataal (Signages- Approach road, Departmental, Directional and other facility level signage's)					0.00		0.00	Budget proposed for the hospitals taken up for NQAS certification. Fixing of different Signages, protocol, posters in hospitals, printing of Registers etc. In 2024-25: @Rs. 1.00 lakh for 87 CHC, @Rs. 0.50 lakh for 648 PHC & @Rs. 0.30 lakh for 1925 HWC-SC proposed for NQAS Certification. In 2025-26: Rs @ Rs. 0.50 lakh for 129 PHC & @Rs. 0.30 lakh for 962 HWC-SC proposed for NQAS Certification Prototype of IEC materials required for all level of hospitals are being developed and communicated to districts. Proposal 2024-25: Rs.1.00 lakh X 50 CHC= Rs.50.00 lakhs, Rs.0.50 lakh X 512 CHC= Rs.50.00 lakhs Proposal 2025-26: Rs.47000/- per batch X 46 batch = Rs.21.62 lakhs
175.3.1	DHH	Per unit	0	0.00	0	-		-	Not Proposed. Fund required for fixing required IEC will be met out of Ama Hospital programme (State Budget). Detailed write up attached.
175.3.2	SDH	Per unit	0	0.00	0	-		-	Not Proposed. Fund required for fixing required IEC will be met out of Ama Hospital programme (State Budget). Detailed write up attached.

D. B. G.
15/3/2024

S.No.	Scheme/ Activity	Approval 2024-26							State's Remarks
		Unit of Measure	Unit Cost (Rs)	Unit Cost (Rs. Lakhs)	F.Y. 2024-25		F.Y. 2025-26		
					Quantity/ Target	Budget (Rs. Lakhs)	Quantity/ Target	Budget (Rs. Lakhs)	
175.3.3	CHC	Per unit	0	0.00	0	-		-	Not proposed in PIP. Required fund will be met out of State specific Scheme i.e. Ama Hospital initiatives.
175.3.4	PHC	Per unit		0.00		-		-	To be met out of S.No.175.8.4
175.3.5	SC HWC	Per unit		0.00		-		-	To be met out of S.No.175.8.4
175.3.6	Printing of SOPs for implementation of NQAS, Kayakalp & LaQshya			-		-		-	Draft SOP communicated to all targeted hospitals. Hospital Quality team will customized the SOPs in consultation with the process owner and print it out of IEC fund. So no separate budget proposed.
175.4	Quality Assurance Implementation (for traversing gaps)					0.00		0.00	
175.4.1	Calibration			-		-		-	Calibration of all measuring equipments to be done by KTPL. The activity to be taken up through outsourced agencies centrally. Budget under Comprehensive Annual Maintenance Grant, funded through NHM.Hence, No additional fund proposed under this head.
175.5	EQAS for Labs	Lumpsum				9.77		15.41	Ongoing Activity. External Quality Assessurance Scheme (EQAS) programmes are accepted around the world as invaluable tools by Laboratories to assess the performance of their testing systems. Results are objectively compared to other Laboratories, using the same methodologies for every parameter. EQAS is also essential for getting NQAS Certification.
175.5.1	EQAS for Biochemistry Lab for Chemistry-I	Per Unit	8000	0.08	32	2.56	32	2.56	Ongoing activity with revised budget. Proposal for 2024-26: EQAS for Biochemistry Lab will be conducted with CMC Vellore, which will cost Rs. 8000/- for Chemistry-I per facility. EQAS will be conducted for all 32 DHHs, Budget: 8000X 32= Total-Rs.2.56 lakhsX2years= Rs.5.12 lakhs
175.5.2	EQAS for Biochemistry Lab for Chemistry-II	Per unit	3000	0.03	219	6.57	407	12.21	Ongoing Activity. EQAS for Biochemistry Lab will be conducted with CMC Vellore, which will cost Rs. 3000/- for Chemistry-II. For the year 2024-25, EQAS will be conducted for 32 SDH & 187 CHC targeted for NQAS Certification. For the year 2025-26, EQAS will be conducted for all 32 SDH & 375 CHC Budget: 2024-25: Rs. 3000 X 219= Rs. 6.57lakh In 2025-26: Rs. 3000 X 407= Rs. 12.21 lakh. Total Rs. 18.78 lakhs
175.5.3	EQAS for Hematology Lab	Per Unit	2000	0.02	32	0.64	32	0.64	EQAS for Hematology Lab for all DHHs will be conducted with AIIMS, Delhi, which will cost Rs. 2000/- per DHH, for 32 DHHs Total cost proposed= Rs.64000/-

D. B. G.
15/3/2024

S.No.	Scheme/ Activity	Approval 2024-26							State's Remarks
		Unit of Measure	Unit Cost (Rs)	Unit Cost (Rs. Lakhs)	F.Y. 2024-25		F.Y. 2025-26		
					Quantity/ Target	Budget (Rs. Lakhs)	Quantity/ Target	Budget (Rs. Lakhs)	
175.6	Specific Interventions for promotion of patient safety			-		195.25		195.25	1. Electrical Audit of Hospitals: Electrical Audit will be conducted out of NPCCHH PIP, NHM. So separate budget not proposed here. 2. Lightening Arrester will be installed in all hospitals. For this purpose budget proposed under Civil section. So separate budget not proposed here. 3. Fire Safety measures will be taken up for all hospitals. Budget for refilling of fire extinguisher proposed under QA head
175.6.1	Refilling of fire Extinguisher			-		195.25		195.25	Ongoing activity with revised budget . Proposed under NHM PIP for Refilling & procurement of fire Extinguisher (Statutory Requirement) . Proposed as it is a recurring expenses and thus cannot be met out of Ama Hospital funds. Proposal 2024-25: Refilling of fire Extinguisher of all 32 DHH, 32 SDH, 375 CHC targeted for NQAS certification. 3 new fire extinguisher will be procured for 648 PHCs targeted for NQAS Certification. Total Budget in 2024-25: Proposed for 2912 institutions: 1. DHH: 32 X @Rs.1.00 lakh per institution = Rs.32.00 lakhs 2. SDH: 32 X @Rs.1.00 lakh per institution = 32.00 lakhs 3. CHC: 375 X @Rs.0.35 lakh per institution = Rs.131.25lakhs Proposal 2025-26: Refilling of fire Extinguisher of all 32 DHH, 32 SDH, 375 CHC to be done. Total Budget in 2025-26: Proposed for 1128 institutions: 1. DHH: 32 X @Rs.1.00 lakh per institution = Rs.32.00 lakhs 2. SDH: 32 X @Rs.1.00 lakh per institution = 32.00 lakhs 3. CHC: 375 X @Rs.0.35 lakh per institution = Rs.131.25lakhs
175.6.1.1	DHH	Per DHH	100000	1.00	32	32.00	32	32.00	Fire Extinguisher of all DHH, SDH & CHC will be refilled.
175.6.1.2	SDH	Per SDH	100000	1.00	32	32.00	32	32.00	
175.6.1.3	CHC	Per CHC	35000	0.35	375	131.25	375	131.25	



S.No.	Scheme/ Activity	Approval 2024-26							State's Remarks
		Unit of Measure	Unit Cost (Rs)	Unit Cost (Rs. Lakhs)	F.Y. 2024-25		F.Y. 2025-26		
					Quantity/ Target	Budget (Rs. Lakhs)	Quantity/ Target	Budget (Rs. Lakhs)	
175.7	Facility Level Quality Team Meeting			-		61.62		71.64	On going activity Proposal 2024-25 Meeting Expenses: Total targeted institution: 899 Total Budget proposed for 899 (32 DHH, 32 SDH, 187 CHC & 648 PHC) institutions: 1. DHH: 32 X @Rs.2000/-per month X 12 month = Rs.7.68 lakhs 2. SDH: 32X @Rs.1000/- per month X 12 months = 3.84 lakhs 3. CHC/ PHC: (187+648) 835 X @Rs.500/- per month X 12 months = Rs.50.10lakhs Total Budget: Rs.61.62 lakhs Proposal 2025-26 Meeting Expenses: Total targeted institution: 1066 (32 DHH, 32 SDH, 225 CHC & 777 PHC) Total Budget proposed for 1066 institutions: 1. DHH: 32 X @Rs.2000/-per month X 12 month = Rs.7.68 lakhs 2. SDH: 32X @Rs.1000/- per month X 12 months = 3.84 lakhs 3. CHC/ PHC: (225+777)1002 X @Rs.500/- per month X 12 months = Rs.60.12lakhs Total Budget: Rs.71.64 lakhs
175.7.1	DHH	Per Month/ Per Unit	2000	0.02	32	7.68	32	7.68	Budget proposed for 32 DHH
175.7.2	SDH	Per Month/ Per Unit	1000	0.01	32	3.84	32	3.84	Budget proposed for 32 SDH
175.7.3	CHC/ PHC	Per Month/ Per Unit	500	0.01	835	50.10	1002	60.12	Budget proposed for 187 CHC & 648 PHC in 2024-25 & 225 CHC & 777 PHC in 2025-26.
175.8	Paste Control Measures for Hospitals already NQAS certified			-		952.50		500.40	On going activity. Proposed under NHM PIP as it is a recurring expenses and thus cannot be met out of Ama Hospital funds. Proposal 2024-25: Paste Control Measures is required as per NQAS & Kayakalp mandate. So fund proposed for all DHH, SDH, CHC and PHCs. Fund will be provided @ Rs. 1.00 lakh each for 32 DHH, Rs. 75000 each for 32 SDH & Rs. 50000 each for 375 CHC and Rs.15000 each for 648 PHC (Total 97.20 lakh). Total= 340.70 lakh Paste Control Measures is required as per NQAS & Kayakalp mandate. So fund proposed for all DHH, SDH, CHC and PHCs
175.8.1	DHH	Per Institution	100000	1.00	32	32.00	32	32.00	
175.8.2	SDH	Per Institution	75000	0.75	32	24.00	32	24.00	
175.8.3	CHC	Per Institution	50000	0.50	375	187.50	375	187.50	

D. B. G.
15/3/2024

S.No.	Scheme/ Activity	Approval 2024-26							State's Remarks
		Unit of Measure	Unit Cost (Rs)	Unit Cost (Rs. Lakhs)	F.Y. 2024-25		F.Y. 2025-26		
					Quantity/ Target	Budget (Rs. Lakhs)	Quantity/ Target	Budget (Rs. Lakhs)	
175.8.4	Quality Assurance Implementation (for Traversing gaps at HWC SC & PHC HWC)								New Proposal One time additional Cost for HWC SC & HWC PHC for NQAS Certification (Branding, Signage's, coloring, procurement of fire extinguisher, paste control etc. except minor repair/renovation) will be met out of this fund. The proposed budget is exclusive of civil upgradation works required for each PHC/SC. The civil upgradation work if needed will be met out of the budget head HSS-4 sl-170 Proposal1 for SC HWC: Rs. 0.20 Lakh per HWC SC for 1925 HWC SC in 2024-25 & 962 HWC SC in 2025-26 Proposal2 for PHC HWC: Rs.0.50 Lakh per HWC PHC for 648 HWC PHC in 2024-25 & 129 HWC PHC in 2025-26 Budget proposal: 2024-25 : Rs.0.20 lakhs per SC HWC x 1925 = Rs.385.00 lakhs + Rs.0.50 lakhs per PHC HWC x 648 = Rs.324.00 lakhs = Rs.709.00 lakhs 2025-26 : Rs.0.20 lakhs per SC HWC x 962 = Rs.192.4 lakhs + Rs.0.50 lakhs per PHC HWC x 129 = Rs.64.5 lakhs = Rs.256.90 lakhs Any recurring expenses required for paste control, refilling of fire extinguisher etc. shall be met out of JAS fund.
175.8.4.1	For PHC HWC	Per Unit	50000	0.50	648	324.00	129	64.50	
175.8.4.2	For SC HWC	Per Unit	20000	0.20	1925	385.00	962	192.40	
175.8.5	Quality Management System for AEFI surveillance under Universal Immunisation Programme			-		-		-	Budget proposed under RI PIP (NHM). Hence no separate budget proposed under this head.
175.9	Quality Assurance Assessment (State & district Level assessment cum Mentoring Visit)			-		2295.81		2451.64	
175.9.1	State Mentoring Visit by SQAU	Per SQAU in a year	540000	5.40	1	5.40	1	5.40	Ongoing Activity. Mentoring cost proposed for SQAU for visiting to the hospitals targeted NQAS, LaQshya & MusQan certification.
175.9.2	Mentoring visit by MCH	Per Facility	8000000	80.00	1	80.00	1	80.00	Community Medicine department of MCH will provide mentoring support to the targeted CHC/PHC. Hence cost will be proposed for that purpose
175.9.3	District Mentoring Visits by DQAU	Per DQAU in a year	140000	1.40	30	42.00	30	42.00	Ongoing Activity Mentoring cost proposed for DQAU for visiting to the hospitals targeted NQAS certification.
175.9.4	State Level Assessment (DH and SDH)	Per DH/SDH	89500	0.90	17	15.22	7	6.27	Proposal for DHH only 80% of the targeted DHH will be eligible for State certification in 2024-25.



S.No.	Scheme/ Activity	Approval 2024-26							State's Remarks
		Unit of Measure	Unit Cost (Rs)	Unit Cost (Rs. Lakhs)	F.Y. 2024-25		F.Y. 2025-26		
					Quantity/ Target	Budget (Rs. Lakhs)	Quantity/ Target	Budget (Rs. Lakhs)	
175.9.5	State Level Assessment (CHC)	Per CHC	63000	0.63	131	82.53	94	59.22	Proposal for 70 SDH & CHC (70% of the targeted187CHC will by eligible for state assessment in 2024-25 & rest 94 proposed for 2025-26.
175.9.6	State Level Assessment (PHCs)	Per PHC	43000	0.43	453	194.79	324	139.32	70% of the targeted PHC (453) expected to be state certified in 2024-25 and rest 324 HWC SC targeted to be state certified in 2025-26.
175.9.7	State Level Assessment (HWC SCs)	Per HWC SC	28000	0.28	1347	377.16	1510	422.80	70% of the targeted HWC SC expected to be state certified in 2024-25 and rest 1510 HWC SC targeted to be state certified in 2025-26.
175.9.8	National Level Assessment (DH and SDH)	Per DH/SDH	210000	2.10	15	31.50	10	21.00	Proposal for DHH only
175.9.9	National Level Assessment (CHC)	Per CHC	146000	1.46	91	132.86	134	195.64	70% of the SDH/CHC eligible for state certification, targeted for national certification in 2024-25 and rest 134 in 2025-26.
175.9.10	National Level Assessment (PHC)	Per PHC	120000	1.20	317	380.40	460	552.00	70% of the PHC eligible for state certification, targeted for national certification in 2024-25 and rest 460 in 2025-26.
175.9.11	National Level Assessment (HWC SC)	Per HWC	96000	0.96	962	923.52	962	923.52	Total 4813 SC HWCs are functional till August 2023. Out of which 40% (1925) are targeted for certification in 2024-25. 50% of the targeted HWC SC will be assessed in 2024-25 and rest 1925 will be in 2025-26.
175.9.12	Quality Assurance Certifications, Re-certification (National & State Certification) under NQAS	Per unit	89500	0.90	34	30.43	5	4.48	Proposal: Cost of re certification/ surveillance assessment (DH,SDH,CHC,PHC) 4 DHH, 4 CHC, 23 PHC and 3 HWC SC are National certified till August 2023. These hospitals are to be assessed.(DHH kalahandi, DHH Rayagada, Capital Hospital BBSR, DHH Malkangiri, CHC Ghatagaon, CHC Bhandra, CHC harichandanpur, Keonjhar, CHC Mandasahi, Jagatsinghpur, 23 PHC & 3 HWC SC) If more hospitals required for Surveillance assessment/re-certification, fund will be spent accordingly and will be proposed in supplementary PIP.
175.10	Incentivisation on attainment of NQAS certification (Please provide details in Annexure)			-		230.05		230.05	NQAS incentive for Nationally Certified facilities subject to fulfillment of below mentioned conditionality: The incentive will be disburse as per defined norms. 1. If certified through physical assessment, incentive amount to be distributed as per norms given in MoHGW D.O. No. NHRC/13-14/QI/01/QAP, dated 24/05/2017 2. if certified through virtual assessment,30% of incentive as per point no. 1. 2.1 Submission of surveillance report to certification unit, NHSRC on yearly basis 2.2 Facility is re-certified, once expiry date of previous certification is over

D. B. G.
15/3/2024

S.No.	Scheme/ Activity	Approval 2024-26							State's Remarks
		Unit of Measure	Unit Cost (Rs)	Unit Cost (Rs. Lakhs)	F.Y. 2024-25		F.Y. 2025-26		
					Quantity/ Target	Budget (Rs. Lakhs)	Quantity/ Target	Budget (Rs. Lakhs)	
175.10.1	Incentives for DHs/SDHs NQAS certified	Lumpsum	14126666	141.27	1	141.27	1	141.27	1. DHH Kalahandi (240 bed), certified for 12 departments. Budget: 240 beds X Rs.10,000 / 18 department X 12 department = Rs.16.00 Incentive for NQAS certification will be released as per requirement. 12 Deptt. Of DHH Kalahandi are certified under NQAS out of 18 Deptts. DHH Rayagada: 229 beds, Incentives- 1526666, Capital Hospital BBSR: 750 beds, Incentive-7500000, DHH Malkangiri: 350 beds, Incentive-3500000 2. 2 DHHs (Capital Hosp. & DHH Malkangiri National Assessment completed and resuly awaited) Fund proposed for these Hospitals.
175.10.2	Incentives for CHCs NQAS certified	Per CHC	10000	0.10	48	4.80	48	4.80	CHC Ghatagaon, Keonjhar - Rs.4.80 lakhs of 48 bedded for 12 dep.
175.10.3	Incentives for PHCs with beds NQAS certified	Per PHC	300000	3.00	3	9.00	3	9.00	1. CHC Manadasahi, Jagatsinghpur, CHC Bhandra, CHC harichandanpur of Keonjhar district - Rs.3.00 lakhs per Non FRU CHC
175.10.4	Incentives for PHCs without beds NQAS certified	Per PHC	200000	2.00	23	46.00	23	46.00	Till date 23 PHC got NQAS Certification. Fund will be released to PHCs. If more PHCs will be qualified fund will be proposed in Supplementary PIP if required.
175.10.5	Incentives for SC HWCs NQAS certified	Per SC	126000	1.26	23	28.98	23	28.98	Till date 3 SC HWC got NQAS Certification. External assessment completed for other 20 HWC SC and result awaited. Incentive proposed for 23 HWC SC. Additional Fund will be released to SC HWC if qualified and will be proposed in Supplementary PIP if required. Certification will be conducted for Seven Basic Packages (Rs.18000/- per package X 7 = Rs.1.26 lakhs per unit)
175.10.6	Any other Like Partnership Programme with PHFI, TISS, ASCI, AHA etc. (Please Specify)				0	-		-	Not Proposed
175.11	Planning and M&E					0.00		0.00	
175.11.1	State Quality Assurance Unit (Review meeting)			-		-		-	Non budgeted activity
175.11.2	District Quality Assurance Unit (Review Meeting)			-		-		-	Non budgeted activity
175.11.3	State/ District Quality Assurance Unit (Monitoring & Supervision)			-		-		-	Non budgeted activity
175.11.4	State Quality Assurance Unit (Operational cost)			-		-		-	Non budgeted activity
175.11.5	District Quality Assurance Unit (Operational cost)			-		-		-	Non budgeted activity
175.11.6	QAC Misc. (IT Based application etc.)			-		-		-	Not proposed. State will used the Platform to be developed by NHSRC for capturing Outcome Indicators.

D. B. Singh
15/3/2024

S.No.	Scheme/ Activity	Approval 2024-26							State's Remarks
		Unit of Measure	Unit Cost (Rs)	Unit Cost (Rs. Lakhs)	F.Y. 2024-25		F.Y. 2025-26		
					Quantity/ Target	Budget (Rs. Lakhs)	Quantity/ Target	Budget (Rs. Lakhs)	
153.6	Nurse Mentor for SC HWC	Lumpsum	10789000	107.89	1	53.95			New Activity: Budget Shifted from HSS-1_Sl.No. 153 in 2024-25 Under this initiative, for the Aspirational Districts & Blocks covered under aspeirational block programme of Odisha, for every 20 SC HWC, one Nurse mentor will be empanelled and will be reimbursed based on their performance. There are 1667 nos of SC HWCs in the 10 Aspirational districts of Odisha and for them, 83 nos of Nurse Mentors will be engaged. These Nurse mentors will be basically GNM/BSc nurse who are available for freelance mentoring. These mentors once empanelled, will provide NQAS field mentoring to the CPHC team members on one to one basis. Budgeted: 50% as empanelment of nurse mentors may take time to rollout the programme. The detail is at CPHC write-up annexure attached at annexure N
176	Kayak alp					1577.28		1712.65	
176.1	Kayakalp Trainings			0.00		18.90		18.90	
176.1.1	External assessor training at state level	50/ Per Batch	50000	0.50	1	0.50	1	0.50	External assessor training at state level (1 batch), 50 participants - Rs.50,000/-
176.1.2	Kayakalp Awareness cum internal assessment training at district level	Per batch	40000	0.40	46	18.40	46	18.40	Participants- DPHO, ADPHO (FW), Hospital Superintendent of DHH/SDH/CHC, MO PHC, HM/Jr. HM/BPM, PHEO, DPM, DMRCH, AM QA, Epidemiologist, Microbiologist, etc. working at District Level for creating a pool of Internal Assessor & selected CHO:@Rs.40000/- per batch for 46 batches = Rs.18,40,000/- 1 batch for 14 district having less than 10 Block and 2 batch for 16 districts having 10 or more blocks for creating pool of master trainer & internal assessors.
176.1.3	Kayakalp Awareness cum internal assessment training at facility level	Per batch	17500	0.18	0	0.00	0	-	Not Proposed
176.2	Kayakalp Assessments			-		355.13		372.00	All activities approved. Hence, budget reduced in % to complay with amount of approval made in the RoP
176.2.1	Internal Assessments of DHs	Per DH	2000	0.02		0.00		-	Not Proposed
176.2.2	Peer Assessments of DHs	Per DH	25000	0.25	32	8.00	32	8.00	Peer assessment all DHH to be conducted.
176.2.3	External Assessments of DHs	Per DH Selected	61000	0.61	32	19.52	32	19.52	All DHH expected to be qualified for External assessment. Qualified in 2022-23: 26
176.2.4	Internal Assessments of SDH and CHCs	Per SDH/CHC	1000	0.01		0.00		-	Not Proposed
176.2.5	Peer Assessments of SDH and CHCs	Per SDH/CHC	13000	0.13	407	52.91	407	52.91	Peer assessment to be conducted for all 32 SDH/375 CHC.
176.2.6	External Assessments of SDH and CHCs	Per SDH/CHC	35000	0.35	284	99.40	304	106.27	284 (70%) of SDH/ CHC expected to be qualified for External assessment out of total 407 SDH/ CHCs targeted for Peer Assessment in 2024-25 & 304 (75%) of SDH/ CHC expected to be qualified for External assessment out of total 407 SDH/ CHCs targeted for Peer Assessment in 2025-26 Qualified in 2022-23: 224
176.2.7	Internal Assessment of PHCs/HWCs	Per PHC/HWCs	500	0.01		0.00		-	Not Proposed

D. B. Singh
15/3/2024

S.No.	Scheme/ Activity	Approval 2024-26							State's Remarks
		Unit of Measure	Unit Cost (Rs)	Unit Cost (Rs. Lakhs)	F.Y. 2024-25		F.Y. 2025-26		
					Quantity/ Target	Budget (Rs. Lakhs)	Quantity/ Target	Budget (Rs. Lakhs)	
176.2.8	Peer Assessment of PHCs/HWCs	Per PHC/HWCs	5000	0.05	1296	64.80	1296	64.80	Total PHCs: 1296 Total PHC HWCs expected to be functional: 1296 Peer Assessment of all PHC to be conducted
176.2.9	External Assessments of PHCs/HWCs	Per PHC/HWCs	8000	0.08	900	72.00	965	77.20	900 (70%) of PHC HWCs expected to be qualified for External assessment out of total 1287 PHCs targeted for Peer Assessment in 2024-25 & 965 (75%) PHC HWC expected to be qualified for External assessment out of total 1287 PHCs targeted for Peer Assessment in 2025-26. Qualified in 2022-23: 657 Justification for higher target: As 657 PHC HWCs have been qualified in 2023-24 for Kayakalp award & constant monitoring & mentoring done by district & state level, it is expected higher number of PHC HWCs to qualify under Kayakalp
176.2.10	External Assessments of SC HWCs	Per PHC/HWCs	2000	0.02	1925	38.50	2165	43.30	Cumulative Target for SHS HWCs: 4813 40 % SC HWCs expected to qualify for external assessment in 2024-25 & 45% HWC SC expected to be qualified for external assessment in 2025-26 out of the total 4813 functional HWC SC.
176.3	Kayakalp Awards			-		1178.25		1296.75	0
176.3.1	Kayakalp Award Winner DH	One DH	5000000	50.00	1	50.00	1	50.00	
176.3.2	Kayakalp Award First Runner up DH (If Applicable)	One DH	2000000	20.00	1	20.00	1	20.00	
176.3.3	Kayakalp Award Second Runner up DH (If applicable)	One DH	1000000	10.00		0.00		-	Not Applicable
176.3.4	Commendation awards for DH	Per DH	300000	3.00	28	84.00	30	90.00	30 DHHs are expected to be qualified for Kayakalp Award
176.3.5	Kayakalp Award Winner CHCs/SDHs	One CHC/SDH	1500000	15.00	1	15.00	1	15.00	
176.3.6	Kayakalp Award First Runner up CHC/SDH (If Applicable)	One CHC/SDH	1000000	10.00	1	10.00	1	10.00	
176.3.7	Commendation awards for CHCs/SDHs	Per CHC/SDH	100000	1.00	242	242.00	262	262.00	244 (60%) of the SDH/CHC expected to be qualified in external assessment in 2024-25 & 264 (65%) of the SDH/CHC expected to be qualified in external assessment in 2025-26 & eligible to receive the award.
176.3.8	Kayakalp Awards for PHC	One PHC/Per District	200000	2.00	30	60.00	30	60.00	
176.3.9	Commendation awards for PHCs	Per PHCs	50000	0.50	613	306.50	677	338.50	643 (50%) of the PHC expected to be qualified in 2024-25 & 707 (55%) of PHC expected to be qualified in 2025-26 and eligible to receive the award.
176.3.10	Kayakalp Awards for HWCs	One HWC/District	100000	1.00	30	30.00	30	30.00	Proposal for Sub Centers HWCs. Functional HWC SC till August 2023: 4813
176.3.11	Kayakalp Award First Runner up HWCs (If Applicable)	One HWC/District	50000	0.50	30	15.00	30	15.00	
176.3.12	Kayakalp Award Second Runner up HWCs (If applicable)	One HWC/District	35000	0.35		0.00		-	

D. B. J.
15/8/2024

S.No.	Scheme/ Activity	Approval 2024-26							State's Remarks
		Unit of Measure	Unit Cost (Rs)	Unit Cost (Rs. Lakhs)	F.Y. 2024-25		F.Y. 2025-26		
					Quantity/ Target	Budget (Rs. Lakhs)	Quantity/ Target	Budget (Rs. Lakhs)	
176.3.13	Commendation awards for HWCs	Per HWC	25000	0.25	1383	345.75	1625	406.25	1443 (30%) of the HWC SC are expected to be qualified for award out of targeted 4813 SC HWCs in 2024-25. Out of which 30 get winner award, 30 gets Runners up and rest 1383 HWC SC will get Commendation award. & 1685 (35%) of the HWC SC are expected to be qualified for award in 2025-26, Out of which 30 get winner award, 30 gets Runners up and rest 1625 HWC SC will get Commendation award
176.4	Support for Implementation of Kayakalp					25.00		25.00	The required fund to be met out of State specific BMW scheme. Hence no separate budget proposed under this head.
176.4.1	Biomedical Waste Management			-		0.00		-	The required fund to be met out of State specific BMW scheme. Hence no separate budget proposed under this head.
176.4.2	Consumables & PPE			-		0.00		-	The required fund to be met out of State specific BMW scheme. Hence no separate budget proposed under this head.
176.4.3	Liquid Waste Treatment & Disposal			-		0.00		-	The required fund to be met out of State specific BMW scheme. Hence no separate budget proposed under this head.
176.4.4	Contingencies	Lumpsum	2500000	25.00	1	25.00	1	25.00	The funds will be utilized for - Trophy for Awardees Hospital - Certificate - Venue hiring cost - Expenses for State level function for DHH, SDH, CHC and district level for PHC & HWC-SC - Incidental expenditure In the year 2022-23, total 2413 facilities are qualified for Kayakalp award. More number of facilities are qualifying for Kayakalp award. To maintain the momentum, the award winner facility team need to be felicitated in function at state and district level. For this purpose Rs. 25lakhs is proposed
177	Swacch Swasth Sarvatra					50.00		60.00	
177.1	Swachh Swasth Sarvatra Training			0.00		0.00		0.00	Proposal for 2022-23: Integrated with Kayakalp facility level training. Hence, no additional budget proposed
177.1.1	Facility level Training on "Swachh Bharat Abhiyan" for District Hospitals	Per Batch	20000	0.20	0	0.00		-	Proposal for 2022-23: Integrated with Kayakalp facility level training. Hence, no additional budget proposed
177.1.2	Facility level Training on "Swachh Bharat Abhiyan" for SDHs and CHCs	Per Batch	10000	0.10	0	0.00		-	

D. B. / 15/3/2024

S.No.	Scheme/ Activity	Approval 2024-26							State's Remarks
		Unit of Measure	Unit Cost (Rs)	Unit Cost (Rs. Lakhs)	F.Y. 2024-25		F.Y. 2025-26		
					Quantity/ Target	Budget (Rs. Lakhs)	Quantity/ Target	Budget (Rs. Lakhs)	
177.2	Organisation of Swachhata Pakhwada	Per Institution/ Per Round	20000	0.20	250	50.00	300	60.00	<p>Proposal 2024-25: Proposed to provide a budget to the tune of Rs.20000/- to all DHHs, SDHs & CHCs those have qualified for Kayakalpa Award in last year i.e. 2022-23. Total institutions bagged Kayakalpa Award as follows: DHH - 26, SDH -23, CHC - 201, total - 250 facilities.</p> <p>Proposal 2025-26: Proposal for Institutions received Kayakalpa award in 2022-23 + 20% additional facilities (250 + 50 = 300 facilities) expected to qualify under Kayakalpa.</p>
177.3	Swachh Swasth Sarvatra	Per CHC	1000000	10.00	0	-		-	All 314 Blocks declared as ODF in 2019-20 as per Swachhata website of Gol. Till date following no. of institutions received SSS grant 2019-20: 42 CHCs 2020-21: 221 CHC Total Hospital : 263 Rest 51 facilities given kayakalp award, hence no new proposal proposed in 2024-25 & 2025-26.

D. B. G.
15/8/2024

HSS-6_Quality Assurance_2024-26

Sl. No.	Name of the District	Budget Approved		Total
		2024-25	2025-26	
1	Angul	100.77	93.44	194.21
2	Balasore	148.17	137.63	285.80
3	Baragarh	143.68	130.61	274.29
4	Bhadrak	130.17	118.63	248.80
5	Bolangir	137.35	130.25	267.60
6	Boudh	39.43	38.04	77.47
7	Cuttack	184.57	167.00	351.57
8	Deogarh	31.90	29.63	61.53
9	Dhenkanal	105.53	96.24	201.77
10	Gajapati	72.92	66.10	139.02
11	Ganjam	282.70	262.82	545.52
12	Jagatsinghpur	93.20	85.59	178.79
13	Jajpur	150.49	138.93	289.42
14	Jharsuguda	51.65	52.16	103.81
15	Kalahandi	180.88	168.65	349.52
16	Kandhamal	135.58	123.52	259.10
17	Kendrapara	101.09	95.66	196.75
18	Keonjhar	221.00	206.41	427.41
19	Khurda	127.33	118.24	245.57
20	Koraput	150.45	138.26	288.71
21	Malkangiri	106.36	101.85	208.20
22	Mayurbhanj	274.06	264.12	538.18
23	Nawarangpur	114.48	104.75	219.23
24	Nayagarh	100.02	92.57	192.59
25	Nuapada	56.18	53.24	109.42
26	Puri	139.06	131.63	270.69
27	Rayagada	146.13	141.42	287.55
28	Sambalpur	106.18	102.39	208.57
29	Subarnapur	57.60	54.86	112.46
30	Sundargarh	187.38	191.39	378.77
31	Capital Hospital, BBSR	79.13	78.23	157.36
32	RGH, Rourkella	3.23	3.23	6.46
33	SCB MCH, Cuttack	0.00	0.00	0.00
34	MKCG, MCH Berhampur	0.00	0.00	0.00
35	VIMSAR, MCH Burla	0.00	0.00	0.00
36	SVPPGIP, Cuttack	0.00	0.00	0.00
37	Bhubaneswar CHS	0.00	0.00	0.00
38	Cuttack CHS	0.00	0.00	0.00
39	Sambalpur CHS	0.00	0.00	0.00
40	Berhampur CHS	0.00	0.00	0.00
41	Rourkella CHS	0.00	0.00	0.00
58	State	1531.50	1583.47	3114.97
Total		5490.12	5300.94	10791.07



NHM PIP

2024-26

Programme Implementation Plan

HSS-7
Other Initiatives
to
improve access

HSS-7_Other Initiatives _Odisha

S.No.	Scheme/ Activity	Approval 2024-26							State's Remarks
		Unit of Measure	Unit Cost (Rs)	Unit Cost (Rs. Lakhs)	F.Y. 2024-25		F.Y. 2025-26		
					Quantity/ Target	Budget (Rs. Lakhs)	Quantity/ Target	Budget (Rs. Lakhs)	
	Total Other Initiatives					11,703.67		13,077.51	
178	Comprehensive Grievance Redressal Mechanism					1,164.536		1,172.02	
178.1	Comprehensive Grievance Redressal Mechanism			-		1,164.54		1,172.02	
178.1.1	Integrated Call centre (Health helpline including 8 seated ECD Call Centre)			-		-			Ongoing activity 1. Integrated Call centre (Health helpline including 8 seated ECD Call Centre) Seat & Man shift Arrangements (Total Seat: 33 & Shifts:49) a. Health Information (NHM/ Other Programs) (Seats:8 & Nos. of Shifts : 8X3) b.RCH (Counselors) : (Seats:10 & Nos. of Shifts : 10X1) c.Feedback (Counselors) : (Seats:5 & Nos. of Shifts : 5X1) d.Consultaions by MBBS Doctors : (Seats:2 & Nos. of Shifts : 2X1) e.ECD (Counselors) : (Seats:6 & Nos. of Shifts : 6X1) f.ECD (Doctors) : (Seats:2 & Nos. of Shifts : 2X1) Overall seat- 33 & overall man shifts per day - 49 (Doctor-4 & Counselor-25)
178.1.2	Service Cost			-		132.66		140.15	
178.1.2.1	Counselors	Per seat/per shift/ per month	12093	0.12	45	65.30	45	68.57	Ongoing Activity : Proposal for 2024-25: With a hike of 5% on monthly rate of 2023-24 i.e. Rs.11,517/-, proposed budget for financial year 2024-25 @ Rs.12,093/- per seat/per shift / per month for 45 Man shifts (29 Seats for Counselors : 8 Counselors X3 Shifts & 21 Counselors X 1 shift) Budget Proposed (2024-25) : Rs.65.30 lakhs Proposal for 2025-26: With a hike of 5% on monthly rate of 2024-25 i.e. Rs.12,093/-, budget proposed for financial year 2025-26 @ Rs.12697.65 per seat/per shift / per month for 45 Man shifts (29 Seats for Counselors : 8 Counselors X3 Shifts & 21 Counselors X 1 shift) Budget Proposed (2025-26) : Rs.68.57 lakhs



S.No.	Scheme/ Activity	Approval 2024-26							
		Unit of Measure	Unit Cost (Rs)	Unit Cost (Rs. Lakhs)	F.Y. 2024-25		F.Y. 2025-26		State's Remarks
					Quantity/ Target	Budget (Rs. Lakhs)	Quantity/ Target	Budget (Rs. Lakhs)	
178.1.2.2	Doctors	Per seat/per shift/ per month	120924	1.21	4	58.04	4	60.95	Ongoing Activity : Proposal for 2024-25: With a hike of 5% on monthly rate of 2023-24 i.e. Rs.1,15,166/-, budget proposed for financial year 2024-25 @ Rs.1,20,924/- per seat /per shift/ per month for 4 Man shifts (4 Doctors for 1 Shift) Budget Proposed (2024-25) : Rs.58.04 lakhs Proposal for 2025-26: With a hike of 5% on monthly rate of 2024-25 i.e. Rs.1,20,924/-, budget proposed for financial year 2025-26 @ Rs.1,26,970/-per seat /per shift/ per month for 4 Man shifts (4 Doctors for 1 Shift) Budget Proposed (2025-26) : Rs.60.95 lakhs
178.1.3	Telephone bill for incoming calls	Lumpsum	931800	9.32	1	9.32	1	10.63	Ongoing Activity : Proposal for 2024-25: Rs.1.20 per minute for 3 minutes per day for an average of 700 calls per day for 365 days + monthly rental of Rs.1000/- per month Budget Proposed (2024-25): Rs.9. 32 lakh Proposal for 2025-26: Rs.1.20 per minute for 3 minutes per day for an average of 800 calls per day for 365 days + monthly rental of Rs.1000/- per month Budget Proposed (2025-26): Rs.10.63 lakh
178.1.4	Help Desk at DHH & SDH			-		1,031.87		1,031.87	Ongoing Activity: Help Desk Recurring Expenses 1. At DHH @Rs.19,61,000/- per DHH x 32 DHHs = Rs.627.52 lakhs 2. at DHH @Rs.12,63,600/- per SDH x 32 SDHs = Rs.404.352 lakhs Budget is revised as per the Minimum Wages rate revised by Labour Commissioner, Govt. of Odisha. Detail Calculation placed at HSS-7_Other Initiative Write-up Annexure-1
178.1.4.1	DHH	Per DHH	19,61,000	19.61	32	627.52	32	627.52	
178.1.4.2	SDH	Per SDH	12,63,600	12.64	32	404.35	32	404.35	
179	PPP					2,632.00		2,716.27	

D. B. G.
15/8/2024

S.No.	Scheme/ Activity	Approval 2024-26							State's Remarks
		Unit of Measure	Unit Cost (Rs)	Unit Cost (Rs. Lakhs)	F.Y. 2024-25		F.Y. 2025-26		
					Quantity/ Target	Budget (Rs. Lakhs)	Quantity/ Target	Budget (Rs. Lakhs)	
179.1	Public Private Partnerships (PHC(N) Management)			-		1,191.58		1,248.40	Ongoing Activity: Proposal for 2024-25 A. Ongoing initiative under the project: (i) Continuation of all 42 sanctioned PHC(N) Management projects on basis of last year approval (at present, 39 PHC(N)s are operational in PPP mode in 15 districts out of 42 sanctioned number, New selection of agencies for 3 projects is in progress). Details Justification is at PHC New Management Write-up Annexure (ii) Expanded scope for outreach services as per CPHC mandate (in 42 PHCs): On basis of last year approval the intervention will be continued in 40 PHC New management projects. These PHC(N)s are located mostly in hard to reach areas and local community people have poor health seeking behavior. The PHC(N) will ensure delivery of outreach services in the SC HWC areas under CPHC with increased community engagement and strengthening SC HWC-JAS Proposal for sealing upto 2 more PHC (N) on the basis of sanction strength of PHC(N) Management projects i.e. 42 nos. No changes in the unit cost as approved in last year i.e. @Rs.3.60 lakhs per annum per projects. (iii) Detail proposal at HSS-7 Other Initiative Write-up Annexure-6 C. Proposed Budget for 2024-25: (i) PHC (N) Management project: @ Rs. 31,36,065/- per annum per project X 42 projects = Total Rs. 13,17,14,730/- Details Justification is at PHC New Management Write-up Annexure (ii) Expanded Scope of outreach services: @ Rs.3, 60,000/- per project per annum X 42 projects = Rs. 151.20 lakhs per annum Detail proposal at HSS-7 Other Initiative Write-up Annexure-7
179.1.1	Recurring Cost for PHC (N) managed by NGOs								
179.1.1.1	Recurring Cost for PHC (N) managed by NGOs for 2024-25	Per unit	3136065	31.36	42	1,053.72		-	Estimated budget: Rs.1317.14 Lakhs Budgeted 80% looking into expenditure trend
179.1.1.2	Recurring Cost for PHC (N) managed by NGOs for 2025-26	Per unit	3287310	32.87		-	42	1,104.54	Estimated budget: Rs.1380.67 Lakhs Budgeted 80% looking into expenditure trend
179.1.2	Outreach services as per CPHC mandate in the PHC(N) areas managed by NGOs	Per Project	360000	3.60	42	120.96	42	120.96	Estimated budget: Rs.151.20 Lakh. Budgeted 80% looking into expenditure trend

D. B. G.
15/8/2024

S.No.	Scheme/ Activity	Approval 2024-26							
		Unit of Measure	Unit Cost (Rs)	Unit Cost (Rs. Lakhs)	F.Y. 2024-25		F.Y. 2025-26		State's Remarks
					Quantity/ Target	Budget (Rs. Lakhs)	Quantity/ Target	Budget (Rs. Lakhs)	
179.1.3	Evaluation of PHC (N) management projects	Per Unit	100000	1.00	10	10.00	16	16.00	Ongoing Activity PHC (N) Management project: External evaluation of the projects by empanelled evaluating Agencies after completion of 3 years of operation in each occasion. The proposed budget @ Rs. 1 lakh/per project (as per last year budget norm). Proposal for 2024-25: External evaluation of 10 Projects @ Rs. 1 lakh = Rs. 10 lakhs. Proposal for 2025-26: External evaluation of 16 Projects @ Rs. 1 lakh = Rs. 16 lakhs. Details Justification is at PHC New Management Write-up Annexure-2
179.1.4	Training of Service Providers at PHCs managed by NGO	Lumpsum	690000	6.90	1	6.90	1	6.90	Proposal 1 : Refresher training of PHC Team on NQAS Certification Participants: MO I/C, AYUSH Doctor, Pharmacist, HW(F) Duration: 2 days at State level Batch: 4 participants per PHC x 42 PHC = 168 participants, 6 batches (30 per batch) Proposal 2024-25 : 3 batches @Rs.142000/- per batch = Rs.4.26 lakhs Proposal 2025-26 : 3 batches @Rs.142000/- per batch = Rs.4.26lakhs Proposal 2 : Refresher training of SC Team for Strengthening outreach activities Participants: CHO, HW(F) & HW (M) Duration: 2 days at State level Batch: 3 participants per PHC x 42 SC = 126 participants, 4 batches (30 per batch) Proposal 2024-25 : 2 batches @Rs.132000/- per batch = Rs.2.64 lakhs Proposal 2025-26 : 2 batches @Rs.132000/- per batch = Rs.2.64 lakhs
179.2	Any other PPP initiatives					1,429.24		1,456.69	



S.No.	Scheme/ Activity	Approval 2024-26							State's Remarks
		Unit of Measure	Unit Cost (Rs)	Unit Cost (Rs. Lakhs)	F.Y. 2024-25		F.Y. 2025-26		
					Quantity/ Target	Budget (Rs. Lakhs)	Quantity/ Target	Budget (Rs. Lakhs)	
179.2.1	Maternity Waiting Home								Ongoing Activity Operationalisation of Maternity Waiting Home Background: Maa Gruha (Maternity Waiting Home) projects are temporary home for the pregnant women residing in the remote areas, where they can stay and wait for safe delivery during the third trimester of pregnancy. On onset of labour, they are being safely and timely shifted to nearby health facility having BeMOC facility for safe delivery. At present out of 93 NHM PIP sanctioned projects, all 93 projects are operational in 17 Districts in partnership with the NGOs selected in the process of open tender. Out of 93 operational projects, 24 projects are operational in 23 Aspirational Blocks of the State. Proposal for 2024-25: Along with existing 93 projects, proposal made for scale up of 5 new more projects as per the proposals of three Districts (Deogarh, Kendrapara & Balasore) for setting up of new Maa Gruha Projects. Accordingly, total 98 projects have been proposed for operational. Budget for 2024-25: Recurring Cost for MWH: @ 16,84,224/- per annum per project X 98 projects = Rs. 1650.54 lakhs Non Recurring Cost for MWH: @Rs.200000/- per project X 5 projects = Rs.10.00 lakhs Budget for 2025-26: Recurring Cost for MWH: @ 17,27,375/- per annum per project X 98 projects = Rs. 1692.83 lakhs Details Justification is at Maternity Waiting Home Write-up Annexure Budgeted 85% looking into expenditure trend
179.2.1.1	Recurring Cost for MWH	Per MWH Per Annum	1684224	16.84	98	1,402.96	98	1,438.90	
179.2.1.2	Non Recurring Cost for MWH	Per MWH	200000	2.00	5	8.50		-	
179.2.2	Evaluation of Maternity Waiting Home projects	Per MWH	100000	1.00	10	10.00	10	10.00	Ongoing Activity External evaluation of Maa Gruha Project: External evaluation of the projects by empanelled evaluating Agencies after completion of 3 years of operation in each occasion. The proposed budget @ Rs. 1 lakh/per project (as per last year budget norm). Proposal for 2024-25: External evaluation of 10 Projects @ Rs. 1 lakh = Rs. 10 lakhs. Proposal for 2025-26: External evaluation of 10 Projects @ Rs. 1 lakh = Rs. 10 lakhs. Details Justification is at HSS-7_Other Initative_Maternity Waiting Home Write-up Annexure-3



S.No.	Scheme/ Activity	Approval 2024-26							
		Unit of Measure	Unit Cost (Rs)	Unit Cost (Rs. Lakhs)	F.Y. 2024-25		F.Y. 2025-26		State's Remarks
					Quantity/ Target	Budget (Rs. Lakhs)	Quantity/ Target	Budget (Rs. Lakhs)	
179.2.3	Training of Service Providers at Maternity Waiting Homes	40/ batch	155700	1.56	5	7.79	5	7.79	Ongoing Activity Proposal: 2 days refresher training of ANMs/ Leady Health Assistants engaged at Maternity Waiting Homes State Load: 190 person ANM/ lady Health Assistants engaged at Maternity Waiting Homes. Target for 2024-25: 190 person (5 batches @40/ per batch) Target for 2025-26: 190 person (5 batches @40/ per batch)
179.3	Other Training & Capacity Building			-		11.18		11.18	-
179.3.1	3 Days ToT at State level of 177 MHUs in 18 districts	25/ batch	130000	1.30		-		-	Not proposed
179.3.2	2 days district level training of AYUSH doctors & ANMs of 177 MHUs	Per batch	46000	0.46	4	1.84	4	1.84	Batch Size: 35
179.3.3	1 day State level review Cum orientation of NGO chief functionaries and PPP coordinators on Mgt of all PPP projects	35/batch	155700	1.56	6	9.34	6	9.34	Ongoing Activity: Review meeting will be half-yearly for 60 NGO Chief Functionaries managing NGO projects and 21 PPP coordinators working at 21 districts. Total Load: 103 person (60 from NGO functionaries + PPP coordinators from 21 districts + 22 Arogya Plus Projects) Target for 2024-25: 103 person (3 batches Bi-annually) 35 per batch Target for 2025-26: 103 person (3 batches Bi-annually) 35 per batch
180	Free Drugs Services Initiative					775.17		805.57	
180.1	Supply chain logistic system for drug warehouses			-		775.17		805.57	Ongoing Activity
180.1.1	Transportation of medicines & medical consumables from Central Drug Store, to different districts	Lumpsum	14400000	144.00	1	144.00	1	144.00	Transportation of medicines & medical consumables from Central Drug Store, to different districts Budget: Rs.144.00 lakh (Ongoing activity with revised unit cost as per tender rate)
180.1.2	Transportation of medicines & medical consumables from different districts drug warehouse to different medical facilities (CHC & PHCs)			-		-		-	Transportation of medicines & medical consumables from different districts drug warehouse to different medical facilities (CHC & PHCs) using fleet of vehicles engaged through tender process at OSMCL level & cost of material handlers for loading & unloading
180.1.2.1	Vehicle hiring charges	Per Vehicle/ Annum	1045200	10.45	53	387.77	53	387.77	Vehicle hiring charges: @Rs. 87,100 per month per vehicle (as per recent tender rate) X 53 vehicles x 12 months = Rs. 553.96 lakhs (i.e. Angul-2, Balasore-3, Bargarh-2, Bhadrak-1, Bolangir-3, Boudh-1, Central Drug Store-1, Cuttack-2, Deogarh-1, Dhenkanal-1, Gajapati-1, Ganjam-3, Jagatsinghpur-1, Jajpur-2, Jharsuguda-1, Kalahandi-2, Kandhmal-2, Kendrapada-1, Keonjhar-2, Khurda-2, Koraput-2, Malkangiri-1, Mayurbhanj-3, Nabrangpur-1, Nayagarh-1, Nuapada-1, Puri-2, Rayagada 2, Sambalpur-2, Sonepur-1 & Sundargarh-3) Budgeted 70% looking into expenditure made in last year

D. B. S.
15/8/2024

S.No.	Scheme/ Activity	Approval 2024-26							
		Unit of Measure	Unit Cost (Rs)	Unit Cost (Rs. Lakhs)	F.Y. 2024-25		F.Y. 2025-26		State's Remarks
					Quantity/ Target	Budget (Rs. Lakhs)	Quantity/ Target	Budget (Rs. Lakhs)	
180.1.2.2	Cost of Material Handler	Per unit	127015	1.27	144	128.03	144	128.03	Cost of Material Handler: @Rs. 1.27 lakhs (Rs. 345.00 per day as per daily wage rate x 26 days x12 months +GST@ 18%) X 144 = Rs.182.90 lakhs Budgeted 70% looking into expenditure made in last year
180.1.3	Transportation of medicine & medical consumables from PHC to SCs using local means of transportation	Per unit	12000	0.12	1352	113.57	1352	113.57	Budget: 1352 (1236 PHC + 116 UPHCs) X @Rs. 0.12 lakhs per annum = Rs. 162.24 Lakhs (Ongoing activity) Budgeted 70% looking into expenditure made in last year
180.1.4	Material Handling Equipments	Lumpsum		-		-			New Activity Background: For handling of drugs & consumables effectively in a scientifically manner at State Drug Warehouse & Drug Warehouse. Proposal: 1. Order Picker High Elevation upto 8 meter (State): @Rs. 50.00 lakhs X 2 = Rs.100.00 lakhs 2. Pallets: @Rs.4000/- X 1350 nos = Rs.54.00 lakhs 3. Hydraulic Trolleys: @Rs.30000/- X 150 nos = Rs. 45.00 lakhs 4. Flat Base Trolleys: @Rs.12000/- X 110 nos= Rs. 13.20 lakhs 5. Ladders: @Rs.20000/- X 100nos = Rs.20.00 lakhs 6. Plastic Crates: @Rs. 2000/- X 1200 nos = Rs. 24.00 lakhs Odisha State Medical Corporation to manage the fund. Hence, budget dropped.
180.1.5	3 day District level training of Pharmacists on inventory management of drugs, drug distribution, compilation of prescription audit	30/ batch	76000	0.76		0.00	40	30.40	Justification: Unlike available training modules for paramedical staff, there is no systematic training for pharmacist. Though pharmacists deal with critical component of inventory management of drugs, drug distribution, compilation of prescription audit etc.They are also involved in day to day petty maintenance of equipments. So there is a need of updation of their knowledge on present practices for effective service delivery. DVDMS Refresher training required. State load:1126 person (851 Pharmacists +275 DDC) Proposed for 2021-22: 1126 person (40 batches @30/batch) Proposal for 2025-26: 40 batches

D. B. G.
15/8/2024

S.No.	Scheme/ Activity	Approval 2024-26							State's Remarks
		Unit of Measure	Unit Cost (Rs)	Unit Cost (Rs. Lakhs)	F.Y. 2024-25		F.Y. 2025-26		
					Quantity/ Target	Budget (Rs. Lakhs)	Quantity/ Target	Budget (Rs. Lakhs)	
180.1.6	Indent Rationalisation of Drugs & Consumables and Hospital EIF	Lumpsum	180000	1.80	1	1.80	1.00	1.80	Ongoing Activity Nodal Office: State Drug Management Unit (DHS-O) Activity: 1. Indent Compilation and rationalization of drugs & consumables received form the different health institutions of the State. Subsequent conducting State Drug Management Meeting (SDMC) for approval of the Govt. before purchase by OSMCL. 2.Indent Compilation and rationalization of Hospital Equipment Instrument and furniture received form the different health institutions and Health Directorates of the State. Subsequent conducting State Equipment Management Meeting (SEMC) for approval of the Govt. before purchase by OSMCL 3. Periodic revision and publication of EDL of the State 4. Regular prescription Audit. Proposal for 2024-25 & 2025-26: Office Stationary @ Rs. 15,000/- Per month x 12= Rs. 1.80 Lakhs per year
180.1.7	Drugs Support for Snakebite: Inj. Snake Venom Antiserum (Polyvalent) with diluents	Per Vial		-	335369	-			Proposal submitted as per GoI Letter No. D.O.No.M- 11016t4212021-NHM-II(Part-1), dated 7th October 2022 Specification: 10ml/ Vial (Lyphillised, Powder form) To be met out of State budget
181	Free Diagnostics Services Initiative					5027.82		6278.54	Details is at HSS-7_Other Initiative Write-up Justification Annexure-4
181.1	Lab Services (in house)					2036.77		2910.60	Other requirements are being managed through State specific scheme NIDAN & 15th FC funding
181.1.1	Coagulation Analyzer (2channel)	Per unit	100000	1.00		0.00			Proposal: Expansion of laboratory diagnostic services at CHC Level Status: Coagulation analyzer approved for 33 CHCs in 2022-24. As 321 CHCs are proposed for expansion of laboratory for diagnostic services, 288 coagulation analyzer are proposed for the same CHCs. Budget proposed for 2024-25: Rs.100000/- X 288 CHC = Rs.288.00 lakhs Test to be conducted with this analyzer as per National free diagnostic initiative are : Prothrombin Time (PT),(aPTT) ,Thrombin Time (TT) ,Fibrinogen (FIB) ,D-Dimer (DD) &Antithrombin (AT). These tests are also recommended for patients infected with Covid-19.
181.1.2	Laboratory services under PPP	Lumpsum	254596260	2545.96	1	2036.77	1	2910.60	Ongoing Activity Proposal for 2024-25: High End Pathology Services running through PPP mode Estimated Budget: Rs.2545.96 lakhs. However budgeted 80% as expansion from DHH to SDH/CHC has been made in recent past which was not there in 1st phase. So stabilisation of the process for smooth operation of services may take time. Proposal for 2025-26: High End Pathology Services running through PPP mode Estimated Budget: Rs.3638.25 lakhs. However budgeted 80% as expansion from DHH to SDH/CHC has been made in recent past which was not there in 1st phase. So stabilisation of the process for smooth operation of services may take time. Details is at Free Diagnostics HSS Write-up Annexure

D. B. G.
15/3/2024

S.No.	Scheme/ Activity	Approval 2024-26							
		Unit of Measure	Unit Cost (Rs)	Unit Cost (Rs. Lakhs)	F.Y. 2024-25		F.Y. 2025-26		State's Remarks
					Quantity/ Target	Budget (Rs. Lakhs)	Quantity/ Target	Budget (Rs. Lakhs)	
181.2	Free Radiological services					0.00			Status: 1. X ray available: 119 (DHH: 32, SDH: 28, CHC: 59) 2. CR Systems available : 48 (DHH: 32, SDH: 13, CHC: 3) Budget: Expansion proposal & maintenance to be manage through state specific scheme NIDAN
181.3	Any other (please specify)					2991.05		3367.94	
181.3.1	CT Scan Services			0.00		2112.17		2351.93	
181.3.1.1	Repair & Renovation / Modification/ Furniture's & fixtures for existing units	Per Unit	400000	4.00		0.00			
181.3.1.2	CT Scan services under PPP	Per CT Scan	770.44	0.01	391645	2112.17	423400	2351.93	Background: Total Centers funded under NHM is 29 (all at DHHs) Implemented under Free Radiology services in two phases. I. First Phase: 11 centers (10 Centers at DHH-Capital Hospital, Angul, Balasore, Baripada, Bolangir, Kalahandi, Koraput, Keonjhar, Puri and Sundargarh under NHM PIP and 1 at DHH-Rourkela under DMF) Rate: Rs.1199/- at 3% escalation per year. Present contract rate after renewal based on satisfactory performance is of Rs.749.97. Period of Contract: 10 years (5Years + 5 years with satisfactory Performance) Avg case load in laset year 2023: 49 case /day. II. Second Phase: 18 centers Type of Facility: DHH Rate:Rs.749/- per scan Proposal for 2024-25 : For 29 Centers Avg Case Load : 49 per day for the old 11 centers & 25 per day for the new 18 centers Avg=37 {(49 +25)/2} Budget proposed for 2024-25: Total Estimated beneficiaries: 3,91,645 (37scan per day X 365 Days x 29Centers) Present Rate per Scan: Rs.749.97/- (Say Rs.748/-) Rate after annual escalation: 770.44 (Rs.749.97 + 3% Escalation) Total Budget Requirement for 2024-25: Rs. 3017.39 Lakhs, budgeted 70% as expenditure reported is 65% in 2022-23 Budget proposed for 2025-26: Agv Case Load=40 per day Total Estimated beneficiaries: 423400 (40scan per day X 365Days x 29 Centers) Rate per Scan:770.44 Rate after annual escalation: 793.55 (Rs.770.44 + 3% Escalation) Total Budget Requirement for 2025-26: Rs. 3359.90 Lakhs, budgeted 70% as

D. B. G.
15/3/2024

S.No.	Scheme/ Activity	Approval 2024-26							State's Remarks
		Unit of Measure	Unit Cost (Rs)	Unit Cost (Rs. Lakhs)	F.Y. 2024-25		F.Y. 2025-26		
					Quantity/ Target	Budget (Rs. Lakhs)	Quantity/ Target	Budget (Rs. Lakhs)	
181.3.1.3	MRI Services under PPP	Per Beneficiary	2060	0.02	42664	878.88	46930	995.76	<p>Ongoing Activity Background: Total MRI Centers Operational in the State 9 I. NHM funding MRI Centers: DHH-Angul, Balasore, Baripada and Puri II. State Funding Centers: SCB MCH-Cuttack, AHPGIP-Cuttack, MKCG-Berhampur, VIMSAR-Burla & Capital Hospital-Bhubaneswar. Completed Five Years Service and renewed the contract for another five years as per the RFP with a negotiated price of Rs.2000/- Scan. Proposal for 2024-25: Annual Escalation as per RFP: 3% Rate in 2024-25: Rs.2060/- Total estimated beneficiaries: 42664 (Total Load of 2022-23: 38786 +10% increase) Budget proposed for 100% of beneficiaries: Rs.8,78,87,840/- (42664 beneficiaries X Rs.2060/-scan) Proposal for 2025-26: Proposed Rate 2024-25: Rs.2060/- Annual Escalation as per RFP: 3% Rate in 2025-26: Rs.2121.80 Total estimated beneficiaries: 46930 (Case Load of 2024-25: 42664+10%) Budget proposed for 100% of beneficiaries: Rs.995.76Lakhs (42664 beneficiaries X Rs.2121.80/-scan) Expenditure reported in 104% in 2022-23</p>
181.3.1.4	New born screening- Inborn error of metabolism	Per kit	450	0.00		0.00	4500	20.25	<p>The Screening kit was procured as per previous year plan which will be utilized for screening during 2024-25. So there is no budget proposed in 2024-25. The activity will continue. Screening of Inborn Error of Metabolism of New Born at Biochemistry Department of SCB MC&H on Pilot basis: i). Screening of Inborn Error of Metabolism (IEM) of new born is started on pilot basis at the Department of Biochemistry, SCB MC&H, Cuttack . Initially screening of Congenital Hypothyroidism, CAH and G6PD deficiency is undertaken for inborn at O&G ward of SCB MC&H. ii). Already steps have been taken up by the State for screening of Himoglobinopathies of newborn at the Department of Biochemistry, SCB MC&H, Cuttack (Under sickle cell project jointly undertaken with CMC , Vellore) III). Along with screening of Himoglobinopathies, screening of Congenital Hypothyroidism, CAH and G6PD deficiency is undertaken for inborn at O&G ward of SCB MC&H. IV). Annually around 4500 (about 75% of total deliveries of 6000) newborns will be screened for identification of Himoglobinopathies and IEM like Congenital Hypothyroidism, CAH and G6PD deficiencies. V). Treatment facilities for conditions under Himoglobinopathies and IEM like Congenital Hypothyroidism and G6PD deficiency are available in the existing system and early counseling and medicinal advice can prevent mortality and the burden of disability. Progress: IEM screening of New Borns is running as a pilot programme at SCB MC&H, Cuttack. During 2022-23, 1240 new born have been screened out of which, 33 positive cases were identified and under follow up treatment. The IEM screening is conducted after 48 Hours after birth. Screening kit for IEM screening is procured . The programme will be further strengthened in 2024-25 & 2025-26. Proposal for 2025-26: Budgeted for 4500 new born babies @ Rs.450 Per Kit= Rs. 20,25,000/</p>

D. 2.2/4
15/3/2024

S.No.	Scheme/ Activity	Approval 2024-26							
		Unit of Measure	Unit Cost (Rs)	Unit Cost (Rs. Lakhs)	F.Y. 2024-25		F.Y. 2025-26		State's Remarks
					Quantity/ Target	Budget (Rs. Lakhs)	Quantity/ Target	Budget (Rs. Lakhs)	
182	Mobile Medical Units					127.79		132.00	0
182.1	National Mobile Medical Units (MMU)								State Specific 177 Mobile Health Units are operational in the tribal blocks for strengthening door step health care service delivery through State Budget. Hence, no proposal submitted under NHM PIP
182.1.1	Capex			-		-			
182.1.2	Opex			-		-			
182.2	National Mobile Medical Vans (smaller vehicles) and specialised Mobile Medical Units								
182.2.1	Capex								
182.2.2	Opex	Per MHU per annum	15,77,698	15.78	9	127.79	9	132.00	Ongoing Activity: Revised as per NPCC Recommendation Component: NUHM (Earlier proposed under U.2.1.1) Proposal: Mobile Medical Units (MMU) / Mobile Health Units (MHU) for urban areas Status: 9 MHUs are operational in the State in urban areas. (Puri-1, Bhubanesewar-3, Khurda-1, Rourkela-1, Sambalpur-1, Berhampur-1, Cuttack-1) Implemented through NGO partners. vehicles are being through hired mode. Budget proposed as approved last year except cost of HR. which has increased by 5% as Increment. Detail Budget breakup is placed at NUHM Write-up Annexure-5.
183	State specific Programme Interventions and Innovations					1,976.35		1,973.12	
183.1	Tribal RCH: Outreach activities			-		-			Mobile Health Units are engaged (one per each tribal block) to provide out -reach services at village level under State Budget. Hence no new proposal proposed.
183.2	Services for Vulnerable groups			-		-			Local specific initiatives are being taken up with the funding from different sources like DMF & OMBADC. Hence no specific proposal proposed under NHM

D. B. G.
15/8/2024

S.No.	Scheme/ Activity	Approval 2024-26							State's Remarks
		Unit of Measure	Unit Cost (Rs)	Unit Cost (Rs. Lakhs)	F.Y. 2024-25		F.Y. 2025-26		
					Quantity/ Target	Budget (Rs. Lakhs)	Quantity/ Target	Budget (Rs. Lakhs)	
183.3	Device Allowances for HW(F)s for digital reporting	Per ANM	1000	0.01		-			Budget Shifted to RCH-1_Sl.No.16 Ongoing Activity Total ANM - 6688 Rural + 548- Urban = Total 7236 Mobile / Tab / Internet charges per month @ Rs. 1000/- per SC • ANMs are using their mobile for data update in different Apps & portals (ANMOL, NCD, HWC, FPLMIS, IDSP, E ASHA, U WIN, NCD portal etc) • The tablet provided to ANMs during 2018-19 does not support due to low version of Android App. Again having 2 BG RAM, the device performance is poor. • Each ANM to be provided Rs.750/- as device allowance and Rs. 250/- internet charge subject to > 85 % achievement in desired data fields. • The BDMs will validate the achievement % in each portal and approved for release of payment Detail proposal is placed at HSS-7 Other Initiatives write-up Annexure-8 : "Device allowance to ANMs" Budgeted 60% looking into expenditure trend (43% in 2022-23).
183.4	Financial assistance to SC/ST student in KBK, KBK+ & Non-KBK districts for GNM & Bask (N) course	Per Student	24000	0.24	4030	773.76	4030	773.76	Ongoing Activity Budgeted: Only 80% of estimated cost is proposed as 100% of the seats SC/ST category may not be filled and considering the time lag due to processing Detail proposal is placed at HSS-7 Other Initiatives write-up Annexure-9: "Financial assistance to SC/ST student"
183.5	Ancillary Services at Major Public Health Facilities (i.e. FRUs)	Lump sum	200000000	2,000.00		-			Budget Shifted to HSS-9_Sl.No.189 Ongoing Activity: A State Specific Initiative namely NIRMAL is being implemented in the State. The Services under the scheme has been extended from DHH to PHC Level. It is managed by outsourced agencies. Areas of interventions include : • Housekeeping and cleanliness services- • Hospital linen and laundry services- • Security services- • Patient Attendant services- • Gardener Services • Lift Services • Patient Attendant Services Annual Cost Estimate of the project is more than Rs.50000.00 lakhs. The total cost of Ancillary Services at FRUs only is about Rs. 17213.46 Lakhs out of which Rs.2000.00 lakhs has been proposed under NHM and rest to be met out of State Budget. Detail proposal is placed at HSS-7_ Other Initiatives write-up Annexure-10 : "Ancillary Services"

D. B. G.
15/8/2024

S.No.	Scheme/ Activity	Approval 2024-26							State's Remarks
		Unit of Measure	Unit Cost (Rs)	Unit Cost (Rs. Lakhs)	F.Y. 2024-25		F.Y. 2025-26		
					Quantity/ Target	Budget (Rs. Lakhs)	Quantity/ Target	Budget (Rs. Lakhs)	
183.6	Concurrent Capacity building and on the job training of Paramedics								Ongoing Activity Detail proposal is placed at HSS-7 _Other Initiatives_ write-up Annexure-11: " Concurrent Capacity Building_Paramedics"
183.6.1	Bi-annual CME for paramedics at district level	Per District	30000	0.30	60	18.00	60	18.00	
183.6.2	Deployment of paramedics at higher facilities	Per District	1000	0.01	3000	30.00	3000	30.00	
183.7	Management of Rest Shed for Patient attendant								New Activity: Detail proposal is placed at Detail proposal is placed at HSS-7 _Other Initiatives_ write-up Annexure-12: "Managing Rest shed for Patient Attendants" Budgeted 50% as all rest sheds shall be made functional by 3rd quarter of next year.
183.7.1	Rest Shed at DHH	Per DHH	1584000	15.84	32	506.88	32	506.88	
183.7.2	Rest Shed at SDH	Per SDH	660000	6.60	32	211.20	32	211.20	
183.8	Refresher training of Integrated Counselors	Per Batch	1,83,760	1.84	6	11.03	6	11.03	New Activity: Detail proposal is placed at Detail proposal is placed at HSS-7 _Other Initiatives_ write-up Annexure-13 : "Refresher training of Integrated Counselors"
183.9	Proposal on ART & Surrogacy Act 2021	Lumpsum		-	1	11.60	1	7.80	New Activity: Detail proposal is placed at HSS-7 _Other Initiatives_ write-up Annexure-14: "Proposal on ART & Surrogacy Act 2021"
183.10	Balance Amount Kept at State Level	Lumpsum				413.88		414.45	



HSS-7_Other Initiatives_2024-26

Sl. No.	Name of the District	Budget Approved		Total
		2024-25	2025-26	
1	Angul	373.50	419.30	792.81
2	Balasore	569.80	648.07	1217.87
3	Baragarh	148.25	165.51	313.76
4	Bhadrak	231.57	274.22	505.79
5	Bolangir	372.96	411.28	784.24
6	Boudh	155.24	169.28	324.52
7	Cuttack	167.54	197.76	365.29
8	Deogarh	115.04	119.25	234.29
9	Dhenkanal	250.76	274.19	524.96
10	Gajapati	309.41	328.07	637.48
11	Ganjam	476.44	564.84	1041.28
12	Jagatsinghpur	105.90	122.28	228.18
13	Jajpur	205.52	249.28	454.80
14	Jharsuguda	141.05	171.07	312.13
15	Kalahandi	562.40	627.36	1189.76
16	Kandhamal	535.01	581.06	1116.07
17	Kendrapara	195.51	217.31	412.82
18	Keonjhar	446.31	509.27	955.57
19	Khurda	193.70	235.25	428.95
20	Koraput	567.44	627.11	1194.55
21	Malkanagiri	425.64	464.67	890.31
22	Mayurbhanj	820.12	939.53	1759.66
23	Nawarangpur	428.74	460.08	888.82
24	Nayagarh	194.34	233.12	427.46
25	Nuapada	259.29	277.82	537.11
26	Puri	572.83	655.64	1228.47
27	Rayagada	365.51	402.33	767.84
28	Sambalpur	239.99	277.93	517.92
29	Subarnapur	158.25	180.64	338.89
30	Sundargarh	379.83	426.39	806.22
31	Capital Hospital, BBSR	281.25	323.42	604.67
32	RGH, Rourkella	45.39	49.66	95.05
33	SCB MCH, Cuttack	0.00	20.25	20.25
34	MKCG, MCH Berhampur	0.00	0.00	0.00
35	VIMSAR, MCH Burla	0.00	0.00	0.00
36	SVPPGIP, Cuttack	0.00	0.00	0.00
37	Bhubaneswar CHS	44.45	45.85	90.29
38	Cuttack CHS	15.29	15.76	31.05
39	Sambalpur CHS	14.87	15.34	30.21
40	Berhampur CHS	14.87	15.34	30.21
41	Rourkella CHS	15.04	15.51	30.55
58	State	1304.61	1346.47	2651.08
Total		11703.67	13077.51	24781.18

20/11/24



NHM PIP

2024-26

Programme Implementation Plan

HSS-8
Inventory
Management

HSS-8_Inventory Mgt_Odisha

S.No.	Scheme/ Activity	Approval 2024-26							
		Unit of Measure	Unit Cost (Rs)	Unit Cost (Rs. Lakhs)	F.Y. 2024-25		F.Y. 2025-26		State's Remarks
					Quantity/ Target	Budget (Rs. Lakhs)	Quantity/ Target	Budget (Rs. Lakhs)	
	Total Inventory Management					3254.24		2283.68	
184	Biomedical Equipment Management System and AERB					3254.24		2283.68	
184.1	Comprehensive Bio-Medical Equipment Maintenance Programme	Lumpsum	325424000	3254.24	1	3254.24	1	2283.68	Details of Calculation is at BMMP Annexure


 15/8/2024

Biomedical Equipment Management and Maintenance Programme				
1	Date of initializing BMMP agreement/contract [To be filled in case of PPP]	Budget 2024-25	Budget 2025-26	Remarks
2	Year of Assessments	2024-25	2025-26	
3	Total asset value	Rs. 51114.42 Lakhs	Rs.56225.86 Lakhs	Rs.85508.00 Lakhs including MCH
4	Total asset in numbers	50154	50154	64013 including MCH
5	Quoted percentage for BMMP (%) [To be filled in case of PPP]	8.55% (including GST)	New rate to be Derived (Approx 6% based on the other state reference)	
6	Contract value (incl.GST and escalation) [To be filled in case of PPP]	Rs.3254.24 Lakhs	Rs.2283.68 lakhs	Budget including MCH: Budget for 2024-25: Rs.5628.18 Lakhs Budget for 2025-26: Rs. 3949.60 Lakhs
7	Total PHC under BMMP /Total PHC functional in State	1306	1306	
8	Total CHC under BMMP /Total CHC functional in State	377	377	
9	Total SDH under BMMP /Total SDH functional in State	32	32	
10	Total DH under BMMP /Total DH functional in State	32	32	
11	Total number of other facilities under BMMP /Total other facilities functional in State	5	5	
12	Any government medical college under BMMP, if so asset in terms of value and numbers	7	7	
13	Annual performance evaluation conducted and Report	NA	NA	
14	Penalty and deduction of performance bank guarantee (for non compliance against agreement) [To be filled in case of PPP]	NA	NA	
15	Asset value of equipment proposed under beyond economical for repair (for condemnation)	NA	NA	
16	Toll free number & Dashboard link (with username and password) [To be filled in case of PPP]			
17	Equipment under warranty/AMC/CMC (in numbers)	4641	Another 20% to be increased as a Rate Contract tender is in process.	
18	Equipment under warranty/AMC/CMC (asset value in Rs)	1,48,19,65,253	Another 20% to be increased as a Rate Contract tender is in process.	

D. B. Singh
15/8/2024



NHM PIP

2024-26

Programme Implementation Plan

HSS-9
HRH

HSS-9_HRH_Odisha

S.No.	Scheme/ Activity	Approval 2024-26							State's Remarks
		Unit of Measure	Unit Cost (Rs)	Unit Cost (Rs. Lakhs)	F.Y. 2024-25		F.Y. 2025-26		
					Quantity/ Target	Budget (Rs. Lakhs)	Quantity/ Target	Budget (Rs. Lakhs)	
	Total HRH					73,870.76		85,618.53	
185	Remuneration for all NHM HR					56,036.24		64,754.39	Ongoing Activity Details calculation at HR writeup Annexure
185.1	Remuneration of Service Delivery HR	Lumpsum		0.00	1	38,015.00	1	45,834.00	
185.2	EPF of Service Delivery HR	Lumpsum		0.00	1	625.73	1	645.04	
185.3	Remuneration of Programme Management HR	Lumpsum		0.00	1	16,983.44	1	17,863.04	
185.4	EPF of Programme Management HR	Lumpsum		0.00	1	412.07	1	412.31	
185.5	Balance Amount Kept at State Level	Lumpsum		0.00					
186	Incentives(Allowance, Incentives, staff welfare fund)					509.37		509.37	
186.1	Incentives and Allowances								
186.1.1	Performance based Incentive to LSAS & EmOC trained Doctors								Division: Maternal Health Total LSAS trained doctors in the system: 175 LSAS trained doctors posted at FRUs: 73 Total EMOC trained doctors in the system: 38 EMOC trained doctors posted at FRUs: 17
186.1.2	Incentivisation of LSAS Doctors	Lumpsum	2196000	21.96	1	21.96	1	21.96	70% expected to quality as per norms (at least 2 CS per month) and eligible to get @3000 per month (70% of 73 doctors posted in FRUs=51). Budget : 51 * @3000 * 12= Rs.18.36 lakhs 30% expected to quality for additional @2000 incentive per month ; 30% of 51 = 15 persons eligible for Rs.2000. Budget : 15* Rs.2000 * 12 =3.60 lakhs TOTAL : Rs.21.96 lakhs
186.1.3	Incentivisation of EMoC Doctors	Lumpsum	528000	5.28	1	5.28	1	5.28	70% expected to quality as per norms (at least 2 CS per month) and eligible to get @3000 per month (70% of 17 doctors posted in FRUs=12). Budget : 12 * @3000 * 12= Rs.4.32 lakhs 30% expected to quality for additional @2000 incentive per month ; 30% of 12 = 4 persons eligible for Rs.2000. Budget : 4 * Rs.2000 * 12 = 0.96 lakhs TOTAL : Rs.5.28 lakhs
186.1.4	Pregnant women line listed & treated for severe anemia			-		-			Budget dropped
186.1.5	Pregnant women line listed & treated for high risk pregnancies			-		-			Budget dropped

D. B. S.
15/3/2024

S.No.	Scheme/ Activity	Unit of Measure	Unit Cost (Rs)	Unit Cost (Rs. Lakhs)	F.Y. 2024-25		F.Y. 2025-26		State's Remarks
					Quantity/ Target	Budget (Rs. Lakhs)	Quantity/ Target	Budget (Rs. Lakhs)	
186.1.6	Home deliveries attended by SBA trained ANM			-		-			Budget dropped
186.1.7	Institutional deliveries at SCs designated as delivery points (DP) conducting >5* deliveries/month			-		-			Budget dropped
186.1.8	Institutional deliveries at APHCS/PHCs designated as delivery points (DP) conducting >15* deliveries/month			-		-			Budget dropped
186.1.9	Institutional deliveries at CHCs(Non FRU) conducting 50* deliveries/month			-		-			Budget dropped
186.1.10	C-sections per month at Sub district CHC/ FRUs.	Per case	3000	0.03	3384	81.22	3384	81.22	Ongoing Activity: Davison MH Provision is for FRU-SDH and CHC in 10 Aspirational districts Total number of FRU-SDH and CHC in 10 Ads - 14 Total Num of del. (Aprl -to March 23)- 16781 Exp del for 12 months- 24732 Exp C Section up to 12 months- 3676 Avg CS per month-306 Monthly max. Limit for incentivisation (C section up to 20% of Normal del)-352 Case load for incentivization for 12 months (Monthly maximum limit as per norm from 6th CS onwards)-3384 Budgeted 80% as per expenditure trend
186.1.11	C-sections per month at District Hospital FRUs	Per case	3000	0.03	5340	128.16	5340	128.16	Ongoing Activity: Division MH Provision is for FRU-DHH in 10 Aspirational districts Total number of DHH-10 nos Total Num of del. (Aprl -to march 2023) - 46776 Exp del for 12 months- 46776 Exp C Section up to 12 months- 13990 Avg CS per month- 1167 Monthly max. Limit for incentivisation (C section up to 20% of Normal del)- 545 Case load for incentivization for 12 months (Monthly maximum limit as per norm from 11th CS onwards)- 5340 Budgeted 80% as per expenditure trend
186.1.12	Special incentive to service providers of SNCU for quality service delivery	Per unit							Not Approved
186.1.13	For 12 bedded SNCUs	Per Unit	30,000	0.30		0.00		0.00	
186.1.14	For 24 bedded SNCUs	Per Unit	35,000	0.35		0.00		0.00	
186.1.15	For 36 bedded SNCUs	Per Unit	40,000	0.40		0.00		0.00	
186.1.16	For 72 bedded SNCUs	Per Unit	55,000	0.55		0.00		0.00	

D. B. G.
15/3/2024

S.No.	Scheme/ Activity	Unit of Measure	Unit Cost (Rs)	Unit Cost (Rs. Lakhs)	F.Y. 2024-25		F.Y. 2025-26		State's Remarks
					Quantity/ Target	Budget (Rs. Lakhs)	Quantity/ Target	Budget (Rs. Lakhs)	
186.1.17	Honorarium for Specialists	Per visit	10000	0.10	100	10.00	100	10.00	Ongoing Activity: Division RBSK Budget Proposed as per last year's approval Strengthening of universal Eye Screening under RBSK at District Hospitals: Background: For ensuring universal eye screening as per RBSK mandate (including RoP) experts will be hired from empanelled Pvt. Hospitals/ Individual specialists. Budget: Rs.10,000 per visit per expert inclusive of all cost X 100 visits= Rs.10.00 lakhs
186.1.18	Award to the Service Provider for FP Services			-		-		-	Ongoing Activity: Division FP Award to the Service Provider 1. Top three best performing service providers for NSV, Female Sterilization Budget: @Rs.10000/- X 6 = Rs.0.60 lakhs 2. Top three ASHAs at district level for Male and Female Sterilization and PPIUCD Budget: @Rs. 1000/- X 9 X 30 = Rs.2.70 lakhs 3. Top three Male Health Workers at District Level for Male Sterilization Budget: @Rs. 1000/- X 3 X 30 =Rs.0.90 lakhs Total Budget: Rs.4.20 lakhs
186.1.18.1	Best performing service providers for NSV, Female Sterilization	Per Award	10000	0.10	6	0.60	6	0.60	
186.1.18.2	Best three ASHAs at district level for Male and Female Sterilization and PPIUCD	Per ASHA	1000	0.01	270	2.70	270	2.70	
186.1.18.3	Best three Male Health Workers at District Level for Male Sterilization	Per HW	1000	0.01	90	0.90	90	0.90	
186.1.19	Incentive to service provider for PPIUCD services	Per Service Provider	150	0.00	98700	148.05	98700	148.05	Ongoing Activity: Division FP Achievement during 2022-23 - 75252 Proposal /Target 2024-25: 141000 (20% of expected delivery 705958) Budget proposed for 2024-25 & 2025-26: 98700 (70% of total target i.e 141000)
186.1.20	Incentive to service provider for PAIUCD Services	Per Service Provider	150	0.00	7000	10.50	7000	10.50	Ongoing Activity: Division FP Achievement during 2022-23: 4959 Target 2024-25: 10000 cases Proposal 2024-25 & 2025-26: 7000 (70% of 10000 cases)
186.1.21	Others (please specify) including Welfare Fund for Staff	Lumpsum		-		-			
186.1.22	NHM Staff Welfare Fund	Lumpsum	10000000	100.00	1	100.00	1	100.00	Ongoing Activity Details at HSS Write-up justification Annexure
187	Remuneration for CHOs					5,779.20		6,420.48	

S.No.	Scheme/ Activity	Unit of Measure	Unit Cost (Rs)	Unit Cost (Rs. Lakhs)	F.Y. 2024-25		F.Y. 2025-26		State's Remarks
					Quantity/ Target	Budget (Rs. Lakhs)	Quantity/ Target	Budget (Rs. Lakhs)	
187.1	Remuneration of CHOs	per month	10000	0.10	6020	5779.20	6688.00	6,420.48	Ongoing Activity: Division CPHC Target 2024-25 : 6020 CHO positions As per the target, 6020 SCs are to be converted as HWCs by 2024-25. Accordingly, State Government has created 6020 post of Nursing Officers on contractual basis under regular Nursing cadre being deployed as CHOs after completion of CPCH training in phased manner. The remuneration of all CHOs is proposed as per State Govt. circular (Remuneration @Rs.10000/- p.m.) under NHM PIP. These Nursing Officers will be inducted into regular cadre after completion of 6 years. Budgeted 80% due to expected vacancies
188	Incentives under CPHC					9,545.95		11,934.29	
188.1	Performance incentive for Mid-level Service Providers								The CHOs' performance is tracked through 28 state customised indicators out of the 6020 SHCs - 4810 CHOs are already in position so they will be eligible to get their incentives for 12 months and the rest 1210 CHOs who are expected to join in FY 24-25 will be eligible for getting 8 months incentive
188.1.1	for Old CHOs	Per month	15000	0.15	4810	6,060.60	6020	8,668.80	As it is a performance linked incentive, budget has been approved for 70% for F.Y. 2024-25 & 80% for 2025-26. Total fund requirement: 4810×15000×12=Rs. 8658.00 Lakhs Fund Approved for 2024-25: Rs. 6060.60 Lakhs (70% of the total requirement) Fund Approved for 2024-25: Rs. 8668.80 Lakhs (80% of the total requirement) Incentive may be given to CHOs as per the actual inposition Status
188.1.2	for New CHOs	Per month	15000	0.15	1210	1,016.40	668	601.20	As it is a performance linked incentive, budget has been approved for 70% for F.Y. 2024-25 & 6 months budget approved for 2025-26. Total fund requirement: 1210×15000×8=Rs. 1452.00 Lakhs Fund Approved for 2024-25: Rs. 1016.40 Lakhs (70% of the total requirement) Fund Approved for 2025-26: Rs. 601.20 Lakhs (6 months budget approved for the total requirement) Incentive may be given to CHOs as per the actual inposition Status



S.No.	Scheme/ Activity	Unit of Measure	Unit Cost (Rs)	Unit Cost (Rs. Lakhs)	F.Y. 2024-25		F.Y. 2025-26		State's Remarks
					Quantity/ Target	Budget (Rs. Lakhs)	Quantity/ Target	Budget (Rs. Lakhs)	
188.2	Team based incentives for Health & Wellness Centres (H&WC - Sub Centre)	Per HWC	36000	0.36	6020	1,517.04	6688	1,685.38	Approval 2024-25 & 2025-26: Team based incentive proposed for 6020 & 6688 for ANM & MPW(M) under SC HWCs which is tracked through state customized 27 indicators Amount of Incentive @ 3,000/- per month per SC as team based incentives to ANM/MPW(M)= $6020 \times 12 \times 0.03 = \text{Rs. } 2167.2 \text{ Lakhs (Budgeted 70\% i.e. Rs.1517.04 lakhs)}$ ANM/MPW(M)= $6688 \times 12 \times 0.03 = \text{Rs. } 2407.68 \text{ Lakhs (Budgeted 70\% i.e. Rs. 1685.38 lakhs)}$ As it is a performance linked incentive, budget has been proposed 70% of the total entitlement.
188.3	Team based incentives for Health & Wellness Centres (PHC-H&WCs)	Per Inst. Per annum	96000	0.96	1296	870.91	1296	870.91	Approval: Team based incentive proposed for 1296 PHC HWCs Proposed incentive: i. MBBS MO @ Rs. 3000/- Per Month x 12 months = Rs. 36000 ii. AYUSH MO @ Rs. 2000/- Per Month x 12 months = Rs. 24000 iii. Paramedics @Rs. 3000/- Per month x 12 months = Rs. 36000 = 36000 + 24000 + 36000 = Rs. 96000 = $96000 \times 1296 = \text{Rs. } 1244.16 \text{ Lakhs}$ Budgeted: As it is a performance linked incentive, budget has been proposed 70% of the total entitlement - Rs. 870.91 Lakhs



S.No.	Scheme/ Activity	Unit of Measure	Unit Cost (Rs)	Unit Cost (Rs. Lakhs)	F.Y. 2024-25		F.Y. 2025-26		State's Remarks
					Quantity/ Target	Budget (Rs. Lakhs)	Quantity/ Target	Budget (Rs. Lakhs)	
188.4	Incentive/honorarium for Yoga instructor	Per HWC	60000	0.60		0.00		0.00	<p>Revised as per NPCC Recommendation Budget Shifted to HSS-1_CPHC, Sl.No. 151</p> <p>Background: This is an ongoing activity as per CPHC mandate. Budget is proposed based on increase in number of operational HWCs. Unit cost remains same. Considering the constraints of availability of trained Yoga teacher 50% of the total budget is proposed. As per GoI conditionality framework upto 10 Yoga sessions in a month will be conducted by a trained Yoga Teacher.</p> <p>Incentive/honorarium for Yoga instructor: @Rs.600 per yoga session</p> <p>For FY 2024-25 Total HWCs - 6020 SHC HWCs +1296 PHC HWCs = 7316 HWCs Budget FY 2024-25: 500 x 10 x 7316x 12 months = Rs.4389.6 lakhs Budget Proposed-50% of total cost- Rs.2194.80 lakhs</p> <p>For FY 2025-26 Total HWCs - 6688 SHC HWCs +1296 PHC HWCs = 7984 HWCs Budget FY 2025-26: 500 x 10 x 7984x 12 months = Rs.4790.4 lakhs Budget Proposed-50% of total cost- Rs.2395.20 lakhs</p> <p>NB:As per the state govt. Notification Yoga instructors are paid Rs.500 for facilitating one yoga session including travel cost, against the GoI norm of Rs. 250; this incentive includes travel expenses borne by the instructor as one instructor has to travel on an avg. 30 KMs to reach the facility. in addition getting yoga teachers in interior rural belts with low incentive is a real challenge.</p>
188.5	Incentive to Physiotherapists	Per Session	750	0.01	10800	81.00	14400	108.00	<p>Ongoing Activity Proposal: Extended physiotherapy sessions for home bound geriatric & other cases</p> <p>Approximately 30% of the home-bound patients may require the physiotherapy services once in a month. Targeted patients 3000</p> <p>Incentive to empanelled Physiotherapists: @Rs.750/- per session x 900 patients x 12 sessions p.a.</p>
189	Costs for HR Recruitment and Outsourcing					2,000.00		2,000.00	

Handwritten signature and date:
15/8/2024

S.No.	Scheme/ Activity	Unit of Measure	Unit Cost (Rs)	Unit Cost (Rs. Lakhs)	F.Y. 2024-25		F.Y. 2025-26		State's Remarks
					Quantity/ Target	Budget (Rs. Lakhs)	Quantity/ Target	Budget (Rs. Lakhs)	
189.1	Ancillary Services at Major Public Health Facilities (i.e. FRUs)	Lumpsum	200000000	2,000.00	1	2,000.00	1	2,000.00	<p>Budget shifted from HSS-7, SI.No. 183</p> <p>Ongoing Activity:</p> <p>A State Specific Initiative namely NIRMAL is being implemented in the State. The Services under the scheme has been extended from DHH to PHC Level. It is managed by outsourced agencies.</p> <p>Areas of interventions include :</p> <ul style="list-style-type: none"> • Housekeeping and cleanliness services- • Hospital linen and laundry services- • Security services- • Patient Attendant services- • Gardener Services • Lift Services • Patient Attendant Services <p>Annual Cost Estimate of the project is more than Rs.50000.00 lakhs. The total cost of Ancillary Services at FRUs only is about Rs. 17213.46 Lakhs out of which Rs.2000.00 lakhs has been proposed under NHM and rest to be met out of State Budget.</p> <p>Detail proposal is placed at HSS-7_ Other Initiatives write-up Annexure-10 : "Ancillary Services"</p>
190	Human Resource Information Systems (HRIS)					-		-	Not proposed, provisioned in previous years

D. B. G.
15/8/2024

HSS-9_HRH_2024-26

Sl. No.	Name of the District	Budget Approved		Total
		2024-25	2025-26	
1	Angul	1497.85	1757.13	3254.99
2	Balasore	2141.60	2639.17	4780.77
3	Baragarh	1793.65	2132.38	3926.03
4	Bhadrak	1448.52	1699.62	3148.14
5	Bolangir	2200.82	2602.75	4803.56
6	Boudh	782.73	909.12	1691.85
7	Cuttack	2335.72	2796.89	5132.61
8	Deogarh	667.86	751.85	1419.71
9	Dhenkanal	1453.53	1751.82	3205.35
10	Gajapati	1217.96	1407.06	2625.02
11	Ganjam	3396.59	4135.54	7532.13
12	Jagatsinghpur	1415.12	1680.39	3095.51
13	Jajpur	1831.64	2218.96	4050.60
14	Jharsuguda	953.54	1073.47	2027.01
15	Kalahandi	2058.62	2418.49	4477.11
16	Kandhamal	1792.96	2088.31	3881.27
17	Kendrapara	1598.55	1911.80	3510.35
18	Keonjhar	2330.90	2770.55	5101.45
19	Khurda	1840.63	2191.23	4031.86
20	Koraput	2300.86	2713.57	5014.44
21	Malkanagiri	1358.42	1602.58	2961.00
22	Mayurbhanj	3687.73	4427.24	8114.96
23	Nawarangpur	1941.42	2306.08	4247.50
24	Nayagarh	1420.18	1670.75	3090.93
25	Nuapada	1095.16	1260.67	2355.83
26	Puri	1866.95	2219.19	4086.14
27	Rayagada	1848.65	2154.91	4003.56
28	Sambalpur	1613.40	1880.17	3493.57
29	Subarnapur	1061.36	1214.99	2276.35
30	Sundargarh	2738.97	3271.36	6010.32
31	Capital Hospital, BBSR	361.77	383.60	745.37
32	RGH, Rourkella	302.25	314.39	616.64
33	SCB MCH, Cuttack	198.19	233.69	431.88
34	MKCG, MCH Berhampur	183.56	297.44	481.00
35	VIMSAR, MCH Burla	286.37	318.81	605.18
36	SVPPGIP, Cuttack	110.41	172.53	282.94
37	Bhubaneswar CHS	12.91	33.13	46.04
38	Cuttack CHS	12.91	23.33	36.24
39	Sambalpur CHS	12.91	13.54	26.44
40	Berhampur CHS	12.91	13.54	26.44
41	Rourkella CHS	12.91	18.44	31.34
42	FM MCH, Balasore	20.22	21.19	41.41
43	BB MCH, Bolangir	11.30	11.84	23.14
44	SLN MCH, Koraput	78.12	81.79	159.91
45	PRM MCH, Mayurbhanj	20.49	47.83	68.33
46	SJ MCH, Puri	20.49	21.47	41.96
47	AHRCC, Cuttack	8.10	8.49	16.59
48	MHI, Cuttack	0.00	0.00	0.00
49	DD, MCH, Keonjhar	9.27	11.84	21.11
50	GMCH, Sundargarh	2.56	11.84	14.40
51	SCB Dental, Cuttack	0.00	0.00	0.00
52	MCH Kalahandi	9.46	12.03	21.49
53	MCH Talcher, Angul	0.00	7.04	7.04
54	MCH Jajpur	9.46	9.91	19.37
55	MCH Kandhamal	9.27	9.72	18.99
56	PGIMER, Capt. Hospital, BBSR	0.00	2.12	2.12
57	State	18473.03	19880.92	38353.95
Total		73870.76	85618.52	159489.28

20/11/24

HSS-9_HRH_2024-26

Sl. No.	Name of the District	Budget Approved under SD			Budget Approved under PM			EPF Calculation for SD		EPF Calculation for PM	
		2024-25	2025-26	Total	2024-25	2025-26	Total	2024-25	2025-26	2024-25	2025-26
1	Angul	699.51	883.89	1583.40	440.91	462.95	903.86	11.51	12.44	10.70	10.69
2	Balasore	1102.75	1461.76	2564.51	521.80	547.90	1069.70	18.15	20.57	12.66	12.65
3	Baragarh	890.77	1146.34	2037.11	489.64	514.13	1003.77	14.66	16.13	11.88	11.87
4	Bhadrak	741.52	914.99	1656.52	351.67	369.25	720.92	12.21	12.88	8.53	8.52
5	Bolangir	1120.42	1402.91	2523.33	583.85	612.27	1196.12	18.44	19.74	14.17	14.13
6	Boudh	358.33	445.40	803.73	289.57	303.68	593.25	5.90	6.27	7.03	7.01
7	Cuttack	1163.79	1463.28	2627.07	601.01	631.07	1232.08	19.16	20.59	14.58	14.57
8	Deogarh	291.71	348.99	640.70	275.28	289.05	564.33	4.80	4.91	6.68	6.67
9	Dhenkanal	686.34	894.40	1580.73	422.18	445.82	867.99	11.30	12.59	10.24	10.29
10	Gajapati	600.60	721.04	1321.64	362.33	382.48	744.81	9.89	10.15	8.79	8.83
11	Ganjam	1767.53	2315.00	4082.53	796.31	836.13	1632.44	29.09	32.58	19.32	19.30
12	Jagatsinghpur	716.68	880.98	1597.66	357.94	375.83	733.77	11.80	12.40	8.68	8.67
13	Jajpur	923.22	1198.16	2121.37	428.71	450.15	878.86	15.20	16.86	10.40	10.39
14	Jharsuguda	477.59	561.81	1039.40	319.36	335.33	654.69	7.86	7.91	7.75	7.74
15	Kalahandi	989.12	1245.79	2234.92	574.10	602.06	1176.15	16.28	17.53	13.93	13.90
16	Kandhamal	882.56	1097.97	1980.53	550.58	579.90	1130.48	14.53	15.45	13.36	13.39
17	Kendrapara	812.15	1003.59	1815.75	387.55	406.93	794.49	13.37	14.12	9.40	9.39
18	Keonjhar	1139.15	1438.01	2577.16	556.35	584.16	1140.51	18.75	20.24	13.50	13.48
19	Khurda	966.14	1224.19	2190.33	461.47	484.54	946.01	15.90	17.23	11.20	11.18
20	Koraput	1152.66	1419.50	2572.16	604.96	634.42	1239.38	18.97	19.98	14.68	14.64
21	Malkanagiri	665.71	815.93	1481.64	395.41	417.17	812.58	10.96	11.48	9.59	9.63
22	Mayurbhanj	1864.63	2349.52	4214.15	830.30	871.82	1702.12	30.69	33.07	20.15	20.12
23	Nawarangpur	942.15	1152.24	2094.39	481.17	507.11	988.28	15.51	16.22	11.67	11.70
24	Nayagarh	710.65	876.51	1587.16	393.33	412.99	806.32	11.70	12.34	9.54	9.53
25	Nuapada	512.18	626.84	1139.01	350.97	370.59	721.55	8.43	8.82	8.52	8.55
26	Puri	933.12	1176.69	2109.80	485.69	509.97	995.66	15.36	16.56	11.78	11.77
27	Rayagada	904.99	1115.52	2020.51	483.35	509.39	992.74	14.90	15.70	11.73	11.76
28	Sambalpur	800.69	997.49	1798.18	460.08	483.09	943.17	13.18	14.04	11.16	11.15
29	Subarnapur	510.44	616.60	1127.04	354.54	371.80	726.34	8.40	8.68	8.60	8.58
30	Sundargarh	1396.29	1748.69	3144.98	670.43	703.95	1374.38	22.98	24.61	16.27	16.25
31	Capital Hospital, BBSR	284.99	303.77	588.76	69.31	72.78	142.08	4.69	4.28	1.68	1.68
32	RGH, Rourkella	199.99	210.13	410.12	46.64	48.97	95.61	3.29	2.96	1.13	1.13
33	SCB MCH, Cuttack	77.99	107.94	185.93	116.10	121.42	237.53	1.28	1.52	2.82	2.80
34	MKCG, MCH Berhampur	70.73	178.32	249.05	109.02	113.98	223.00	1.16	2.51	2.65	2.63
35	VIMSAR, MCH Burla	95.64	119.23	214.87	184.68	193.43	378.11	1.57	1.68	4.48	4.46
36	SVPPGIP, Cuttack	88.87	149.42	238.29	18.53	19.45	37.98	1.46	2.10	0.45	0.45
37	Bhubaneswar CHS	6.43	26.08	32.51	6.22	6.53	12.76	0.11	0.37	0.15	0.15
38	Cuttack CHS	6.43	16.42	22.85	6.22	6.53	12.76	0.11	0.23	0.15	0.15

D. B. S.
15/8/2024

Sl. No.	Name of the District	Budget Approved under SD			Budget Approved under PM			EPF Calculation for SD		EPF Calculation for PM	
		2024-25	2025-26	Total	2024-25	2025-26	Total	2024-25	2025-26	2024-25	2025-26
39	Sambalpur CHS	6.43	6.76	13.18	6.22	6.53	12.76	0.11	0.10	0.15	0.15
40	Berhampur CHS	6.43	6.76	13.18	6.22	6.53	12.76	0.11	0.10	0.15	0.15
41	Rourkella CHS	6.43	11.59	18.01	6.22	6.53	12.76	0.11	0.16	0.15	0.15
42	FM MCH, Balasore	13.28	13.95	27.24	6.56	6.88	13.44	0.22	0.20	0.16	0.16
43	BB MCH, Bolangir	4.51	4.73	9.24	6.56	6.88	13.44	0.07	0.07	0.16	0.16
44	SLN MCH, Koraput	62.31	65.38	127.69	14.43	15.14	29.57	1.03	0.92	0.35	0.35
45	PRM MCH, Mayurbhanj	13.55	40.23	53.78	6.56	6.88	13.44	0.22	0.57	0.16	0.16
46	SJ MCH, Puri	13.55	14.22	27.78	6.56	6.88	13.44	0.22	0.20	0.16	0.16
47	AHRCC, Cuttack	7.97	8.37	16.34	0.00	0.00	0.00	0.13	0.12	0.00	0.00
48	MHI, Cuttack	0.00	0.00	0.00	0.00	0.00	0.00	0.00	0.00	0.00	0.00
49	DD, MCH, Keonjhar	2.52	4.73	7.25	6.56	6.88	13.44	0.04	0.07	0.16	0.16
50	GMCH, Sundargarh	2.52	4.73	7.25	0.00	6.88	6.88	0.04	0.07	0.00	0.16
51	SCB Dental, Cuttack	0.00	0.00	0.00	0.00	0.00	0.00	0.00	0.00	0.00	0.00
52	MCH Kalahandi	2.52	4.73	7.25	6.74	7.07	13.81	0.04	0.07	0.16	0.16
53	MCH Talcher, Angul	0.00	0.00	0.00	0.00	6.88	6.88	0.00	0.00	0.00	0.16
54	MCH Jajpur	2.52	2.64	5.16	6.74	7.07	13.81	0.04	0.04	0.16	0.16
55	MCH Kandhmal	2.52	2.64	5.16	6.56	6.88	13.44	0.04	0.04	0.16	0.16
56	PGIMER, Capital Hospital, Bhubaneswar	0.00	2.09	2.09	0.00	0.00	0.00	0.00	0.03	0.00	0.00
57	AIIMS, Bhubaneswar	0.00	0.00	0.00	0.00	0.00	0.00	0.00	0.00	0.00	0.00
58	State	10313.51	10985.11	21298.62	2059.98	2170.04	4230.03	169.76	154.60	49.98	50.09
Total		38015.00	45834.01	83849.01	16983.44	17863.03	34846.47	625.73	645.04	412.07	412.31

D. B. G.
15/8/2024

Details of Service Delivery HR Approved in NHM PIP 2024-25

Category	Pool	Position Name	Positions Approved in FY 23-24	Base salary Approved in 2023-24	New / Dropped Positions Approved in FY 24-25	Total Positions Approved in FY 24-25	Base salary Approved in PIP 2024-25 (5% increment on base 23-24)	PI (25%)	KBK Incentive	Total salary p.m.	No of months salary Approved	Total Budget (Rs. In Lakhs)
SD	RCH	ANM - Sub Centres	1049	17404		1049	18274	4569	0	22843	12	2693.21
SD	RCH	Staff Nurse - Day Care Center (Hemoglobinopathy)	6	20949		6	21996	5499	0	27495	12	19.80
SD	RCH	Staff Nurse - All Facilities	1562	20949		1562	21996	5499	0	27495	12	5153.66
SD	RCH	Staff Nurse - MNCU (140 positions dropped from this head as MNCU could not be established but added 30 positions for 3 MNCUs proposed in the current year at 8.1.9.3)	140	20949	-140	0	21996	5499	0	27495	12	0.00
SD	NPCDCS	Staff Nurse - NPCDCS	12	20949		12	21996	5499	0	27495	12	39.59
SD	NPCDCS	GNNMs	1	20949		1	21996	5499	0	27495	12	3.30
SD	NPHCE	Nurses	48	20949		48	21996	5499	0	27495	12	158.37
SD	RCH	Addl. HR pool (SN) for critical care units - KMC/PICU/Paediatric HDU/Others	488	20949		488	21996	5499	0	27495	12	1610.11
SD	NMHP	Psychiatric Nurse	32	24406		32	25626	6407	0	32033	12	123.01
SD	NMHP	Community Nurse/ Supervisor redesignated as Community Supervisor	32	24406		32	25626	6407	0	32033	12	123.01
SD	RCH	Lab technicians - All Facilities for Integrated Lab 39 LT shifted from LT under NTEP, 20 from IDSP, 3 from Day Care Center, 3 from NPPCF, 1 from NPCDCS, 15 from Sick cell, 500 for PHC HWCs without LTs	608	17967		608	18865	4716	0	23581	12	1614.90
SD	IDSP	Lab technician 20 LT shifted to LT at all facilities	0	17967		0	18865	4716	0	23581	12	0.00
SD	NTEP	Lab technician (for MCHs) - 39 LT shifted to LT at all facilities	12	17967		12	18865	4716	0	23581	12	31.87
SD	NTEP	Lab Technicians-ATD&TC, Cuttack	3	17967		3	18865	4716	0	23581	12	7.97
SD	NTEP	Lab Technicians- C&DST Lab	2	17967		2	18865	4716	0	23581	12	5.31
SD	NTEP	CBNAAT Technician	4	17967		4	18865	4716	0	23581	12	11.32
SD	MFP	CLMC Technician	3	16864		3	17707	4427	0	22134	12	7.97
SD	MFP	LT - Day Care Center (Hemoglobinopathy) 3 LT shifted to LT at all facilities	0	17967		0	18865	4716	0	23581	12	0.00
SD	MFP	LT - At RTPCR lab	60	17967		60	18865	4716	0	23581	12	159.36
SD	NPPCF	Lab technician 3 LT shifted to LT at all facilities	0	17967		0	18865	4716	0	23581	12	0.00
SD	NIDDCP	Lab technician	1	17967		1	18865	4716	0	23581	12	2.66
SD	NPCDCS	Lab technician 1 LT shifted to LT at all facilities	0	17967		0	18865	4716	0	23581	12	0.00
SD	RCH	LT - Sick cell in district unit 15 LT shifted to LT at all facilities	0	17967		0	18865	4716	0	23581	12	0.00
SD	RCH	LT - CoE VSS Burla	0	17967		0	18865	4716	0	23581	12	0.00
SD	RCH	LT - PHC HWC 500 LT shifted to LT at all facilities	0	17967		0	18865	4716	0	23581	12	0.00
SD	NVBDCP	LT (For Central Lab)				0	0	0	0	0	12	0.00
SD	MFP	Technician for MGPS Manifold, PSA and LMO	238	16864		238	17707	4427	0	22134	12	632.15
SD	NTEP	Sr LT C&DST Lab	1	33918		1	35614	8904	0	44518	12	5.34
SD	NTEP	Sr. Lab Technicians - IRL	2	33918		2	35614	8904	0	44518	12	10.68
SD	NPCDCS	Cath lab technician	3	17967		3	18865	4716	0	23581	12	8.49
SD	HSS	Pharmacist-Sick cell	1	17967		1	18865	4716	0	23581	12	2.66
SD	NPCDCS	Pharmacist-NPCDCS	4	17967		4	18865	4716	0	23581	12	10.62
SD	NTEP	Pharmacist - SDS	1	33918		1	35614	8904	0	44518	12	5.34

13643.37


 15/3/2024

Category	Pool	Position Name	Positions Approved in FY 23-24	Base salary Approved in 2023-24	New / Dropped Positions Approved in FY 24-25	Total Positions Approved in FY 24-25	Base salary Approved in PIP 2024-25 (5% increment on base 23-24)	PI (25%)	KBK Incentive	Total salary p.m.	No of months salary Approved	Total Budget (Rs. In Lakhs)
SD	Intergated (NPCDCS/ NPCHE/ NLEP)	Physiotherapist	187	38927		187	40873	10218	0	51091	12	1146.48
SD	Intergated (NPCDCS/ NPCHE/ NLEP)	Physiotechnicians	13	27445		13	28817	7204	0	36021	12	56.19
SD	NPHCE	Consultant Medicine (KBK)	5	96489		5	101313	25328	10000	136641	12	81.98
SD	NPCB & VI	Ophthalmic Surgeon (KBK)	3	96489		3	101313	25328	10000	136641	12	49.19
SD	NTEP	Microbiologist, CDST (MD in Microbiology)	1	105000		1	110250	27563	0	137813	12	16.54
SD	NTEP	Microbiologist - IRL (MD in Microbiology)	2	105000		2	110250	27563	0	137813	12	33.08
SD	NPCDCS	Cardiologist	1			1	0	0	0	160000	12	19.20
SD	MFP	MO -Day Care Center (Hemoglobinopathy)	1	77190		1	81050	20263	10000	111313	12	13.36
SD	MFP	MO -Day Care Center (Hemoglobinopathy)	2	77190		2	81050	20263	0	101313	12	24.32
SD	RCH	Medical Officers - DH	0	0		0	0	0	0	0	12	0.00
SD	RCH	Medical Officers - DH	0	0		0	0	0	0	0	12	0.00
SD	RCH	Medical Officers - Other	0	0		0	0	0	0	0	12	0.00
SD	NMHP	Programme Officer/Trained Medical officers	1	77190		1	81050	20263	10000	111313	12	13.36
SD	NMHP	Programme Officer/Trained Medical officers	2	77190		2	81050	20263	0	101313	12	24.32
SD	NPCDCS	Doctor	20	77190		20	81050	20263	0	101313	12	243.15
SD	NPCDCS	Doctor	7	77190		7	81050	20263	10000	111313	12	93.50
SD	Hep C	Medical Officer	1	77190		1	81050	20263	10000	111313	12	13.36
SD	NMHP	Psychiatrist	1	74296		1	78011	19503		97514	12	11.70
SD	RCH	Doctor (Asst. surgeon): Sick Cell	2	74296		2	78011	19503	0	97514	12	23.40
SD	NTEP	Medical Officers DTC / Sr. MO-DRTB Centre	14	74296		14	78011	19503	0	97514	12	163.82
SD	NTEP	Medical Officers DTC / Sr. MO-DRTB Centre	3	74296		3	78011	19503	3000	100514	12	36.19
SD	MFP	Medical Officer, AYUSH (Co-locational facility)	412	33080		412	34734	8684	4000	47418	12	2344.35
SD	MFP	Medical Officer, AYUSH (Co-locational facility)	1073	33080		1073	34734	8684	0	43418	12	5590.50
SSF	MFP	Multipurpose worker (Masseur)	4	12216		4	12827	3207	0	16034	12	7.70
SD	RCH	Medical Officer, AYUSH (RBSK)	408	33080		408	34734	8684	4000	47418	12	2321.59
SD	RCH	Medical Officer, AYUSH (RBSK)	864	33080		864	34734	8684	0	43418	12	4501.58
SD	RCH	ANM (RBSK)	636	17404		636	18274	4569	0	22843	12	1743.38
SD	RCH	Pharmacist (RBSK)	636	17967		636	18865	4716	0	23581	12	1799.70
SD	RCH	Pediatricians	21	96489		21	101313	25328	0	126641	12	319.14
SD	RCH	Pediatricians	11	96489		11	101313	25328	10000	136641	12	180.37
SD	RCH	Medical Officers, MBBS	21	77190		21	81050	20263	0	101313	12	255.31
SD	RCH	Medical Officers, MBBS	11	77190		11	81050	20263	10000	111313	12	146.93
SD	RCH	Medical Officers, Dental	32	52008		32	54608	13652	0	68260	12	262.12
SD	RCH	Staff Nurse-DEIC	32	20949		32	21996	5499	0	27495	12	105.58
SD	RCH	Physiotherapist	21	38927		21	40873	10218	0	51091	12	128.75
SD	RCH	Physiotherapist	11	38927		11	40873	10218	1000	52091	12	68.76
SD	RCH	Occupational Therapist	6	38927		6	40873	10218		51091	12	36.79
SD	RCH	Occupational Therapist (KBK)	1	38927		1	40873	10218	1000	52091	12	6.25
SD	RCH	Audiologist & speech therapist	21	38927		21	40873	10218	0	51091	12	128.75
SD	RCH	Audiologist & speech therapist	14	38927		14	40873	10218	1000	52091	12	87.51
SD	RCH	Psychologist	21	25572		21	26851	6713	0	33564	12	84.58
SD	RCH	Psychologist	11	25572		11	26851	6713	1000	34564	12	45.62
SD	RCH	Optometrist	21	20688		21	21722	5431	0	27153	12	68.43

D. B. S.
15/3/2024

Category	Pool	Position Name	Positions Approved in FY 23-24	Base salary Approved in 2023-24	New / Dropped Positions Approved in FY 24-25	Total Positions Approved in FY 24-25	Base salary Approved in PIP 2024-25 (5% increment on base 23-24)	PI (25%)	KBK Incentive	Total salary p.m.	No of months salary Approved	Total Budget (Rs. In Lakhs)
SD	RCH	Optometrist	11	20688		11	21722	5431	1000	28153	12	37.16
SD	RCH	Early interventionist cum special educator	21	25572		21	26851	6713	0	33564	12	84.58
SD	RCH	Early interventionist cum special educator	11	25572		11	26851	6713	1000	34564	12	45.62
SD	RCH	Lab technician-DEIC	32	17967		32	18865	4716	0	23581	12	84.99
SD	RCH	Dental technician-DEIC	32	17967		32	18865	4716	0	23581	12	90.55
SSF	RCH	NRC Cook cum caretaker	201	12247		201	12859	3215	0	16074	12	387.70
SD	RCH	NRC Counselors (Medical Social worker)	41	24406		41	25626	6407	0	32033	12	157.60
SD	RCH	NRC Counselors (Medical Social worker)	26	24406		26	25626	6407	1000	33033	12	103.06
SD	RCH	ANM - SNCU/ NBSU/ NRC (For NRC)	272	17404		272	18274	4569	0	22843	12	698.33
SD	RCH	Medical Officers - SNCU- KBK (30 positions dropped as per the existing vaccany)	50	77190	-30	20	81050	20263	10000	111313	12	267.15
SD	RCH	Medical Officers - SNCU - Non KBK (55 positions dropped as per the existing vaccany)	105	77190	-55	50	81050	20263	0	101313	12	607.88
SD	RCH	Staff Nurse - SNCU(650)/ NBSU(180)/ KMC(164)/ MNCU (30 new)	994	20949		994	21996	5499	0	27495	12	3279.60
SD	RCH	SN - CLMC	10	20949		10	21996	5499	0	27495	12	32.99
SD	RCH	ANM - LMU	2	17404		2	18274	4569	0	22843	12	5.13
SD	RCH	Staff Nurse - Obstetric HDU	80	20949		80	21996	5499	0	27495	12	263.95
SD	RCH	Staff Nurse - Hybrid ICU	0	20949		0	21996	5499	0	27495	12	0.00
SD	MFP	Medical Officers (MBBS) - MMU	0	77190		0	81050	20263		101313	12	0.00
SD	MFP	Medical Officers (MBBS) - MMU	0	77190		0	81050	20263		101313	12	0.00
SD	MFP	Staff Nurse - MMU	0	20949		0	21996	5499	0	27495	12	0.00
SD	MFP	Pharmacist - MMU	0	17967		0	18865	4716	0	23581	12	0.00
SD	MFP	Lab technician - MMU	0	17967		0	18865	4716	0	23581	12	0.00
SD	MFP	X-ray technician - MMU	0	16864		0	17707	4427	0	22134	12	0.00
SD	MFP	Driver - MMU	0	16885		0	17729	4432	0	22161	12	0.00
SD	MFP	Mid-level Service Provider - HWC	5400	0		5400	0	0	0	10000	12	6480.00
SD	RCH	RMNCH/ FP Counselors redesignated as Counselor (KBK)	49	24406		49	25626	6407	1000	33033	12	194.23
SD	RCH	RMNCH/ FP Counselors redesignated as Counselor	114	24406		114	25626	6407	0	32033	12	438.21
SD	RCH	Counselor at CoE VSS Burla (1 new for Genetic Counseling Unit)				0	0	0	0	0	12	0.00
SD	NMHP	Clinical Psychologist	21	38927		21	40873	10218	0	51091	12	128.75
SD	NMHP	Clinical Psychologist - KBK	11	38927		11	40873	10218	1000	52091	12	68.76
SD	NMHP	Psychiatric Social worker	21	38927		21	40873	10218	0	51091	12	128.75
SD	NMHP	Psychiatric Social worker - KBK	11	38927		11	40873	10218	1000	52091	12	68.76
SD	IDSP	Microbiologist at district labs	32	59502		32	62477	15619	0	78096	12	299.89
SD	NTEP	Microbiologist at ATD&TC, Cuttack	1	59502		1	62477	15619	0	78096	12	9.37
SD	NTEP	Microbiologist at RTPCR lab	30	59502		30	62477	15619	0	78096	12	281.15
SD	NPHCE	Rehabilitation worker	17	24406		17	25626	6407	0	32033	12	65.35
SD	RCH	Social worker	22	25571		22	26850	6713	0	33563	12	88.61
SD	RCH	Social worker	11	25571		11	26850	6713	1000	34563	12	45.62
SD	NTEP	TBHV- Govt. Medical college 10 positions TBHV shifted from urban areas	17	20688		17	21722	5431	800	27953	12	57.02
SD	NTEP	TBHV - 10 positions TBHV shifted to MCHs	54	20688		54	21722	5431	0	27153	12	175.95
SD	IDSP	Lab Assistant	8	14611		8	15342	3836	0	19178	12	18.41


 15/3/2024

Category	Pool	Position Name	Positions Approved in FY 23-24	Base salary Approved in 2023-24	New / Dropped Positions Approved in FY 24-25	Total Positions Approved in FY 24-25	Base salary Approved in PIP 2024-25 (5% increment on base 23-24)	PI (25%)	KBK Incentive	Total salary p.m.	No of months salary Approved	Total Budget (Rs. In Lakhs)
SSF	IDSP	Lab attendant	8	11235		8	11797	2949	0	14746	12	14.16
SD	NTEP	Lab attendant at ATD&TC, Cuttack	2	11235		2	11797	2949	0	14746	12	3.54
SD	NTEP	Lab attendant at CDST	2	11235		2	11797	2949	0	14746	12	3.54
SD	NPCB & VI	Ophthalmic Assistant	91	20688		91	21722	5431	0	27153	12	296.51
SD	NPCB & VI	Ophthalmic Assistant - KBK	24	20688		24	21722	5431	800	27953	12	80.50
SD	MFP	Doctor, Mobile Blood Collection Van	11	77190		11	81050	20263		101313	12	133.73
SD	RCH	Lab technician, Blood Bank	43	17967		43	18865	4716	0	23581	12	114.21
SD	RCH	Lab technician, Mobile Blood Collection Van	11	17967		11	18865	4716	0	23581	12	31.13
SD	MFP	Counselor cum PRO redesignated as Counselor, Mobile Blood Collection Van	11	24406		11	25626	6407	0	32033	12	42.28
SSF	MFP	Attendant, Mobile Blood Collection Van	11	12216		11	12827	3207	0	16034	12	21.16
SD	NMHP	Case Registry Assistant	21	14611		21	15342	3836	0	19178	12	48.33
SD	NMHP	Case Registry Assistant - KBK	11	14611		11	15342	3836	800	19978	12	26.37
DEO	IDSP	Medical Records Asstt. (KBK) Outsourced staff shall be given remuneration as applicable & contractual staff as per OSHFW society norm.	0	Lumpsum		0					12	0.00
DEO	IDSP	Medical Records Asstt. (District wise detail breakup is at Annexure) Outsourced staff shall be given remuneration as applicable & contractual staff as per OSHFW society norm.	100	Lumpsum		100					12	186.17
SSF	NPHCE	Hospital attendants	32	15625		32	16406	4102	0	20508	12	78.75
SSF	NPHCE	Sanitary attendants	0	0		0	0	0	0	0	12	0.00
SD	NVHCP	Medical Social Worker (Peer Educator) - position dropped	1	24406	-1	0	25626	6407	0	32033	12	0.00
SD	RCH	Doctor (Comprehensive Skill lab)	3	96489		3	101313	25328	10000	136641	12	49.19
SD	RCH	Nurse Trainer (Comprehensive Skill lab)	15	47786		15	50175	12544	0	62719	12	112.89
DEO	RCH	DEO (Comprehensive Skill lab)	3	21365		3	22433	5608	0	28041	12	10.09
		Grand Total	16974		-226	16748				6236558		50685.23
		Budget Approved is 75% of the total estimated cost (However, the estimated budget has been finalised based on the requirement including 3% of rationalisation fund to be deposited in the Treasury)										38015.00



Details of Service Delivery HR Approved in NHM PIP 2025-26

Category	Pool	Position Name	Positions proposed in FY 24-25	Base salary proposed in 2024-25	New / Dropped Positions proposed in FY 25-26	Total Positions proposed in FY 25-26	Base salary Proposed in PIP 2025-26 (5% increment on base 24-25)	PI (25%)	Base salary Proposed in PIP 2024-25 (5% increment on base 23-24)	Total salary p.m.	No of months salary proposed	Total Budget
SD	RCH	ANM - Sub Centres	1049	18274		1049	19188	4797	0	23985	12	2827.89
SD	RCH	Staff Nurse - Day Care Center (Hemoglobinopathy)	6	21996		6	23096	5774	0	28870	12	20.79
SD	RCH	Staff Nurse - All Facilities	1562	21996		1562	23096	5774	0	28870	12	5411.39
SD	RCH	Staff Nurse - MNCU	0	21996		0	23096	5774	0	28870	12	0.00
SD	NPCDCS	Staff Nurse - NPCDCS	12	21996		12	23096	5774	0	28870	12	41.57
SD	NPCDCS	GNMs	1	21996		1	23096	5774	0	28870	12	3.46
SD	NPHCE	Nurses	48	21996		48	23096	5774	0	28870	12	166.29
SD	RCH	Addl. HR pool (SN) for critical care units - KMC/PICU/Paediatric HDU/Others	488	21996		488	23096	5774	0	28870	12	1690.63
SD	NMHP	Psychiatric Nurse	32	25626		32	26907	6727	0	33634	12	129.15
SD	NMHP	Community Supervisor	32	25626		32	26907	6727	0	33634	12	129.15
SD	RCH	Lab technicians - All Facilities for Integrated Lab 39 LT shifted from LT under NTEP, 20 from IDSP, 3 from Day Care Center, 3 from NPPCF, 1 from NPCDCS, 15 from Sickle cell, 500 + 796 new for PHC HWCs without LTs	608	18865	796	1404	19808	4952	0	24760	12	3916.99
SD	IDSP	Lab technician 20 LT shifted to LT at all facilities	0	18865		0	19808	4952	0	24760	12	0.00
SD	NTEP	Lab technician (for MCHs) - 39 LT shifted to LT at all facilities + 5 new	12	18865	5	17	19808	4952	0	24760	12	47.43
SD	NTEP	Lab Technicians-ATD&TC, Cuttack	3	18865		3	19808	4952	0	24760	12	8.37
SD	NTEP	Lab Technicians- C&DST Lab	2	18865		2	19808	4952	0	24760	12	5.58
SD	NTEP	CBNAAT Technician	4	18865		4	19808	4952	0	24760	12	11.88
SD	MFP	CLMC Technician	3	17707		3	18592	4648	0	23240	12	8.37
SD	MFP	LT - Day Care Center (Hemoglobinopathy) 3 LT shifted to LT at all facilities	0	18865		0	19808	4952	0	24760	12	0.00
SD	MFP	LT - At RTPCR lab	60	18865		60	19808	4952	0	24760	12	167.39
SD	NPPCF	Lab technician 3 LT shifted to LT at all facilities	0	18865		0	19808	4952	0	24760	12	0.00
SD	NIDDCP	Lab technician	1	18865		1	19808	4952	0	24760	12	2.79
SD	NPCDCS	Lab technician 1 LT shifted to LT at all facilities	0	18865		0	19808	4952	0	24760	12	0.00
SD	RCH	LT - Sickle cell 15 LT shifted to LT at all facilities	0	18865		0	19808	4952	0	24760	12	0.00
SD	RCH	LT - CoE VSS Burla (3 new LT for Genetic Sequencing Unit & Cord Blood/ PND unit)	0		3	3	19808	4952	0	24760	12	8.37
SD	RCH	LT - PHC HWC 500 LT shifted to LT at all facilities	0	18865		0	19808	4952	0	24760	12	0.00
SD	NVBDCP	LT (For Central Lab) - 4 new	0		4	4	19808	4952	0	24760	12	11.16
SD	MFP	Technician for MGPS Manifold, PSA and LMO	238	17707		238	18592	4648	0	23240	12	663.73
SD	NTEP	Sr LT C&DST Lab - 2 new	1	35614	2	3	37395	9349	0	46744	12	16.83
SD	NTEP	Sr. Lab Technicians - IRL - 1 new	2	35614	1	3	37395	9349	0	46744	12	16.83
SD	NPCDCS	Cath lab technician	3	18865		3	19808	4952	0	24760	12	8.91
SD	HSS	Pharmacist-Sickle cell	1	18865		1	19808	4952	0	24760	12	2.79
SD	NPCDCS	Pharmacist-NPCDCS	4	18865		4	19808	4952	0	24760	12	11.15
SD	NTEP	Pharmacist - SDS	1	35614		1	37395	9349	0	46744	12	5.61

18760.35

D. B. / 15/3/2024

Category	Pool	Position Name	Positions proposed in FY 24-25	Base salary proposed in 2024-25	New / Dropped Positions proposed in FY 25-26	Total Positions proposed in FY 25-26	Base salary Proposed in PIP 2025-26 (5% increment on base 24-25)	PI (25%)	Base salary Proposed in PIP 2024-25 (5% increment on base 23-24)	Total salary p.m.	No of months salary proposed	Total Budget
SD	Intergated (NPCDCS/ NPCHE/ NLEP)	Physiotherapist - 336 new	187	40873	336	523	42917	10729	0	53646	12	3366.82
SD	Intergated (NPCDCS/ NPCHE/ NLEP)	Physiotechnicians	13	28817		13	30258	7565	0	37823	12	59.00
SD	NPHCE	Consultant Medicine (KBK)	5	101313		5	106379	26595	10000	142974	12	85.78
SD	NPCB & VI	Ophthalmic Surgeon (KBK)	3	101313		3	106379	26595	10000	142974	12	51.47
SD	NTEP	Microbiologist, CDST (MD in Microbiology)	1	110250		1	115763	28941	0	144704	12	17.36
SD	NTEP	Microbiologist - IRL (MD in Microbiology)	2	110250		2	115763	28941	0	144704	12	34.73
SD	NPCDCS	Cardiologist	1	0		1	0	0	0	160000	12	19.20
SD	MFP	MO -Day Care Center (Hemoglobinopathy)	1	81050		1	85103	21276	10000	116379	12	13.97
SD	MFP	MO -Day Care Center (Hemoglobinopathy)	2	81050		2	85103	21276	0	106379	12	25.53
SD	RCH	Medical Officers - DH	0	0		0	0	0	0	0	12	0.00
SD	RCH	Medical Officers - DH	0	0		0	0	0	0	0	12	0.00
SD	RCH	Medical Officers - Other	0	0		0	0	0	0	0	12	0.00
SD	NMHP	Programme Officer/Trained Medical officers	1	81050		1	85103	21276	10000	116379	12	13.97
SD	NMHP	Programme Officer/Trained Medical officers	2	81050		2	85103	21276	0	106379	12	25.53
SD	NPCDCS	Doctor	20	81050		20	85103	21276	0	106379	12	255.31
SD	NPCDCS	Doctor	7	81050		7	85103	21276	10000	116379	12	97.76
SD	Hep C	Medical Officer	1	81050		1	85103	21276	10000	116379	12	13.97
SD	NMHP	Psychiatrist	1	78011		1	81912	20478		102390	12	12.29
SD	RCH	Doctor (Asst. surgeon): Sickle Cell	2	78011		2	81912	20478	0	102390	12	24.57
SD	NTEP	Medical Officers DTC / Sr. MO-DRTB Centre	14	78011		14	81912	20478	0	102390	12	172.02
SD	NTEP	Medical Officers DTC / Sr. MO-DRTB Centre	3	78011		3	81912	20478	3000	105390	12	37.94
SD	MFP	Medical Officer, AYUSH (Co-locational facility)	412	34734		412	36471	9118	4000	49589	12	2451.68
SD	MFP	Medical Officer, AYUSH (Co-locational facility)	1073	34734		1073	36471	9118	0	45589	12	5870.04
SSF	MFP	Multipurpose worker (Masseur)	4	12827		4	13468	3367	0	16835	12	8.08
SD	RCH	Medical Officer, AYUSH (RBSK)	408	34734		408	36471	9118	4000	49589	12	2427.88
SD	RCH	Medical Officer, AYUSH (RBSK) - 8 new	864	34734	8	872	36471	9118	0	45589	12	4770.43
SD	RCH	ANM (RBSK) - 4 new	636	18274	4	640	19188	4797	0	23985	12	1842.05
SD	RCH	Pharmacist (RBSK) - 4 new	636	18865	4	640	19808	4952	0	24760	12	1901.57
SD	RCH	Pediatricians	21	101313		21	106379	26595	0	132974	12	335.09
SD	RCH	Pediatricians	11	101313		11	106379	26595	10000	142974	12	188.73
SD	RCH	Medical Officers, MBBS	21	81050		21	85103	21276	0	106379	12	268.08
SD	RCH	Medical Officers, MBBS	11	81050		11	85103	21276	10000	116379	12	153.62
SD	RCH	Medical Officers, Dental	32	54608		32	57338	14335	0	71673	12	275.22
SD	RCH	Staff Nurse-DEIC	32	21996		32	23096	5774	0	28870	12	110.86
SD	RCH	Physiotherapist	21	40873		21	42917	10729	0	53646	12	135.19
SD	RCH	Physiotherapist	11	40873		11	42917	10729	1000	54646	12	72.13
SD	RCH	Occupational Therapist	6	40873		6	42917	10729		53646	12	38.63
SD	RCH	Occupational Therapist (KBK)	1	40873		1	42917	10729	1000	54646	12	6.56
SD	RCH	Audiologist & speech therapist	21	40873		21	42917	10729	0	53646	12	135.19
SD	RCH	Audiologist & speech therapist	14	40873		14	42917	10729	1000	54646	12	91.81

D. B. J.
15/3/2024

Category	Pool	Position Name	Positions proposed in FY 24-25	Base salary proposed in 2024-25	New / Dropped Positions proposed in FY 25-26	Total Positions proposed in FY 25-26	Base salary Proposed in PIP 2025-26 (5% increment on base 24-25)	PI (25%)	Base salary Proposed in PIP 2024-25 (5% increment on base 23-24)	Total salary p.m.	No of months salary proposed	Total Budget
SD	RCH	Psychologist	21	26851		21	28194	7049	0	35243	12	88.81
SD	RCH	Psychologist	11	26851		11	28194	7049	1000	36243	12	47.84
SD	RCH	Optometrist	21	21722		21	22808	5702	0	28510	12	71.85
SD	RCH	Optometrist	11	21722		11	22808	5702	1000	29510	12	38.95
SD	RCH	Early interventionist cum special educator	21	26851		21	28194	7049	0	35243	12	88.81
SD	RCH	Early interventionist cum special educator	11	26851		11	28194	7049	1000	36243	12	47.84
SD	RCH	Lab technician-DEIC	32	18865		32	19808	4952	0	24760	12	89.28
SD	RCH	Dental technician-DEIC	32	18865		32	19808	4952	0	24760	12	95.08
SSF	RCH	NRC Cook cum caretaker	201	12859	2	203	13502	3376	0	16878	12	411.15
SD	RCH	NRC Counselors (Medical Social worker)	41	25626		41	26907	6727	0	33634	12	165.48
SD	RCH	NRC Counselors (Medical Social worker)	26	25626	2	28	26907	6727	1000	34634	12	116.37
SD	RCH	ANM - SNCU/ NBSU/ NRC (For NRC)	272	18274	4	276	19188	4797	0	23985	12	744.04
SD	RCH	Medical Officers - SNCU- KBK	20	81050		20	85103	21276	10000	116379	12	279.31
SD	RCH	Medical Officers - SNCU - Non KBK	50	81050		50	85103	21276	0	106379	12	638.27
SD	RCH	Staff Nurse - SNCU(650 + 70 new)/ NBSU(180 + 108 new)/ KMC(164+ 256 new)/ MNCU (30 new)	994	21996	464	1458	23096	5774	0	28870	12	5051.10
SD	RCH	SN - CLMC	10	21996		10	23096	5774	0	28870	12	34.64
SD	RCH	ANM - LMU - 48 new	2	18274	48	50	19188	4797	0	23985	12	134.79
SD	RCH	Staff Nurse - Obstetric HDU	80	21996		80	23096	5774	0	28870	12	277.15
SD	RCH	Staff Nurse - Hybrid ICU	0	21996		0	23096	5774	0	28870	12	0.00
SD	MFP	Medical Officers (MBBS) - MMU	0	81050		0	85103	21276		106379	12	0.00
SD	MFP	Medical Officers (MBBS) - MMU	0	81050		0	85103	21276		106379	12	0.00
SD	MFP	Staff Nurse - MMU	0	21996		0	23096	5774	0	28870	12	0.00
SD	MFP	Pharmacist - MMU	0	18865		0	19808	4952	0	24760	12	0.00
SD	MFP	Lab technician - MMU	0	18865		0	19808	4952	0	24760	12	0.00
SD	MFP	X-ray technician - MMU	0	17707		0	18592	4648	0	23240	12	0.00
SD	MFP	Driver - MMU	0	17729		0	18615	4654	0	23269	12	0.00
SD	MFP	Mid-level Service Provider - HWC	5400	0		5400	0	0	0	10000	12	6480.00
SD	RCH	RMNCH/ FP Counselors redesignated as Counselor (KBK) - 90 new	49	25626	90	139	26907	6727	1000	34634	12	577.70
SD	RCH	RMNCH/ FP Counselors redesignated as Counselor - 215 new	114	25626	215	329	26907	6727	0	33634	12	1327.87
SD	RCH	Counselor at CoE VSS Burla (for Genetic Counseling Unit) - 1 new	0			0	29249	7312	0	36561	12	0.00
SD	NMHP	Clinical Psychologist	21	40873		21	42917	10729	0	53646	12	135.19
SD	NMHP	Clinical Psychologist - KBK	11	40873		11	42917	10729	1000	54646	12	72.13
SD	NMHP	Psychiatric Social worker	21	40873		21	42917	10729	0	53646	12	135.19
SD	NMHP	Psychiatric Social worker - KBK	11	40873		11	42917	10729	1000	54646	12	72.13
SD	IDSP	Microbiologist at district labs	32	62477		32	65601	16400	0	82001	12	314.88
SD	NTEP	Microbiologist at ATD&TC, Cuttack	1	62477		1	65601	16400	0	82001	12	9.84
SD	NTEP	Microbiologist at RTPCR lab	30	62477		30	65601	16400	0	82001	12	295.20
SD	NPHCE	Rehabilitation worker	17	25626		17	26907	6727	0	33634	12	68.61
SD	RCH	Social worker	22	26850		22	28193	7048	0	35241	12	93.04
SD	RCH	Social worker	11	26850		11	28193	7048	1000	36241	12	47.84
SD	NTEP	TBHV- Govt. Medical college	17	21722		17	22808	5702	800	29310	12	59.79

D. B. S.
15/3/2024

Category	Pool	Position Name	Positions proposed in FY 24-25	Base salary proposed in 2024-25	New / Dropped Positions proposed in FY 25-26	Total Positions proposed in FY 25-26	Base salary Proposed in PIP 2025-26 (5% increment on base 24-25)	PI (25%)	Base salary Proposed in PIP 2024-25 (5% increment on base 23-24)	Total salary p.m.	No of months salary proposed	Total Budget	
SD	NTEP	TBHV	54	21722		54	22808	5702	0	28510	12	184.74	
SD	IDSP	Lab Assistant	8	15342		8	16109	4027	0	20136	12	19.33	
SSF	IDSP	Lab attendant	8	11797		8	12387	3097	0	15484	12	14.86	
SD	NTEP	Lab attendant at ATD&TC, Cuttack	2	11797		2	12387	3097	0	15484	12	3.72	22.30
SD	NTEP	Lab attendant at CDST	2	11797		2	12387	3097	0	15484	12	3.72	
SD	NPCB & VI	Ophthalmic Assistant - 112 new	91	21722	112	203	22808	5702	0	28510	12	694.50	940.71
SD	NPCB & VI	Ophthalmic Assistant (KBK) - 46 new	24	21722	46	70	22808	5702	800	29310	12	246.20	
SD	MFP	Doctor, Mobile Blood Collection Van - 7 new	11	81050	7	18	85103	21276		106379	12	229.78	
SD	RCH	Lab technician, Blood Bank	43	18865		43	19808	4952	0	24760	12	119.96	475.87
SD	RCH	Lab technician, Mobile Blood Collection Van - 7 new	11	18865	7	18	19808	4952	0	24760	12	53.48	
SD	MFP	Counselor, Mobile Blood Collection Van - 7 new	11	25626	7	18	26907	6727	0	33634	12	72.65	
SSF	MFP	Attendant, Mobile Blood Collection Van - 7 new	11	12827	7	18	13468	3367	0	16835	12	36.36	36.36
SD	NMHP	Case Registry Assistant	21	15342		21	16109	4027	0	20136	12	50.74	
SD	NMHP	Case Registry Assistant (KBK)	11	15342		11	16109	4027	800	20936	12	27.64	
DEO	IDSP	Medical Records Asstt. (KBK) Outsourced staff shall be given remuneration as applicable & contractual staff as per OSHFW society norm.	0	Lumpsum		0					12	0.00	273.86
DEO	IDSP	Medical Records Asstt. (District wise detail breakup is at Annexure) Outsourced staff shall be given remuneration as applicable & contractual staff as per OSHFW society norm.	100	Lumpsum		100					12	195.48	
SSF	NPHCE	Hospital attendants	32	16406		32	17226	4307	0	21533	12	82.69	82.69
SSF	NPHCE	Sanitary attendants	0	0		0	0	0	0	0	12	0.00	-
SD	NVHCP	Medical Social Worker (Peer Educator)	0	25626		0	26907	6727	0	33634	12	0.00	-
SD	RCH	Doctor (Comprehensive Skill lab)	3	101313		3	106379	26595	10000	142974	12	51.47	170.01
SD	RCH	Nurse Trainer (Comprehensive Skill lab)	15	50175		15	52684	13171	0	65855	12	118.54	
DEO	RCH	DEO (Comprehensive Skill lab)	3	22433		3	23555	5889	0	29444	12	10.60	10.60
		Grand Total	16748		2174	18922						61071.21	61071.21
		Budget Approved is 75% of the total estimated cost (However, the estimated budget has been finalised based on the requirement including 3% of rationalisation fund to be deposited in the Treasury)										45834.00	

D. B. / 15/3/2024

Details of Programme Management HR Approved in NHM PIP 2024-25

Category	Pool	State/ District/ Block	Position Name	Positions Approved in FY 23-24	Base salary Approved in 2023-24	New / Dropped Positions Approved in FY 24-25	Total Positions Approved in FY 24-25	Base salary Approved in PIP 2024-25 (5% increment on base 23-24)	PI (25% (SHSRC PI 10%))	KBK Incentive	Total salary p.m.	No of months salary Approved	Total budget
SD	RCH	State	Consultant - O&G (tech) - SIHFW	1	85776		1	90065	22516	0	112581	12	13.51
SD	RCH	State	Consultant - Pediatrician (tech) -SIHFW	1	85776		1	90065	22516	0	112581	12	13.51
PM	RCH	State	Programme Assistants -SIHFW	4	38927		4	40873	10218	0	51091	12	24.52
PM	RCH	State	Training Coordinator -SIHFW	1	47786		1	50175	12544	0	62719	12	7.53
PM	RCH	State	Bio-statistician -SIHFW	1	74296		1	78011	19503	0	97514	12	11.70
PM	RCH	State	Asst Manager - Procurement & Logistics -SIHFW	1	45631		1	47913	11978	0	59891	12	7.19
PM	RCH	State	Finance Manager -SIHFW	1	74296		1	78011	19503	0	97514	12	11.70
PM	RCH	State	Accountant cum DEO -SIHFW	2	38927		2	40873	10218	0	51091	12	12.26
PM	RCH	State	Consultant (cat-1) - Nursing Cell (Directorate of Nursing)	2	84932		2	89179	22295	0	111474	12	26.75
PM	RCH	State	Consultant (cat-2) - Nursing Cell (Directorate of Nursing)	1	74296		1	78011	19503	0	97514	12	11.70
PM	RCH	State	Training Consultants - SNC at College of Nursing	2	74296		2	78011	19503	0	97514	12	23.40
PM	RCH	State	Program Assistant - SNC at College of Nursing	1	38927		1	40873	10218	0	51091	12	6.13
SSO	RCH	State	Support Staff -SIHFW	1	16543		1	17370	4343	0	21713	12	2.61
SD	RCH	District	Tutor	18	51120		18	53676	13419	0	67095	12	144.93
PM	RCH	District	Office Assistant SMTI (State Midwifery Training Inst.)	3	21365		3	22433	5608	0	28041	12	10.09
SD	RCH	District	Incentive to Tutor-Regular staff	18	15000		18	15000		0	15000	12	32.40
SD	RCH	District	Incentive to Programme Coordinator for Midwifery education (Regular staff)	3	5000		3	5000		0	5000	12	1.80
PM	HSS	State	Accounts Manager - SDMU	1	74296		1	78011	19503	0	97514	12	11.70
PM	HSS	State	Jr. Programme Coordinator (DMIS) - SDMU <i>redesignated as Jr. Programme Coordinator, SDMU</i>	3	42551		3	44679	11170	0	55849	12	20.11
PM	HSS	State	Jr. Programme Coordinator PROMIS - SDMU <i>redesignated as Jr. Programme Coordinator, SDMU</i>	1	42551		1	44679	11170	0	55849	12	6.70
SD	HSS	State	Pharmacist cum Logistic Asst. (RNTCP) - SDMU <i>redesignated as Pharmacist cum Logistic Asst., SDMU</i>	1	17967		1	18865	4716	0	23581	12	2.83
PM	HSS	District	System In-charge - KBK	11	21365		11	22433	5608	800	28841	12	38.07
PM	HSS	District	System In-charge - Non KBK	24	21365		24	22433	5608	0	28041	12	80.76
SD	HSS	District	Pharmacist (Logistic Assistant)	32	16890		32	17735	4434	0	22169	12	85.13
SD	HSS	State(State Equipment Maintenance Unit (SEMU))	Bio-Medical Engineer - SEMU	1	74296		1	78011	19503	0	97514	12	11.70
PM	HSS	State(State Equipment Maintenance Unit (SEMU))	MIS Coordinator - SEMU	1	42551		1	44679	11170	0	55849	12	6.70

D. B. S.
15/3/2024

Details of Programme Management HR Approved in NHM PIP 2024-25

Category	Pool	State/ District/ Block	Position Name	Positions Approved in FY 23-24	Base salary Approved in 2023-24	New / Dropped Positions Approved in FY 24-25	Total Positions Approved in FY 24-25	Base salary Approved in PIP 2024-25 (5% increment on base 23-24)	PI (25% (SHSRC PI 10%))	KBK Incentive	Total salary p.m.	No of months salary Approved	Total budget	
PM	RCH	State	Mission Director	1	217097		1	227952	56988	0	284940	12	34.19	169.70
PM	RCH	State	Jt Director (Administration)	1	120608		1	126638	31660	0	158298	12	19.00	
PM	RCH	State	HRD Manager	1	120608		1	126638	31660	0	158298	12	19.00	
PM	RCH	State	Jt Director (Finance)	1	192974		1	202623	50656	0	253279	12	30.39	
PM	RCH	State	Jt Director (Technical)	1	152772		1	160411	40103	0	200514	12	24.06	
PM	RCH	State	Superintending Engineer	1	152772		1	160411	40103	0	200514	12	24.06	
PM	RCH	State	Executive Engineer	1	120608		1	126638	31660	0	158298	12	19.00	131.60
SD	HSS	State	Team Leader	1	153150		1	160808	24121	0	184929	12	22.19	
SD	HSS	State	Sr. Consultant, Public Health Planning	1	132719		1	139355	20903	0	160258	12	19.23	
SD	HSS	State	Sr. Consultant, Community Process	1	132719		1	139355	20903	0	160258	12	19.23	
SD	HSS	State	Sr. Consultant, M&E	1	132719		1	139355	20903	0	160258	12	19.23	
SD	HSS	State	Sr. Consultant, Procurement & Inventory Management	1	132719		1	139355	20903	0	160258	12	19.23	
SD	HSS	State	Sr. Consultant, Training Coordinator	1	132719		1	139355	20903	0	160258	12	19.23	472.19
SD	HSS	State	Sr. Consultant, Quality Improvement/ Quality Assurance		0			0	0	0	0	12	0.00	
SD	HSS	State	Sr. Consultant, System Strengthening for HWC	1	91461		1	96034	14405	0	110439	12	13.25	
PM	RCH	State	State Programme Manager	1	121573		1	127652	31913	0	159565	12	19.15	
PM	RCH	State	Consultant Quality Improvement & Quality Assurance (Mgt)	1	84932		1	89179	22295	0	111474	12	13.38	
PM	RCH	State	Consultant RMNCHA (Mgt)	1	84932		1	89179	22295	0	111474	12	13.38	
PM	RCH	State	State Communication Manager	1	84932		1	89179	22295	0	111474	12	13.38	
PM	RCH	State	Mgt Consultant (Cat I) Consultant: HR -1, Health Plan - 1, MH - 1, CH - 1 , Training - 1, Consultant QA - 1, IEC/BCC-1, RBSK - 1, RSBY - 1, PPP/NGO - 1	10	84932		10	89179	22295	0	111474	12	133.77	472.19
PM	RCH	State	Mgt Consultant (Cat II) Consultant: HR-3, FP-1, Nutrition-1, RKSK-2, Training- 1, RBSK-1, BMW-1, Blood-1, AYUSH-2, PPP/NGO - 1, Quality Assurance-1	15	74296		15	78011	19503	0	97514	12	175.53	
PM	RCH	State	Equity & Advocacy Manager	0	74296		0	78011	19503	0	97514	12	0.00	
PM	RCH	State	Consultant PNDT & Gender Equity	1	74296		1	78011	19503	0	97514	12	11.70	
PM	RCH	State	Legal Advisor	1	74296		1	78011	19503	0	97514	12	11.70	
PM	RCH	State	Consultant PTC (Cat-2)	1	74296		1	78011	19503	0	97514	12	11.70	
PM	RCH	State	Consultant PTC (Jr)	1	63488		1	66662	16666	0	83328	12	10.00	13.51
PM	RCH	State	Consultant FPLMIS	1	74296		1	78011	19503	0	97514	12	11.70	
PM	RCH	State	Consultant CPS & DNB	1	74296		1	78011	19503	0	97514	12	11.70	
PM	RCH	State	Logistic Manager redesignated as Manager, Logistics	1	74296		1	78011	19503	0	97514	12	11.70	
PM	HSS	State	Consultant Community Process	1	74296		1	78011	19503	0	97514	12	11.70	
PM	HSS	State	Consultant GKS	1	74296		1	78011	19503	0	97514	12	11.70	
PM	RCH	State	Sr. Maternal Health Manager (Tech) redesignated as Consultant Maternal Health (Tech)	1	85776		1	90065	22516	0	112581	12	13.51	13.51
PM	RCH	State	Consultant Child Health (Tech)	1	85776		1	90065	22516	0	112581	12	13.51	

D. B. / 15/3/2024

Details of Programme Management HR Approved in NHM PIP 2024-25

Category	Pool	State/ District/ Block	Position Name	Positions Approved in FY 23-24	Base salary Approved in 2023-24	New / Dropped Positions Approved in FY 24-25	Total Positions Approved in FY 24-25	Base salary Approved in PIP 2024-25 (5% increment on base 23-24)	PI (25% (SHSRC PI 10%))	KBK Incentive	Total salary p.m.	No of months salary Approved	Total budget	
PM	RCH	State	State Child Health Manager redesignated as Consultant Immunisation (Mgt.) Cat I	1	84932		1	89179	22295	0	111474	12	13.38	100.02
PM	RCH	State	Consultant, Patient Transport Service (Cat-1)	1	84932		1	89179	22295	0	111474	12	13.38	
PM	RCH	State	Consultant Quality Improvement & Quality Assurance (Tech)	1	85776		1	90065	22516	0	112581	12	13.51	
PM	RCH	State	Consultant RMNCHA (Tech)	1	85776		1	90065	22516	0	112581	12	13.51	
PM	RCH	State	Accounts Manager, NCD	1	74296		1	78011	19503	0	97514	12	11.70	
PM	NCD	State	Asst. Manager	1	47786		1	50175	12544	0	62719	12	7.53	75.29
PM	HSS	State	Consultant Works	1	84932		1	89179	22295	0	111474	12	13.38	
PM	HSS	State	Assistant Engineer	3	74296		3	78011	19503	0	97514	12	35.11	
PM	HSS	State	Junior Engineer	3	42551		3	44679	11170	0	55849	12	20.11	
PM	HSS	State	Junior Engineer (Auto CAD)	1	42551		1	44679	11170	0	55849	12	6.70	
PM	HSS	State	State Programme Assistant	2	38927		2	40873	10218	0	51091	12	12.26	147.14
PM	RCH	State	State Programme Assistant	21	38927		21	40873	10218	0	51091	12	128.75	
PM	RCH	State	State Programme Assistant (GIS)	1	38927		1	40873	10218	0	51091	12	6.13	
PM	RCH	State	Asst. Manager (including 1 Asst. Manager Legal Affairs)	10	47786		10	50175	12544	0	62719	12	75.26	150.53
PM	RCH	State	Asst. Manager, Documentation, Training & Research	1	47786		1	50175	12544	0	62719	12	7.53	
PM	RCH	State	Asst. Manager, Training - 1 Asst. Manager IEC/BCC - 1	2	47786		2	50175	12544	0	62719	12	15.05	
PM	RCH	State	Asst. Manager, Desgin & Development	1	47786		1	50175	12544	0	62719	12	7.53	
PM	RCH	State	Asst Manager Procurement & Logistics	1	47786		1	50175	12544	0	62719	12	7.53	
PM	HSS	State	Asst. Manager, Community Process	1	47786		1	50175	12544	0	62719	12	7.53	
PM	HSS	State	Asst. Manager, Community Process Training	4	47786		4	50175	12544	0	62719	12	30.11	
PM	RCH	State	State Data Manager	6	74296		6	78011	19503	0	97514	12	70.21	132.04
PM		State	Mgt. Consultant (Cat-I) Consultant: (M&E-1, IT-2)	3	84932		3	89179	22295	0	111474	12	40.13	
PM		State	Consultant IT (Cat-2)	1	74296		1	78011	19503	0	97514	12	11.70	
PM	RCH	State	Consultant IT (Jr)	1	63488		1	66662	16666	0	83328	12	10.00	199.52
PM	RCH	State	Financial Analyst	1	84932		1	89179	22295	0	111474	12	13.38	
PM	RCH	State	Audit Superintendent	1	84932		1	89179	22295	0	111474	12	13.38	
PM	RCH	State	Accounts Executive	1	74296		1	78011	19503	0	97514	12	11.70	
PM	RCH	State	Accounts Manager	1	74296		1	78011	19503	0	97514	12	11.70	
PM	RCH	State	Accounts Manager	1	74296		1	78011	19503	0	97514	12	11.70	
PM	RCH	State	Auditor	2	74296		2	78011	19503	0	97514	12	23.40	
PM	RCH	State	Accounts Manager (Audit)	1	63827		1	67018	16755	0	83773	12	10.05	
PM	RCH	State	Accounts Manager (Jr)	1	63488		1	66662	16666	0	83328	12	10.00	
PM	RCH	State	FMIO	1	47786		1	50175	12544	0	62719	12	7.53	
PM	RCH	State	Consultant PFMS (Cat-2)	1	74296		1	78011	19503	0	97514	12	11.70	
PM	RCH	State	Asst. Manager PFMS	1	47786		1	50175	12544	0	62719	12	7.53	
PM	RCH	State	State Accounts Manager	1	84932		1	89179	22295	0	111474	12	13.38	
PM	RCH	State	State Finance Manager	1	109755		1	115243	28811	0	144054	12	17.29	
PM	RCH	State	Accountants	6	38927		6	40873	10218	0	51091	12	36.79	
PM	RCH	State	Sr Steno	1	42551		1	44679	11170	0	55849	12	6.70	

D. B. / 15/3/2024

Details of Programme Management HR Approved in NHM PIP 2024-25

Category	Pool	State/ District/ Block	Position Name	Positions Approved in FY 23-24	Base salary Approved in 2023-24	New / Dropped Positions Approved in FY 24-25	Total Positions Approved in FY 24-25	Base salary Approved in PIP 2024-25 (5% increment on base 23-24)	PI (25% (SHSRC PI 10%))	KBK Incentive	Total salary p.m.	No of months salary Approved	Total budget	
PM	RCH	State	Administrative Associate (PA to MD)	1	46877		1	49221	12305	0	61526	12	7.38	46.40
PM	RCH	State	Steno	4	27612		4	28993	7248	0	36241	12	17.40	
PM	RCH	State	Front Office Executive	1	21365		1	22433	5608	0	28041	12	3.36	
PM	RCH	State	Diarist	1	21365		1	22433	5608	0	28041	12	3.36	
PM	HSS	State	Stenographer	1	27612		1	28993	7248	0	36241	12	4.35	
PM	HSS	State	Sr Administrative Asst (Jr OA/PA)	1	24406		1	25626	6407	0	32033	12	3.84	
DEO	RCH	State	DEOs	17	21365		17	22433	5608	0	28041	12	57.20	57.20
SSO	RCH	State	Support Staff	12	16543		12	17370	4343	0	21713	12	31.27	31.27
SSO	RCH	State	Sweeper	5	16543		5	17370	4343	0	21713	12	13.03	13.03
SSO	NTEP	State	Support Staff Outsourcing	2	16543		2	17370	4343	0	21713	12	5.21	5.21
SSO	HSS	State	Support Staff	2	16543		2	17370	4343	0	21713	12	5.21	5.21
PM		State	Mgt. Consultant (Cat-I) IT (e-VIN) redesignated as Consultant IT (Cat-I)	1	84932		1	89179	22295	0	111474	12	13.38	68.09
PM	RCH	State	State Cold Chain Manager	1	74296		1	78011	19503	0	97514	12	11.70	
PM	RCH	State	Cold Chain Technician	1	24406		1	25626	6407	0	32033	12	3.84	
PM	RCH	State	State Vaccine Logistic Manager	1	74296		1	78011	19503	0	97514	12	11.70	
PM	RCH	State	State Vaccine Store Keeper	1	38927		1	40873	10218	0	51091	12	6.13	
PM	RCH	State	Store Assistant at FW Store	1	21365		1	22433	5608	0	28041	12	3.36	
PM	RCH	State	Foreman	1	33015		1	34666	8667	0	43333	12	5.20	
PM	NVHCP	State	Technical Officer (State lab)	1	81050		1	85103	21276	0	106379	12	12.77	8.50
PM	RCH	State	Driver	3	17988		3	18887	4722	0	23609	12	8.50	
PM	Immunization	State	Computer operator (Immunisation Computer Assistant)	1	31833		1	33425	8356	0	41781	12	5.01	11.74
DEO	NVHCP		Data Entry Operator	2	21365		2	22433	5608	0	28041	12	6.73	
PM	NVHCP	State	Consultant NVHCP & Climate Change	1	84932		1	89179	22295	0	111474	12	13.38	98.27
SD	NVBDCP	State	Consultant (Entomologist) Tech	1	85776		1	90065	22516	0	112581	12	13.51	
PM	NVBDCP	State	Consultant (Training)	1	85776		1	90065	22516	0	112581	12	13.51	
PM	NVBDCP	State	Consultant (Procurement & Supply chain)	1	74296		1	78011	19503	0	97514	12	11.70	
PM	NVBDCP	State	Consultant (Financial Management)	1	74296		1	78011	19503	0	97514	12	11.70	
PM	NVBDCP	State	Consultant (Social Mobilisation/ NGO/ PPP)	1	74296		1	78011	19503	0	97514	12	11.70	
PM	HSS	State	Consultant Nutrition	1	74296		1	78011	19503	0	97514	12	11.70	
PM	NLEP	State	Surveillance Medical Officer (State Leprosy Consultant) redesignated as Consultant NLEP (Mgt Cat-II)	1	70243		1	73755	18439	0	92194	12	11.06	48.61
PM	NVBDCP	State	State Coordinator-cum-M&E	1	85776		1	90065	22516	0	112581	12	13.51	
PM	NTEP	State	State PPM Coordinator	1	74296		1	78011	19503	0	97514	12	11.70	
PM	NTEP	State	DRTB Co-ordinator	1	74296		1	78011	19503	0	97514	12	11.70	
PM	NTEP	State	TB/HIV Co-ordinator	1	74296		1	78011	19503	0	97514	12	11.70	
PM	IDSP	State	State Data Manager	1	50542		1	53069	13267	0	66336	12	7.96	15.49
PM	NVBDCP	State	Data Manager	1	47786		1	50175	12544	0	62719	12	7.53	
PM	IDSP	State	Consultant - Finance/ Procurement	1	39938		1	41935	10484	0	52419	12	6.29	33.15
PM	NVBDCP	State	Accountant	1	33015		1	34666	8667	0	43333	12	5.20	
PM	NTEP	State	Accounts Manager	1	74296		1	78011	19503	0	97514	12	11.70	

D. B. G.
15/3/2024

Details of Programme Management HR Approved in NHM PIP 2024-25

Category	Pool	State/ District/ Block	Position Name	Positions Approved in FY 23-24	Base salary Approved in 2023-24	New / Dropped Positions Approved in FY 24-25	Total Positions Approved in FY 24-25	Base salary Approved in PIP 2024-25 (5% increment on base 23-24)	PI (25% (SHSRC PI 10%))	KBK Incentive	Total salary p.m.	No of months salary Approved	Total budget
PM	NLEP	State	BFO cum Admn Officer	1	63219		1	66380	16595	0	82975	12	9.96
PM	NVBDCP	State	Secretary Assistant/DEO/OA	1	27951		1	29349	7337	0	36686	12	4.40
PM	NTEP	State	Secretarial assistant (Jr. Prog. Asst.)	1	27782		1	29171	7293	0	36464	12	4.38
PM	NLEP	State	Admn Asst	1	27782		1	29171	7293	0	36464	12	4.38
DEO	NTEP	State	DEO (Jr. Prog. Asst. , State TB Cell)	1	27782		1	29171	7293	0	36464	12	4.38
DEO	NTEP	State	DEO (IRL) (Jr. Prog. Asst.)	1	27782		1	29171	7293	0	36464	12	4.38
DEO	NLEP	State	DEO	1	21365		1	22433	5608	0	28041	12	3.36
DEO	IDSP	State	State Data Entry Operator	1	21365		1	22433	5608	0	28041	12	3.36
PM	NVBDCP	State	Insect Collector	2	27951		2	29349	7337	0	36686	12	8.80
PM	NTEP	State	Consultant, NTEP (Tech)	1	85776		1	90065	22516	0	112581	12	13.51
PM	NTEP	State	Store assistant (SDS)	1	20688		1	21722	5431	0	27153	12	3.26
PM	NTEP	State	ACSM /IEC Officer		47955			50353	12588	0	62941	12	0.00
SD	IDSP	State	State Epidemiologist	1	81050		1	85103	21276	0	106379	12	12.77
SD	IDSP	State	State Microbiologist	1	81050		1	85103	21276	0	106379	12	12.77
SD	IDSP	State	Entomologists	1	74296		1	78011	19503	0	97514	12	11.70
PM	NTEP	State	Medical Officer - STC	1	74296		1	78011	19503	0	97514	12	11.70
PM	NTEP	State	Driver for Mobile IEC Van (Postions dropped as IEC vans supplied by Gol is out of order)	3	17988	-3	0	18887	4722	0	23609	12	0.00
PM	HSS	State	Accounts Manager (Jr), PTC	1	63488		1	66662	16666	0	83328	12	10.00
PM	NMHP	State	Consultant (Mental Health) Cat-II	1	74296		1	78011	19503	0	97514	12	11.70
PM	NMHP	State	State Programme Assistant				0	0	0	0	0	12	0.00
PM	NTCP	State	Consultant, NCD (Cat-II)	1	74296		1	78011	19503	0	97514	12	11.70
PM	NTCP	State	Programme Assistant	1	38927		1	40873	10218	0	51091	12	6.13
PM	NPCDCS	State	Consultant, NCD (Tech)	1	85776		1	90065	22516	0	112581	12	13.51
PM	NVHCP	State	Asst. Manager	1	47786		1	50175	12544	0	62719	12	7.53
PM	NTCP	State	Legal Consultant Public Health residgnated as Asst. Manager, Legal Affairs	1	47786		1	50175	12544	0	62719	12	7.53
PM	NPCB & VI	State	Accounts Manager	1	74296		1	78011	19503	0	97514	12	11.70
PM	NPCB & VI	State	Admin. Asst. (Jr. Prog. Asst.)	1	27579		1	28958	7240	0	36198	12	4.34
PM	NPCDCS	State	Consultant, NCD (Cat-I) - Remuneration revised (reduced) as per Mgt. Consultant	1	84932		1	89179	22295	0	111474	12	13.38
PM	NPCDCS	State	State Data Manager				0	0	0	0	0	12	0.00
DEO	NPCDCS	State	DEO	1	21365		1	22433	5608	0	28041	12	3.36
DEO	NPCB & VI	State	Data Entry Operator	1	21365		1	22433	5608	0	28041	12	3.36
SSO	NPCB & VI	State	Support staff	1	16543		1	17370	4343	0	21713	12	2.61
PM	RCH	District	District Programme Manager - KBK	11	74296		11	78011	19503	3000	100514	12	132.68
PM	RCH	District	District Programme Manager - Non KBK	19	74296		19	78011	19503	0	97514	12	222.33
PM	RCH	District	Consultant CoE (CH) at Sisu Bhawan	1	74296		1	78011	19503	0	97514	12	11.70
PM	RCH	District	Consultant CoE (MH) at SCB MCH	1	74296		1	78011	19503	0	97514	12	11.70
PM	RCH	District	Deputy Manager RCH - KBK	11	58423		11	61344	15336	2400	79080	12	104.39
PM	RCH	District	Deputy Manager RCH - Non KBK	19	58423		19	61344	15336	0	76680	12	174.83

*D. B. /
15/3/2024*

Details of Programme Management HR Approved in NHM PIP 2024-25

Category	Pool	State/ District/ Block	Position Name	Positions Approved in FY 23-24	Base salary Approved in 2023-24	New / Dropped Positions Approved in FY 24-25	Total Positions Approved in FY 24-25	Base salary Approved in PIP 2024-25 (5% increment on base 23-24)	PI (25% (SHSRC PI 10%))	KBK Incentive	Total salary p.m.	No of months salary Approved	Total budget
PM	RCH	District	Asst. Manager (IEC/ BCC & Training) - KBK	11	47786		11	50175	12544	1800	64519	12	85.17
PM	RCH	District	Asst. Manager (IEC/ BCC & Training) - Non KBK	19	47786		19	50175	12544	0	62719	12	143.00
PM	RCH	District	Asst. Manager, Legal affairs & institutional strengthening - KBK	11	47786		11	50175	12544	1800	64519	12	85.17
PM	RCH	District	Asst. Manager, Legal affairs & institutional strengthening - non KBK	19	47786		19	50175	12544	0	62719	12	143.00
PM	RCH	District	Asst. Manager RBSK/RKSK - KBK	11	47786		11	50175	12544	1800	64519	12	85.17
PM	RCH	District	Asst. Manager RBSK/RKSK - Non KBK (incl. 3 MCHs + Capital Hosp., BBSR+RGH, Rourkela)	24	47786		24	50175	12544	0	62719	12	180.63
PM	RCH	District	Jr Hospital Manager at SDH - KBK	10	33015		10	34666	8667	1200	44533	12	53.44
PM	RCH	District	Jr Hospital Manager at SDH - Non KBK	23	33015		23	34666	8667	0	43333	12	119.60
PM	RCH	District	Hospital Manager at DHH - KBK	17	47786		17	50175	12544	1800	64519	12	131.62
PM	RCH	District	Hospital Manager at DHH - Non KBK	34	47786		34	50175	12544	0	62719	12	255.89
PM	HSS	District	Asst. Manager Community Process - KBK	11	47786		11	50175	12544	1800	64519	12	85.17
PM	HSS	District	Asst. Manager Community Process - Non KBK	19	47786		19	50175	12544	0	62719	12	143.00
PM	HSS	District	Asst. Manager, Quality Assurance - KBK	11	47786		11	50175	12544	1800	64519	12	85.17
PM	HSS	District	Asst. Manager, Quality Assurance - Non KBK	19	47786		19	50175	12544	0	62719	12	143.00
SD	IDSP	District	Dist Epidemiologists KBK- Norms for new entrants to be followed as mentioned in PIP 2022-23	11	86114		11	90420	22605	3000	116025	12	153.15
SD	IDSP	District	Dist Epidemiologists Non KBK- Norms for new entrants to be followed as mentioned in PIP 2022-23	19	81050		19	85103	21276	0	106379	12	242.54
SD	IDSP	District	Junior Epidemiologists	5	23244		5	24406	6102	0	30508	12	18.30
SD	IDSP	District	Public Health Specialists	5	23244		5	24406	6102	0	30508	12	18.30
PM	RCH	District	District Data Manager - KBK	11	58423		11	61344	15336	2400	79080	12	104.39
PM	RCH	District	District Data Manager - Non KBK	19	58423		19	61344	15336	0	76680	12	174.83
PM	RCH	District	Block Data Manager (Urban) - KBK	11	21365		11	22433	5608	800	28841	12	38.07
PM	RCH	District	Block Data Manager (Urban) - Non KBK	39	21365		39	22433	5608	0	28041	12	131.23
PM	RCH	District	District Accounts Manager - KBK	11	63827		11	67018	16755	2400	86173	12	113.75
PM	RCH	District	District Accounts Manager - Non KBK	19	63827		19	67018	16755	0	83773	12	191.00
PM	RCH	District	Accountant cum DEO at DPMU - KBK	58	24406		58	25626	6407	1000	33033	12	229.91
PM	RCH	District	Accountant cum DEO at DPMU - Non KBK	126	24406		126	25626	6407	0	32033	12	484.34
PM	NVBDCP	District	Finance & Logistics Asst(For KBK Districts)	11	27951		11	29349	7337	1200	37886	12	50.01
PM	NVBDCP	District	Finance & Logistics Asst(For Non KBK Districts)	19	27951		19	29349	7337	0	36686	12	83.64
PM	RCH	District	Accountant cum DEO at DHH - KBK	11	24406		11	25626	6407	1000	33033	12	43.60
PM	RCH	District	Accountant cum DEO at DHH - Non KBK	21	24406		21	25626	6407	0	32033	12	80.72
PM	RCH	District	Accountant cum DEO at SDH - KBK	10	24406		10	25626	6407	1000	33033	12	39.64
PM	RCH	District	Accountant cum DEO at SDH - Non KBK	23	24406		23	25626	6407	0	32033	12	88.41
PM	RCH	District	Office Assistant at DPMU - KBK	11	21365		11	22433	5608	800	28841	12	38.07
PM	RCH	District	Office Assistant at DPMU - Non KBK	19	21365		19	22433	5608	0	28041	12	63.93
DEO	RCH	District	DEO at DPMU - KBK	39	21365		39	22433	5608	800	28841	12	134.98
DEO	RCH	District	DEO at DPMU - Non KBK	67	21365		67	22433	5608	0	28041	12	225.45

D. B. / 15/3/2024

Details of Programme Management HR Approved in NHM PIP 2024-25

Category	Pool	State/ District/ Block	Position Name	Positions Approved in FY 23-24	Base salary Approved in 2023-24	New / Dropped Positions Approved in FY 24-25	Total Positions Approved in FY 24-25	Base salary Approved in PIP 2024-25 (5% increment on base 23-24)	PI (25% (SHSRC PI 10%))	KBK Incentive	Total salary p.m.	No of months salary Approved	Total budget
DEO			Medical Record Assistant at Major Hospital (Hosp Strg.) -KBK (District wise detail breakup is at Annexure) Outsourced staff shall be given remuneration as applicable & contractual staff as per OSHFW society norm.	132	Lumpsum		132				28841	12	456.84
DEO	RCH	District	Medical Record Assistant at Major Hospital (Hosp Strg.) -Non- KBK (District wise detail breakup is at Annexure) Outsourced staff shall be given remuneration as applicable & contractual staff as per OSHFW society norm.	254	Lumpsum		254				28041	12	854.69
DEO	RCH	District	DEO at RTPCR Lab	30	21365		30	22433	5608	0	28041	12	100.95
PM	RCH	District	Regional Vaccine & Cold Chain Manager - KBK	4	47786		4	50175	12544	1800	64519	12	30.97
PM	RCH	District	Regional Vaccine & Cold Chain Manager - Non KBK	5	47786		5	50175	12544	0	62719	12	37.63
PM	RCH	District	Logistic Manager (Logistic, PROMIS & Immunization) - KBK	11	38927		11	40873	10218	1600	52691	12	69.55
PM	RCH	District	Logistic Manager (Logistic, PROMIS & Immunization) - Non KBK	21	38927		21	40873	10218	0	51091	12	128.75
PM	RCH	District	Cold Chain Technician - KBK	11	24406		11	25626	6407	800	32833	12	43.34
PM	RCH	District	Cold Chain Technician - Non KBK	19	24406		19	25626	6407	0	32033	12	73.04
PM	RCH	District	Sr Health Manager (O&G Spl.) - Sickle Cell	1	85776		1	90065	22516	0	112581	12	13.51
PM	RCH	District	Sr. Manager - Sickle Cell	1	63488		1	66662	16666	0	83328	12	10.00
PM	RCH	District	Scientific Officer - Sickle Cell	2	63488		2	66662	16666	0	83328	12	20.00
PM	RCH	District	Asst. Manager, Accounts - Sickle Cell	1	47786		1	50175	12544	0	62719	12	7.53
PM	RCH	District	Research Assistant - Sickle Cell	2	38927		2	40873	10218	0	51091	12	12.26
PM	RCH	District	Programme Assistant - Sickle Cell	2	38927		2	40873	10218	0	51091	12	12.26
PM	RCH	District	Programme Assistant - Sickle Cell Dist	12	38927		12	40873	10218	0	51091	12	73.57
PM	HSS	District	Asst. Engineer - KBK	11	57241		11	60103	15026	2400	77529	12	102.34
PM	HSS	District	Asst. Engineer - Non KBK	22	57241		22	60103	15026	0	75129	12	198.34
PM	HSS	District	Work Consultant - KBK	34	42551		34	44679	11170	1600	57449	12	234.39
PM	HSS	District	Work Consultant - Non KBK	72	42551		72	44679	11170	0	55849	12	482.54
PM	RCH	District	Office Assistant - Sickle Cell	1	21365		1	22433	5608	0	28041	12	3.36
PM	RCH	District	WIC Operator at RVS/ SVS - KBK	16	21365		16	22433	5608	800	28841	12	55.37
PM	RCH	District	WIC Operator at RVS/ SVS - Non KBK	24	21365		24	22433	5608	0	28041	12	80.76
DEO	RCH	District	Computer operator (DEO) - Sickle Cell	1	21365		1	22433	5608	0	28041	12	3.36
PM	Immunization	District	Computer operator (Immunization Computer Assistant)-KBK	11	24406		11	25626	6407	800	32833	12	43.34
PM	Immunization	District	Computer operator (Immunization Computer Assistant) - Non KBK	19	24406		19	25626	6407	0	32033	12	73.04
PM	HSS	Blood	Driver for Mobile Blood Collection Van	11	17988		11	18887	4722	0	23609	12	31.16
PM	NVBDCP	District	VBD Consultant(For KBK Districts)	11	58423		11	61344	15336	2600	79280	12	104.65
PM	NVBDCP	District	VBD Consultant(For Non KBK Districts)	19	58423		19	61344	15336	0	76680	12	174.83
SD	NVBDCP	District	Entomologists (5 new)	5	37824		5	39715	9929	0	49644	12	29.79
PM	NLEP	District	District Leprosy Consultant	22	47413		22	49784	12446	0	62230	12	164.29
PM	NTEP	District	Dist Prog Coordinator (Non-KBK)	20	38927		20	40873	10218	0	51091	12	122.62

D. B. / 15/3/2024

Details of Programme Management HR Approved in NHM PIP 2024-25

Category	Pool	State/ District/ Block	Position Name	Positions Approved in FY 23-24	Base salary Approved in 2023-24	New / Dropped Positions Approved in FY 24-25	Total Positions Approved in FY 24-25	Base salary Approved in PIP 2024-25 (5% increment on base 23-24)	PI (25% (SHSRC PI 10%))	KBK Incentive	Total salary p.m.	No of months salary Approved	Total budget	
PM	NTEP	District	Dist Prog Coordinator (KBK)	11	38927		11	40873	10218	1600	52691	12	69.55	2251.05
PM	NTEP	District	Programme Assistant(1 at IRL + 1 at C&DST)	2	38927		2	40873	10218		51091	12	12.26	
PM	NTEP	District	Dist PMDT TB HIV Coordinator (Non-KBK)	20	32846		20	34488	8622	0	43110	12	103.46	
PM	NTEP	District	Dist PMDT TB HIV Coordinator (KBK)	11	32846		11	34488	8622	1200	44310	12	58.49	
PM	NTEP	District	District PPM Coordinator (Non-KBK)	20	32846		20	34488	8622	0	43110	12	103.46	
PM	NTEP	District	District PPM Coordinator (KBK)	11	32846		11	34488	8622	1200	44310	12	58.49	
PM	IDSP	District	District Data Manager	30	34875		30	36619	9155	0	45774	12	164.79	
DEO	IDSP	District	DEO at SLNMCH, Koraput	1	18833		1	19775	4944	800	25519	12	3.06	
DEO	NTEP	District	DEO at ATD&TC, Cuttack	2	18833		2	19775	4944	0	24719	12	5.93	
PM	NVBDCP	Block	VBD Technical supervisor(For KBK Districts)	81	24406		81	25626	6407	800	32833	12	319.14	
PM	NVBDCP	Block	VBD Technical supervisor(For Non KBK Districts)	99	24406		99	25626	6407	0	32033	12	380.55	
PM	NVBDCP	Block	Sentinel Site Malaria Technician & Coordinator(For KBK Districts)	38	24406		38	25626	6407	800	32833	12	149.72	
PM	NVBDCP	Block	Sentinel Site Malaria Technician & Coordinator(For Non KBK Districts)	52	24406		52	25626	6407	0	32033	12	199.89	
PM	NTEP	District	Technical Officer/ Lab Supervisor	1	34197		1	35907	8977	0	44884	12	5.39	
PM	NTEP	District	SA DRTB Centre	4	32846		4	34488	8622	0	43110	12	20.69	
PM	NTEP	District	Driver	31	17988		31	18887	4722	0	23609	12	87.83	87.83
PM	NTCP	District	Asst. Manager NCD (For Non KBK Districts)	19	47786		19	50175	12544	0	62719	12	143.00	622.31
PM	NTCP	District	Asst. Manager NCD (For KBK Districts)	11	47786		11	50175	12544	1800	64519	12	85.17	
PM	NPCDCS / HSS	District/ State	Fin. Cum Logistic Consultant - 2 new	26	48969	2	28	51417	12854	0	64271	12	215.95	
PM	NPCDCS / HSS	District	Fin. Cum Logistic Consultant (KBK) - 2 new	13	48969	2	15	51417	12854	1800	66071	12	118.93	
PM	NPCDCS	District	District Program Coordinator	4	37913		4	39809	9952	1600	51361	12	24.65	
DEO	NPCDCS	District	DEO	10	21365		10	22433	5608	800	28841	12	34.61	3933.10
PM	RCH	Block	Block Programme Manager - KBK	102	33015		102	34666	8667	1200	44533	12	545.08	
PM	RCH	Block	Block Programme Manager - Non KBK	212	33015		212	34666	8667	0	43333	12	1102.39	
PM	RCH	Block	Block Data Manager - KBK	102	21365		102	22433	5608	800	28841	12	353.01	
PM	RCH	Block	Block Data Manager - Non KBK	212	21365		212	22433	5608	0	28041	12	713.36	
PM	RCH	Block	Block Accounts Manager - KBK	102	24406		102	25626	6407	1000	33033	12	404.32	
PM	RCH	Block	Block Accounts Manager - Non KBK	212	24406		212	25626	6407	0	32033	12	814.92	1963.26
PM	NTEP	District	Senior Treatment Supervisor (STS) (Non-KBK)	223	27782		223	29171	7293	0	36464	12	975.78	
PM	NTEP	District	Senior Treatment Supervisor (STS) (KBK)	102	27782		102	29171	7293	1000	37464	12	458.56	
PM	NTEP	District	Senior TB Lab Supervisor (STLS) (Non-KBK)	78	27782		78	29171	7293	0	36464	12	341.30	
PM	NTEP	District	Senior TB Lab Supervisor (STLS) (KBK)	32	27782		32	29171	7293	1000	37464	12	143.86	
PM	NVBDCP	District	Insect Collector	10	27782		10	29171	7293		36464	12	43.76	
			Grand Total (Estimated Budget)	3947		1	3948						20110.96	
			Proposal for SHSRC, budgetd under HSS-11, SI-193										131.60	
			Balance estimated Budget										19979.36	
			Approved Budget 85% as per last year's expenditure i.e. 80% approx. expenditure reported in 2022-23 (Approved under HSS-9, SI-185.3)										16983.44	

Details of Programme Management HR Approved in NHM PIP 2025-26

Category	Pool	State/ District/ Block	Position Name	Positions Approved in FY 25-26	Base salary Approved in 2024-25	New / Dropped Positions Approved in FY 25- 26	Total Positions Approved in FY 25-26	Base salary Approved in PIP 2025-26 (5% increment on base 24- 25)	PI (25% (SHSRC PI 15%))	KBK Incentive	Total salary p.m.	No of months salary Approved	Total budget
SD	RCH	State	Consultant - O&G (tech) - SIHFW	1	90065		1	94568	23642	0	118210	12	14.19
SD	RCH	State	Consultant - Pediatrician (tech) -SIHFW	1	90065		1	94568	23642	0	118210	12	14.19
PM	RCH	State	Programme Assistants -SIHFW	4	40873		4	42917	10729	0	53646	12	25.75
PM	RCH	State	Training Coordinator -SIHFW	1	50175		1	52684	13171	0	65855	12	7.90
PM	RCH	State	Bio-statistician -SIHFW	1	78011		1	81912	20478	0	102390	12	12.29
PM	RCH	State	Asst Manager - Procurement & Logistics -SIHFW	1	47913		1	50309	12577	0	62886	12	7.55
PM	RCH	State	Finance Manager -SIHFW	1	78011		1	81912	20478	0	102390	12	12.29
PM	RCH	State	Accountant cum DEO -SIHFW	2	40873		2	42917	10729	0	53646	12	12.88
PM	RCH	State	Consultant (cat-1) - Nursing Cell (Directorate of Nursing)	2	89179		2	93638	23410	0	117048	12	28.09
PM	RCH	State	Consultant (cat-2) - Nursing Cell (Directorate of Nursing)	1	78011		1	81912	20478	0	102390	12	12.29
PM	RCH	State	Training Consultants - SNC at College of Nursing	2	78011		2	81912	20478	0	102390	12	24.57
PM	RCH	State	Program Assistant - SNC at College of Nursing	1	40873		1	42917	10729	0	53646	12	6.44
SSO	RCH	State	Support Staff -SIHFW	1	17370		1	18239	4560	0	22799	12	2.74
SD	RCH	District	Tutor	18	53676		18	56360	14090	0	70450	12	152.17
PM	RCH	District	Office Assistant SMTI (State Midwifery Training Inst.)	3	22433		3	23555	5889	0	29444	12	10.60
SD	RCH	District	Incentive to Tutor-Regular staff	18	15000		18	15000		0	15000	12	32.40
SD	RCH	District	Incentive to Programme Coordinator for Midwifery education (Regular staff)	3	5000		3	5000		0	5000	12	1.80
PM	HSS	State	Accounts Manager - SDMU	1	78011		1	81912	20478	0	102390	12	12.29
PM	HSS	State	Jr. Programme Coordinator (DMIS) - SDMU redesignated as Jr. Programme Coordinator, SDMU	3	44679		3	46913	11728	0	58641	12	21.11
PM	HSS	State	Jr. Programme Coordinator PROMIS - SDMU redesignated as Jr. Programme Coordinator, SDMU	1	44679		1	46913	11728	0	58641	12	7.04
SD	HSS	State	Pharmacist cum Logistic Asst. (RNTCP) - SDMU redesignated as Pharmacist cum Logistic Asst., SDMU	1	18865		1	19808	4952	0	24760	12	2.97
PM	HSS	District	System In-charge - KBK	11	22433		11	23555	5889	800	30244	12	39.92
PM	HSS	District	System In-charge - Non KBK	24	22433		24	23555	5889	0	29444	12	84.80
SD	HSS	District	Pharmacist (Logistic Assistant)	32	17735		32	18622	4656	0	23278	12	89.39
SD	HSS	State(State Equipment Maintenance Unit (SEMU))	Bio-Medical Engineer - SEMU	1	78011		1	81912	20478	0	102390	12	12.29
PM	HSS	State(State Equipment Maintenance Unit (SEMU))	MIS Coordinator - SEMU	1	44679		1	46913	11728	0	58641	12	7.04
PM	RCH	State	Mission Director	1	227952		1	239350	59838	0	299188	12	35.90
PM	RCH	State	Jt Director (Administration)	1	126638		1	132970	33243	0	166213	12	19.95
PM	RCH	State	HRD Manager	1	126638		1	132970	33243	0	166213	12	19.95

D. B. / 15/3/2024

Details of Programme Management HR Approved in NHM PIP 2025-26

Category	Pool	State/ District/ Block	Position Name	Positions Approved in FY 25-26	Base salary Approved in 2024-25	New / Dropped Positions Approved in FY 25- 26	Total Positions Approved in FY 25-26	Base salary Approved in PIP 2025-26 (5% increment on base 24- 25)	PI (25% (SHSRC PI 15%))	KBK Incentive	Total salary p.m.	No of months salary Approved	Total budget
PM	RCH	State	Jt Director (Finance)	1	202623		1	212754	53189	0	265943	12	31.91
PM	RCH	State	Jt Director (Technical)	1	160411		1	168432	42108	0	210540	12	25.26
PM	RCH	State	Superintending Engineer	1	160411		1	168432	42108	0	210540	12	25.26
PM	RCH	State	Executive Engineer	1	126638		1	132970	33243	0	166213	12	19.95
SD	HSS	State	Team Leader	1	160808		1	168848	25327	0	194175	12	23.30
SD	HSS	State	Sr. Consultant, Public Health Planning	1	139355		1	146323	21948	0	168271	12	20.19
SD	HSS	State	Sr. Consultant, Community Process	1	139355		1	146323	21948	0	168271	12	20.19
SD	HSS	State	Sr. Consultant, M&E	1	139355		1	146323	21948	0	168271	12	20.19
SD	HSS	State	Sr. Consultant, Procurement & Inventory Management	1	139355		1	146323	21948	0	168271	12	20.19
SD	HSS	State	Sr. Consultant, Training Coordinator	1	139355		1	146323	21948	0	168271	12	20.19
SD	HSS	State	Sr. Consultant, Quality Improvement/ Quality Assurance	0	0			0	0	0	0	12	0.00
SD	HSS	State	Sr. Consultant, System Strengthening for HWC	1	96034		1	100836	15125	0	115961	12	13.92
PM	RCH	State	State Programme Manager	1	127652		1	134035	33509	0	167544	12	20.11
PM	RCH	State	Consultant Quality Improvement & Quality Assurance (Mgt)	1	89179		1	93638	23410	0	117048	12	14.05
PM	RCH	State	Consultant RMNCHA (Mgt)	1	89179		1	93638	23410	0	117048	12	14.05
PM	RCH	State	State Communication Manager	1	89179		1	93638	23410	0	117048	12	14.05
PM	RCH	State	Mgt Consultant (Cat I) Consultant: HR -1, Health Plan - 1, MH - 1, CH - 1 , Training - 1, Consultant QA - 1, IEC/BCC-1, RBSK - 1, RSBY - 1, PPP/NGO - 1, Legal Affairs-1	10	89179		10	93638	23410	0	117048	12	140.46
PM	RCH	State	Mgt Consultant (Cat II) Consultant: HR-3, FP-1, Nutrition-1, RKSK-2, Training-1, RBSK-1, BMW-1, Blood-1, AYUSH-2, PPP/NGO - 1, Quality Assurance-1	15	78011		15	81912	20478	0	102390	12	184.30
PM	RCH	State	Equity & Advocacy Manager	0	78011		0	81912	20478	0	102390	12	0.00
PM	RCH	State	Consultant PNMT & Gender Equity	1	78011		1	81912	20478	0	102390	12	12.29
PM	RCH	State	Legal Advisor	1	78011		1	81912	20478	0	102390	12	12.29
PM	RCH	State	Consultant PTC (Cat-2)	1	78011		1	81912	20478	0	102390	12	12.29
PM	RCH	State	Consultant PTC (Jr)	1	66662		1	69995	17499	0	87494	12	10.50
PM	RCH	State	Consultant FPLMIS	1	78011		1	81912	20478	0	102390	12	12.29
PM	RCH	State	Consultant CPS & DNB	1	78011		1	81912	20478	0	102390	12	12.29
PM	RCH	State	Manager, Logistics	1	78011		1	81912	20478	0	102390	12	12.29
PM	HSS	State	Consultant Community Process	1	78011		1	81912	20478	0	102390	12	12.29
PM	HSS	State	Consultant GKS	1	78011		1	81912	20478	0	102390	12	12.29
PM	RCH	State	Consultant Maternal Health (Tech)	1	90065		1	94568	23642	0	118210	12	14.19
PM	RCH	State	Consultant Child Health (Tech)	1	90065		1	94568	23642	0	118210	12	14.19
PM	RCH	State	Consultant Immunisation (Mgt.) Cat I	1	89179		1	93638	23410	0	117048	12	14.05
PM	RCH	State	Consultant, Patient Transport Service (Cat-1)	1	89179		1	93638	23410	0	117048	12	14.05
PM	RCH	State	Consultant Quality Improvement & Quality Assurance (Tech)	1	90065		1	94568	23642	0	118210	12	14.19
PM	RCH	State	Consultant RMNCHA (Tech)	1	90065		1	94568	23642	0	118210	12	14.19

D. B. S.
15/3/2024

Details of Programme Management HR Approved in NHM PIP 2025-26

Category	Pool	State/ District/ Block	Position Name	Positions Approved in FY 25-26	Base salary Approved in 2024-25	New / Dropped Positions Approved in FY 25- 26	Total Positions Approved in FY 25-26	Base salary Approved in PIP 2025-26 (5% increment on base 24- 25)	PI (25% (SHSRC PI 15%))	KBK Incentive	Total salary p.m.	No of months salary Approved	Total budget
PM	RCH	State	Accounts Manager, NCD	1	78011		1	81912	20478	0	102390	12	12.29
PM	NCD	State	Asst. Manager	1	50175		1	52684	13171	0	65855	12	7.90
PM	HSS	State	Consultant Works	1	89179		1	93638	23410	0	117048	12	14.05
PM	HSS	State	Assistant Engineer	3	78011		3	81912	20478	0	102390	12	36.86
PM	HSS	State	Junior Engineer	3	44679		3	46913	11728	0	58641	12	21.11
PM	HSS	State	Junior Engineer (Auto CAD)	1	44679		1	46913	11728	0	58641	12	7.04
PM	HSS	State	State Programme Assistant	2	40873		2	42917	10729	0	53646	12	12.88
PM	RCH	State	State Programme Assistant	21	40873		21	42917	10729	0	53646	12	135.19
PM	RCH	State	State Programme Assistant (GIS)	1	40873		1	42917	10729	0	53646	12	6.44
PM	RCH	State	Asst. Manager (including 1 Asst. Manager Legal Affairs)	10	50175		10	52684	13171	0	65855	12	79.03
PM	RCH	State	Asst. Manager, Documentation, Training & Research	1	50175		1	52684	13171	0	65855	12	7.90
PM	RCH	State	Asst. Manager, Training - 1 Asst. Manager IEC/BCC - 1	2	50175		2	52684	13171	0	65855	12	15.81
PM	RCH	State	Asst. Manager, Design & Development	1	50175		1	52684	13171	0	65855	12	7.90
PM	RCH	State	Asst Manager Procurement & Logistics	1	50175		1	52684	13171	0	65855	12	7.90
PM	HSS	State	Asst. Manager, Community Process	1	50175		1	52684	13171	0	65855	12	7.90
PM	HSS	State	Asst. Manager, Community Process Training	4	50175		4	52684	13171	0	65855	12	31.61
PM	RCH	State	State Data Manager	6	78011		6	81912	20478	0	102390	12	73.72
PM		State	Mgt. Consultant (Cat-I) Consultant: (M&E-1, IT-2)	3	89179		3	93638	23410	0	117048	12	42.14
PM		State	Consultant IT (Cat-2)	1	78011		1	81912	20478	0	102390	12	12.29
PM	RCH	State	Consultant IT (Jr)	1	66662		1	69995	17499	0	87494	12	10.50
PM	RCH	State	Financial Analyst	1	89179		1	93638	23410	0	117048	12	14.05
PM	RCH	State	Audit Superintendent	1	89179		1	93638	23410	0	117048	12	14.05
PM	RCH	State	Accounts Executive	1	78011		1	81912	20478	0	102390	12	12.29
PM	RCH	State	Accounts Manager	1	78011		1	81912	20478	0	102390	12	12.29
PM	RCH	State	Accounts Manager	1	78011		1	81912	20478	0	102390	12	12.29
PM	RCH	State	Auditor	2	78011		2	81912	20478	0	102390	12	24.57
PM	RCH	State	Accounts Manager (Audit)	1	67018		1	70369	17592	0	87961	12	10.56
PM	RCH	State	Accounts Manager (Jr)	1	66662		1	69995	17499	0	87494	12	10.50
PM	RCH	State	FMIO	1	50175		1	52684	13171	0	65855	12	7.90
PM	RCH	State	Consultant PFMS (Cat-2)	1	78011		1	81912	20478	0	102390	12	12.29
PM	RCH	State	Asst. Manager PFMS	1	50175		1	52684	13171	0	65855	12	7.90
PM	RCH	State	State Accounts Manager	1	89179		1	93638	23410	0	117048	12	14.05
PM	RCH	State	State Finance Manager	1	115243		1	121005	30251	0	151256	12	18.15
PM	RCH	State	Accountants	6	40873		6	42917	10729	0	53646	12	38.63
PM	RCH	State	Sr Steno	1	44679		1	46913	11728	0	58641	12	7.04
PM	RCH	State	Administrative Associate (PA to MD)	1	49221		1	51682	12921	0	64603	12	7.75
PM	RCH	State	Steno	4	28993		4	30443	7611	0	38054	12	18.27
PM	RCH	State	Front Office Executive	1	22433		1	23555	5889	0	29444	12	3.53
PM	RCH	State	Diarist	1	22433		1	23555	5889	0	29444	12	3.53
PM	HSS	State	stenographer	1	28993		1	30443	7611	0	38054	12	4.57

D. B. / 15/3/2024

Details of Programme Management HR Approved in NHM PIP 2025-26

Category	Pool	State/ District/ Block	Position Name	Positions Approved in FY 25-26	Base salary Approved in 2024-25	New / Dropped Positions Approved in FY 25- 26	Total Positions Approved in FY 25-26	Base salary Approved in PIP 2025-26 (5% increment on base 24- 25)	PI (25% (SHSRC PI 15%))	KBK Incentive	Total salary p.m.	No of months salary Approved	Total budget
PM	HSS	State	Sr Administrative Asst (Jr OA/PA)	1	25626		1	26907	6727	0	33634	12	4.04
DEO	RCH	State	DEOs	17	22433		17	23555	5889	0	29444	12	60.07
SSO	RCH	State	Support Staff	12	17370		12	18239	4560	0	22799	12	32.83
SSO	RCH	State	Sweeper	5	17370		5	18239	4560	0	22799	12	13.68
SSO	NTEP	State	Support Staff Outsourcing	2	17370		2	18239	4560	0	22799	12	5.47
SSO	HSS	State	Support Staff	2	17370		2	18239	4560	0	22799	12	5.47
PM		State	Consultant IT (Cat-I)	1	89179		1	93638	23410	0	117048	12	14.05
PM	RCH	State	State Cold Chain Manager	1	78011		1	81912	20478	0	102390	12	12.29
PM	RCH	State	Cold Chain Technician	1	25626		1	26907	6727	0	33634	12	4.04
PM	RCH	State	State Vaccine Logistic Manager	1	78011		1	81912	20478	0	102390	12	12.29
PM	RCH	State	State Vaccine Store Keeper	1	40873		1	42917	10729	0	53646	12	6.44
PM	RCH	State	Store Assistant at FW Store	1	22433		1	23555	5889	0	29444	12	3.53
PM	RCH	State	Foreman	1	34666		1	36399	9100	0	45499	12	5.46
PM	NVHCP	State	Technical Officer (State lab)	1	85103		1	89358	22340	0	111698	12	13.40
PM	RCH	State	Driver	3	18887		3	19831	4958	0	24789	12	8.92
PM	Immunization	State	Computer operator (Immunisation Computer Assistant)	1	33425		1	35096	8774	0	43870	12	5.26
DEO	NVHCP		Data Entry Operator	2	22433		2	23555	5889	0	29444	12	7.07
PM	NVHCP	State	Consultant NVHCP & Climate Change	1	89179		1	93638	23410	0	117048	12	14.05
SD	NVBDCP	State	Consultant (Entomologist) Tech	1	90065		1	94568	23642	0	118210	12	14.19
PM	NVBDCP	State	Consultant (Training)	1	90065		1	94568	23642	0	118210	12	14.19
PM	NVBDCP	State	Consultant (Procurement & Supply chain)	1	78011		1	81912	20478	0	102390	12	12.29
PM	NVBDCP	State	Consultant (Financial Management)	1	78011		1	81912	20478	0	102390	12	12.29
PM	NVBDCP	State	Consultant (Social Mobilisation/ NGO/ PPP)	1	78011		1	81912	20478	0	102390	12	12.29
PM	HSS	State	Consultant Nutrition	1	78011		1	81912	20478	0	102390	12	12.29
PM	NLEP	State	Consultant NLEP (Mgt Cat-II)	1	73755		1	77443	19361	0	96804	12	11.62
PM	NVBDCP	State	State Coordinator-cum-M&E	1	90065		1	94568	23642	0	118210	12	14.19
PM	NTEP	State	State PPM Coordinator	1	78011		1	81912	20478	0	102390	12	12.29
PM	NTEP	State	DRTB Co-ordinator	1	78011		1	81912	20478	0	102390	12	12.29
PM	NTEP	State	TB/HIV Co-ordinator	1	78011		1	81912	20478	0	102390	12	12.29
PM	IDSP	State	State Data Manager	1	53069		1	55722	13931	0	69653	12	8.36
PM	NVBDCP	State	Data Manager	1	50175		1	52684	13171	0	65855	12	7.90
PM	IDSP	State	Consultant - Finance/ Procurement	1	41935		1	44032	11008	0	55040	12	6.60
PM	NVBDCP	State	Accountant	1	34666		1	36399	9100	0	45499	12	5.46
PM	NTEP	State	Accounts Manager	1	78011		1	81912	20478	0	102390	12	12.29
PM	NLEP	State	BFO cum Admn Officer	1	66380		1	69699	17425	0	87124	12	10.45
PM	NVBDCP	State	Secretary Assistant/DEO/OA	1	29349		1	30816	7704	0	38520	12	4.62
PM	NTEP	State	Secretarial assistant (Jr. Prog. Asst.)	1	29171		1	30630	7658	0	38288	12	4.59
PM	NLEP	State	Admn Asst	1	29171		1	30630	7658	0	38288	12	4.59
DEO	NTEP	State	DEO (Jr. Prog. Asst. , State TB Cell)	1	29171		1	30630	7658	0	38288	12	4.59
DEO	NTEP	State	DEO (IRL) (Jr. Prog. Asst.)	1	29171		1	30630	7658	0	38288	12	4.59
DEO	NLEP	State	DEO	1	22433		1	23555	5889	0	29444	12	3.53

7.07

D. B. G.
15/3/2024

Details of Programme Management HR Approved in NHM PIP 2025-26

Category	Pool	State/ District/ Block	Position Name	Positions Approved in FY 25-26	Base salary Approved in 2024-25	New / Dropped Positions Approved in FY 25- 26	Total Positions Approved in FY 25-26	Base salary Approved in PIP 2025-26 (5% increment on base 24- 25)	PI (25% (SHSRC PI 15%))	KBK Incentive	Total salary p.m.	No of months salary Approved	Total budget
DEO	IDSP	State	State Data Entry Operator	1	22433		1	23555	5889	0	29444	12	3.53
PM	NVBDCP	State	Insect Collector	2	29349		2	30816	7704	0	38520	12	9.24
PM	NTEP	State	Consultant, NTEP (Tech)	1	90065		1	94568	23642	0	118210	12	14.19
PM	NTEP	State	Store assistant (SDS)	1	21722		1	22808	5702	0	28510	12	3.42
PM	NTEP	State	ACSM /IEC Officer	0	50353			52871	13218	0	66089	12	0.00
SD	IDSP	State	State Epidemiologist	1	85103		1	89358	22340	0	111698	12	13.40
SD	IDSP	State	State Microbiologist	1	85103		1	89358	22340	0	111698	12	13.40
SD	IDSP	State	Entomologists	1	78011		1	81912	20478	0	102390	12	12.29
PM	NTEP	State	Medical Officer - STC	1	78011		1	81912	20478	0	102390	12	12.29
PM	NTEP	State	Driver for Mobile IEC Van	0	18887		0	19831	4958	0	24789	12	0.00
PM	HSS	State	Accounts Manager (Jr), PTC	1	66662		1	69995	17499	0	87494	12	10.50
PM	NMHP	State	Consultant (Mental Health) Cat-II	1	78011		1	81912	20478	0	102390	12	12.29
PM	NMHP	State	State Programme Assistant	0			0	46650	11663	0	58313	12	0.00
PM	NTCP	State	Consultant, NCD (Cat-II)	1	78011		1	81912	20478	0	102390	12	12.29
PM	NTCP	State	Programme Assistant	1	40873		1	42917	10729	0	53646	12	6.44
PM	NPCDCS	State	Consultant, NCD (Tech)	1	90065		1	94568	23642	0	118210	12	14.19
PM	NVHCP	State	Asst. Manager	1	50175		1	52684	13171	0	65855	12	7.90
PM	NTCP	State	Asst. Manager, Legal Affairs	1	50175		1	52684	13171	0	65855	12	7.90
PM	NPCB & VI	State	Accounts Manager	1	78011		1	81912	20478	0	102390	12	12.29
PM	NPCB & VI	State	Admin. Asst. (Jr. Prog. Asst.)	1	28958		1	30406	7602	0	38008	12	4.56
PM	NPCDCS	State	Consultant, NCD (Cat-I)	1	89179		1	93638	23410	0	117048	12	14.05
PM	NPCDCS	State	State Data Manager (1 new)	0		1	1	60568	15142	0	75710	12	9.09
DEO	NPCDCS	State	DEO	1	22433		1	23555	5889	0	29444	12	3.53
DEO	NPCB & VI	State	Data Entry Operator	1	22433		1	23555	5889	0	29444	12	3.53
SSO	NPCB & VI	State	Support staff	1	17370		1	18239	4560	0	22799	12	2.74
PM	RCH	District	District Programme Manager - KBK	11	78011		11	81912	20478	3000	105390	12	139.11
PM	RCH	District	District Programme Manager - Non KBK	19	78011		19	81912	20478	0	102390	12	233.45
PM	RCH	District	Consultant CoE (CH) at Sisu Bhawan	1	78011		1	81912	20478	0	102390	12	12.29
PM	RCH	District	Consultant CoE (MH) at SCB MCH	1	78011		1	81912	20478	0	102390	12	12.29
PM	RCH	District	Deputy Manager RCH - KBK	11	61344		11	64411	16103	2400	82914	12	109.45
PM	RCH	District	Deputy Manager RCH - Non KBK	19	61344		19	64411	16103	0	80514	12	183.57
PM	RCH	District	Asst. Manager (IEC/ BCC & Training) - KBK	11	50175		11	52684	13171	1800	67655	12	89.30
PM	RCH	District	Asst. Manager (IEC/ BCC & Training) - Non KBK	19	50175		19	52684	13171	0	65855	12	150.15
PM	RCH	District	Asst. Manager, Legal affairs & institutional strengthening - KBK	11	50175		11	52684	13171	1800	67655	12	89.30
PM	RCH	District	Asst. Manager, Legal affairs & institutional strengthening - non KBK	19	50175		19	52684	13171	0	65855	12	150.15
PM	RCH	District	Asst. Manager RBSK/RKSK - KBK	11	50175		11	52684	13171	1800	67655	12	89.30
PM	RCH	District	Asst. Manager RBSK/RKSK - Non KBK (incl. 3 MCHs + Capital Hosp., BBSR+RGH, Rourkela)	24	50175		24	52684	13171	0	65855	12	189.66

D. B. S.
15/3/2024

Details of Programme Management HR Approved in NHM PIP 2025-26

Category	Pool	State/ District/ Block	Position Name	Positions Approved in FY 25-26	Base salary Approved in 2024-25	New / Dropped Positions Approved in FY 25- 26	Total Positions Approved in FY 25-26	Base salary Approved in PIP 2025-26 (5% increment on base 24- 25)	PI (25% (SHSRC PI 15%))	KBK Incentive	Total salary p.m.	No of months salary Approved	Total budget
PM	RCH	District	Jr Hospital Manager at SDH - KBK	10	34666		10	36399	9100	1200	46699	12	56.04
PM	RCH	District	Jr Hospital Manager at SDH - Non KBK	23	34666		23	36399	9100	0	45499	12	125.58
PM	RCH	District	Hospital Manager at DHH - KBK	17	50175		17	52684	13171	1800	67655	12	138.02
PM	RCH	District	Hospital Manager at DHH - Non KBK	34	50175		34	52684	13171	0	65855	12	268.69
PM	HSS	District	Asst. Manager Community Process - KBK	11	50175		11	52684	13171	1800	67655	12	89.30
PM	HSS	District	Asst. Manager Community Process - Non KBK	19	50175		19	52684	13171	0	65855	12	150.15
PM	HSS	District	Asst. Manager, Quality Assurance - KBK	11	50175		11	52684	13171	1800	67655	12	89.30
PM	HSS	District	Asst. Manager, Quality Assurance - Non KBK	19	50175		19	52684	13171	0	65855	12	150.15
SD	IDSP	District	Dist Epidemiologists KBK- Norms for new entrants to be followed as mentioned in PIP 2022-23	11	90420		11	94941	23735	3000	121676	12	160.61
SD	IDSP	District	Dist Epidemiologists Non KBK- Norms for new entrants to be followed as mentioned in PIP 2022-23	19	85103		19	89358	22340	0	111698	12	254.67
SD	IDSP	District	Junior Epidemiologists	5	24406		5	25626	6407	0	32033	12	19.22
SD	IDSP	District	Public Health Specialists	5	24406		5	25626	6407	0	32033	12	19.22
PM	RCH	District	District Data Manager - KBK	11	61344		11	64411	16103	2400	82914	12	109.45
PM	RCH	District	District Data Manager - Non KBK	19	61344		19	64411	16103	0	80514	12	183.57
PM	RCH	District	Block Data Manager (Urban) - KBK	11	22433		11	23555	5889	800	30244	12	39.92
PM	RCH	District	Block Data Manager (Urban) - Non KBK	39	22433		39	23555	5889	0	29444	12	137.80
PM	RCH	District	District Accounts Manager - KBK	11	67018		11	70369	17592	2400	90361	12	119.28
PM	RCH	District	District Accounts Manager - Non KBK	19	67018		19	70369	17592	0	87961	12	200.55
PM	RCH	District	Accountant cum DEO at DPMU - KBK	58	25626		58	26907	6727	1000	34634	12	241.05
PM	RCH	District	Accountant cum DEO at DPMU - Non KBK	126	25626		126	26907	6727	0	33634	12	508.55
PM	NVBDCP	District	Finance & Logistics Asst(For KBK Districts)	11	29349		11	30816	7704	1200	39720	12	52.43
PM	NVBDCP	District	Finance & Logistics Asst(For Non KBK Districts)	19	29349		19	30816	7704	0	38520	12	87.83
PM	RCH	District	Accountant cum DEO at DHH - KBK	11	25626		11	26907	6727	1000	34634	12	45.72
PM	RCH	District	Accountant cum DEO at DHH - Non KBK	21	25626		21	26907	6727	0	33634	12	84.76
PM	RCH	District	Accountant cum DEO at SDH - KBK	10	25626		10	26907	6727	1000	34634	12	41.56
PM	RCH	District	Accountant cum DEO at SDH - Non KBK	23	25626		23	26907	6727	0	33634	12	92.83
PM	RCH	District	Office Assistant at DPMU - KBK	11	22433		11	23555	5889	800	30244	12	39.92
PM	RCH	District	Office Assistant at DPMU - Non KBK	19	22433		19	23555	5889	0	29444	12	67.13
DEO	RCH	District	DEO at DPMU - KBK	39	22433		39	23555	5889	800	30244	12	141.54
DEO	RCH	District	DEO at DPMU - Non KBK	67	22433		67	23555	5889	0	29444	12	236.73
DEO			Medical Record Assistant at Major Hospital (Hosp Strg.) - KBK (District wise detail breakup is at Annexure) Outsourced staff shall be given remuneration as applicable & contractual staff as per OSHFW society norm.	132	Lumpsum		132					12	479.06
DEO	RCH	District	Medical Record Assistant at Major Hospital (Hosp Strg.) - Non- KBK (District wise detail breakup is at Annexure) Outsourced staff shall be given remuneration as applicable & contractual staff as per OSHFW society norm.	254	Lumpsum		254					12	897.45

D. B. / 15/3/2024

Details of Programme Management HR Approved in NHM PIP 2025-26

Category	Pool	State/ District/ Block	Position Name	Positions Approved in FY 25-26	Base salary Approved in 2024-25	New / Dropped Positions Approved in FY 25- 26	Total Positions Approved in FY 25-26	Base salary Approved in PIP 2025-26 (5% increment on base 24- 25)	PI (25% (SHSRC PI 15%))	KBK Incentive	Total salary p.m.	No of months salary Approved	Total budget
DEO	RCH	District	DEO at RTPCR Lab	30	22433		30	23555	5889	0	29444	12	106.00
PM	RCH	District	Regional Vaccine & Cold Chain Manager - KBK	4	50175		4	52684	13171	1800	67655	12	32.47
PM	RCH	District	Regional Vaccine & Cold Chain Manager - Non KBK	5	50175		5	52684	13171	0	65855	12	39.51
PM	RCH	District	Logistic Manager (Logistic, PROMIS & Immunization) - KBK	11	40873		11	42917	10729	1600	55246	12	72.92
PM	RCH	District	Logistic Manager (Logistic, PROMIS & Immunization) - Non KBK	21	40873		21	42917	10729	0	53646	12	135.19
PM	RCH	District	Cold Chain Technician - KBK	11	25626		11	26907	6727	800	34434	12	45.45
PM	RCH	District	Cold Chain Technician - Non KBK	19	25626		19	26907	6727	0	33634	12	76.69
PM	RCH	District	Sr Health Manager (O&G Spl.) - Sickle Cell	1	90065		1	94568	23642	0	118210	12	14.19
PM	RCH	District	Sr. Manager - Sickle Cell	1	66662		1	69995	17499	0	87494	12	10.50
PM	RCH	District	Scientific Officer - Sickle Cell	2	66662		2	69995	17499	0	87494	12	21.00
PM	RCH	District	Asst. Manager, Accounts - Sickle Cell	1	50175		1	52684	13171	0	65855	12	7.90
PM	RCH	District	Research Assistant - Sickle Cell	2	40873		2	42917	10729	0	53646	12	12.88
PM	RCH	District	Programme Assistant - Sickle Cell	2	40873		2	42917	10729	0	53646	12	12.88
PM	RCH	District	Programme Assistant - Sickle Cell Dist	12	40873		12	42917	10729	0	53646	12	77.25
PM	HSS	District	Asst. Engineer - KBK	11	60103		11	63108	15777	2400	81285	12	107.30
PM	HSS	District	Asst. Engineer - Non KBK	22	60103		22	63108	15777	0	78885	12	208.26
PM	HSS	District	Work Consultant - KBK	34	44679		34	46913	11728	1600	60241	12	245.78
PM	HSS	District	Work Consultant - Non KBK	72	44679		72	46913	11728	0	58641	12	506.66
PM	RCH	District	Office Assistant - Sickle Cell	1	22433		1	23555	5889	0	29444	12	3.53
PM	RCH	District	WIC Operator at RVS/ SVS - KBK	16	22433		16	23555	5889	800	30244	12	58.07
PM	RCH	District	WIC Operator at RVS/ SVS - Non KBK	24	22433		24	23555	5889	0	29444	12	84.80
DEO	RCH	District	Computer operator (DEO) - Sickle Cell	1	22433		1	23555	5889	0	29444	12	3.53
PM	Immunization	District	Computer operator (Immunization Computer Assistant)- KBK	11	25626		11	26907	6727	800	34434	12	45.45
PM	Immunization	District	Computer operator (Immunization Computer Assistant) - Non KBK	19	25626		19	26907	6727	0	33634	12	76.69
PM	HSS	Blood	Driver for Mobile Blood Collection Van (7 new)	11	18887	7	18	19831	4958	0	24789	12	53.54
PM	NVBDCP	District	VBD Consultant(For KBK Districts)	11	61344		11	64411	16103	2600	83114	12	109.71
PM	NVBDCP	District	VBD Consultant(For Non KBK Districts)	19	61344		19	64411	16103	0	80514	12	183.57
SD	NVBDCP	District	Entomologists (5 new)	5	39715		5	41701	10425	0	52126	12	31.28
PM	NLEP	District	District Leprosy Consultant	22	49784		22	52273	13068	0	65341	12	172.50
PM	NTEP	District	Dist Prog Coordinator (Non-KBK)	20	40873		20	42917	10729	0	53646	12	128.75
PM	NTEP	District	Dist Prog Coordinator (KBK)	11	40873		11	42917	10729	1600	55246	12	72.92
PM	NTEP	District	Programme Assistant(1 at IRL + 1 at C&DST)	2	40873		2	42917	10729		53646	12	12.88
PM	NTEP	District	Dist PMDT TB HIV Coordinator (Non-KBK)	20	34488		20	36212	9053	0	45265	12	108.64
PM	NTEP	District	Dist PMDT TB HIV Coordinator (KBK)	11	34488		11	36212	9053	1200	46465	12	61.33
PM	NTEP	District	District PPM Coordinator (Non-KBK)	20	34488		20	36212	9053	0	45265	12	108.64
PM	NTEP	District	District PPM Coordinator (KBK)	11	34488		11	36212	9053	1200	46465	12	61.33
PM	IDSP	District	District Data Manager	30	36619		30	38450	9613	0	48063	12	173.03
DEO	IDSP	District	DEO at SLNMCH, Koraput	1	19775		1	20764	5191	800	26755	12	3.21
DEO	NTEP	District	DEO at ATD&TC, Cuttack	2	19775		2	20764	5191	0	25955	12	6.23

D. B. S.
15/3/2024

Details of Programme Management HR Approved in NHM PIP 2025-26

Category	Pool	State/ District/ Block	Position Name	Positions Approved in FY 25-26	Base salary Approved in 2024-25	New / Dropped Positions Approved in FY 25- 26	Total Positions Approved in FY 25-26	Base salary Approved in PIP 2025-26 (5% increment on base 24- 25)	PI (25% (SHSRC PI 15%))	KBK Incentive	Total salary p.m.	No of months salary Approved	Total budget
PM	NVBDCP	Block	VBD Technical supervisor(For KBK Districts)	81	25626		81	26907	6727	800	34434	12	334.70
PM	NVBDCP	Block	VBD Technical supervisor(For Non KBK Districts)	99	25626		99	26907	6727	0	33634	12	399.57
PM	NVBDCP	Block	Sentinel Site Malaria Technician & Coordinator(For KBK Districts)	38	25626		38	26907	6727	800	34434	12	157.02
PM	NVBDCP	Block	Sentinel Site Malaria Technician & Coordinator(For Non KBK Districts)	52	25626		52	26907	6727	0	33634	12	209.88
PM	NTEP	District	Techinal Officer/ Lab Supervisor	1	35907		1	37702	9426	0	47128	12	5.66
PM	NTEP	District	SA DRTB Centre	4	34488		4	36212	9053	0	45265	12	21.73
PM	NTEP	District	Driver	31	18887		31	19831	4958	0	24789	12	92.22
PM	NTCP	District	Asst. Manager NCD (For Non KBK Districts)	19	50175		19	52684	13171	0	65855	12	150.15
PM	NTCP	District	Asst. Manager NCD (For KBK Districts)	11	50175		11	52684	13171	1800	67655	12	89.30
PM	NPCDCS / HSS	District/ State	Fin. Cum Logistic Consultant - 1 new	28	51417	1	29	53988	13497	0	67485	12	234.85
PM	NPCDCS / HSS	District	Fin. Cum Logistic Consultant (KBK) - 1 new	15	51417	1	16	53988	13497	1800	69285	12	133.03
PM	NPCDCS	District	District Program Coordinator	4	39809		4	41799	10450	1600	53849	12	25.85
DEO	NPCDCS	District	DEO	10	22433		10	23555	5889	800	30244	12	36.29
PM	RCH	Block	Block Programme Manager - KBK	102	34666		102	36399	9100	1200	46699	12	571.60
PM	RCH	Block	Block Programme Manager - Non KBK	212	34666		212	36399	9100	0	45499	12	1157.49
PM	RCH	Block	Block Data Manager - KBK	102	22433		102	23555	5889	800	30244	12	370.19
PM	RCH	Block	Block Data Manager - Non KBK	212	22433		212	23555	5889	0	29444	12	749.06
PM	RCH	Block	Block Accounts Manager - KBK	102	25626		102	26907	6727	1000	34634	12	423.92
PM	RCH	Block	Block Accounts Manager - Non KBK	212	25626		212	26907	6727	0	33634	12	855.65
PM	NTEP	District	Senior Treatment Supervisor (STS) (Non-KBK)	223	29171		223	30630	7658	0	38288	12	1024.59
PM	NTEP	District	Senior Treatment Supervisor (STS) (KBK)	102	29171		102	30630	7658	1000	39288	12	480.89
PM	NTEP	District	Senior TB Lab Supervisor (STLS) (Non-KBK)	78	29171		78	30630	7658	0	38288	12	358.38
PM	NTEP	District	Senior TB Lab Supervisor (STLS) (KBK)	32	29171		32	30630	7658	1000	39288	12	150.87
PM	NVBDCP	District	Insect Collector	10	29171		10	30630	7658		38288	12	45.95
			Grand Total (Estimated Budget)	3948		10	3958						21153.09
			Proposal for SHSRC, budgetd under HSS-11, SI-193										138.18
			Balance estimated Budget										21014.91
			Approved Budget 85% as per last year's expenditure i.e. 80% approx. expenditure reported in 2022-23 (Approved under HSS-9, SI-185.3)										17863.04

D. B. / 15/3/2024

Medical Record Assistant/ DEO for IHIP Implementation

Sl. No.	Name of the Districts	Medical Record Assistant/ DEOs at facility level IHIP Entry					Total Approval of Medical Record Assistants/ DEOs at facility level for IHIP Entry
		NHM SD HR	NHM PM HR				
			Approved in 2020-21 for Facilities	Approved in 2021-22 for Facilities	Medical Record Assistant/ DEO for Other Establsihements (DPMU & IDSP Cell) approved in 2021-22	Total Approval for Facilities	
1	Angul	3	2	7	1	10	13
2	Balasore	4	2	11	1	14	18
3	Baragarh	4	2	10	1	13	17
4	Bhadrak	2	2	3	1	6	8
5	Bolangir	4	2	11	1	14	18
6	Boudh	1	2	2	1	5	6
7	Cuttack	4	2	16	1	19	23
8	Deogarh	1	2	1	1	4	5
9	Dhenkanal	3	2	7	1	10	13
10	Gajapati	2	2	4	1	7	9
11	Ganjam	7	2	18	1	21	28
12	Jagatsinghpur	3	2	6	1	9	12
13	Jajpur	3	2	7	1	10	13
14	Jharsuguda	2	2	2	1	5	7
15	Kalahandi	4	2	12	1	15	19
16	Kandhamal	4	2	9	1	12	16
17	Kendrapara	3	2	4	1	7	10
18	Keonjhar	4	2	12	1	15	19
19	Khurda	3	2	11	1	14	17
20	Koraput	4	2	10	1	13	17
21	Malkangiri	2	2	4	1	7	9
22	Mayurbhanj	7	2	16	1	19	26
23	Nawarangpur	3	2	6	1	9	12
24	Nayagarh	3	2	8	1	11	14
25	Nuapada	2	2	2	1	5	7
26	Puri	4	2	11	1	14	18
27	Rayagada	4	2	6	1	9	13
28	Sambalpur	3	2	8	1	11	14
29	Sonepur	2	2	2	1	5	7
30	Sundargarh	5	2	14	1	17	22
31	Capital Hospital, BBSR		5	0		5	5
32	RGH, Rourkella		4	0		4	4
Sub Total		100	69	240	30	339	439
33	SCB MCH, Cuttack		13	0		13	13
34	MKCG, MCH Berhampur		13	0		13	13
35	VIMSAR, MCH Burla		15	0		15	15
36	SVPPGIP, Cuttack		3	0		3	3
37	SLN MCH, Koraput			1		1	1
38	State/ IDSP Cell				2	2	2
Sub Total		0	44	1	2	47	47
Total		100	113	241	32	386	486

D. B. G.
15/3/2024

HSS-10_Enhancing HR_Odisha

S.No.	Scheme/ Activity	Approval 2024-26							
		Unit of Measure	Unit Cost (Rs)	Unit Cost (Rs. Lakhs)	F.Y. 2024-25		F.Y. 2025-26		State's Remarks
					Quantity/ Target	Budget (Rs. Lakhs)	Quantity/ Target	Budget (Rs. Lakhs)	
	Total Enhancing HR					1935.65		1620.33	
191	DNB/CPS courses for Medical doctors					1336.64		1312.34	
191.1	CPS course			-		-			Not Proposed this year
191.2	NBE Diploma Courses	Lumpsum		-	1	1,196.84	1	1,172.54	Detail proposal placed at NBE Write-up Annexure-HSS-10 Estimated Budget for 2024-25: Rs.1994.73 lakhs Budget in the 1st year reduced to 60% of total estimated budget in view following reasons: 1.Rollout of all streams planned under NBE course may take time 2. Less no. of student intake in each stream expected against the target as planned under NBE course Estimated Budget for 2025-26: Rs.1675.06 lakhs Budget in the 2nd year reduced to 70% of total estimated budget in view following reasons: 1.Rollout of all streams planned under NBE course may take time 2. Less no. of student intake in each stream expected against the target as planned under NBE course
191.3	PGDHM Courses	Per Person	365000	3.65	30	97.50	30	97.50	Background: 1 year PGDPHM Course of MBBS Doctors (Regular MBBS doctor) at IIPH-BBSR. Proposal for 2022-23: = 30 person & 2023-24:= 30 Persons Ach. during 2022-23 : 15 person Proposed ach. till Mar'24: 30 person As per the decision taken at Govt. level all Medical Officers of the State will be trained in public health course to strengthen them in Public Health Cadre in the State Proposed Load for 2024-25: 30 person Proposed Load for 2025-26: 30 person Unit Cost revised from Rs.3.25 lakhs to Rs.3.65 lakhs as per Gol Letter No. Z-18015/6/2023-NHM-II Budgeted 90%
191.4	Technical & Management training of MBBS Doctors					42.30		42.30	Ongoing Activity; Approved last year Budget Shifted from HSS-7
191.4.1	30 days Induction training for newly appointed MBBS doctor at State Level	per person	47000	0.47	90	42.30	90	42.30	Ongoing Activity: Load for 2022-23: 90 & 2023-24: 90 person Ach. During 2022-23: 60 person Projected Ach till Mar'24: 60 person Proposed during 2024-26 : 180 person (for newly recruited Mos) 2024-25: 90 MOs 2025-26: 90 Mos

D. B. Singh
15/3/2024

S.No.	Scheme/ Activity	Unit of Measure	Unit Cost (Rs)	Unit Cost (Rs. Lakhs)	F.Y. 2024-25		F.Y. 2025-26		State's Remarks
					Quantity/ Target	Budget (Rs. Lakhs)	Quantity/ Target	Budget (Rs. Lakhs)	
192	Training Institutes and Skill Labs					599.01		307.98	
192.1	Strengthening of Nursing Institutes & Skill Lab					394.23		307.98	
192.1.1	Setting up of Skill Lab (Non recurring)	Lumpsum	2000000	20.00	3	60.00	-	-	<p>Ongoing Activity: One time establishment cost (Non recurring)</p> <p>Background : Total skill labs sanctioned- 30 (Comprehensive - 3 & Mini - 27)</p> <p>1. Comprehensive skill labs : 3 (SNC Berhampur at CON Berhampur, CSL Sundergarh at CON Sundergarh & CSL Capital Hospital BBSR)</p> <p>2. Mini Skill labs : 27 (ANMTC-21, CON -6)</p> <p>Current status: 3 Comprehensive skill labs are conducting trainings for in-service nursing officers , nursing faculties . All mini skill labs are utilised for training of pre-service students.</p> <p>Out of 27 mini skill labs ,civil work for the skill labs at all the institutions are completed except Malkangiri, Deogarh & Gajapati as there were no space at these ANMTC buildings only the required mannequins/ items/ articles were procured for educating the students. Now new ANMTC building for these 3 institutions have been established.</p> <p>Proposal with justification: It is proposed for Establishment of New Skill labs at Malkangiri, Deogarh & Gajapati</p> <p>Budget Proposed @ Rs. 20.00 Lakhs for establishment and renovation of the skill labs of 3 new ANMTC building (Malkangiri,Gajapati & Deogarh) for enhancement of the RMNCH+A skills of Nursing Officers, ANMs and nursing students of the district.</p> <p>Total Budget Proposed : Rs. 20.00 Lakhs per unit (as per Gol norms) x 3 insts. = Rs. 60.00 lakhs</p>
192.1.2	Recurring expenses for Skill lab			-		261.02		243.02	Ongoing Activity
192.1.2.1	Recurring Expenses for Comprehensive Skill Lab	Per CSL	200000	2.00	3	6.00	3	6.00	3 Comprehensive skill lab (CSL) @Rs.2.00 lakhs per annum x 3= Rs.6.00 lakhs (CSL at Bhubaneswar, Sundergarh , SNC Berhampur)
192.1.2.2	Recurring Expenses for Mini Skill Lab	Per Skill Lab	25000	0.25	27	6.75	27	6.75	21 ANMTCs & 6 College of Nursing (Dhenkanal, Kalahandi, Kandhamal, Nawarangpur, Cuttack & Burla)

D. B. S.
15/3/2024

S.No.	Scheme/ Activity	Unit of Measure	Unit Cost (Rs)	Unit Cost (Rs. Lakhs)	F.Y. 2024-25		F.Y. 2025-26		State's Remarks
					Quantity/ Target	Budget (Rs. Lakhs)	Quantity/ Target	Budget (Rs. Lakhs)	
192.1.2.3	Strengthening of Other Nursing labs (Non recurring)	Per unit	500000	5.00	10	50.00	8	40.00	<p>Ongoing Activity: One time Grant under Non-recurring component:</p> <p>Background: Total 29 Nursing institutions (8 CoN, 21 ANMTCs) are functional. The labs of 08 CoN & 3 ANMTCs (Rayagada,Malkanagiri,Gajapati) were strengthened during PIP 2022-24</p> <p>As per revised INC , MOHFW GoI guidelines the Nursing labs of the institutions are be updated with advanced skill training models ,mannequins ,models etc and which are to arranged in the designated labs like fundamental lab, community lab, nutrition lab,pre-clinical Science lab etc. as per the prescribed guideline of INC. Thus the labs of the 18 ANMTCs are to be strengthened.</p> <p>Proposal: 2024-25: 10 ANM TCs & 2025-26 : 8 ANMTCs</p> <p>Strengthening of other Nursing labs in 2024-25- i.e. Fundamental Lab, community Lab, Nutrition Lab, Pre-Clinical Science lab at ANMTCs for 10 Govt. ANMTC at Bhubaneshwar , Kalahandi , Subarnapur, Berhampur, Dhenkanal, Kendrapara, Boudh, Kandhamal, Koraput & Sambalpur.</p> <p>Strengthening of other Nursing labs in 2025-26- i.e. Fundamental Lab, community Lab, Nutrition Lab, Pre-Clinical Science lab at ANMTCs for 8 Govt. ANMTC at Balasore, Bolangir, Baripada, Deogarh, Nayagarh, Keonjhar, Puri, Sundargarh.</p> <p>Budget per unit:</p> <p>Rs. 4.00 lakhs (as per Indian Nursing Council norms , New Delhi) for models, 3D structure, dummy, articles, instruments and PVC charts .</p> <p>Rs. 1.00 lakhs for furniture, fixture and storage.</p> <p>Total Budget for 2024-25: Rs. 5.00 lakhs per unit * 10 = 50 lakhs</p> <p>Total Budget for 2025-26: Rs. 5.00 lakhs per unit * 8 = 40 lakhs</p>
192.1.2.4	Strengthening of Library	per unit per annum	500000	5.00	10	50.00	11	55.00	<p>Ongoing Activity: One time Grant under Non - recurring component:</p> <p>Background: Total 29 Nursing institutions (8 CoN, 21 ANMTCs) . Library books have been provided to 21 ANMTCs during 2014-15 and during 2022-24 provision was made for 08 CoN .</p> <p>As per MOHFW /INC guideline, the nursing libraries must have updated and latest edition of nursing manuals and books and speciality subject books for improving the knowledge of staffs as well as students . So latest edition of books are to be procured for the 21 ANMTCs .</p> <p>Proposal: 2024-25: 10 ANM TCs & 2025-26 : 11 ANMTCs</p> <p>Proposed to strengthen existing library at ANMTCs for 10 Govt. ANMTC Bhubaneshwar , Kalahandi , subarnapur, Berhampur , Dhenkanal, Kendrapara, Boudh,Kandhamal,Koraput & Sambalpur .</p> <p>Budget per unit:</p> <p>1.00 lakhs for furniture for storage of books & 4.00 lakhs for books, annual subscription of journals & magazines. Latest edition of books to be procured as per Indian Nursing Council revised syllabus & updated ANM curriculum.</p> <p>Total budget for 2024-25: Rs. 5.00 lakhs per unit * 10 = Rs.50.00 lakhs</p> <p>Total budget for 2025-26: Rs. 5.00 lakhs per unit * 11 = Rs.55.00 lakhs</p>

D. B. Singh
15/3/2024



S.No.	Scheme/ Activity	Unit of Measure	Unit Cost (Rs)	Unit Cost (Rs. Lakhs)	F.Y. 2024-25		F.Y. 2025-26		State's Remarks
					Quantity/ Target	Budget (Rs. Lakhs)	Quantity/ Target	Budget (Rs. Lakhs)	
192.1.2.5	Computer/ IT lab/ Smart Classroom	per unit per annum							Ongoing Activity: One time Non-Recurring cost Background: Total 29 Nursing institutions (8 CoN, 21 ANMTCs) . 08 CoN were supported in PIP 2022-24 .Digital board for teaching is an alternative to the traditional black and whiteboards. It is an interactive screen that displays text, images, videos, etc., which helps students visualize content better. Average students at each ANMTC - 40 to 50 per year . Proposal of 1 smart Borad for each ANMTCs (total 21 ANMTCs). Budget Head: i. Digital classroom board (65") with accessories @ Rs. 1.00 Lakhs per unit x 21 = Rs. 21.00 Lakhs Total Budget for 2024-25: Rs. 1.00 Lakhs per unit x 21 units= Rs. 21.00 Lakhs Total Budget for 2025-26: Rs. 4.00 Lakhs per unit x 2 units= Rs. 8.00 Lakhs
192.1.2.5.1	Computer/ IT lab/ Smart Classroom for 2024-25	per unit per annum	100000	1.00	21	21.00		-	
192.1.2.5.2	Computer/ IT lab/ Smart Classroom for 2025-26	per unit per annum	400000	4.00		-	2	8.00	
192.1.2.6	Furniture /fixture for classrooms	Per Classroom	200000	2.00	4	8.00	4	8.00	Ongoing activity: One time Background: Total Govt. 29 Nursing institutions: 21 ANMTCs & 08 CoN. 8 CoN & 17 ANMTCs are having adequate fixture & furniture according to the student strength. The classrooms of the 4 ANMTCs at Gajapati , Deogarh ,Sambalpur,Keonjhar are to be strengthened with adequate furniture and fixture . As per MOHFW, Gol a Nursing institution should be furnished classroom for advanced nursing skill trainings as per the annual intake capacity. Proposal: 2024-25: 2 ANMTCs & 2025-26: 2 ANMTCs Proposed to strengthen the classrooms of ANMTC Gajapati & Deogarh in 2024-25 & ANMTC Sambalpur & Keonjhar in 2025-26 : One time procurement and installation of Fixture and furniture for 2 numbers of classrooms each of two institutions per year . Total Budget 2024-26 : @Rs.2.00 lakhs per class room x 2 class room x 2 ANMTC in each year= Rs.8.00 lakhs
192.1.2.7	Outsourcing of teaching services for computer lab	per unit per annum	45000	0.45	29	13.05	29	13.05	Ongoing Activity Hiring Computer Instructors for existing computer labs at ANMTCs- 21, & College of Nursing-8. Hiring is being done through empanelment process from market.

D. B. / 15/8/2024

S.No.	Scheme/ Activity	Unit of Measure	Unit Cost (Rs)	Unit Cost (Rs. Lakhs)	F.Y. 2024-25		F.Y. 2025-26		State's Remarks
					Quantity/ Target	Budget (Rs. Lakhs)	Quantity/ Target	Budget (Rs. Lakhs)	
192.1.2.8	Pre-service development cost								Ongoing Activity: Proposal: 1. For 8 Nursing Colleges @ Rs. 5.00 Lakhs/institution (Dhenkanal, Kandhamal, Kalahandi, Nabarangpur, Sundergarh, CoN Burla, Berhampur & Cuttack) Total Budget for CoN: Rs. 5 lakhs X 8 = Rs. 40.00 Lakhs 2. For 21 ANMTC @Rs. 3.00 Lakhs X 21 ANMTC= Rs. 63.00 lakhs. Total: Rs.103.00 Lakhs Head of expenses: Recurring cost like Includes stationery cost, office supplies, internet and telephone expenses, AMC, recurring costs for labs, subscription of journals and other miscellaneous expenses AND POL or arranging transportation for clinical site and community visits of nursing students
192.1.2.8.1	Pre-service development cost of CoN	Per unit	500000	5.00	8	40.00	8	40.00	
192.1.2.8.2	Pre-service development cost for ANMTC	Per unit	300000	3.00	21	63.00	21	63.00	
192.1.2.9	Technical Advisory Group meeting at state level	per meeting	10000	0.10	4	0.40	4	0.40	Ongoing Activity proposed as approved last year
192.1.2.10	TAG meeting at SNC	per meeting	3000	0.03	4	0.12	4	0.12	Ongoing Activity proposed as approved last year
192.1.2.11	Rewards & Recognition for meritorious students	Lumpsum	150000	1.50	1	1.50	1	1.50	Ongoing activity with revised unit cost Background : The best performing nursing students from ANM/GNM/BSc/ PBBSc/ MSc / PB Diploma etc. are to be felicitated with award and mementos for motivation and encouragement of the students. 1) Felicitation to Toppers /Best performer students in shape of Award for minimum 18 participants on the basis of merit & recommendation of the committee. 2) venue arrangement cost 3) Refreshment cost 4) Miscellaneous cost
192.1.2.12	Office contingency for Nursing Management Supportive Unit operational at Directorate of Nursing	Per month	10000	0.10	12	1.20	12	1.20	Ongoing Activity with revised unit cost Background: Provision of fund for Office contingency for NMSU operational at Directorate of Nursing (organizing meeting, procurement for office consumables, printing cost, repair and maintenance, procuring electrical and electronic items , refilling , banner cost etc) Proposed Budget: Rs.10000/- per month x12 months= Rs. 1.20 Lakhs
192.1.3	Training & Capacity Building					73.21		64.96	
192.1.3.1	Training (Implementation of Clinical Establishment Act)			0.00		0.00		-	Funding under State budget
192.1.3.2	Promotional Training of ANMs to lady health visitor etc.			0.00		0.00		-	Funding under State budget
192.1.3.3	Training of ANMs, Staff nurses, AWW, AWS			0.00		0.00		-	Thematic Training proposed in respective heads

D. B. Singh
15/3/2024



S.No.	Scheme/ Activity	Unit of Measure	Unit Cost (Rs)	Unit Cost (Rs. Lakhs)	F.Y. 2024-25		F.Y. 2025-26		State's Remarks
					Quantity/ Target	Budget (Rs. Lakhs)	Quantity/ Target	Budget (Rs. Lakhs)	
192.1.3.4	Training (quality, record keeping etc) for lab technician on tests that are not covered under National disease control programs (Communicable and non-communicable).			0.00		0.00	-		Not Proposed
192.1.3.5	6 week training of faculty members from ANM / GNM schools at the State Nodal Centre, Berhampur	15/batch	1179400	11.79		-	-		Activity Dropped
192.1.3.6	6 days training (ToT) of Nurse Trainers and Medical Officers on Skills Lab at National Skills lab, Delhi	Per person	25000	0.25	3	0.75	-		Ongoing activity Background: The 3 newly recruited nurse trainers are to be trained in national level skill lab at NIHF Newdelhi Proposal 2024-25: 3 person
192.1.3.7	6 days DAKSH training for faculty and staff nurses	16 per batch	132000	1.32	28	36.96	28	36.96	Ongoing activity Proposal for DAKSH training In NHM PIP 2024-25 at CSL Capital Hospital, CSL ,Sundargarh will conduct 10 batches each & SNC Berhampur will conduct 8 batchper annum (total-28 batches) x @Rs.1.32 per training Newly recruited nursing officers will be included in the training
192.1.3.8	Refresher training for Nursing Consultants & Nurse trainers	Per Person	35000	0.35	17	5.95	17	5.95	One time National level training at simulation labs at SGT University, New Delhi/ NIHF New Delhi/ others for comprehensive skill building training on RMNCH+A components.
192.1.3.9	One day state level review meeting for principals & Nursing Superintendents.	Per meeting	20000	0.20	4	0.80	4	0.80	Ongoing activity: Total 4 meeting per annum two numbers of biannual meeting for Education & clinical sector organised by Directorate of Nursing . Budget Proposed for 2024-25: Rs. 20000/- x 4 meeting= Rs.80000/- for state level activity.
192.1.3.10	2days State level workshop for nursing personnel	Per meeting	400000	4.00	1	4.00	1	4.00	Ongoing activity: Background: The knowledge development programme for nursing officers and faculties will be organized at College of Nursing VIMSAR Burla & College of Nursing Sundargarh for Nursing officers/ Faculties/ Students/ Nursing Administrators/ Consultants etc. Budget proposed for 2024-25: 1 (CoN VIMSAR Burla) Budget proposed for 2025-26: 1 (CoN Sundargarh)
192.1.3.11	6 days refresher training for 6 weeks trained nursing faculties.	Per batch	133168	1.33	2	2.66	2	2.66	Ongoing activity: Background: SNC Berhampur will conduct 6 days refresher training for the participants /teaching faculties who had earlier attended the 6 weeks training. To update the skills and knowledge of the participants it is necessary to conduct the refresher training, @ two batches per annum (16 participants per batch). Proposal for 2024-25 & 2025-26: 2 batches per year proposed

D. B. G.
15/3/2024

S.No.	Scheme/ Activity	Unit of Measure	Unit Cost (Rs)	Unit Cost (Rs. Lakhs)	F.Y. 2024-25		F.Y. 2025-26		State's Remarks
					Quantity/ Target	Budget (Rs. Lakhs)	Quantity/ Target	Budget (Rs. Lakhs)	
192.1.3.1 2	Administrative and management training for clinical Sr. Nursing personnel working at DHH/MCH (virtual mode)	per person	25000	0.25	30	7.50	-	-	Ongoing activity: Recurring activity Background: For strengthening the clinical cadre, the managerial and leadership capacity of Sr. clinical nursing personnel are to be enhanced by training programmes. Sr. Nursing personnel like NS/DNS/ANS/ Ward in-charge are dealing with the supervisory and administrative activities of the Nursing officers. Sr. Nursing personnel of 30 DHH, capital hospital, RGH, 8 MCH are to be trained. In the year 2022-24 total 30 senior clinical staffs of 14 districts (2 participants from each district) were trained at NIHF New Delhi. 1 batch @30 participants per batch to be organized at national level training institutions.
192.1.3.1 3	Onsite mentoring at Delivery point /School & college of Nursing	per visit	8000	0.08	48	3.84	48	3.84	Ongoing activity: The institutions such as CSL at Capital Hospital, CSL at Sundergarh, SNC at College of Nursing Berhampur & Directorate of Nursing will conduct 12 visits each per annum per institution to Govt Nursing training institutions/Delivery points for onsite mentoring and quality assessment Proposed Budget for 2024-25 & 2025-26: @ Rs.8000/- Per visit (for a team of two representatives from CLS, SNC & Directorate of Nursing) x 12 visits per annum x 4 institution = Rs. 3.84 Lakhs
192.1.3.1 4	Continues Nursing education program for Nursing Officers (Virtual mode) organized by Govt. Nursing institution level	Per meeting	25000	0.25	29	7.25	29	7.25	Ongoing Activity CNE programme for Nursing officers for knowledge updation and strengthen the clinical hands-on practices, Duration of min 4hrs for 2 days conducted in Hybrid mode (70% virtual 30% Physical) organize single batch CNE programme at Govt. Nursing institution level (21 ANMTC & 8 CON), per batch 500 Nursing Officers & faculties/Students as participants Proposed Budget for 2024-25 & 2025-26: Rs. 25,000/- per batch x 29 Institutions = Rs.7.25 Lakhs
192.1.3.1 5	Guest faculty /Honorarium for New BSc Nursing /Super specialty nursing course	Per unit	600	0.01	550	3.30	550	3.30	Ongoing Activity For strengthening the upgraded Nursing training institutions. Engagement of qualified guest faculty {MSc nursing (10 years teaching experience) /PHD Nursing faculty/ above MBBS or MD/MS Doctors} for taking classes of the graduate and post graduate or Super specialty nursing courses at the 8 upgraded Nursing Colleges and 3 SMTIs (SCB MCH Cuttack, MKCG MCH, Berhampur & VSSMCH, Burla). Proposed Budget for 2024-25 & 2025-26: Rs.600 per hr x 50 sessions per institution x 11 = 3.30 lakhs.
192.1.3.1 6	State level observation of International Nursing days	Lumpsum	20000	0.20	1	0.20	1	0.20	New Activity Background: Proposal for observation of International Nurses Day, Midwives Day & to conduct reward & recognition functions on International Nurses Day & Midwives Day at State level.

D. B. G.
15/8/2024

S.No.	Scheme/ Activity	Unit of Measure	Unit Cost (Rs)	Unit Cost (Rs. Lakhs)	F.Y. 2024-25		F.Y. 2025-26		State's Remarks
					Quantity/ Target	Budget (Rs. Lakhs)	Quantity/ Target	Budget (Rs. Lakhs)	
192.1.3.1 7	Strengthening of Directorate of Nursing & Nursing cell	per unit	80000	0.80		0.00		-	Activity Dropped
192.2	Strengthening of other Training Institutes					204.78		0.00	0.00
192.2.1	Nodal Training Centre for Laparoscopic Sterilization training	Lumpsum		0.00		0.00		-	Not proposed
192.2.2	Establishment of NSV Training Centre	Lumpsum		0.00		0.00		-	Proposed under RCH-6 State Specific Family Planning Component
192.2.3	Strengthening of CAC Training Centres	Lumpsum	200000	2.00	1.00	2.00		-	Detail proposal at Training Institutes & Skill Lab Write-up Justification Annexure
192.2.4	Setting up of DTU & SBA Training Centres	Lumpsum	19709616	197.10	1	197.10		-	<p>Status: Ongoing SAB Venue: As per PIP: 2022-24 total 15 existing SAB venues have been strengthened. Total functional SAB Venues in the State is 64. To accommodate enhance requirement of SAB training for CHOs, As the existing SAB venues were set up since 2011-12 and as per the actual requirement of 15 districts, it is estimated for 26 SAB venues (Existing & New) of 15 districts needs to be strengthened during FY:2024-25. Budget Proposal: 2024-25 Rs. 71.89 lakh for SAB Venues. District wise Detail Budget is annexed at Write-up Annexure-HSS-10 No proposal for 2025-26. DTUs: At District Training Unit (DTU) different Training programmes under RMNCAH+N, NCD & DCP are organised apart from SAB Training. DTUs are also utilised for district level review meeting and other administrative meeting. During 2018-19 & 2019-20, 15 districts have been strengthened. Proposal: As per actual requirement 19 DTUs of remaining 15 Districts need to be strengthened during 2024-25. Proposed Budget: 2024-25 : Rs.125.21 Lakh for DTUs. District wise Detail Budget is annexed at Write-up Annexure-HSS-10 No proposal for 2025-26.</p>
192.2.5	Setting up of EmOC Training Centres	Per unit	567989	5.68	1	5.68		-	<p>Ongoing Activity: 1. EmOC training Centre: Functional at 1 venue i.e. SCB,MCH. Site in readiness Background: BEmOC training centre is functional at 3 old MCHs. As per the requirement of BEmOC training for 4 southern districts of Odisha i.e. Koraput, Malkangiri, Nawarangpur, Rayagada will be accommodated at Sahid Laxman Nayak (SLN) MCH, Koraput (New MCH) . So New Proposal for BEmOC training Centre at Deptt of O&G , SLN MCH Koraput needs to be strengthened. Budget proposed for 2024-25: @ 5.68 lakh for SLN MCH Koraput towards BEmOC Site Strengthening Detail budget is placed at Write-up Annexure-HSS-10 No requirement for 2025-26</p>

D. B. S.
15/3/2024

HSS-10_Enhancing HR_2024-26

Sl. No.	Name of the District	Budget Approved		Total
		2024-25	2025-26	
1	Angul	0.00	0.00	0.00
2	Balasore	26.18	8.95	35.13
3	Baragarh	13.99	0.00	13.99
4	Bhadrak	0.00	0.00	0.00
5	Bolangir	26.32	8.95	35.27
6	Boudh	18.87	3.95	22.82
7	Cuttack	0.70	0.70	1.40
8	Deogarh	26.70	14.70	41.40
9	Dhenkanal	27.89	10.20	38.09
10	Gajapati	26.95	14.95	41.90
11	Ganjam	48.11	21.25	69.36
12	Jagatsinghpur	3.48	0.00	3.48
13	Jajpur	0.00	0.00	0.00
14	Jharsuguda	0.00	0.00	0.00
15	Kalahandi	31.87	10.20	42.07
16	Kandhamal	16.20	10.20	26.40
17	Kendrapara	16.18	3.95	20.13
18	Keonjhar	6.95	10.95	17.90
19	Khurda	4.95	3.95	8.90
20	Koraput	17.69	3.95	21.64
21	Malkanagiri	34.94	8.95	43.89
22	Mayurbhanj	4.95	8.95	13.90
23	Nawarangpur	22.63	6.25	28.88
24	Nayagarh	15.46	8.95	24.41
25	Nuapada	0.00	0.00	0.00
26	Puri	4.95	8.95	13.90
27	Rayagada	4.95	8.95	13.90
28	Sambalpur	25.17	6.65	31.82
29	Subarnapur	9.95	3.95	13.90
30	Sundargarh	43.61	31.11	74.72
31	Capital Hospital, BBSR	21.16	16.16	37.32
32	RGH, Rourkella	0.00	0.00	0.00
33	SCB MCH, Cuttack	5.85	5.85	11.70
34	MKCG, MCH Berhampur	5.55	5.55	11.10
35	VIMSAR, MCH Burla	5.85	5.85	11.70
36	SVPPGIP, Cuttack	0.00	0.00	0.00
37	Bhubaneswar CHS	0.00	0.00	0.00
38	Cuttack CHS	0.00	0.00	0.00
39	Sambalpur CHS	0.00	0.00	0.00
40	Berhampur CHS	0.00	0.00	0.00
41	Rourkella CHS	0.00	0.00	0.00
42	State	1411.90	1367.35	2779.25
Total		1935.65	1620.33	3555.97

20/11/24

HSS-11_Tech Assistant_Odisha

S.No.	Scheme/ Activity	Approval 2024-26							
		Unit of Measure	Unit Cost (Rs)	Unit Cost (Rs. Lakhs)	F.Y. 2024-25		F.Y. 2025-26		State's Remarks
					Quantity/ Target	Budget (Rs. Lakhs)	Quantity/ Target	Budget (Rs. Lakhs)	
	Total Technical Assistant					4847.45		4960.27	
193	SHSRC/ ILC (Innovation & Learning Centre)					159.87		198.46	
193.1	SHSRC & ILC	Lumpsum	15987000	159.87	1	159.87	1.00	198.46	Budget for 2024-25: Rs. 159.87 Lakhs 1. HR cost of SHSRC-Rs. 131.60 Lakhs 2. Research and Studies: Rs. 28.27 Lakhs Budget for 2025-26: Rs. 198.46 Lakhs 1. HR cost of SHSRC-Rs. 138.18 Lakhs 2. Research and Studies: Rs.60.28 Lakhs Please refer to write-up justification annexure for details of proposal
194	Planning and Program Management					4687.58		4761.81	F.Y. 2024-25: Rs. 4687.58.94 lakhs (Permissible amount Rs.3750.07 lakhs) F.Y. 2025-26: Rs. 4761.81 lakhs (Permissible amount Rs.3809.44 lakhs) Permissible amount is 80% of total sanctioned budget. In case of any additional requirement on the same head over & above the permissible amount, district has to take due approval from MD NHM for booking of expenses.
194.1	Programme Management Units at different levels					2994.46		3165.46	
194.1.1	Health Action Plans					22.28		22.28	
194.1.1.1	State Level	Lumpsum	1000000	10.00	1	10.00	1	10.00	Ongoing Activity Head of expenses : 1.Orientation of planning teams of district level 2.Planning meetings at state level (technical sub-committee meetings & appraisal committee meetings) 3.Dissimination of approved PIP with state & district level programme officers 4.Printing of state & district PIPs Budget proposed as per last year's approval Permissible amount is 80% of total sanctioned budget. In case of any additional requirement on the same head over & above the permissible amount, district has to take due approval from MD NHM for booking of expenses.



S.No.	Scheme/ Activity	Unit of Measure	Unit Cost (Rs)	Unit Cost (Rs. Lakhs)	F.Y. 2024-25		F.Y. 2025-26		State's Remarks
					Quantity/ Target	Budget (Rs. Lakhs)	Quantity/ Target	Budget (Rs. Lakhs)	
194.1.1.2	District Level	Per dist	20000	0.20	30	6.00	30	6.00	Ongoing Activity Head of expenses: 1.Consultation meetings with programme officers & other stake holders 2.Printing of block PIPs 3.Dissemination workshop/s Budget proposed as per last year's approval Permissible amount is 80% of total sanctioned budget. In case of any additional requirement on the same head over & above the permissible amount, district has to take due approval from MD NHM for booking of expenses.
194.1.1.3	Block Level	Per block	2000	0.02	314	6.28	314	6.28	Ongoing Activity Head of expenses: 1.Planning meetings at selected village level (Min 2 per blocks) for preparation of village PIP 2.Sharing meeting at village level where village consultation meetings taken up Budget proposed as per last year's approval Permissible amount is 80% of total sanctioned budget. In case of any additional requirement on the same head over & above the permissible amount, district has to take due approval from MD NHM for booking of expenses.
194.1.2	Meetings, Workshops and Conferences					152.09		152.09	Permissible amount is 80% of total sanctioned budget. In case of any additional requirement on the same head over & above the permissible amount, district has to take due approval from MD NHM for booking of expenses.
194.1.2.1	PMU Meetings at State level								
194.1.2.1.1	One day Review Meeting of DPM (30 participants + 10 facilitators)	Per meeting	60000	0.60	4	2.40	4	2.40	Budget proposed as per last year's approval
194.1.2.1.2	One day Review Meeting of DAM (30 participants + 10 facilitators)	Per meeting	60000	0.60	4	2.40	4	2.40	Budget proposed as per last year's approval
194.1.2.1.3	One day Review Meeting of Engineering Consultants (30 participants + 10 facilitators)	Per meeting	60000	0.60	4	2.40	4	2.40	Budget proposed as per last year's approval
194.1.2.1.4	One day Review Meeting of AM ASHA/GKS (60 participants + 10 facilitators) - 2 batches	Per meeting	120000	1.20	4	4.80	4	4.80	Budget proposed as per last year's approval
194.1.2.1.5	One day Review Meeting of DM RCH (30 participants + 10 facilitators)	Per meeting	60000	0.60	4	2.40	4	2.40	Budget proposed as per last year's approval
194.1.2.1.6	One day Review Meeting of HM (35 participants + 10 facilitators)	Per meeting	60000	0.60	4	2.40	4	2.40	Budget proposed as per last year's approval
194.1.2.1.7	One day Review Meeting of ADMO(FW) & AM GKS & QA (60 participants + 10 facilitators)	Per meeting	120000	1.20	4	4.80	4	4.80	Budget proposed as per last year's approval
194.1.2.2	Thematic area meetings at State level								
194.1.2.2.1	Two days RCH review (MH + CH + FP + ARSH + QA) (3/district x 30 dists = 90 per + 10 facilitators per batch x 2 days)	Per meeting	145000	1.45	4	5.80	4	5.80	Budget proposed as per last year's approval

D. B. G.
15/3/2024

S.No.	Scheme/ Activity	Unit of Measure	Unit Cost (Rs)	Unit Cost (Rs. Lakhs)	F.Y. 2024-25		F.Y. 2025-26		State's Remarks
					Quantity/ Target	Budget (Rs. Lakhs)	Quantity/ Target	Budget (Rs. Lakhs)	
194.1.2.2.2	One day Training review meeting (2/district x 30 dists = 60 per + 10 facilitators) - 2 batches	Per meeting	60000	0.60	4	2.40	4	2.40	Budget proposed as per last year's approval
194.1.2.2.3	One day review meeting of NGO programmes (PHC mgt., MWH on rotation basis) implemented under PPP mode	Per meeting	60000	0.60	2	1.20	2	1.20	Budget proposed as per last year's approval
194.1.2.2.4	One day IEC/BCC review (2 persons per district x 30 districts = 60 persons + 10 facilitators per batch)	Per meeting	67500	0.68	2	1.35	2	1.35	Budget proposed as per last year's approval
194.1.2.2.5	Two days CDMO conference (1 person per district x 30 districts = 30 persons + 20 facilitators per batch x 2 days)	Per meeting	120000	1.20	2	2.40	2	2.40	Budget proposed as per last year's approval
194.1.2.3	Review meetings at District level							0.00	
194.1.2.3.1	One day District level Monthly Programme Review meeting (MO, BPM, APHCO, CDPO, DQAC) and other Statutory meetings, Technical meetings etc.	Per block p.a	24000	0.24	314	75.36	314	75.36	Budget proposed as per last year's approval
194.1.2.3.2	One day Monthly BPM/BAM review meeting at District level	Per block p.a	2000	0.02	314	6.28	314	6.28	Budget proposed as per last year's approval
194.1.2.4	Review Meetings at Block level	Perblock pa	5000	0.05	314	15.70	314	15.70	Budget proposed as per last year's approval
194.1.2.5	Workshops and Conferences	Lumpsum	2000000	20.00	1	20.00	1	20.00	
194.1.3	Mobility Support, Field Visits					1396.36		1396.36	Permissible amount is 80% of total sanctioned budget. In case of any additional requirement on the same head over & above the permissible amount, district has to take due approval from MD NHM for booking of expenses.
194.1.3.1	At State level			-		55.00		55.00	
194.1.3.1.1	Dist Nodal Officers visit to field - Officers above the rank of Addl. Director are appointed as DNO by Govt. of Odisha	Per day	3000	0.03	120	3.60	120	3.60	Fortnightly once for min. 2 days per visit to one or two districts. Min. recommended no. of tour days - 120 @Rs.3000/- per day Budget proposed as per last year's approval
194.1.3.1.2	Integrated Monitoring Team	Per visit per team	45000	0.45	60	27.00	60	27.00	There are ten composite field monitoring teams (FMT) having cross domain representatives from Civil, Programme, Finance, MIS, etc. visit atleast 10 dists per month. Each team is assigned 2-3 districts & each team consisting of 5 members. The findings are analyzed in the monthly review meetings by MD NHM and subsequently are shared with the corresponding districts Per team expenses per visit @Rs.3000/- per member per day x 3 days x 5 members = Rs.45000/- Budget proposed as per last year's approval
194.1.3.1.3	Visit of Domain Specialists / Prog. Officers	Per visit per member	6000	0.06	240	14.40	240	14.40	The technical consultants then visit to districts as per gaps identified by integrated monitoring team. Monthly visits p.m. & minimum for 2 days - 20 Budget proposed as per last year's approval
194.1.3.1.4	Attending different meetings/ workshops at National level	Per qtr	250000	2.50	4	10.00	4	10.00	Budget proposed as per last year's approval

D. B. J.
15/3/2024

S.No.	Scheme/ Activity	Unit of Measure	Unit Cost (Rs)	Unit Cost (Rs. Lakhs)	F.Y. 2024-25		F.Y. 2025-26		State's Remarks
					Quantity/ Target	Budget (Rs. Lakhs)	Quantity/ Target	Budget (Rs. Lakhs)	
194.1.3.2	At District level					324.00		324.00	Permissible amount is 80% of total sanctioned budget. In case of any additional requirement on the same head over & above the permissible amount, district has to take due approval from MD NHM for booking of expenses.
194.1.3.2.1	Mobility Support for DPMU/District	Per District per annum	1080000	10.80	30	324.00	30	324.00	Budget: @Rs.90000/- per district per month X 30 district X 12 months = Rs.324.00 lakhs Budget proposed as per last year's approval
194.1.3.3	At Block/sub block level					1017.36		1017.36	Permissible amount is 80% of total sanctioned budget. In case of any additional requirement on the same head over & above the permissible amount, district has to take due approval from MD NHM for booking of expenses.
194.1.3.3.1	Block/BPMU level Monitoring & Supportive Supervision Cost for field visits	Per block/ Per annum	300000	3.00	314	942.00	314	942.00	The cost includes TA/DA and Vehicle(Two wheeler) allowances as per Society norms, if utilized his/her own vehicle for field visit & made visits as per ToR & submit reports in time, DOL/POL cost for using Govt. vehicle or own vehicle as per society norms ,hiring of vehicles (4 Wheeler)as per requirement in tender price, etc . Budget: @Rs.25000/- per Block Per Month x 314 Block Budget revised as per the recent tender rate of vehicles.
194.1.3.3.2	Sector level - AYUSH Doctor 8 days p.m. (Mobility + DA as per Society norms) - 6 man days (Expected 70% of total mandated visit days) visits per month	Per Sector	6000	0.06	1256	75.36	1256	75.36	Budget proposed as per last year's approval
194.1.4	Any Other Programme Management Cost					1423.73		1594.73	Permissible amount is 80% of total sanctioned budget. In case of any additional requirement on the same head over & above the permissible amount, district has to take due approval from MD NHM for booking of expenses.
194.1.4.1	Statutory Audit Fees	Per annum	2000000	20.00	1	20.00	1	20.00	Audit fee - Rs.19.00 lakhs Audit expenses - Rs.1.00 lakh Budget proposed as per recent tender rate.
194.1.4.2	Concurrent Audit system			-					1.At state level - Rs.2.40 lakhs 2.District level @Rs.23200/- (Audit fees @Rs.13200/- p.a. + Audit expenses @Rs.10000/- p.a.) per block x 314 blocks = Rs.72.85 lakhs Budget proposed as per recent tender rate.
194.1.4.2.1	State Level	Lumpsum	240000	2.40	1	2.40	1	2.40	
194.1.4.2.2	District Level	Lumpsum	23200	0.23	314	72.85	314	72.85	
194.1.4.3	Administrative & Contingency expenses at State level							0.00	
194.1.4.3.1	Outsourcing of Services (Security, Housekeeping & cleaning and Office support staff) for all admin. Units including Mission Directorate	Avg. Per person	200000	2.00	50	100.00	50	100.00	Ongoing Activity. Proposed as approved last year
194.1.4.3.2	Maintenance & Audit of NHM website & its modules	Lumpsum	2500000	25.00	1	25.00	1	25.00	Ongoing Activity. Proposed as approved last year

2.2/24
15/3/2024

S.No.	Scheme/ Activity	Unit of Measure	Unit Cost (Rs)	Unit Cost (Rs. Lakhs)	F.Y. 2024-25		F.Y. 2025-26		State's Remarks
					Quantity/ Target	Budget (Rs. Lakhs)	Quantity/ Target	Budget (Rs. Lakhs)	
194.1.4.3.3	Leased line connectivity for SPMU (Primary & Secondary) including portable internet connectivity	Per qtr	187500	1.88	4	7.50	4	7.50	Ongoing Activity. Proposed as approved last year
194.1.4.3.4	Telephone expenses for all admin. units	Per unit	30000	0.30	10	3.00	10	3.00	Ongoing Activity. Proposed as approved last year
194.1.4.3.5	Electricity charges for SPMU	Per qtr	210000	2.10	4	8.40	4	8.40	Ongoing Activity. Proposed as approved last year
194.1.4.3.6	Hiring, DOL & Maintenance of hired & Govt. vehicles for all admin. units	Per vehicles	420000	4.20	18	75.60	18	75.60	Ongoing Activity. Unit cost proposed as per tender rate.
194.1.4.3.7	Advertisement for SPMU	Per qtr	375000	3.75	4	15.00	4	15.00	Ongoing Activity. Proposed as approved last year
194.1.4.3.8	Stationary & Contingency for SPMU	Per qtr	300000	3.00	4	12.00	4	12.00	Ongoing Activity. Proposed as approved last year
194.1.4.3.9	Postage & telegram for SPMU	Per qtr	66000	0.66	4	2.64	4	2.64	Ongoing Activity. Proposed as approved last year
194.1.4.3.10	Legal expenses for SPMU including hiring of legal experts	Per qtr	200000	2.00	4	8.00	4	8.00	Ongoing Activity. Proposed as approved last year
194.1.4.3.11	Logistic support (furniture fixture & digitalization of HR documents etc) for all admin. units	Per qtr	250000	2.50	4	10.00	4	10.00	Ongoing Activity. Proposed as approved last year
194.1.4.4	Administrative & Contingency expenses at District level								
194.1.4.4.1	Electricity & water charges of DPMU	per dist	30000	0.30	30	9.00	30	9.00	Ongoing Activity. Proposed as approved last year
194.1.4.4.2	Housekeeping of DPMU	per dist	21600	0.22	30	6.48	30	6.48	Ongoing Activity. Proposed as approved last year
194.1.4.4.3	Stationary & Contingency of DPMU	per dist	108000	1.08	30	32.40	30	32.40	Ongoing Activity. Proposed as approved last year
194.1.4.4.4	Internet connection for DPMU	per dist	48000	0.48	30	14.40	30	14.40	Ongoing Activity. Proposed as approved last year
194.1.4.4.5	Legal Expenses of DPMU	per dist	12000	0.12	30	3.60	30	3.60	Ongoing Activity. Proposed as approved last year
194.1.4.4.6	Advertisement Expenses of DPMU	per dist	72000	0.72	30	21.60	30	21.60	Ongoing Activity. Proposed as approved last year
194.1.4.4.7	Sub-staff cost of DPMU	per dist	220000	2.20	30	66.00	30	66.00	Ongoing Activity. Budget revised as per current daily wages rate. Unit cost includes additional Rs.2000/- p.m. towards office maintenance
194.1.4.4.8	Admin & Contingency for Hospital Managers at DHH	per DHH	30000	0.30	32	9.60	32	9.60	Ongoing Activity. Proposed as approved last year
194.1.4.4.9	Admin & Contingency for Prog. Mgt. units at SDH	per SDH	24000	0.24	32	7.68	32	7.68	Ongoing Activity. Proposed as approved last year
194.1.4.5	Administrative & Contingency expenses at Block level								
194.1.4.5.1	Stationary & Contingency of BPMU	Per block	30000	0.30	314	94.20	314	94.20	0

D. B. G.
15/3/2024

S.No.	Scheme/ Activity	Unit of Measure	Unit Cost (Rs)	Unit Cost (Rs. Lakhs)	F.Y. 2024-25		F.Y. 2025-26		State's Remarks
					Quantity/ Target	Budget (Rs. Lakhs)	Quantity/ Target	Budget (Rs. Lakhs)	
194.1.4.5.2	Electricity & water charge of BPMU	Per block	10000	0.10	314	31.40	314	31.40	Ongoing Activity. Proposed as approved last year
194.1.4.5.3	Internet connection charge of BPMU	Per block	12000	0.12	314	37.68	314	37.68	Ongoing Activity. Proposed as approved last year
194.1.4.6	CUG cost for Programme Officers & Service Providers	Lumpsum	41430000	414.30	1	414.30	1	414.30	Ongoing Activity Detail proposal at Planning and Program Management Write-up Justification Annexure
194.1.4.7	Management Development Training & Exposure visit for SPMU, DPMU, BPMU Staff	Lumpsum		0.00	1	276.00	1	484.00	Ongoing Activity Detail proposal at HSS-11 Write-up Justification Annexure
194.1.4.8	Bio-matric Attendance	Per unit	50000	0.50	74	37.00		0.00	New Activity Bio-matric attendance system at 42 PHC(N)s & 32 UPHCs managed by NGOs. Unit cost includes 3 years warranty.
194.2	Planning & Programme Management of other Programmes (NTEP)					541.77		541.77	Ongoing Activity Detail proposal at NDCP-4 NTEP Write-up Justification Annexure
194.2.1	Supervision and Monitoring	Lumpsum		-		87.54		87.54	Permissible amount is 80% of total sanctioned budget. In case of any additional requirement on the same head over & above the permissible amount, district has to take due approval from MD NHM for booking of expenses.
194.2.1.1	State Level					16.80		16.80	Proposed as approved last year approval
194.2.1.1.1	TA of Contractual Staff	Per month	40000	0.40	12	4.80	12	4.80	Increased to 40000 from 25000, as expenditure in 2022-23 is 109%
194.2.1.1.2	DA of Contractual Staff	Per month	50000	0.50	12	6.00	12	6.00	Increased to 50000 from 35000, as expenditure is 117%
194.2.1.1.3	TA & DA of STO and other regular staff at State TB Cell & ATD&TC, Cuttack for attending the meetings, workshops, supervision & monitoring activities, etc.	Per month	50000	0.50	12	6.00	12	6.00	Increases to 50000 from 40000
194.2.1.1.4	Other (specify)			-		0.00		0.00	
194.2.1.1.5	Provision of CUG phone & operating cost for tablets to RNTCP staff	Per CUG/ per annum	1260.24	0.01		0.00		0.00	Provision of CUG phone & operating cost for tablets to RNTCP staff for better communication and strengthen patient follow up @ Rs. 105/- per month (as per revised rate) x 12 months x 900 units= RS. 11.34 Lakhs Proposed under NHM Budget
194.2.1.2	District Level					70.74		70.74	Unit cost remains same but unit nos increased in view of increase in no. of urban TU
194.2.1.2.1	TA of Contractual Staff	Per annum per block	1000	0.01	322	3.22	322	3.22	At Dist Level: 2.1. Supervision and Monitoring @ Rs. 23,000/- per TB Units
194.2.1.2.2	DA of Contractual Staff	Per annum per block	15000	0.15	322	48.30	322	48.30	
194.2.1.2.3	TA & DA of DTO/MODTC for attending the meetings, workshops etc	Per annum per block	2000	0.02	322	6.44	322	6.44	
194.2.1.2.4	Other (specify)			-		0.00		0.00	

D. B. G.
15/3/2024

S.No.	Scheme/ Activity	Unit of Measure	Unit Cost (Rs)	Unit Cost (Rs. Lakhs)	F.Y. 2024-25		F.Y. 2025-26		State's Remarks
					Quantity/ Target	Budget (Rs. Lakhs)	Quantity/ Target	Budget (Rs. Lakhs)	
194.2.1.2.5	Travel allowance to TBHV	Per month per TBHV	1500	0.02	852	12.78	852	12.78	Additional Travel allowance to TBHV @ Rs. 1500/- per month x 12 month x 71 TBHV= Rs.12.78 Lakhs
194.2.3	Vehicle Operation (POL)			-		254.10		254.10	Ongoing activity Total budget approved in 2020-21: 190.85 lakhs Part of the budget shifted to 16.1.5.2.4 for maintenance of vehicle Total budget (16.1.3.1.13 & 16.1.5.2.4) is less than last years approval Permissible amount is 80% of total sanctioned budget. In case of any additional requirement on the same head over & above the permissible amount, district has to take due approval from MD NHM for booking of expenses.
194.2.3.1	Four wheeler STC	No. of vehicles	25000	0.25	0	0.00	0	0.00	
194.2.3.2	Four wheeler STDC	No. of vehicles	200000	2.00	0	0.00	0	0.00	Dropped as vehicle is off road now. For ATD&TC, Cuttack lump sum @ Rs.2.00 Lakhs per vehicle for 1 vehicle including Budget approved in 2018-19: Rs.2.00 lakhs
194.2.3.3	Four wheelers DTO	No. of vehicles	130000	1.30	0	0.00	0	0.00	Existing vehicles are off road now For DTO @ 1.40 lakhs per unit x 31 units = Rs.43.40 lakhs
194.2.3.4	Four wheelers MOTC	No. of vehicles	8000	0.08	250	20.00	250	20.00	For MOTC @ 8000/- per unit x 250 units (including Urban)= Rs.20.00 lakhs Budget approved in 2018-19: Rs. 20.00 lakhs
194.2.3.5	Two-wheelers STS	No. of vehicles	50000	0.50	322	161.00	322	161.00	Increased to 50000 from 30000 due to expansion program activities thus requirement of more field activities For STS @ Rs.50000/- per vehicle x 321 Vehicles = Rs.161.00 Lakhs
194.2.3.6	STLS	No. of vehicles	50000	0.50	109	54.50	109	54.50	As DMCs increased, more requirement of travel by STLS to provide reagents to these labs and for EQA activities. For STLS @ Rs.50000/- per vehicle x 109 Vehicles = Rs.54.50 Lakhs Tribal:32 Non tribal: 77
194.2.3.7	Distinct PPM Coordinator	No. of vehicles	30000	0.30	31	9.30	31	9.30	For Distinct PPM Coordinator @ Rs.30000/- per vehicle x 31 Vehicles = Rs.9.30 Lakhs Tribal:11 Non tribal:20
194.2.3.8	District Senior DOTS plus TB HIV Supervisor	No. of vehicles	30000	0.30	31	9.30	31	9.30	For District Senior DOTS plus TB HIV Supervisor @ Rs.30000/- per vehicle x 31 Vehicles = Rs.9.30 Lakhs Tribal:11 Non tribal:20
194.2.4	Vehicle hiring			-		136.33		136.33	Ongoing Activity proposed as approved last year Permissible amount is 80% of total sanctioned budget. In case of any additional requirement on the same head over & above the permissible amount, district has to take due approval from MD NHM for booking of expenses.

D. B. G.
15/3/2024

S.No.	Scheme/ Activity	Unit of Measure	Unit Cost (Rs)	Unit Cost (Rs. Lakhs)	F.Y. 2024-25		F.Y. 2025-26		State's Remarks
					Quantity/ Target	Budget (Rs. Lakhs)	Quantity/ Target	Budget (Rs. Lakhs)	
194.2.4.1	Four wheeler STC	Per Month	80000	0.80	12	9.60	12	9.60	Vehicle hiring and other Travel cost at STC @ Rs. 80,000/- per month x 12 months= Rs.9.60 Lakhs (Proposed as per NHM norm)
194.2.4.2	Four wheeler STDC	Per Month	40000	0.40	12	4.80	12	4.80	Vehicle hiring and other Travel cost at STDC @ Rs. 40,000/- per month x 12 months= Rs.4.80 Lakhs
194.2.4.3	For DTO	Per Month per DTC	30000	0.30	372	111.60	372	111.60	Vehicle hiring and other Travel cost at DTC @ Rs. 30,000/- per month x 31 NTEP districts X 12 months= Rs.111.60 Lakh
194.2.4.4	For MOTC	No. of travel days	1000	0.01	1033	10.33	1033	10.33	Additional Vehicle hiring cost for MOTCs @ Rs. 1000/- per vehicle per day x 1033 days = Rs. 10.33 Lakhs (Proposed as per NHM norm) Tribal:309 Non tribal:724
194.2.5	Office Operation (Miscellaneous)			-		43.00		43.00	Permissible amount is 80% of total sanctioned budget. In case of any additional requirement on the same head over & above the permissible amount, district has to take due approval from MD NHM for booking of expenses.
194.2.5.1	State Level					10.80		10.80	
194.2.5.1.1	STC level	Per Month	70000	0.70	12	8.40	12	8.40	Ongoing Activity: State TB Cell @ Rs. 70,000/- per month x 12 months= Rs. 8.40 Lakhs
194.2.5.1.2	STDC level	Per Month	20000	0.20	12	2.40	12	2.40	Ongoing Activity: ATD& TC Cuttack @ Rs. 20,000/- per month x 12 months = Rs. 2.40 Lakhs
194.2.5.2	District Level					32.20		32.20	
194.2.5.2.1	Office Operation cost for Districts	Per Block per annum	10000	0.10	322	32.20	322	32.20	Ongoing Activity: Budget has been proposed block wise @ Rs.10,000/- per block per annum. Fund to be utilized at district level.
194.2.6	Vehicle Operation (Maintenance)			-		20.80		20.80	Permissible amount is 80% of total sanctioned budget. In case of any additional requirement on the same head over & above the permissible amount, district has to take due approval from MD NHM for booking of expenses.
194.2.6.1	Four wheeler STDC	Per Vehicle	30000	0.30	0	0.00	0	0.00	New line item created as per direction of CTD. Previously budget included under 16.1.3.1.13
194.2.6.2	Four wheelers DTO	Per Vehicle	20000	0.20	0	0.00	0	0.00	
194.2.6.3	Two-wheelers STS	Per Vehicle	5000	0.05	245	12.25	245	12.25	
194.2.6.4	STLS	Per Vehicle	5000	0.05	109	5.45	109	5.45	
194.2.6.5	Distinct PPM Coordinator	Per Vehicle	5000	0.05	31	1.55	31	1.55	
194.2.6.6	District Senior DOTS plus TB HIV Supervisor	Per Vehicle	5000	0.05	31	1.55	31	1.55	
	Total Budget Shifted from Other Programme Head to Planning & M&E					1,151.36		1,054.58	
	Programme Management Cost Shifted from RCH					79.73		79.73	
	RCH-1_Maternal Health_Odisha					33.19		33.19	

D. B. / 15/3/2024

S.No.	Scheme/ Activity	Unit of Measure	Unit Cost (Rs)	Unit Cost (Rs. Lakhs)	F.Y. 2024-25		F.Y. 2025-26		State's Remarks
					Quantity/ Target	Budget (Rs. Lakhs)	Quantity/ Target	Budget (Rs. Lakhs)	
3.3.3	JSY Administrative Expenses	Lumpsum	33,18,946.50	33.19	1	33.19	1	33.19	Total JSY Budget: Rs.6705.86 lakhs (excluding ASHA incentive) Administrative Cost: Rs. 33.19 Lakhs per each year (0.5% of total cost) Budget Shifted from RCH-1 SI No.3 Permissible amount is 80% of total sanctioned budget. In case of any additional requirement on the same head over & above the permissible amount, district has to take due approval from MD NHM for booking of expenses.
	RCH-2_PC & PNDDT Act _Odisha					15.50		15.50	Permissible amount is 80% of total sanctioned budget. In case of any additional requirement on the same head over & above the permissible amount, district has to take due approval from MD NHM for booking of expenses.
19.5.2	Monitoring/Mobility support	Per inspection	5000	0.05	30	1.50	30	1.50	Ongoing Activity Proposal: Field Inspection by State Inspection and Monitoring Team (PCPNDDT) Background & Justification: This can also be used for conducting inspections by District Inspection team at the District level to unearth violations of provisions under PC & PNDDT Act Progress: 126 inspections conducted by the district team during 2022-24 Proposal: Target for 2024-25:30 Nos. Target for 2025-26: 30 Nos. Budget Shifted from RCH-2 SI No.19
19.5.3	Digitization of data base & Maintatinance of Dedicated PC PNDDT Website	Lumpsum	900000	9.00	1	9.00	1	9.00	Ongoing Activity Payment is being made to NICSI, a GoI entity. Budget Shifted from RCH-2 SI No.19
20	Gender Based Violence & Medico Legal Care For Survivors Victims of Sexual Violence					5.00		5.00	
20.5	Planning & M&E					5.00		5.00	Budget Shifted from RCH-2 SI No.20
20.5.1	Annual State level Refresher training of 32 DHH Internal Complaint Committee of Sexual Harassment at Workplace	Per Batch	76500	0.77	3	2.30	3	2.30	Ongoing Activity. Background & Justification: Follow-up of the VISHAKHA guideline of Hon,ble SC, India. 1. Implementing the policy related to the prevention of sexual harassment, resolving compliance by the agreed and recommending actions to be taken by the employer. 2. Review of formation and role of Internal Complaint Committee of Sexual Harassment at Workplace at 32 DHHs Progress: Two batches conducted in 2022-23 and two batches planned to be completed by Dec, 2023 Proposal: Target for 2024-25:3 Batches Target for 2025-26: 3 Batches

D. B. G.
15/3/2024

S.No.	Scheme/ Activity	Unit of Measure	Unit Cost (Rs)	Unit Cost (Rs. Lakhs)	F.Y. 2024-25		F.Y. 2025-26		State's Remarks
					Quantity/ Target	Budget (Rs. Lakhs)	Quantity/ Target	Budget (Rs. Lakhs)	
20.5.2	Annual State level Refresher training of District Nodal Officers, DMO MS, & Hospital Managers on Health infrastructure in One Stop Centres of Odisha	Per Batch	90000	0.90	3	2.70	3	2.70	Ongoing Activity. Background & Justification: 32 One stop centres are functional at each DHH. The health infrastructure provided to the One Stop Centre (OSC) need to be reviewed in order to smoothly address cases of GBV. Progress: Two batches conducted in 2022-23 and two batches planned to be completed by Dec, 2023 Proposal: Target for 2024-25:3 Batches Target for 2025-26: 3 Batches
	RCH-3_Child Health_Odisha					29.80		29.80	Permissible amount is 80% of total sanctioned budget. In case of any additional requirement on the same head over & above the permissible amount, district has to take due approval from MD NHM for booking of expenses.
21.9	Planning & M&E								
21.9.1	Review cum CME for Dist. Programme Managers	Per Meeting	90000	0.90	2	1.80	2	1.80	Ongoing activity. Proposal for FY 2024-25: One day State level half yearly review & Orientation of Programme Managers & Nodal Officers (RBSK Manager & ADMO(FW). One meeting will be conducted for orienting district level Officers on implementation of RBSK MIS. Budget Proposed: @Rs.90,000/- Per Meeting X 2 Meetings= Rs.1.80 Lakhs Budget Shifted from RCH-3 SI No 21
21.9.2	RBSK Convergence/ Monitoring meetings	Lumpsum	15000	0.15	120	18.00	120	18.00	On Going Activity: Background & Justification: Quarterly Convergence & Review Meeting planned at district level with participation of line departments (School & Mass education, ICDS, SC&ST department & Health under the chairpersonship of Collector & District Magistrate. Along with convergence issues, MHT /Block wise performance review on different RBSK components is covered in the meeting. Proposal Budget: @Rs.15000/- per meeting per Quarter X 4 quarter X 30 districts =Rs.18.00 lakhs Budget Shifted from RCH-3 SI No 21
30	Other Child Health Components					10.00		10.00	



S.No.	Scheme/ Activity	Unit of Measure	Unit Cost (Rs)	Unit Cost (Rs. Lakhs)	F.Y. 2024-25		F.Y. 2025-26		State's Remarks
					Quantity/ Target	Budget (Rs. Lakhs)	Quantity/ Target	Budget (Rs. Lakhs)	
30.4.2	Review/orientation meetings for child health programmes	Lumpsum	1000000	10.00	1	10.00	1	10.00	New Proposal: Budget proposed for Child Health Programme Review/ Consultative meeting in/ out side the State. Budget proposed as per GoI Recommendations. In Principle Budget approved. Budget Shifted from RCH-3 SI No 30
	RCH-6_Family Planning_Odisha					1.25		1.25	Permissible amount is 80% of total sanctioned budget. In case of any additional requirement on the same head over & above the permissible amount, district has to take due approval from MD NHM for booking of expenses.
50	Other Family Planning Components					1.25		1.25	
50.9.3	Planning & M&E					1.25		1.25	Budget Shifted from RCH-6 SI No 50
50.9.2.1	FP QAC meetings (Minimum frequency of QAC meetings as per Supreme court mandate: State level - Biannual meeting; District level - Quarterly)			-					1. State level : Integrated with annual SQAC meeting - @Rs.25000/- per meeting x 1 = Rs.0.25 lakhs Per year Ongoing activity
50.9.2.1.1	State Level	Per Meeting	25000	0.25	1	0.25	1	0.25	
50.9.2.1.2	District Level	Per Qtr	1000	0.01		-		-	
50.9.2.2	FP review meetings (As per Hon'ble SC judgment)	Per Meeting	100000	1.00	1	1.00	1	1.00	Ongoing activity 1. Exclusive review meeting proposed at State level, which will be attended by ADMO(FW), Dpty. Mng. RCH & Quality Consultant of 30 district level. Budget: @1.00 lakhs per Year
	Programme Management Cost Shifted from NDCP					727.12		630.35	
	NDCP-2_NVBDP_Odisha					576.35		485.43	
64	Malaria					352.64		362.64	Permissible amount is 80% of total sanctioned budget. In case of any additional requirement on the same head over & above the permissible amount, district has to take due approval from MD NHM for booking of expenses.



S.No.	Scheme/ Activity	Unit of Measure	Unit Cost (Rs)	Unit Cost (Rs. Lakhs)	F.Y. 2024-25		F.Y. 2025-26		State's Remarks
					Quantity/ Target	Budget (Rs. Lakhs)	Quantity/ Target	Budget (Rs. Lakhs)	
64.2.2.9	LQAS Related cost	Per Block	2000	0.02	314	6.28	314	6.28	Revised as per recommendation of NPCC Ongoing activity : Background: State has a sanction of 180 VBDS for 314 Blocks. Hence one VBDS is assigned with >1 Block. Low endemic coastal districts have only one VBDSs to work for multiple Blocks (even more than 5) of the districts. Sanction of funds for LQAS per VBDS will be inadequate to conduct LQAS in multiple Blocks. Hence sanction may be given per Block instead of per VBDS. Funds for LQAS (for printing of formats etc) for 30 MTS/VBDS of 314 Blocks @ Rs. 1000/- per block x twice a year Budget Proposed for FY 2024-26: Rs. 2000 per block x 314 Blocks = Rs.6.28 Lakhs per Year (Budget @ Rs. 4.16 Lakhs for 208 blocks has been shifted from the head SI 64.7.7.6 ("Travel related Cost (TRC) - GFATM) as per Gol recommendation Budget Shifted From NDCP -2 NVBDCP SI No. 64
64.2.2.10	Sub-national Disease Free Certification: Malaria	Per District	200000	2	2	4.00	2	4.00	Ongoing Activity: Background: National disease free certification for Malaria 2 districts are expected to continue this zero indigenous case reporting status in 2024-25. Hence as per Gol guideline, the name of these two districts have been proposed for disease free certification for malaria, provided they are validated by independent evaluation. Taking the current malaria epidemiological scenario into consideration.(Kendrapada, Jagatsingpur) Budget Proposed for FY 2024-26:- @Rs. 200000/- per district x 2 districts = Rs.. 4.00 Lakhs per Year Budget Shifted From NDCP -2 NVBDCP SI No. 64
64.7.1.1	State Level	Lumpsum	100000	1	1	1.00	1	1.00	Ongoing activity: Background: The budget is proposed to meet the expenses of STTF meetings, Border meetings as and when necessary for review and planning of malaria and VBD control activities based on priority of the diseases and issues. Budget Proposed for FY 2024-26: Lumpsum of Rs. 100000 per Year Budget Shifted From NDCP -2 NVBDCP SI No. 64

D. B. G.
15/3/2024

S.No.	Scheme/ Activity	Unit of Measure	Unit Cost (Rs)	Unit Cost (Rs. Lakhs)	F.Y. 2024-25		F.Y. 2025-26		State's Remarks
					Quantity/ Target	Budget (Rs. Lakhs)	Quantity/ Target	Budget (Rs. Lakhs)	
64.7.1.2	District Level	Per District	20000	0.2	30	6.00	30	6.00	Ongoing activity: Background: The budget is proposed to meet the expenses of intra district (inter-block) border meetings as and when necessary for review and planning of malaria and VBD control activities based on priority of the diseases and issues. Budget Proposed for FY 2024-26:: Rs. 20,000/District is proposed for four SRMs to be conducted at state level. Quarterly State Review Meeting (SRM) : Rs. 20,000/District(Rs. 20,000 * 30 Distrcts = Rs. 6 Lakhs per Year) (For 4 SRMs @1,50,000/- per quarterly SRM) Budget Shifted From NDCP -2 NVBDCP SI No. 64
64.7.2.1.1	Travel & accommodation related claims	Per participant/ Per Meeting	26000	0.26	8	8.32	8	8.32	Ongoing Activity: GFATM Activity Regional Review Meeting(RRM): 2024-26 1. Travel & accommodation related claims for attending RRM for 8 existing positions @Rs. 26000/- per participant X 8 participants X 4
64.7.2.1.2	Regional Review Meeting (RRM)	Lumpsum	1000000	10	0	-	1	10.00	
64.7.2.2	Quarterly State Review Meeting (SRM) - GFATM	Per Meeting	250000	2.5	4	10.00	4	10.00	As per the D.O No. M-11016/4/2023-NHM- Finance dated 6/09/2023 of Joint Secretary MoH&FW GoI, the resource envelope of Odisha has decreased by 10% for the FY 2024-26 in comparison to 2022-24. Hence, the budget has not been revised as per the recommendation of GoI(NCVBDC). Ongoing Activity: GFATM Activity Background: Under GFATM SRM will be conducted every quarter. In one year 4 SRMs will be conducted at state level involving participation of the District VBD units along with the VBDTSs. Budget Proposed for FY 2024-26: Quarterly State Review Meeting (SRM) : @2,50,000/- per quarterly SRM x 4 meetings= Rs. 10.00 Lakhs per Year Budget Shifted From NDCP -2 NVBDCP SI No. 64
64.7.2.3	District Level Quarterly Meeting (DTTF)	Per Meeting	15000	0.15	36	5.40	36	5.40	New Activity: Background: District Level Quarterly Meeting (DTTF) will be conducted every quarter under the chairmanship of DM&Collector to review the activities of NVBDCP for prevention & control of all the VBDs. This is important to build up intersect oral convergence which will help in quality coverage of programme and intensive monitoring. Budget Proposed for FY 2024-26: In one year 4 DTTFs will be conducted per district. As per the guideline Rs. 15,000/Meeting is proposed. 21 Districts addressed under DAMaN (State Plan Fund), so DTTF of 9 non DAMaN districts are proposed District Level Quarterly Meeting (DTTF) @ Rs. 15,000 per meeting x 36 meetings = Rs.5.40 Lakhs per Year Budget Shifted From NDCP -2 NVBDCP SI No. 64

D. B. G.
15/8/2024

S.No.	Scheme/ Activity	Unit of Measure	Unit Cost (Rs)	Unit Cost (Rs. Lakhs)	F.Y. 2024-25		F.Y. 2025-26		State's Remarks
					Quantity/ Target	Budget (Rs. Lakhs)	Quantity/ Target	Budget (Rs. Lakhs)	
64.7.2.4	Block Level Quarterly Meeting (BTTF)	Per Meeting	3800	0.038	332	12.62	332	12.62	New Activity: Background: Block Level Quarterly Meeting (BTTF) will be conducted every quarter under the chairmanship of BDO to review the activities of NVBDCP for prevention & control of all the VBDs. This is important to build up intersect oral convergence which will help in quality coverage of programme and intensive monitoring. In one year, 4 BTTFs will be conducted per block. Budget Proposed for FY 2024-26: 21 Districts addressed under DAMaN (State Plan Fund), so BTTF of 83 Blocks of 9 non DAMaN districts are proposed Block Level Quarterly Meeting (BTTF) @ Rs. 3800 per meeting x 332 meetings Budget Shifted From NDCP -2 NVBDCP SI No. 64
64.7.4.1	State Level mobility support(POL/DOL/Hiring of Vehicles/TA/DA etc)	Per Month	50000	0.5	1	6.00	1	6.00	Funds for mobility Support (POL/DOL/Hiring of Vehicles/TA/DA etc) for State Level(@Rs. 50000/Month x 12 Months) = Rs. 6.00 Lakhs (unit cost proposed in parity with GFATM) Budget Shifted From NDCP -2 NVBDCP SI No. 64
64.7.4.2	District Level mobility support(POL/DOL/Hiring of Vehicles/TA/DA etc) for 11 Non GFATM Districts	Per Month	19845	0.19845	11	26.20	11	26.20	Funds for mobility support (POL/DOL/Hiring of Vehicles/TA/DA etc) for 11 Non GFATM Districts(@Rs. 19845/Month x 12 Months * 11 Districts) = Rs. 26.20 Lakhs (unit cost proposed in parity with GFATM) Budget Shifted From NDCP -2 NVBDCP SI No. 64
64.7.4.3	Mobility support(POL/DOL/TA/DA etc) for 150 MTS/VBDTS of 11 Non GFATM districts	Per Month	2800	0.028	30	10.08	30	10.08	Funds for mobility support (POL/DOL/TA/DA etc) for 30 MTS/VBDTS of 11 Non-GFATM districts(@Rs. 2800/Month * 12 Months * 30 VBDTS(VBDTS of 11 Non-GFATM districts)) = Rs. 10.08 Lakhs (unit cost proposed in parity with GFATM) (The expenditure towards TA/DA, PoL/ DoL will be made as per NHM Norms) Budget Shifted From NDCP -2 NVBDCP SI No. 64
64.7.5.1	State Level mobility Support (POL/DOL/Hiring of Vehicles/TA/DA etc) - GFATM	Per Month	50000	0.5	1	6.00	1	6.00	As per the D.O No. M-11016/4/2023-NHM- Finance dated 6/09/2023 of Joint Secretary MoH&FW GoI, the resource envelope of Odisha has decreased by 10% for the FY 2024-26 in comparison to 2022-24. Hence, 1. budget for concurrent & consecutive supervision of IRS as per GFATM has not been proposed. The expenditure for the same will be met out of SI No. 64.7.5.1. 2. Additional 5% inflation cost has not been proposed Budget Shifted From NDCP -2 NVBDCP SI No. 64

D. B. S.
15/8/2024

S.No.	Scheme/ Activity	Unit of Measure	Unit Cost (Rs)	Unit Cost (Rs. Lakhs)	F.Y. 2024-25		F.Y. 2025-26		State's Remarks
					Quantity/ Target	Budget (Rs. Lakhs)	Quantity/ Target	Budget (Rs. Lakhs)	
64.7.5.2	District Level mobility support (POL/DOL/Hiring of Vehicles/TA/DA etc) for 19 GFATM Districts - GFATM	Per Month	19845	0.19845	19	45.25	19	45.25	As per the D.O No. M-11016/4/2023-NHM- Finance dated 6/09/2023 of Joint Secretary MoH&FW GoI, the resource envelope of Odisha has decreased by 10% for the FY 2024-26 in comparison to 2022-24. Hence, Funds for mobility support (POL/DOL/Hiring of Vehicles/TA/DA etc) for 19 GFATM Districts(@Rs. 19845/Month x 12 Months * 19 Districts) = Rs. 45.25 Lakhs is proposed 1. Additional 5% inflation cost has not been proposed Budget Shifted From NDCP -2 NVBDCP SI No. 64
64.7.5.3	District Level mobility support (POL/DOL/TA/DA etc) for 150 MTS/VBDTS of 19 GFATM districts - GFATM	Per Month	2800	0.028	150	50.40	150	50.40	As per the D.O No. M-11016/4/2023-NHM- Finance dated 6/09/2023 of Joint Secretary MoH&FW GoI, the resource envelope of Odisha has decreased by 10% for the FY 2024-26 in comparison to 2022-24. Hence, Funds for mobility support (POL/DOL/TA/DA etc) for 150 MTS/VBDTS of 19 GFATM districts(@Rs. 2800/Month * 12 Months * 150 VBDTS(VBDTS of 19 GFATM districts)) = Rs. 50.40 Lakhs is proposed (The expenditure towards TA/DA, PoL/ DoL will be made as per NHM Norms) Budget Shifted From NDCP -2 NVBDCP SI No. 64
64.7.6.1.1	Mobility support for strengthening Entomological surveillance - GFATM	Per Unit	600000	6	8	48.00	8	48.00	Proposed Support for 8 entomological zones (Cuttack, Sambalpur, Ganjam, Angul, Balasore, Kalahandi, Koraput & Puri) @Rs. 50000/Month per Zone Rs. 50000*12*8 = Rs. 48 Lakhs Budget Shifted From NDCP -2 NVBDCP SI No. 64
64.7.6.3.1	Mobility support for strengthening Entomological surveillance	Per Month	50000	0.5	12	6.00	12	6.00	Ongoing Activity: Field activities of State entomological unit Budget Proposed for FY 2024-25: Mobility support for state level - @ Rs.50,000/- per month x 12 months = Rs. 6.00 Lakhs Budget Shifted From NDCP -2 NVBDCP SI No. 64
64.7.7.1	State Level	Per Month	50000	0.5	1	6.00	1	6.00	State Level: @ Rs. 50,000/Month (Rs. 50,000 x 12 months = Rs. 6 Lakhs) Budget Shifted From NDCP -2 NVBDCP SI No. 64
64.7.7.2	District Level	Per Month	2500	0.025	314	94.20	314	94.20	District Level: Rs. 2500/Month per Block (Rs. 2500 x12 months 314 Blocks = Rs. 94.20 Lakhs) Budget Shifted From NDCP -2 NVBDCP SI No. 64
64.7.7.7	Maintenance cost of vehicles	Per unit	3000	0.03	30	0.90	30	0.90	Ongoing Activity: Maintenance cost of motor bikes provided under IMCP-3 for 30 VBDTSs of non GFATM funded districts@ Rs.3000/- per annum x 30 VBDTSs = Rs. 90,000. (unit cost proposed in parity with GFATM) Budget Shifted From NDCP -2 NVBDCP SI No. 64
66	AES/JE					0.00		0.42	Permissible amount is 80% of total sanctioned budget. In case of any additional requirement on the same head over & above the permissible amount, district has to take due approval from MD NHM for booking of expenses.

D. B. G.
15/3/2024

S.No.	Scheme/ Activity	Unit of Measure	Unit Cost (Rs)	Unit Cost (Rs. Lakhs)	F.Y. 2024-25		F.Y. 2025-26		State's Remarks
					Quantity/ Target	Budget (Rs. Lakhs)	Quantity/ Target	Budget (Rs. Lakhs)	
66.12.4.1	Any other (please specify)	Lumpsum	42400	0.424		-	1	0.424	<p>Ongoing Activity:</p> <p>1. Printing of AES case register</p> <p>As per national guideline JE/AES NVBDCP GoI, all AES case must be reported under AES surveillance in the state. It is revealed that AES cases are not either recorded and/or reported from DHHs/MCHs with maintenance of date/area wise AES cases which could help the periodical screening of JE cases. Non availability of these data does not give any guidance to state to know the actual disease burden. Hence Printing of AES case register is required to maintain in the pediatric and medicine ward of each DHHs, SDHs & MCHs of the state.</p> <p>Proposal for FY 2025-26:</p> <p>AES Case Register (@Rs. 200/Register)</p> <p>Budget Breakup:</p> <p>a. Rs. 200/Register * 5 Registers/MCH * 7 MCHs = Rs. 7000</p> <p>b. Rs. 200/Register * 3 Registers/DHH * 37 DHHs = Rs. 22200</p> <p>c. Rs. 200/Register * 2 Registers/SDH * 33 SDHs = Rs. 13200</p> <p>Budget Proposed: Rs. 42,400</p> <p>Budget Shifted From NDCP -2 NVBDCP SI No. 66</p>
68	Lymphatic Filariasis					223.71		122.37	<p>Permissible amount is 80% of total sanctioned budget. In case of any additional requirement on the same head over & above the permissible amount, district has to take due approval from MD NHM for booking of expences.</p>
68.10.7	Monitoring & Evaluation (Post MDA assessment by medical colleges (Govt. & private)/ICMR institutions)	Per IU	35000	0.35	19	6.65	18	6.30	<p>Ongoing Activity:</p> <p>Background:</p> <p>19 districts are proposed for MDA in continuation to this for Post MDA assessment by external agency such as medical college/ICMR Institutions are paramount important to identify and understand the actual coverage and compliance of MDA and to identify the gaps in the programme.</p> <p>Proposal for FY 2024-25: Rs. 35,000/- per district x 19 MDA districts= Rs. 6.65 Lakhs</p> <p>Proposal for FY 2025-26: Rs. 35,000/- per MDA district for 18 MDA districts.= Rs. 6.30 lakhs</p> <p>Budget Shifted From NDCP -2 NVBDCP SI No. 68</p>
68.12.1.1	For State Level	Lumpsum	50000	0.5	1	0.50	1	0.50	<p>Ongoing Activity</p> <p>Proposal for FY 2024-25:</p> <p>1. For State Level: @Rs. 50,000</p>
68.12.1.2	For District Level	Per Meeting	10000	0.1	19	5.70	18	5.40	
68.12.1.3	For Block Level	Per Meeting	500	0.005	252	3.78	149	2.24	

D. B. G.
15/8/2024

S.No.	Scheme/ Activity	Unit of Measure	Unit Cost (Rs)	Unit Cost (Rs. Lakhs)	F.Y. 2024-25		F.Y. 2025-26		State's Remarks
					Quantity/ Target	Budget (Rs. Lakhs)	Quantity/ Target	Budget (Rs. Lakhs)	
68.12.2.1.1	For State Level	Lumpsum		0	1	1.52	1	1.44	Ongoing Activity: Proposal for FY 2024-25: 1.State Level: Rs. 1,52,000 (@ 10% of total cost) Hiring of Vehicles/TA/DA/POL/DOL etc. for Monitoring and supervision of MDA activities 2. District Level:@ Rs. 80,000/District for Hiring of Vehicles/TA/DA/POL/DOL etc. x 19 Districts= Rs. 15,20,000 for Monitoring and supervision of MDA activities Mobility support for the Rapid Response Team is the important activity to address the adverse events at the earliest and also for Monitoring and supervision of MDA activities
68.12.2.1.2	For District Level	Per District	80000	0.8	19	15.20	18	14.40	Proposal for FY 2025-26: 1.State Level: Rs. 1,44,000 (@ 10% of total cost) Hiring of Vehicles/TA/DA/POL/DOL etc. for Monitoring and supervision of MDA activities 2. District Level:@ Rs. 80,000/District for Hiring of Vehicles/TA/DA/POL/DOL etc. x 18 Districts= Rs. 14,40,000 for Monitoring and supervision of MDA activities Mobility support for the Rapid Response Team is the important activity to address the adverse events at the earliest and also for Monitoring and supervision of MDA activities Budget Shifted From NDCP -2 NVBDCP SI No. 68
68.12.3.1.1	Contingency support for use of marker pen, chalk and formats	Per DA	75	0.00075	109439	82.08	62628	46.97	For ensuring maximum anti filaria drug compliance and supervision Odisha had done a pilot-based endeavour of house marking and finger marking in MDA districts. This witnessed a great success in enhancing the drug compliance in the community. Since it was not a budgeted item, the same could not be implemented uniformly across all the MDA districts. Under such circumstances in the current PIP provision for marker, chalk and printing of formats is proposed under contingency Rs. 75 per DA for use of marker pen, chalk and formats Proposal for 2024-25 Total 109439 DAs for covering 252 IUs of 19 districts Budget requirement: Rs. 75 x 109439 = 82.07 lakhs Proposal for 2025-26 Total 62628 DAs for of 18 districts Budget required: Rs. 75 x 62628 = 46.97 lakhs Budget Shifted From NDCP -2 NVBDCP SI No. 68

D. B. G.
15/8/2024

S.No.	Scheme/ Activity	Unit of Measure	Unit Cost (Rs)	Unit Cost (Rs. Lakhs)	F.Y. 2024-25		F.Y. 2025-26		State's Remarks
					Quantity/ Target	Budget (Rs. Lakhs)	Quantity/ Target	Budget (Rs. Lakhs)	
68.12.3.1.2	Height based, collapsible coloured dose pole (Ivermetin + DEC + Albendazole)(IDA)	Per DA	125	0.00125	86628	108.29	36097	45.12	(Ivermetin + DEC + Albendazole)(IDA) Studies in India and elsewhere have shown a great impact in reducing the mF load drastically in the endemic areas with few rounds of IDA and moved hastily to elimination phase. As the administration of IDA is based on height based, collapsible coloured dose pole to be provisioned for IDA IUs (@ 1 Dosepole/DA) are proposed at the rate of 125 rupees per pole. Proposal for 2024-25 Budget requirement: Rs. 125 x 86628 DAs =108.28 lakhs Total budget proposed for FY 2024-25: Rs.190.36 lakhs Proposal for 2025-26 Budget required: Rs. 125 x 36097 DAs =45.12 lakhs Total budget proposed for FY 2025-26: Rs.45.12 lakhs Budget Shifted From NDCP -2 NVBDCP SI No. 68
	NDCP-3_NLEP_Odisha					32.51		26.66	Permissible amount is 80% of total sanctioned budget. In case of any additional requirement on the same head over & above the permissible amount, district has to take due approval from MD NHM for booking of expenses.
69	Case detection and Management					32.51		26.66	
69.1.1.5	Monitoring & supervision cost								Budget Shifted From NDCP -3 NLEP SI No. 69
69.1.1.5.1	State level	Lumpsum	50000	0.5	1	0.50	1	0.50	
69.1.1.5.2	District level	Lumpsum	10000	0.1	27	2.70	27	2.70	
69.1.1.5.3	Block level	Per block	3000	0.03	177	5.31	142	4.26	
69.1.1.5.4	Mobility support for monitoring & supervision by HW @ 10% of Incentive of ASHA	Lumpsum		0	24000	24.00	19200	19.20	
	NDCP-4_NTEP_Odisha					118.26		118.26	Permissible amount is 80% of total sanctioned budget. In case of any additional requirement on the same head over & above the permissible amount, district has to take due approval from MD NHM for booking of expenses.
73	Drug Sensitive TB (DSTB)					118.26		118.26	
73.12.5	M& E for Active Case Finding of TB Patients	Per Round	3990000	39.90	2	79.80	2	79.80	Ongoing Activity Active Case finding for TB cases (RNTCP) Population Coverage: 57.00 Lakhs (51 Lakhs Population from rural and 6.00 Lakhs from urban slums & other vulnerable pockets-Targeted as per current year coverage) Approved Rounds: Twice (Tentatively in September & Feb) Approved Activity: Monitoring & Supportive Supervision 3.1. Mobility Support & POL for Active Case Finding: - Estimated Cost- Rs.28.50 Lakhs (@ Rs. 5,000/- for every 10,000 population) 3.2. Incidental Charges – Estimated Cost – Rs.11.40 Lakhs (@ Rs.2000/- per every 10000 population) 3.3. Other Logistics 3.3.1 Sputum Transportation – from existing head 3.3.2 Transportation of samples to CBNAAT Site – From Existing head Total Cost Per round : Rs.28.50 lakhs + Rs.11.40 lakhs = Rs.39.90 lakhs Budget Proposed for 2 rounds: Rs.39.90 lakhs x 2 =Rs.79.80 lakhs

D. B. G.
15/3/2024

S.No.	Scheme/ Activity	Unit of Measure	Unit Cost (Rs)	Unit Cost (Rs. Lakhs)	F.Y. 2024-25		F.Y. 2025-26		State's Remarks
					Quantity/ Target	Budget (Rs. Lakhs)	Quantity/ Target	Budget (Rs. Lakhs)	
73.13	Vehicle Allowance	Per Annum/ Per person	12000	0.12	293	35.16	293	35.16	<p>Ongoing Activity Proposal as per Gol norms: 2 wheeler for STS/ STLS/ Dist. PMDT & TBHIV Coordinator/ PPM Coordinator Justification: Replacement of 301 nos of vehicle is required as the vehicles have completed more than 6 years and covered more than 100000 Km./vehicles have become off-road. Changes made as per States decision: Justification for providing vehicle allowances instead of purchase of new vehicle for field staff (NTEP): As per Gol guidelines, used vehicles can be changed on completion of every 6 years term or running more than 1,00,000 KMs. As State is finding difficulty in maintenance of vehicles and condemnation/ disposal of old vehicles, following proposal has been placed for consideration. Providing Vehicle Allowance to Staff : Plan is to provide Rs.1000/- PM as vehicle allowances to concerned staff if s/he is using its own vehicle for field monitoring for recommended no of days as per the ToR and submit filed visit report to all concerned as per guidelines. This will be exclusive of POL cost claimed for field visits as per Society norms. Justification for arriving the cost norms for vehicle allowance: A new vehicle (Two Wheeler) is costing about Rs.70,000/- inclusive of all taxes etc. The age of vehicle for use is about 6 years as per Gol guidelines. So annual expenditure on the head is about Rs.12,000/- (Rs.70,000/ 6=11,666). Hence, as per the calculation, Rs.1000/- can be given spent on the head. Coverage: The provision will be applicable for those 293 Staff who has no vehicle / vehicle attained the age for condemnation. The same provision will be extended to others gradually. Budget: @Rs.1000/- per month per person X 12 months X 293 persons = Rs.35.16 lakhs Budget Shifted From NDCP -4 NTEP SI No. 73 Details at NTEP Write-up Annexure 9 - Vehicle allowance District wise</p>
73.20.1	Travel support for attending NTF, ZTF, STF meetings for Govt. Medical Colleges	Per Unit	20000	0.20	10	2.00	10	2.00	<p>Ongoing Activity : 5 members x 2 nos (ZTF & NTF) of task force to attend ZTF and NTF meeting. Budget to be kept at STC. Proposed Budget for 2024-25: @Rs. 0.20 Lakhs x 5 members from MCH x 2 meetings (NTF & ZTF) = Rs. 2.00 lakhs Proposed Budget for 2025-26: @Rs. 0.20 Lakhs x 5 members from MCHs x 2 meetings (NTF & ZTF) = Rs. 2.00 lakhs Budget Shifted From NDCP -4 NTEP SI No. 73</p>
73.20.2	Communication & other expenses	Per Unit	10000	0.10	13	1.30	13	1.30	<p>Ongoing Activity: Proposed for Govt Medical College : 1. SCB MCH, 2. MKCG MCH, 3. VSS MCH, 4. SLN MCH Koraput, 5. PRM Mayurbhanj, 6. BB MCH, Bolangir, 7. FM MCH Balasore, 8. AIIMS, Bhubaneswar, 9. SJMCH, Puri, 10. DDMCH Keonjhar, 11. GMC sundargarh, 12. PGIMER BBSR, 13. SRM MCH Kalahandi, Proposed Budget: @Rs.10000/- X 13 Govt. MCHs = Rs. 1.30 lakhs Budget Shifted From NDCP -4 NTEP SI No. 73</p>

D. B. G.
15/8/2024

S.No.	Scheme/ Activity	Unit of Measure	Unit Cost (Rs)	Unit Cost (Rs. Lakhs)	F.Y. 2024-25		F.Y. 2025-26		State's Remarks
					Quantity/ Target	Budget (Rs. Lakhs)	Quantity/ Target	Budget (Rs. Lakhs)	
	Programme Management Cost Shifted from NCD					218.05		218.05	
96	Other NPCB&VI components					20.00		20.00	Permissible amount is 80% of total sanctioned budget. In case of any additional requirement on the same head over & above the permissible amount, district has to take due approval from MD NHM for booking of expenses.
96.6	Planning and M&E					20.00		20.00	
96.6.1	Management of Health Society (State to provide details of PM Staff in the remarks column separately)			-					Ongoing Activity, proposed as per last year approval.
96.6.2	Programme Management HR			-		0.00		0.00	Programme Management HR (Accounts Manager, Administrative Assistant, DEO & Support Staff- which has been projected in Line Item No. HSS-9_HRH)
96.6.3	Administrative Contingency at State Level	Lumpsum	500000	5.00	1	5.00	1	5.00	Budget Shifted from NCD-1_Other NPCB+VI_SI.No. 96 Administrative Contingency at State Level: @ 5.00 lakhs per annum (Amt reduced from 6.00 Lakhs to Rs.5.00 Lakhs in view of low expenditure trend.
96.6.4	Administrative Contingency at District Level	Per District	50000	0.50	30	15.00	30	15.00	Budget Shifted from NCD-1_Other NPCB+VI_SI.No. 96 Administrative Contingency at District Level: Rs.50000/- per annum x 30 district = Rs.15.00 lakhs
97	Implementation of District Mental Health Plan					24.04		24.04	Permissible amount is 80% of total sanctioned budget. In case of any additional requirement on the same head over & above the permissible amount, district has to take due approval from MD NHM for booking of expenses.
97.7	Planning and M&E			-		24.04		24.04	Maximum Budget limit is Rs. 5.50 lakhs per district X 30 districts = Rs. 165.00 lakhs. But Budget proposed under Monitoring & Evaluation is Rs. 24.04 lakhs only.
97.7.1	Miscellaneous/ Travel	Lumpsum	2084000	20.84	1	20.84	1	20.84	Budget Shifted from NCD-2_national mental Health Programme_SI.No. 97 Ongoing activity.. District MHP Cell Mobility Support, contingency& miscellaneous cost for District Mental Health Programme
97.7.2	Operational expenses of the district centre : rent, telephone expenses, website, cartridge, tonner, minor repair of IT consumables etc.	Per District	10000	0.10	32	3.20	32	3.20	Budget Shifted from NCD-2_national mental Health Programme_SI.No. 97 Ongoing activity Proposed @ Rs. 10,000/- per unit x 32 units (30 districts + 2 new Mental Health units at BBSR & Rourkela)= Rs. 3.20 lakhs. (Unit cost remain unchanged)
106	Tobacco Cessation					50.09		50.09	Permissible amount is 80% of total sanctioned budget. In case of any additional requirement on the same head over & above the permissible amount, district has to take due approval from MD NHM for booking of expenses.
106.6.2	State Tobacco Control Cell (STCC): Mobility Support					50.09		50.09	Budget Shifted from NCD-4_National Tobacco Control Programme_SI.No. 106
106.6.2.1	Hiring of Operational Vehicle under NTCP	Lumpsum	150000	1.50	1	1.50	1	1.50	Ongoing Activity with revised unit cost Budget proposed for local hiring & TA/DA support for consultant and Programme Officers at State level

D. B. G.
15/3/2024

S.No.	Scheme/ Activity	Unit of Measure	Unit Cost (Rs)	Unit Cost (Rs. Lakhs)	F.Y. 2024-25		F.Y. 2025-26		State's Remarks
					Quantity/ Target	Budget (Rs. Lakhs)	Quantity/ Target	Budget (Rs. Lakhs)	
106.6.2.2	Enforcement Squads	Per Squad/ Per Visit	3000	0.03	864	25.92	864	25.92	<p>Ongoing Activity Support cost for movement of enforcement squad: Background: The Enforcement Squad constituting of enforcement officials like Food safety Officer, Drug Inspector, Sub Inspector of Police & Excise Inspector. The squad will move to block for look into the violation of the COTPA. This flying squad will take-up at least 1 enforcement per month. The TA/ DA and DOL for this squad shall be met out of this fund. Present Status: 688 Enforcement Squad has been moved in the year 2022-23 and around Rs 11.00 Lakh fines had been collected from the violators for Violating of COTPA 2003 in different places of odisha. It is expected to achieve the target for FY 23-24 as per approved PIP. Financial Implication:Budget proposed for 30 district & 5 Municipal Corporation Areas and Puri urban areas Total Budget proposed for FY 2024-25 & 2025-26: 36 places x 24 per annum total 864 visits @ Rs 3000/- per visit=Rs25.92 lakh Mobility support for NTCP staff will also be met out of this head.</p>
106.6.2.3	Tobacco Cessation Centre (TCC): Office Expenses	Per District	384000	3.84	1	3.84	1	3.84	<p>Proposed as per last year approval Ongoing Activity for DHH Budget Proposed for FY 2024-25: 1. TCC at DHHs @ 12,000 per DHH: 0.12 Lakh X 32 DHHs = Rs. 3.84lakhs In CHC level dental wing are operational Total: Rs.3.84Lakhs</p>
106.6.3	State Tobacco Control Cell (STCC): Misc./Office Expenses			-					Budget Shifted from NCD-4_National Tobacco Control Programme_Sl.No. 106
106.6.3.1	Misc/ Office Expenses of State Tobacco Control Cell (STCC)	Lumpsum	72000	0.72	1	0.72	1	0.72	<p>Ongoing activity Proposed as per last year approval</p>
106.6.3.2	State-level Coordination Committee Meeting	Per Meeting	5000	0.05	4	0.20	4	0.20	<p>Frequency: Quarterly Budget: Rs.5000/- Per meeting X 4 Qtr = Rs.0.20 lakhs Proposed as per last year approval Ongoing Activity</p>
106.6.4	District Tobacco Control Cell (DTCC): Misc./Office Expenses			-					Budget Shifted from NCD-4_National Tobacco Control Programme_Sl.No. 106
106.6.4.1	Misc./Office Expenses (DTCC)	Per District	36000	0.36	30	10.80	30	10.80	<p>District Tobacco Control Cell (DTCC): Misc./Office Expenses Budget: @Rs.36000/- X 30 =Rs.10.80 lakhs Ongoing activity Proposed as per last year approval</p>

D. B. G.
15/3/2024

S.No.	Scheme/ Activity	Unit of Measure	Unit Cost (Rs)	Unit Cost (Rs. Lakhs)	F.Y. 2024-25		F.Y. 2025-26		State's Remarks
					Quantity/ Target	Budget (Rs. Lakhs)	Quantity/ Target	Budget (Rs. Lakhs)	
106.6.4.2	District level Coordination Committee Meeting	Lumpsum	711000	7.11	1	7.11	1	7.11	Proposal-1: Ongoing activity The district level coordination committee scheduled on quarterly basis. Approved @4 meetings per district per year. Proposed Unit cost @2000/- per Meeting Budget requirement: @Rs.2000/- per Meeting X 4 meeting X 30 District = Rs.2.40 lakhs Proposed as per last year approval Proposal-2: New Activity Block Level Co ordination Committee shall be constituted as per operational Guidelines of NTCP .AM,NCD may co ordinate it in consultation with BPMU and MO I/C. one BLCC may be organised in a year . Budget requirement : @Rs.1500/- per Meeting X 1 meeting in a FY X 314 blocks = Rs.4.71 lakhs Budget Proposed for FY 2024-25:(Prop-1+Prop-2) =Rs 7.11 Lakh
106.5	Setting up of STCC		120000	1.20	0	-	0	-	
110	Other NP-NCD Components					115.00		115.00	Permissible amount is 80% of total sanctioned budget. In case of any additional requirement on the same head over & above the permissible amount, district has to take due approval from MD NHM for booking of expenses.
110.12	Planning and M&E					115.00		115.00	Budget Shifted from NCD-5_NPCDCS_SI.No. 110
110.12.1	Mobility, Miscellaneous, TA/DA & Contingencies for State NCD Cell	Per State	1000000	10.00	1	10.00	1	10.00	On going activity Gol norms State NCD Cell :Rs 10.00 Lakh
110.12.2	Mobility, Miscellaneous, TA/DA & Contingencies for District NCD Cell	Lumpsum	10500000	105.00	1	105.00	1	105.00	Ongoing activities with revised Unit cost 1. Recurring cost proposed @ Rs4.00Lakh per DHH consists of >= 12 CHCs -15 DHH Rs 3.00 Lakh for DHHs <= 12 CHCs- 15 DHH Financial implication: Rs 105.00Lakh 15 District NCD Cell @4.00Lakh X 15 DHHs= Rs. 60.00 Lakh 15 District NCD Cell @ Rs 3.00Lakh X 15 DHHs= Rs..45.00Lakh Gol norms District NCD Cell : Rs 6.00 Lakh
114	Implementation of NPCCHH					8.92		8.92	Permissible amount is 80% of total sanctioned budget. In case of any additional requirement on the same head over & above the permissible amount, district has to take due approval from MD NHM for booking of expenses.
114.5	Statutory Meetings and Planning					8.92		8.92	Budget Shifted from NCD-7_Implementation of NPCCHH_SI.No.114
114.5.1	State Governing Body meeting (1/6 months)	Per meeting	5000	0.05	2	0.10	2	0.10	Gol mandate : Governing Body meeting are to be organized twice in a year
114.5.2	Quarterly State Task Force Meetings	Per meeting	3000	0.03	4	0.12	4	0.12	Gol Mandate : Task Force meeting are to be organized quarterly
114.5.3	Quarterly District Task Force Meetings	Per dist per qtr	1000	0.01	120	1.20	120	1.20	Gol Mandate : District Task Force meeting are to be organized quarterly (30 Districts*4=120)
114.5.4	District Action Plan on Climate Change and Human Health (DAPCCHH)	Per dist	5000	0.05	30	1.50	30	1.50	State has planned to take up District Action Plan & Budget on Climate Change(DAPCCHH) for all 30 districts
114.5.5	Monitoring, supervision & office contingency	Per annum	600000	6.00	1	6.00	1	6.00	State Level : Rs.1.50 Lakhs per Annuam District Level : Rs.4.50 Lakhs (Rs.15000/- per district X 30 Districts)

D. B. J.
15/3/2024

S.No.	Scheme/ Activity	Unit of Measure	Unit Cost (Rs)	Unit Cost (Rs. Lakhs)	F.Y. 2024-25		F.Y. 2025-26		State's Remarks
					Quantity/ Target	Budget (Rs. Lakhs)	Quantity/ Target	Budget (Rs. Lakhs)	
	Programme Management Cost Shifted from HSS					126.45		126.45	
195	Health Management Information System (HMIS)					100.45		100.45	Permissible amount is 80% of total sanctioned budget. In case of any additional requirement on the same head over & above the permissible amount, district has to take due approval from MD NHM for booking of expenses.
195.3.2.4	Contingency for report returns			-		47.50		47.50	1. Cartridge & Papers per reporting unit: 1.1 State Level: Rs. 0.60 lakhs 1.2 District Level: 30X Rs.30000/- =Rs.9.00 lakhs 1.3 Block & other major hospital Level: 379 X Rs.10000/- =Rs. 37.90 lakhs
195.3.2.4.1	State Level	Lumpsum	60000	0.60	1	0.60	1	0.60	Budget Shifted from HSS-12_IT Interventions_SI.No.195 Rs. 60,000/- X 1 SPMU =0.60 Lakhs
195.3.2.4.2	District Level	Per District	30000	0.30	30	9.00	30	9.00	Budget Shifted from HSS-12_IT Interventions_SI.No.195 Rs. 30,000/- X 30 DPMU = 9.00 Lakhs
195.3.2.4.3	Block & Other major Hospital Level	Per Institution	10000	0.10	379	37.90	379	37.90	Budget Shifted from HSS-12_IT Interventions_SI.No.195 Rs. 10,000/- X BPMU- 314 + DHH-32+ SDH-33 (Total - 379) = 37.90 Lakhs
195.3.2.1	Internet Connectivity through LAN / data card			-		51.83		51.83	
195.3.2.1.1	Internet connection for M&E cell at SPMU	Per annum	60000	0.60	1	0.60	1	0.60	Budget Shifted from HSS-12_IT Interventions_SI.No.195
195.3.2.1.2	Internet connection for M&E cell at DPMU	Per dist p.a	30000	0.30	30	9.00	30	9.00	Budget Shifted from HSS-12_IT Interventions_SI.No.195
195.3.2.1.3	Internet connection (Broadband) for BPMU	Per BPMU p.a	12000	0.12	314	37.68	314	37.68	Budget Shifted from HSS-12_IT Interventions_SI.No.195
195.3.2.1.4	Internet connection (Broadband) for Major facilities I.e. DHH & SDH for facility based reporting in HMIS	Per facility p.a	7000	0.07	65	4.55	65	4.55	Budget Shifted from HSS-12_IT Interventions_SI.No.195
195.3.2.3	AMC Cost for Printer			-		1.12		1.12	AMC Cost of Printer State (4) X @Rs.28000/- = Rs.1.12 lakh
195.3.2.3.1	State Level	Per Unit	28000	0.28	4	1.12	4	1.12	Budget Shifted from HSS-12_IT Interventions_SI.No.195
200	Implementation of PCMS					26.00		26.00	Permissible amount is 80% of total sanctioned budget. In case of any additional requirement on the same head over & above the permissible amount, district has to take due approval from MD NHM for booking of expenses.
200.1.7	State Level Surveillance & Monitoring	Lumpsum	700000	7	1	7.00	1	7.00	Budget Shifted from HSS-15_Implementation of PCMS_SI.No.200 To supervise the programme, moving to different districts / institutions of the State
200.1.8	District Level Surveillance & Monitoring	Per District	50000	0.5	30	15.00	30	15.00	Budget Shifted from HSS-15_Implementation of PCMS_SI.No.200 To supervise the programme, moving to different districts / institutions of the respective districts
200.1.3	State Level Meeting Cost / Office Expenses / Contingency	Lumpsum	100000	1	1	1.00	1	1.00	Budget Shifted from HSS-15_Implementation of PCMS_SI.No.200
200.1.4	District Level Meeting Cost / Office Expenses / Contingency	Per District	10000	0.1	30	3.00	30	3.00	Head of expenses: Printer Cartridge, Xerox Paper,Review Meeting with different stake holders etc

D. B. G.
15/3/2024

HSS-11_Tech Assistant_2024-26

Sl. No.	Name of the District	Budget Approved		Total
		2024-25	2025-26	
1	Angul	105.19	100.01	205.19
2	Balasore	122.36	119.98	242.34
3	Baragarh	128.66	119.53	248.18
4	Bhadrak	82.91	82.77	165.68
5	Bolangir	134.76	134.27	269.03
6	Boudh	52.21	52.07	104.28
7	Cuttack	143.16	141.93	285.09
8	Deogarh	51.79	51.74	103.53
9	Dhenkanal	100.00	94.34	194.34
10	Gajapati	76.54	76.53	153.07
11	Ganjam	222.83	206.23	429.06
12	Jagatsinghpur	84.02	84.03	168.05
13	Jajpur	122.42	111.42	233.85
14	Jharsuguda	72.30	68.90	141.20
15	Kalahandi	130.28	129.97	260.25
16	Kandhamal	113.48	113.49	226.97
17	Kendrapara	92.90	92.91	185.82
18	Keonjhar	143.68	132.63	276.31
19	Khurda	102.54	101.84	204.38
20	Koraput	134.06	133.93	268.00
21	Malkanagiri	79.53	79.52	159.05
22	Mayurbhanj	237.51	221.36	458.87
23	Nawarangpur	100.95	100.56	201.51
24	Nayagarh	88.58	88.21	176.80
25	Nuapada	67.29	67.05	134.34
26	Puri	113.37	113.38	226.75
27	Rayagada	107.62	107.59	215.21
28	Sambalpur	113.98	107.80	221.77
29	Subarnapur	79.35	75.72	155.08
30	Sundargarh	175.74	163.61	339.35
31	Capital Hospital, BBSR	15.50	15.50	31.01
32	RGH, Rourkella	1.32	1.32	2.64
33	SCB MCH, Cuttack	0.07	0.07	0.14
34	MKCG, MCH Berhampur	0.06	0.06	0.11
35	VIMSAR, MCH Burla	0.09	0.09	0.18
36	SVPPGIP, Cuttack	0.00	0.00	0.00
37	Bhubaneswar CHS	0.72	0.72	1.44
38	Cuttack CHS	0.72	0.72	1.44
39	Sambalpur CHS	0.72	0.72	1.44
40	Berhampur CHS	0.72	0.72	1.44
41	Rourkella CHS	0.72	0.72	1.44
58	State	1446.81	1666.32	3113.12
Total		4847.45	4960.27	9807.73

2.2/4
15/2/24



NHM PIP

2024-26

Programme Implementation Plan

HSS-12

**IT interventions
and systems**

HSS-12_IT Interventions_Odisha

S.No.	Scheme/ Activity	Approval 2024-26							State's Remarks
		Unit of Measure	Unit Cost (Rs)	Unit Cost (Rs. Lakhs)	F.Y. 2024-25		F.Y. 2025-26		
					Quantity/ Target	Budget (Rs. Lakhs)	Quantity/ Target	Budget (Rs. Lakhs)	
	Total					379.54		375.34	
195	Health Management Information System (HMIS)					349.52		341.60	
195.1	HMIS/MCTS Trainings					249.78		253.83	
195.1.1	State Level Training								
195.1.1.1	Regional Workshop on HMIS (GOI)	Per Batch	1200000	12	1	12.00			New Activity: Proposal for 2024-25: As per proposal given by MoH & FW, GoI. Participants from Odisha & other States to be decided by GOI Not Proposed in 2025-26
195.1.1.2	Training cum review meeting for HMIS & RCH at State Level	Per Batch	160000	1.6	3	4.80	3	4.80	Ongoing Activity : State Level Training cum review meeting of DDM/ CDM for HMIS/ RCH Portal Duration of training: 2 days No. of Batch: 3 in each Year Batch Size: 50 (State+ District level) participants
195.1.2	District Level Training								
195.1.2.1	Training cum review meeting for HMIS & MCTS at District level	Per Block/ urban	7200	0.07	344	24.77	344	24.77	Ongoing Activity : Monthly- Review-cum-validation meeting of BDMs, SAs, reporting personnel of SDH & DHH at District level Proposed Load for 2 years: 344 batches Target for 2024-25: 344 blocka/ urban (@1 batch/ block) Target for 2025-26: 344 block/ urban (Activity continued)
195.1.2.2	Orientation of Private Hospital reporting personnels in 5 Urban Municipal Corporations	per batch	100000	1	5	5.00	5	5.00	New Activity This training may be done at 5 Urban Cities (Bhubaneswar, Cuttack, Berhampur, Sambalpur & Rourkela) where more no. of pvt. Hospitals are exists. Target for 2024-25: 5 batches Target for 2025-26: 5 batches
195.1.2.3	2 days Training cum review meeting of DDM/ BDM/ UDM/ ICA on HMIS & RCH portal	Per Batch	3,00,000	3.00	10	30.00	10	30.00	Ongoing Activity : Category of Participants: DDM/ BDM/ UDM/ ICA. State load: 525 person Proposed load for 2years: 20 batches Target for 20224-25: 10 batches (50/batch) Same activity will be continued in 2025-26: 10 batches (50/batch)
195.1.2.4	2 days Training of Newly recruited MPHWF) on HMIS/ RCH at District level in 2025-26	Per person	600	0.012		-	1338	16.06	New Activity 1338 New Subcenters are to be established in "0" subcenter GPs in 2025-26. 1338 new MPHWF(F)s are to be recruited. Target for 2024-25: No proposal Target for 2025-26: 1338 personnel's
195.1.3	Block level Training								

D. B. G.
15/3/2024

S.No.	Scheme/ Activity	Unit of Measure	Unit Cost (Rs)	Unit Cost (Rs. Lakhs)	F.Y. 2024-25		F.Y. 2025-26		State's Remarks
					Quantity/ Target	Budget (Rs. Lakhs)	Quantity/ Target	Budget (Rs. Lakhs)	
195.1.3.1	Monthly review -cum-validation meeting of sub Block level reporting personnel	Per block/ per year	3000	0.03	314	9.42	314	9.42	Ongoing Activity : Monthly review -cum validation meeting of sub block level reporting personnel - @ Rs. 250/- month/ block X 314 Blocks X 12 months Target for 2024-25: 314 blocks Target for 2025-26: 314 blocks
195.1.3.2	Refresher training (one day each) for sub-block level Rural + Urban) reporting personnel	Per person	600	0.006	27298	163.79	27298	163.79	Ongoing Activity: Proposal Refresher training (one day each) for sub-block level Rural + Urban) reporting personnel (Participants : Health Worker (M /F), Health Supervisor (M /F), reporting personnel of (CHC/ PHC/ OH/ SDH/ DHH) @ Rs. 600/- per person X 27298= 163.79 Lakhs Target for 2024-25: 27298 persons Target for 2025-26: 27298 persons
195.2	Printing activities under HMIS/MCTS					50.91		38.92	
195.2.1	Printing of HMIS Formats	Per Booklet	300	0.003	10336	31.01	11749	35.25	Ongoing Activity Institutions reporting through HMIS : Public health instructions = SC - (6688 + 548) PHC - (1290+244) + CHC - (379+7) + SDH - 33 + DHH-32 + MCH -12 = 9233 Nos. Private institutions = 565 Nos. 10% Buffer - 538 Total Institutions = 10336 Target for FY 2024-25: 10336 Booklets (Pages in format : MCH-18, DH-21, SDH-21, CHC-21, PHC-20, SC-13) 24 Sets per institutions per year Cost of printing should be based on competitive bidding
195.2.2	Printing of RCH Register	Per register	250	0.0025	7959	19.90	1471	3.68	Revised as per NPCC Recommendation Ongoing Activity Total ANM - 6688 Rural + 548- Urban = Total 7236 • Each Sub Center will be provided one register, New Register format will be developed on basic data fields. As State is planning for complete digitalization data on site to avoid duplicity of data capturing and avoid errors along reduce workload and focus on data quality. • Each register can capture at least 300 beneficiary (PW & Child) • The register cost will be Rs. 250/- each Target for FY 2024-25: 7236 Registers @ 1 per ANM + 723 (10% buffer)= 7959
195.3	HMIS & MCTS Operational Cost					48.84		48.84	
195.3.1	Mobility Support for HMIS & MCTS			0.00		-		-	
195.3.2	Other cost for HMIS & MCTS (incl. Internet connectivity; AMC of Laptop, printers, computers, UPS; Office expenditure; Mobile reimbursement)			0.00		48.84		48.84	

D. B. Singh
15/3/2024

S.No.	Scheme/ Activity	Unit of Measure	Unit Cost (Rs)	Unit Cost (Rs. Lakhs)	F.Y. 2024-25		F.Y. 2025-26		State's Remarks
					Quantity/ Target	Budget (Rs. Lakhs)	Quantity/ Target	Budget (Rs. Lakhs)	
195.3.2.1	Internet Connectivity through LAN / data card			-		-		-	
195.3.2.1.1	Internet connection for M&E cell at SPMU	Per annum	60000	0.60		-		-	Budget Approved In Principle and Shifted to HSS-11_Planning and Programme Management _SI.No.194
195.3.2.1.2	Internet connection for M&E cell at DPMU	Per dist p.a	30000	0.30		-		-	Budget Approved In Principle and Shifted to HSS-11_Planning and Programme Management _SI.No.194
195.3.2.1.3	Internet connection (Broadband) for BPMU	Per BPMU p.a	12000	0.12		-		-	Budget Approved In Principle and Shifted to HSS-11_Planning and Programme Management _SI.No.194
195.3.2.1.4	Internet connection (Broadband) for Major facilities I.e. DHH & SDH for facility based reporting in HMIS	Per facility p.a	7000	0.07		-		-	Budget Approved In Principle and Shifted to HSS-11_Planning and Programme Management _SI.No.194
195.3.2.2	AMC for Computer/ laptop etc.			-		11.93		11.93	AMC cost of Computers, Laptop & other accessories (412) computers including UPS/ laptops)
195.3.2.2.1	State Level (for SPMU)	Per unit	2500	0.03	8	0.20	8	0.20	SPMU: 8 X Rs.2500/- (Cost proposed for a set of computers along with UPS @Rs.2500/-)
195.3.2.2.2	District Level (for DPMU)	Per unit	2500	0.03	90	2.25	90	2.25	DPMU : 90 (Available 90 X Rs.2500/- (Cost proposed for a set of computers along with UPS
195.3.2.2.3	Block Level (for BPMU)	Per unit	2500	0.03	379	9.48	379	9.48	BPMU- 314 + DHH-32+ SDH-33 = Total: 379 X Rs.2500/- (Cost proposed for a set of computers along with UPS @Rs.2500/-)
195.3.2.3	AMC Cost for Printer			-		5.14		5.14	2. AMC Cost of Printer 2.1 State (4) X @Rs.28000/- = Rs.1.12 lakh 3.2 District (60) & Block (314) level & major facility (65): 439 X @Rs.1200/- per unit = 5.27 lakhs
195.3.2.3.1	State Level	Per Unit	28000	0.28		-		-	Budget Approved In Principle and Shifted to HSS-11_Planning and Programme Management _SI.No.194
195.3.2.3.2	District & Below Level	Per Unit	1170	0.01	439	5.14	439	5.14	
195.3.2.4	Contingency for report returns			-		31.78		31.78	
195.3.2.4.1	State Level	Lumpsum	60000	0.60		-		-	Budget Approved In Principle and Shifted to HSS-11_Planning and Programme Management _SI.No.194
195.3.2.4.2	District Level	Per District	30000	0.30		-		-	Budget Approved In Principle and Shifted to HSS-11_Planning and Programme Management _SI.No.194
195.3.2.4.3	Block & Other major Hospital Level	Per Institution	10000	0.10		-		-	Budget Approved In Principle and Shifted to HSS-11_Planning and Programme Management _SI.No.194
195.4	State Specific Initiatives & Innovations								
195.4.1	Field validation of Data (Inter districts)	Per district	85000	0.85	30	25.50	30	25.50	Ongoing Activity This activity is carried out yearly once by interchanging District reporting personnel from one district to another district. This will help in cross verification of data with register to portal, innovations made by district. Planned annually once.

D. B. G.
15/3/2024

S.No.	Scheme/ Activity	Unit of Measure	Unit Cost (Rs)	Unit Cost (Rs. Lakhs)	F.Y. 2024-25		F.Y. 2025-26		State's Remarks
					Quantity/ Target	Budget (Rs. Lakhs)	Quantity/ Target	Budget (Rs. Lakhs)	
195.4.2	Field validation of Data (Inter blocks)	Per block	2000	0.02	314	6.28	314	6.28	New Activity This initiative proposes that all the blocks within a district will conduct cross validation of data of another block of the same district on annual basis. Target for 2024-25: 314 blocks Target for 2025-26: 314 blocks Detail proposals in HSS writup Annexure
196	Implementation of DVDMS					30.01		33.74	Status: DVDMS (e-Niramaya) is implemented at DHH, SDH,CHC and PHCs across the State. This year it will expanded to SC level. Fund Source - State Budget.
196.1	Strengthening supply chain management at SHC HWC								Budget Shifted from HSS-1_CPHC- SI.No. 150 as per NPCC Recommendation New Activity Its proposed to strengthen supply chain management at SHC HWC across state by creating login credentials of SHC HWCs in DVDMS, training CHOs on forecasting & indenting through e-Niramaya & supporting in transportation of drugs & logistics. The transportation cost to the CHOs under this initiative is proposed under HSS-7 (SI-180: free drug initiatives). Only training cost is proposed under CPHC.
196.1.1	Training of CHOs on e-Niramay(DVDMS)	Per CHO	500	0.01	6020	30.01	668	3.34	
196.1.2	3 day District level training of Pharmacists on inventory management of drugs, drug distribution, compilation of prescription audit	30/ batch	76000	0.76		0.00	40	30.40	Budget Shifted from HSS-7_SI.No. 180 Justification: Unlike available training modules for paramedical staff, there is no systematic training for pharmacist. Though pharmacists deal with critical component of inventory management of drugs, drug distribution, compilation of prescription audit etc.They are also involved in day to day petty maintenance of equipments. So there is a need of updation of their knowledge on present practices for effective service delivery. DVDMS Refresher training required. State load:1126 person (851 Pharmacists +275 DDC) Proposed for 2021-22: 1126 person (40 batches @30/batch) Proposal for 2025-26: 40 batches
197	e-Sanjeevani (OPD+HWC)					-		-	
197.1	e-Sanjeevani (OPD)								e-Sanjeevani (OPD) managed through State Budget. Hence, No additional budget proposed under NHM PIP
197.2	e-Sanjeevani (HWC)								Budgeted under CPHC Component



HSS-12_IT Interventions_2024-26

Sl. No.	Name of the District	Budget Approved		Total
		2024-25	2025-26	
1	Angul	7.86	8.22	16.08
2	Balasore	12.43	13.10	25.52
3	Baragarh	9.85	10.07	19.92
4	Bhadrak	8.24	8.46	16.70
5	Bolangir	10.89	11.57	22.46
6	Boudh	3.61	3.52	7.12
7	Cuttack	15.78	15.77	31.54
8	Deogarh	2.90	3.16	6.06
9	Dhenkanal	7.88	8.02	15.90
10	Gajapati	6.51	6.42	12.93
11	Ganjam	20.47	20.23	40.70
12	Jagatsinghpur	8.46	8.34	16.80
13	Jajpur	11.07	11.26	22.33
14	Jharsuguda	4.68	4.69	9.37
15	Kalahandi	11.00	11.26	22.26
16	Kandhamal	8.74	8.38	17.12
17	Kendrapara	9.78	9.62	19.40
18	Keonjhar	14.55	13.64	28.19
19	Khurda	12.29	11.98	24.27
20	Koraput	13.15	12.09	25.24
21	Malkanagiri	7.10	6.54	13.64
22	Mayurbhanj	23.63	21.49	45.11
23	Nawarangpur	11.39	10.22	21.61
24	Nayagarh	7.73	7.82	15.55
25	Nuapada	4.80	5.02	9.82
26	Puri	10.90	10.93	21.83
27	Rayagada	10.37	9.57	19.94
28	Sambalpur	8.94	8.54	17.48
29	Subarnapur	4.96	5.02	9.98
30	Sundargarh	17.64	16.28	33.92
31	Capital Hospital, BBSR	0.03	0.03	0.05
32	RGH, Rourkella	0.03	0.03	0.05
33	SCB MCH, Cuttack	0.00	0.00	0.00
34	MKCG, MCH Berhampur	0.00	0.00	0.00
35	VIMSAR, MCH Burla	0.00	0.00	0.00
36	SVPPGIP, Cuttack	0.00	0.00	0.00
37	Bhubaneswar CHS	1.00	1.00	2.00
38	Cuttack CHS	1.00	1.00	2.00
39	Sambalpur CHS	1.00	1.00	2.00
40	Berhampur CHS	1.00	1.00	2.00
41	Rourkella CHS	1.00	1.00	2.00
58	State	66.90	69.08	135.98
Total		379.54	375.34	754.87

2.2/4
15/2/24



NHM PIP


2024-26

Programme Implementation Plan

HSS-13
Innovation

HSS-13_State Specific Programme Innovations and Interventions_Odisha

S.No.	Scheme/ Activity	Approval 2024-26							
		Unit of Measure	Unit Cost (Rs)	Unit Cost (Rs. Lakhs)	F.Y. 2024-25		F.Y. 2025-26		State's Remarks
					Quantity/ Target	Budget (Rs. Lakhs)	Quantity/ Target	Budget (Rs. Lakhs)	
	Total Innovation					285.75		193.00	
198	State Specific Programme Innovations and Interventions					285.75		193.00	
198.1	Device Allowances for HW(F)s for digital reporting	Per ANM/ Per Month	1000	0.01		-		-	Shifted to HSS-7_SI.No.-183 as per NPCC Recommendation
198.2	Financial assistance to SC/ST student in KBK, KBK+ & Non-KBK districts for GNM & BSc (N) course	Per Student	24000	0.24		-		-	Shifted to HSS-7_SI.No.-183 as per NPCC Recommendation
198.3	Ancillary Services at Major Public Health Facilities (i.e. FRUs)	Lumpsum	200000000	2,000.00		-		-	Shifted to HSS-7_SI.No.-183 as per NPCC Recommendation
198.4	Concurrent Capacity building and on the job training of Paramedics	Lumpsum	4800000	48.00		-		-	Shifted to HSS-7_SI.No.-183 as per NPCC Recommendation
198.5	Management of Rest Shed for Patient attendant	Lumpsum	71808000	718.08		-		-	Shifted to HSS-7_SI.No.-183 as per NPCC Recommendation
198.6	Model NQAS Demonstration Unit for HWC	Per District	50000	0.50	30	15.00	30	15.00	New Activity: Detail proposal is placed at HSS-13 Innovation write-up Annexure-1: "Model NQAS Demonstration Unit for HWC"
198.7	Reduction of Perinatal Mortality in Aspirational Blocks of Odisha								Revised as per NPCC Recommendation New Activity: Detail proposal is placed at HSS-13 Innovation write-up Annexure-2: "Reduction of Perinatal Mortality in Aspirational Blocks of Odisha"
198.7.1	Assessment & Study							-	
198.7.1.1	Baseline assessment of the facilities using IPHS tool and outreach services	Per Assessment	50000	0.50	29	14.50		-	
198.7.1.2	End line assessment of the facilities using IPHS tool and outreach services	Per Assessment	50000	0.50	29	14.50		-	
198.7.1.3	Community Assessment for health seeking behavior	Lumpsum	300000	3.00		-		-	To be supported by UNICEF
198.7.2	Strengthening Pre Conception Care							-	
198.2.1.1	Skill Building							-	
198.2.1.1.1	Training & Capacity building (skill based) of frontline workers of the Aspirational blocks. (ANMs, CHOs, Supervisors) on Quality ANC Care & preconception care.	Per block	100000	1.00	29	29.00			The training will be hands-on in skill stations. Based on needs from Baseline survey trainings will be designed
198.2.1.1.2	Development and distribution Flip books, posters, etc. for counseling beneficiaries	Per block	30000	0.30	29	8.70			Counseling tools for Pre-conception Care (Developing, printing, and supplying) Supported by UNICEF and SIHFW.
198.2.1.1.3	Developing and distribution of Fundal chart to beneficiaries	Per block	25000	0.25	29	7.25		-	



S.No.	Scheme/ Activity	Unit of Measure	Unit Cost (Rs)	Unit Cost (Rs. Lakhs)	F.Y. 2024-25		F.Y. 2025-26		State's Remarks
					Quantity/ Target	Budget (Rs. Lakhs)	Quantity/ Target	Budget (Rs. Lakhs)	
198.2.1.1.4	Still birth surveillance	Lumpsum	200000	2.00	1	2.00			Budget proposed for capacity building of all stakeholders and printing of forms & formats. To be taken up as per GoI guidelines.
198.2.1.1.5	Mentoring by ANMTC/ GNMTC/ BSc Nursing TC & District experts	Lumpsum	500000	5.00	1	5.00			-
198.2.1.1.6	Dissemination & Orientation Workshop	Lumpsum	300000	3.00		-			- To be supported by UNICEF
198.2.1.1.7	Quarterly convergence meeting at Block Level	Per Block/ Per Qtr	5085	0.05	232	11.80			- Joint review by Health, SC-ST Development, PRI and WCD and other stakeholders
198.8	Refresher training of Integrated Counselors	Per Batch	1,83,760	1.84		-			- Shifted to HSS-7_Sl.No.-183 as per NPCC Recommendation
198.9	Proposal on ART & Surrogacy Act 2021	Lumpsum	1160000	11.60		-			- Shifted to HSS-7_Sl.No.-183 as per NPCC Recommendation
198.10	State/ District Innovation fund	Lumpsum	17800000	178.00	1	178.00	1	178.00	Revised as per NPCC Recommendation Ongoing Activity: Detail proposal is placed at HSS-13 Innovation write-up Annexure-3: "Innovation fund"

D. B. G.
15/8/2024

HSS-13_Innovation_2024-26

Sl. No.	Name of the District	Budget Approved		Total
		2024-25	2025-26	
1	Angul	0.50	0.50	1.00
2	Balasore	0.50	0.50	1.00
3	Baragarh	3.46	0.50	3.96
4	Bhadrak	0.50	0.50	1.00
5	Bolangir	6.41	0.50	6.91
6	Boudh	0.50	0.50	1.00
7	Cuttack	0.50	0.50	1.00
8	Deogarh	0.50	0.50	1.00
9	Dhenkanal	3.46	0.50	3.96
10	Gajapati	6.41	0.50	6.91
11	Ganjam	0.50	0.50	1.00
12	Jagatsinghpur	0.50	0.50	1.00
13	Jajpur	0.50	0.50	1.00
14	Jharsuguda	0.50	0.50	1.00
15	Kalahandi	6.41	0.50	6.91
16	Kandhamal	6.41	0.50	6.91
17	Kendrapara	0.50	0.50	1.00
18	Keonjhar	6.41	0.50	6.91
19	Khurda	0.50	0.50	1.00
20	Koraput	6.41	0.50	6.91
21	Malkanagiri	9.37	0.50	9.87
22	Mayurbhanj	6.41	0.50	6.91
23	Nawarangpur	6.41	0.50	6.91
24	Nayagarh	3.46	0.50	3.96
25	Nuapada	6.41	0.50	6.91
26	Puri	0.50	0.50	1.00
27	Rayagada	6.41	0.50	6.91
28	Sambalpur	3.46	0.50	3.96
29	Subarnapur	0.50	0.50	1.00
30	Sundargarh	6.41	0.50	6.91
31	Capital Hospital, BBSR	0.00	0.00	0.00
32	RGH, Rourkella	0.00	0.00	0.00
33	SCB MCH, Cuttack	0.00	0.00	0.00
34	MKCG, MCH Berhampur	0.00	0.00	0.00
35	VIMSAR, MCH Burla	0.00	0.00	0.00
36	SVPPGIP, Cuttack	0.00	0.00	0.00
37	Bhubaneswar CHS	0.00	0.00	0.00
38	Cuttack CHS	0.00	0.00	0.00
39	Sambalpur CHS	0.00	0.00	0.00
40	Berhampur CHS	0.00	0.00	0.00
41	Rourkella CHS	0.00	0.00	0.00
42	State	185.00	178.00	363.00
Total		285.75	193.00	478.75



NHM PIP

2024-26

Programme Implementation Plan

HSS-14
Untied Grants

HSS-14_Untied Grants_Odisha

S.No.	Scheme/ Activity	Approval 2024-26							State's Remarks
		Unit of Measure	Unit Cost (Rs)	Unit Cost (Rs. Lakhs)	F.Y. 2024-25		F.Y. 2025-26		
					Quantity/ Target	Budget (Rs. Lakhs)	Quantity/ Target	Budget (Rs. Lakhs)	
	Total Untied Fund					5293.60		5293.60	
199	Untied Fund					5293.60		5293.60	
199.1	District Hospitals	Per inst.	1000000	10.00	32	160.00	32	160.00	Gol Norm: Rs.10.00 lakhs per institution Proposal: Budgeted 50%. The rest 50% of fund will be requested in supplementary PIP, once audit report will be settled.
199.2	SDH	Per inst.	500000	5.00	32	80.00	32	80.00	Gol Norm: Rs.5.00 lakhs per institution Proposal: Budgeted 50%. The rest 50% of fund will be requested in supplementary PIP, once audit report will be settled.
199.3	CHCs	Per inst.	500000	5.00	375	937.50	375	937.50	Gol Norm: Rs.5.00 lakhs per institution Proposal: Budgeted 50%. The rest 50% of fund will be requested in supplementary PIP, once audit report will be settled.
199.4	PHCs	Per inst.	150000	1.50	1296	972.00	1296	972.00	Gol Norm: Rs.1.50 lakhs per institution Proposal: Budgeted 50%. The rest 50% of fund will be requested in supplementary PIP, once audit report will be settled.
199.5	Sub Centres	Per SC	25000	0.25	6688	836.00	6688	836.00	Gol Norm: Rs.0.25 lakhs per institution Proposal: Budgeted 50%. The rest 50% of fund will be requested in supplementary PIP, once audit report will be settled.
199.6	VHSC	Per GKS	10000	0.10	46162	2308.10	46162	2308.10	Background: The total number of GKS in the State is increase to 46162 in place of 46064 (during the year 2022-24). So the revised number of GKS for the year 2024-26 is 46162. Gol Norm: Rs.0.10 lakhs per institution Proposal: Budgeted 50%. The rest 50% of fund will be requested in supplementary PIP, once audit report will be settled.
199.7	Others (please specify)	Per inst.	75000	0.75		0.00		0.00	Other Hospital to be converted into PHC and the budget proposed in PHC untied fund.

D. B. G.
15/3/2024

HSS-14_ Unties Grants_2024-26

Sl. No.	Name of the District	Budget Approved		Total
		2024-25	2025-26	
1	Angul	157.35	157.35	314.70
2	Balasore	262.98	262.98	525.95
3	Baragarh	167.70	167.70	335.40
4	Bhadrak	143.90	143.90	287.80
5	Bolangir	196.90	196.90	393.80
6	Boudh	89.98	89.98	179.95
7	Cuttack	237.15	237.15	474.30
8	Deogarh	61.80	61.80	123.60
9	Dhenkanal	134.63	134.63	269.25
10	Gajapati	128.10	128.10	256.20
11	Ganjam	351.05	351.05	702.10
12	Jagatsinghpur	143.98	143.98	287.95
13	Jajpur	197.35	197.35	394.70
14	Jharsuguda	57.65	57.65	115.30
15	Kalahandi	216.65	216.65	433.30
16	Kandhamal	206.25	206.25	412.50
17	Kendrapara	161.78	161.78	323.55
18	Keonjhar	246.98	246.98	493.95
19	Khurda	165.75	165.75	331.50
20	Koraput	213.83	213.83	427.65
21	Malkanagiri	108.40	108.40	216.80
22	Mayurbhanj	406.43	406.43	812.85
23	Nawarangpur	142.78	142.78	285.55
24	Nayagarh	153.30	153.30	306.60
25	Nuapada	75.78	75.78	151.55
26	Puri	188.33	188.33	376.65
27	Rayagada	207.88	207.88	415.75
28	Sambalpur	138.43	138.43	276.85
29	Subarnapur	85.38	85.38	170.75
30	Sundargarh	235.20	235.20	470.40
31	Capital Hospital, BBSR	5.00	5.00	10.00
32	RGH, Rourkella	5.00	5.00	10.00
33	SCB MCH, Cuttack	0.00	0.00	0.00
34	MKCG, MCH Berhampur	0.00	0.00	0.00
35	VIMSAR, MCH Burla	0.00	0.00	0.00
36	SVPPGIP, Cuttack	0.00	0.00	0.00
37	Bhubaneswar CHS	0.00	0.00	0.00
38	Cuttack CHS	0.00	0.00	0.00
39	Sambalpur CHS	0.00	0.00	0.00
40	Berhampur CHS	0.00	0.00	0.00
41	Rourkella CHS	0.00	0.00	0.00
58	State	0.00	0.00	0.00
Total		5293.60	5293.60	10587.20

Dr. Jyoti
15/8/24



NHM PIP

2024-26

Programme Implementation Plan

HSS- 15
**Prevention, Control &
Management of Snake Bite**

HSS-15_Prevention Control and Management of Snakebites (PCMS)_Odisha

S.No.	Scheme/ Activity	Approval 2024-26							State's Remarks
		Unit of Measure	Unit Cost (Rs)	Unit Cost (Rs. Lakhs)	F.Y. 2024-25		F.Y. 2025-26		
					Quantity/ Target	Budget (Rs. Lakhs)	Quantity/ Target	Budget (Rs. Lakhs)	
	Total PCMS					21.09		25.09	Programme Management Cost to be met out of HSS-11, Sl.No.194
200	Implementation of PCMS					21.09		25.09	State mandate: ASV shall be made available at all DHHS, SDHS, CHCs, UCHCs, PHCs & UPHCs
200.1	Neglected Tropical Disease:- Snakebite Envenoming								Funds for procurement of Anti Snake Venom may be placed under National Free Drug Initiative of NHM
200.1.1	State Level ToT	Per batch	85000	0.85	3	2.55		0.00	Unit Cost Revised as per NPCC Recommendation Proposal: One day Training of Medical Officers (Medicine Spl., Paediatric Spl. & MO) from the district level on PCMS at State Level Batch size: 30 Unit cost approved as per Society Norms. Target for 2024-25: 3 batches
200.1.2	District Level Training	Per batch	37000	0.37	50	18.50	57	21.09	Unit Cost & Target Revised as per NPCC Recommendation Proposal: One day Training of 1 MO, 1 Pharmacist & 1 SN/ANM from each of the targeted facilities on PCMS at District Level Training load : 3 participants per facility x 1858 facilities = 5574 participants Batch size: 40 Total batch required: 139 Unit cost approved as per Society Norms. Target for 2024-25: 50 batches Target for 2024-25: 57 batches
200.1.5	IEC/BCC under NRCP			0		0.00		0.00	Budget to be met out of overall IEC budget (no separate budget proposed)
200.1.6	Procurement of Drugs			0		0.00		0.00	Budget proposed under HSS-7_Other Initiatives, Sl. No.180 National Free Drug Initative of NHM.
200.1.7	State Level Surveillance & Monitoring	Lumpsum	700000	7		0.00		0.00	Budget Approved In Principle and Shifted to HSS-11_Planning and Programme Management _Sl.No.194 To supervise the programme, moving to different districts / institutions of the State
200.1.8	District Level Surveillance & Monitoring	Per District	50000	0.5		0.00		0.00	Budget Approved In Principle and Shifted to HSS-11_Planning and Programme Management _Sl.No.194 To supervise the programme, moving to different districts / institutions of the respective districts
200.1.3	State Level Meeting Cost / Office Expenses / Contingency	Lumpsum	100000	1		0.00		0.00	Budget Approved In Principle and Shifted to HSS-11_Planning and Programme Management _Sl.No.194
200.1.4	District Level Meeting Cost / Office Expenses / Contingency	Per District	10000	0.1		0.00		0.00	Head of expenses: Printer Cartridge, Xerox Paper,Reviw Meeting with different stake holders etc
200.1.5	Balance Amount kept at State Level	Lumpsum		0		0.04		4.00	

D. B. G.
15/3/2024

HSS-15_PCMS_2024-26

Sl. No.	Name of the District	Budget Approved		Total
		2024-25	2025-26	
1	Angul	0.37	0.37	0.74
2	Balasore	0.74	1.11	1.85
3	Baragarh	0.74	0.74	1.48
4	Bhadrak	0.74	0.74	1.48
5	Bolangir	0.74	0.74	1.48
6	Boudh	0.37	0.00	0.37
7	Cuttack	0.74	1.11	1.85
8	Deogarh	0.37	0.00	0.37
9	Dhenkanal	0.37	0.74	1.11
10	Gajapati	0.37	0.37	0.74
11	Ganjam	1.11	1.85	2.96
12	Jagatsinghpur	0.37	0.74	1.11
13	Jajpur	0.74	1.11	1.85
14	Jharsuguda	0.37	0.37	0.74
15	Kalahandi	0.74	0.74	1.48
16	Kandhamal	0.37	0.74	1.11
17	Kendrapara	0.37	0.74	1.11
18	Keonjhar	0.74	1.11	1.85
19	Khurda	0.74	1.11	1.85
20	Koraput	0.74	0.74	1.48
21	Malkangiri	0.37	0.37	0.74
22	Mayurbhanj	1.11	1.48	2.59
23	Nawarangpur	0.74	0.37	1.11
24	Nayagarh	0.74	0.37	1.11
25	Nuapada	0.37	0.37	0.74
26	Puri	0.74	0.74	1.48
27	Rayagada	0.74	0.37	1.11
28	Sambalpur	0.74	0.37	1.11
29	Subarnapur	0.37	0.37	0.74
30	Sundargarh	0.74	1.11	1.85
31	Capital Hospital, BBSR	0.00	0.00	0.00
32	RGH, Rourkella	0.00	0.00	0.00
33	SCB MCH, Cuttack	0.00	0.00	0.00
34	MKCG, MCH Berhampur	0.00	0.00	0.00
35	VIMSAR, MCH Burla	0.00	0.00	0.00
36	SVPPGIP, Cuttack	0.00	0.00	0.00
37	Bhubaneswar CHS	0.00	0.00	0.00
38	Cuttack CHS	0.00	0.00	0.00
39	Sambalpur CHS	0.00	0.00	0.00
40	Berhampur CHS	0.00	0.00	0.00
41	Rourkella CHS	0.00	0.00	0.00
58	State	2.59	4.00	6.59
Total		21.09	25.09	46.18

2.2/4
15/8/24



**Mission Directorate
National Health Mission
SIH&FW (O) Annex Building
Nayapalli, Bhubaneswar**