



Programme Implementation Plan

AHRCC Cuttack

Mission Directorate National Health Mission Department of Health & Family Welfare Govt. of Odisha



Mission Directorate National Health Mission, Odisha Department of Health & Family Welfare, Government of Odisha

Letter No: OSH&FWS/ 3585 /2024

Date: 15 03 2024

From

Dr. Brundha D, IAS Mission Director, NHM, Odisha

То

All Directors, Health & FW Department, Govt. of Odisha The Director, Capital Hospital/ RGH, Rourkela/ AHRCC, Cuttack All Superintendents, Govt. Medical College & Hospitals, Odisha The Superintendent, SVPPGIP, Cuttack & MHI, Cuttack All CDM& PHOs –cum– District Mission Directors All ADUPHOs (Municipal Corporation Cities)

Sub: Approval of NHM District / City Program Implementation Plan (PIP) for the Financial Year (FY) 2024-25 & FY 2025-26 – Reg.

Madam / Sir,

The Program Implementation Plan (PIP) for the FY 2024-25 & FY 2025-26 has been approved by Government of India. The approval includes workplan and budget for two years and brief description on implementation modalities of each activity. The abstract of District/ City wise approved NHM PIP Budget 2024-26 is attached herewith at Annexure-1 for information & necessary action.

It is evident that a rigorous monitoring system with mechanisms to handhold the peripheral health functionaries & Programme Officers would go a long way in improving the quality of health delivery system. The approved activities shall be implemented, strictly following the Terms & Conditions detailed out at Annexure-2.

I look forward to work with you all and achieve the set targets under Key Deliverables (Annexure-3) and Key conditionalities (Annexure-4) set by Gol for our State within the given timeframe.

Enclosure: Soft Copy of District / City / Other Agency wise PIP for FY 2024-26 to be shared via email.

Yours faithfully,

Mission Director, NHM, Odisha.

Memo No. 3586

Date. 15 03 2024

Copy submitted to the Commissioner -cum- Secretary to Govt., Health & FW Department, Odisha for favour of kind information.

> Mission Director, NHM, Odisha



Mission Directorate National Health Mission, Odisha Department of Health & Family Welfare, Government of Odisha

Date. 15 03 24 Memo No. 3587

Copy forwarded to AMD, NHM, Odisha for information and necessary action.

Aission Director, NHM, Odisha

Memo No. 3588

No. <u>3588</u> Copy forwarded to all Collectors & District Magistrates, Odisha for information & necessary action.

Mission Director NHM, Odisha

Date. 15 03 24 Memo No. 3589 Copy forwarded to all Programme Officers and Consultants of Directorates / Officials & Consultants of SPMU for information and necessary action.

tission Directo NHM, Odisha

Memo No. 3590

No. <u>3590</u> Copy forwarded to State Representatives of all Development Partners for information and necessary action.

Memo No. 3591

Mission Director,

NHM, Odisha

Mission Director, NHM, Odisha

Mission Director

NHM, Odisha

Date. 15/03/24 Copy forwarded to all DPMs for information and necessary action.

Memo No. 3592

Date. 15/03/24

Copy forwarded to all CPMs for information and necessary action.

Abstract Budget for FY 2024-25 and FY 2025-26

				AHRCC, Cuttack	
Pool	FMR	Component	F.Y. 2024-25	F.Y. 2025-26	Grand Total 2024-26 (Rs. In Lakhs)
	RCH.1	Maternal Health	0.00	0.00	0.00
	RCH.2	PC & PNDT Act	0.00	0.00	0.00
	RCH.3	Child Health	0.00	0.00	0.00
	RCH.4	Immunization	0.00	0.00	0.00
RCH Flexible	RCH.5	Adolescent Health	0.00	0.00	0.00
Pool	RCH.6	Family Planning	0.00	0.00	0.00
	RCH.7	Nutrition	0.00	0.00	0.00
	RCH.8	National Iodine Deficiency Disorders Control Programme (NIDDCP)	0.00	0.00	0.00
		RCH Sub Total (Rs. In Lakhs)	0.00	0.00	0.00
	NDCP.1	Integrated Disease Surveillance Programme (IDSP)	0.00	0.00	0.00
	NDCP.2	National Vector Borne Disease Control Programme (NVBDCP)	0.00	0.00	0.00
	NDCP.3	National Leprosy Eradication Programme (NLEP)	0.00	0.00	0.00
NDCP Flexi Pool	NDCP.4	National Tuberculosis Elimination Programme (NTEP)	0.00	0.00	0.00
	NDCP.5	National Viral Hepatitis Control Programme (NVHCP)	0.00	0.00	0.00
	NDCP.6	National Rabies Control Programme (NRCP)	0.00	0.00	0.00
	NDCP.7	Programme for Prevention and Control of Leptospirosis (PPCL)	0.00	0.00	0.00
	NDCP.8	State specific Initiatives and Innovations	0.00	0.00	0.00
		NDCP Sub Total (Rs. In Lakhs) National Program for Control of Blindness and	0.00	0.00	0.00
	NCD.1	Vision Impairment (NPCB+VI)	0.00	0.00	0.00
	NCD.2	National Mental Health Program (NMHP)	0.00	0.00	0.00
	NCD.3	National Programme for Health Care for the Elderly (NPHCE)	0.00	0.00	0.00
	NCD.4	National Tobacco Control Programme (NTCP)	0.00	0.00	0.00
	NCD.5	National Programme for Prevention and Control of Diabetes, Cardiovascular Disease and Stroke (NPCDCS)	15.54	0.30	15.84
	NCD.6	Pradhan Mantri National Dialysis Programme (PMNDP)	0.00	0.00	0.00
NCD Flexi Pool	NCD.7	National Program for Climate Change and Human Health (NPCCHH)	0.00	0.00	0.00
	NCD.8	National Oral health programme (NOHP)	0.00	0.00	0.00
	NCD.9	National Programme on palliative care (NPPC)	0.00	0.00	0.00
	NCD.10	National Programme for Prevention and Control of Fluorosis (NPPCF)		0.00	0.00
	NCD.11	National Programme for Prevention and Control of Deafness (NPPCD)	0.00	0.00	0.00
	NCD.12	National programme for Prevention and Management of Burn & Injuries			0.00
	NCD.13	State specific Programme Interventions			0.00
		NCD Sub Total (Rs. In Lakhs)	15.54	0.30	15.84



				AHRCC, Cuttack	
Pool	FMR	Component	F.Y. 2024-25	F.Y. 2025-26	Grand Total 2024-26 (Rs. In Lakhs)
Health Sys Strengthening Urban	g (HSS) -	National Urban Health Mission			0.00
	HSS.1	Comprehensive Primary Healthcare (CPHC)	23.76	23.76	47.53
	HSS.2	Blood Services & Disorders	0.00	0.00	0.00
	HSS.3	Community Engagement	0.00	0.00	0.00
	HSS.4	Public Health Institutions as per IPHS norms	0.00	0.00	0.00
	HSS.5	Referral Transport	0.00	0.00	0.00
	HSS.6	Quality Assurance	0.00	0.00	0.00
Uselah Costern	HSS.7	Other Initiatives to improve access	0.00	0.00	0.00
Health System Strengthening	HSS.8	Inventory Management	0.00	0.00	0.00
(HSS) Rural	HSS.9	HRH	8.10	8.49	16.59
	HSS.10	Enhancing HR	0.00	0.00	0.00
	HSS.11	Technical Assistance	0.00	0.00	0.00
	HSS.12	IT interventions and Systems	0.00	0.00	0.00
	HSS.13	Innovation	0.00	0.00	0.00
	HSS.14	Untied Grants	0.00	0.00	0.00
	HSS.15	Prevention,Control & Management of Snake bite	0.00	0.00	0.00
		HSS Sub Total (Rs. In Lakhs)	31.86	32.25	64.12
	GRAN	D TOTAL 2024-26 (Rs. In Lakhs)	47.40	32.55	79.96







Mission Directorate

National Health Mission, Odisha Department of Health & Family Welfare, Government of Odisha

Annexure – 2

NHM PIP 2024-26: Terms & Conditions

Financial Modalities:

- All unspent balance available under NHM with the State as on 1st April 2024, has become a part of the Resource Envelope of FY 2024-25. Similarly, all the unspent balance available as on 1st April 2025, would become a part of the Resource Envelope for FY 2025-26. If required, a mid-term review at the end of FY 2024-25 would be carried out, either at the request of the Ministry or the State/ District concerned, to provide course correction in case of shifting of priorities.
- The State/ Districts must ensure that there is no duplication or overlap between various sources of funds including the recently approved FC-XV Health Grants support and PM-ABHIM for the similar activities.
- Any reallocation to be conducted by State is to be approved by the Executive Committee and the Governing body of the State Health Society. Maximum budget available for States to reallocate fund is 10% of the total approved budget for that program/activity. Districts are not allowed to undertake any reallocation of NHM funds. State must intimate FMG, MoHFW regarding reallocation of fund on quarterly basis along with the 'Financial Management Reports' in the following format:

F	MR	Budget Head	Total amount approved in FY 2024-25 / 2025-26	Fund allocated from Budget Head/ FMR	Fund allocated to Budget Head/ FMR	Quantity & unit cost approved in PIP for undertaking the activity	Number of quantities increased	Remarks

o JSSK, JSY, NPY and other entitlement scheme

- The State/ Districts must provide all the entitlement schemes mandatorily. No beneficiary should be denied any entitlement because of any limitations of approved amount for such entitled bases schemes. Wherever required, the State must suitably increase the provision in such FMR. The ceiling of 10% shall not be applicable in such cases.
- The State/ Districts to ensure that JSY and NPY payments are made through Direct Benefit Transfer (DBT) mechanism through 'Aadhaar' enabled payment system or through NEFT under Core Banking Solution.
- The State / Districts must ensure due diligence in expenditure and observe, in letter and spirit, all rules, regulations, and procedures to maintain financial discipline and integrity particularly with regard to procurement; competitive bidding must be ensured, and only need-based procurement should take place as per ROP approvals.
- The unit cost/ rate wherever approved for all activities including procurement, printing, etc. are only indicative for the purpose of estimation. However, actuals are subject to transparent and open bidding process as per the relevant and extant purchase rules and up to the limit of unit cost approved.
- As per the Mission Steering Group (MSG) meeting decision, only up to 9% of the total Annual State Work Plan for that year could be budgeted for program management and M&E. The States/ Districts will have to ensure that overall

- 60



Mission Directorate

National Health Mission, Odisha Department of Health & Family Welfare, Government of Odisha

expenditure under programme management and M&E do not exceed the limit of 9% as mandated by MSG.

 The accounts of State/ Districts / Grantee institution/ Organization shall be open to inspection by the sanctioning authority and audit by the Comptroller & Auditor General of India under the provisions of CAG (DPC) Act 1971 and internal audit by Principal Accounts Officer of the Ministry of Health & Family Welfare.

• Conditionalities for Fund release:

• Release of First tranche of funds:

- State/ Districts should not have more than 25% of the total release (Central+State Share) as unspent amount.
- State/ Districts should have completed all the tasks related to SNA and implementing Agencies mapping.
- State/ Districts should have deposited all the previous central share and corresponding State share in the SNA
- Interest earned on NRHM and NUHM for central share must be remitted to the consolidated funds of India.

• Release of Subsequent tranche of funds:

- State must have spent at least 75% of the total release (Central +State Share).
- State should have deposited all the previous central share and corresponding State share in the SNA
- Interest earned on NRHM and NUHM for central share in previous quarters have been remitted to the consolidated funds of India.
- Statutory audit report needs to be submitted by the states/UTs for release beyond 75% of central allocation
- Human Resource (HR):
 - NHM aims to strengthen health systems by supplementing and hence it should not be used to substitute regular HRH.
 - The remuneration proposed in the PIP is indicative and given for the purpose of estimation. However, the actual remuneration shall be paid to the Staff as per the exclusive communication from HR Cell (SPMU) with due approval of Mission Director, NHM.
- Infrastructure:
 - The approval for new infrastructure is subject to the condition that the State/ Districts will use energy efficient lighting and other appliances.
 - The States/ Districts should submit Non-Duplication Certificate in prescribed format.
 - The States/ Districts should review quarterly performance of physical & financial progress of each project and share the progress report with State /MoHFW.
 - Third party monitoring of civil works and certification of their completion through reputed institutions may be introduced to ensure quality. Also, Information on all ongoing works should be displayed on the NHM website and PMS portal.
- Equipment: The State/ Districts should submit Non-Duplication Certificate in prescribed format.

- 🛞



Mission Directorate

National Health Mission, Odisha Department of Health & Family Welfare, Government of Odisha

- IT Solutions: All IT solutions being implemented by the State/ Districts must be EHR compliant. In cases where there is Central Software and the State is not using it, the State/ Districts must provide APIs of its State Software for accessing/viewing data necessary for monitoring.
- The activity approvals under NHM for FY 2024-25 and FY 2025-26 are to be reflected in NHM-PMS portal. State/ Districts to ensure that the valid data entries are made in the portal and it will be analysed for progress under NHM along with key deliverables.
- **Statutory Meetings:** The State to ensure regular meetings of State and District Health Missions/ Societies. The performance of SHS/DHS along with financials and audit report must be tabled in Governing Body meetings as well as State Health Mission and District Health Mission meetings.
- Mandatory Disclosures: The State / Districts must ensure mandatory disclosures on the State NHM website of all publicly relevant information as per previous directions of CIC and letters from MoHFW.
- Resources Envelope and approvals: Approvals over and above the Resource Envelope is accorded with the condition that there would be no increase in Resource Envelope and the State / Districts will have to prioritize and undertake the approved activities under existing RE.
- Implementation Framework:
 - All approvals are subject to the Framework for Implementation of NHM and Guidelines issued from time to time and the observations made in this document.
 - The major outputs agreed by the State in the form of **key deliverables** have been placed at **Annexure-2**. The Districts/ Cities have to ensure full compliance to the target assigned for each indicator.
 - The Conditionalities Framework for FY 2024-25 and FY 2025-26 is attached herewith as Annexure-3. It is to be noted that Full Immunization Coverage (FIC)% will be treated as the screening criteria and Conditionalities would be assessed for only those State which will achieve 85% Full Immunization Coverage. The Districts/ Cities have to give priority focus to achieve conditionlities set by GoI, in order to earn incentives.




Key Deliverables for the State of Odisha under NHM 2024-26

1. RCH Flexipool including Routine Immunization Programme, Pulse Polio Immunization Programme

			Indicator	Unit	Target 2024-25	Target 2025-26	Source of data
	Туре	RCH including Routine Imm	unization Programme, Pulse Polio Immunization Programme				
			Maternal Health				
			Percentage of PW registered for ANC				
1	Output	ANC Coverage	Numerator: Total number of PW registered for ANC	Percentage	80	85	HMIS
			Denominator: Total number of estimated pregnancies				
		ANC registration in 1st trimester of programs	Percentage of PW registered for ANC in 1st trimester				
2	Output	ANC registration in1st trimester of pregnancy	Numerator: Total number of PW registered in 1 st Trimester	Percentage	95	95	HMIS
		(within 12 weeks)	Denominator: Total number of PW registered for ANC				
		Pregnant Women who received 4 or more	% of PW received 4 or moreANC check-ups				
3	Output	ANC	Numerator: Total number of PW received 4 or more ANC	Percentage	92	94	HMIS
		check- ups	Denominator: Total number of PW registered for ANC	_			
			% of high risk pregnanciesidentified				
4	Output	Identification of HRP	Numerator: Total no. of PW identified as High Risk Pregnancy (HRP)	Percentage	10	11	RCH Portal
			Denominator: Total number of PW registered for ANC	Ū			
			% of HRP Managed				
5	Output	Management of HRP	Numerator: Total no. of High Risk Pregnancies (HRP) managed	Percentage	100	100	RCH Portal
			Denominator: Total number of High Risk Pregnancies identified				
			% of institutional deliveries out of total ANC registration				
6	Output	Institutional Deliveries	Numerator: Total number of institutional deliveries (public + private)	Percentage	91	92	HMIS
			Denominator: Total number of PW registered for ANC			_	
			% of nationally certified LRsand OTs under LaQshya against target				
	Output		Numerator: Total number of nationally certified LRs & OTs.	Percentage			NHSRC
7		National Certification of LRs& OTs under	Denominator: Total number of LaQshya identified LRs and OTs	i ei centuge			Report
		LaQshya	LaQshya LR	Number	23	0	
			LaQshya OT	Number	23	0	
			Percentage of public health facilities notified under SUMAN against target	Percentage	23		
8	Output	Public Health facilities notified under SUMAN	Suman facilities	Number	1000	1000	State Repor
			% of maternal deaths reviewed against the reported maternal deaths. Numerator: Total no. of	Number	1000	1000	
9	Output	Maternal death review mechanism	maternal deaths reviewed Denominator: Total no. of maternal deaths reported	Percentage	93	95	HMIS
			Percentage of beneficiaries availed JSY benefits against RoP approval				
10	Output	JSY Beneficiaries	Numerator: Total no. of JSY beneficiaries paid JSY benefits	Percentage	100	100	State Report
10	Output	Jor Denenciaries	Denominator: Total no. of beneficiaries approved in RoP	reicentage	100	100	State Repor
		NQAS certification of SUMAN notified	Percentage of SUMAN notifiedfacilities received NQAS/Part NQAS nationally certification against				NHSRC
11		facilities		Number	100	200	
			target Child Health (CH) and RBSK				Report
-			SNCU successful dischargerate out of total admission(%)				
		SNCU	Numerator: No. of "sick and small new- "borns discharged successfully (Unsuccessful denotes" Death,				SNCU MIS
12	Output	successful discharge rate	LAMA and referral)	Percentage	Sustain > 80%	Sustain > 80%	Online Porta
		successful discharge rate	,				Online Porta
			Denominator: Total no. of sicknew-borns admitted in SNCUs HR training in Newborn Health Percentage of Paediatrician / Medical Officers and Staff Nurses trained				
			in FBNC and NBSU Training Package. Numerator: Total Number of Doctors (Paediatrician/MOs) and Staff Nurses trained in FBNC and NBSU				
13	Output	HR training in Newborn and ChildHealth		Percentage	90%	90%	State Repor
			training package.	Ν.			
			Denominator: Total Number of Doctors (Paediatrician / MOs) and Staff Nurses posted in	2101			
			SNCUs/NICUs and NBSUs.	mar n			
				Xan	1.		
				150-	(Carton)	Nexternal Placeton Date	cian 2
					(Texall)	National Health Mis	SUGUE



Sl No.	Indicator Type	Indicator Statement	Indicator	Unit	Target 2024-25	Target 2025-26	Source of data
14	Output	Child Death Reporting	Percentage of Child Death Reported against Estimated deaths Numerator: Total no. of Childdeaths reported. Denominator: Estimated number of Child Deaths based on latest SRS report (34000)	Percentage	60% (18,229 Under 5 Deaths)	80% (24,305 Under 5 Deaths)	HMIS
15	Outcome	Stillbirth Rate	Still Birth Rate Numerator: Total no. of Stillbirth Reported Denominator: Total no. of Reported Deliveries	Rate	< 15 per 1000 births	< 12 per 1000 births	HMIS
16	Output	Home visits by ASHAs for New-borns	Percentage of newborns received complete schedule ofhome visits against total reported live births. Numerator: Total no. of new-borns received complete scheduled of home visits Denominator: Total no. of new-borns	Percentage	90% (D: 479898)	90% (D: 479898)	Quarterly HBNC Report
17	Output	Roll out of HBYC visits in all districts	Percentage of District Roll outHBYC visits against RoP approval with trained ASHAs Numerator: Total no. of districtsimplementing HBYC visits with trained ASHAs Denominator: Total no. districtsapproved in RoP for HBYC implementation	Percentage	100% (30 districts)	100% (30 districts)	Quarterly HBYC Report
18	Output	Paediatric HDU/ICU unit	Percentage of Districts with functional Paediatric HDU/ ICU unit out of total districts. Numerator: Total no. of districts with functional Paediatric HDU/ ICU unit Denominator: Total no. of districts with the approved Paediatric HDU/ ICU unit in RoP/ECRP.	Percentage	100% (4 PICUs + 29 PHDUs/ ICUs) - 27 Districts	100% (4 PICUs + 29 PHDUs/ ICUs) - 27 Districts	Quarterly State Report
19	Output	MusQan	Number of facilities national certified against total identified facilities under MusQan Numerator: Total number of health facilities nationally certified under MusQan initiative (at least two units per facility (SNCU/NBSU, Paediatric OPD, Paediatric Ward, Nutrition Rehabilitation Centre) Denominator: Total number of facilities identified under MusQan initiative.	Percentage	100 % 4 facilities	100 % 4 facilities	Quarterly State Report
20	Output	New-born Screening at Delivery points	Percentage of New- borns Screened at the time of birthout of total Live Births Numerator: Number of New- borns Screened at the time of birth Denominator: Total number of Live Birth Reported.	Percentage	90%	90%	Quarterly State Report
21	Output	Functional DEICs	Percentage of DEIC functionalwith Infrastructure, Essential Equipment and HR as per Guidelines against the RoP approval. Numerator: Number of DEICs functional with Infrastructure,Essential Equipment, HR and training as per Guidelines. Denominator: Total number of DEICs approved in RoP.	Percentage	100% 32 (DEIC)	100% 32 (DEIC)	Quarterly State Report
22	Output	RBSK MHTs	Percentage of Government & Government aided schools and Anganwadi Centre covered by RBSK MHTs Numerator: Number of Government & Government aided schools and Anganwadi Centre covered by RBSK MHTs as per RBSK Guideline. Denominator: Total number of Public Schools and Anganwadi Centre in the block Source: State Quarterly Report	Percentage	90% AWC - 133477 (2 visit) School - 49391	90% AWC - 133477 (2 visit) School - 49391	State Quarterly Report
23	Output	Screening of Children in Government & Government aided schools and Anganwadi Centre	Percentage of children screened by RBSK MHTs Numerator: Number of Childrenin Government & Government aided schools and Anganwadi Centre screened by RBSK MHTs as per RBSK Guideline. Denominator: Total number ofChildren in Government & Government aided schools andAnganwadi Centre	Percentage	90% 0-6 years (2 visit)64 273057- 18 years (1 visit)55 02689	90% 0-6 years (2 visit)6427 3057- 18 years (1 visit)5502 689	Quarterly State Report
24	Output	Secondary/ Territory management of Conditions specified under RBSK	Number of beneficiaries received Secondary/ Territory management against RoP approval (for surgical intervention specified under RBSK).	Nos.	1720	1720	Quarterly State Report





il No.	Indicator Type	Indicator Statement	Indicator	Unit	Target 2024-25	Target 2025-26	Source of data
25		NBSU Function ality	Functional (including online reporting) Newborn Stabilization Units (NBSUs) against approval at CHC/FRUlevel. Numerator: Total Number of NBSU functional and reportingonline. Denominator: Total Number of NBSU approved at CHC/FRUs.	Numb er	100 % (33 NBS Us)	100% (46 NBSUs)	FBNC online reporting
26		IMNCI/F-IMNCI trainings	Health Professional (Paediatricians/ MOs/ SNs/ANMs/ CHOs) Trained under Child Health Training (IMNCI/ F- IMNCI) againstapproval. Numerator: Total Number ofHealth Professional (Paediatricians/ MOs/ SNs/ANMs/ CHOs) Trained under Child Health Training (IMNCI/ F-IMNCI). Denominator: Total Number of Health Professional (Paediatricians/ MOs/ SNs/ANMs/ CHOs) approved forIMNCI/ F-IMNCI training.	Partici pants	90%	90%	Quarterly State Report
27.		ORS and Zinc Coverage	Under 5 Children received ORSand Zinc against Under 5 Children identified with Diarrhoea during the IDCF Campaign. Numerator: Total Number No.of Under 5 Children received ORS and Zinc. Denominator: Total Number of under 5 Children identified withDiarrhoea during the IDCF Campaign.	Percent age	100%	100%	IDCF campaign State Report
			Immunization				
28	Output	Full immunization coverage	Percentage of Full Immunization Coverage (FIC) Numerator: Total number of children aged 9-11 months fullyimmunized with BCG+ Three doses of pentavalent + three doses of OPV + One dose of MRCV Denominator: Total No. of target children in 9-11 months'age group	Perce ntage	90%	92%	HMIS
29	Output	Coverage of birthdose Hepatitis B	Percentage of children receiving birth dose Hepatitis Bas against institutional deliveries Numerator: Total no. of infants immunized with birth dose of Hepatitis B. Denominator: Total no. of institutional deliveries	Perce ntage	100%	100%	HMIS
30	Output	Dropout % of children	Percentage dropout of children from Pentavalent 1 to Pentavalent 3 Numerator: Total no. of children immunized with Pentavalent 1 – Total no. of children immunized with Pentavalent 3 Denominator: Total no. of children immunized with Pentavalent 1	Percentage	0	0	HMIS
31	Output	Dropout % of children	Percentage dropout of children from Pentavalent 3 to MR 1 Numerator: Total no. of children immunized with Pentavalent 3 – Total no. of children immunized with MCV/MR 1 Denominator: Total no. of children immunized with Pentavalent 3	Percentage	0	0	HMIS
32		Dropout % of children	Percentage dropout of children from MR 1 to MR 2 Numerator: Total no. of children immunized with MR 1 –Total no. of children immunized with MR 2 Denominator: Total no. of children immunized with MR 1	Percentage	0	0	HMIS
33	Output	TT10 coverage	Percentage of children receiving Td10 Numerator: Total no. of children ≥ 10 years old immunized with Td10 Denominator: Total no. of children ≥ 10 years of age	Percentage	95%	95%	HMIS
34	Output	MR-2 Coverage >95%	MRCV2 coverage > 95% at state level Numerator: Total no. ofchildren received MR 2 Denominator: Total no. ofchildren due for MR 2		>95%	>95%	HMIS
35	Output	Utilization of U-WIN	No. of vaccinators using U-WIN for vaccination Numerator : Total no. vaccinators conducting immunization session using U- WIN Denominator: Total no. registered vaccinators on U-WIN		Benchmark > 90 %	Benchmark > 90 %	U-WIN
			Nutrition				1
36		Early Initiation of Breastfeeding	Percentage of newborn breastfeed within one-hour birth against total live birth. Numerator: Number of newborn breastfeed within one hour of birth. Denominator: Total live births registered in that period.	Percentage	97	97	HMIS



SI No.	Indicator Type	Indicator Statement	Indicator	Unit	Target 2024-25	Target 2025-26	Source of data
37	Output	Bed Occupancy Rate at Nutrition Rehabilitation Centre (NRC)	 Bed Occupancy Rate at Nutrition RehabilitationCentres (NRCs) Numerator- Total inpatient daysof care from 1st April 2022 to 31st March 2023/1st April 2023 to 31st March 2024 Denominator- Total available bed days during the same reporting period 	Percentage	80	80	State reports
38		Successful Discharge Rate at Nutrition Rehabilitation Centre (NRC)	Successful Discharge Rate at Nutrition Rehabilitation Centres (NRCs) Numerator- Total number of under- five children discharged with satisfactory weight gain for 3 consecutive days (>5gm/kg/day) from 1st April 2022 to 31st March 2023/1 st April 2023 to31 st March 2024 Denominator-Total No. of under-five children exited from the NRC during the same reporting period	Percentage	90	90	State reports
39	Output	IFA coverage	Percentage of pregnant women given 180 IFA tablets as against pregnant women registered for ANC Numerator: Number of pregnant women given IFA tablets. Denominator: Number of pregnant women registered for ANC in that period.	Percentage	95%	95%	HMIS report
40		Anaemia MuktBharat	Percentage of children 6-59 months given 8-10 doses of IFAsyrup every month Numerator: Total number of children 6-59 months given 8-10 doses of IFA syrup in the reporting month Denominator: Number of children 6-59 months covered under the programme (Target Beneficiaries)	Percentage	75	77	HMIS report
41		Anaemia MuktBharat	Percentage of children 5-9years given 4-5 IFA tablets every month Numerator: Total number of children 5-9 years given 4-5 IFA tablets in the reporting month Denominator: Number of children 5-9 years covered under the programme (TargetBeneficiaries)	Percentage	85	85	HMIS report
			Comprehensive Abortion Care (CAC)				
42	Output	CAC services	Public Health Facilities equipped with Drugs (MMA Combi pack/ Mifepristone & Misoprostol), Equipment (MVA/EVA) and Trained Provider (MTP Trained MO/OBGYN) for providing CAC services against the total number of Public Health Facilities as per RoP targets Numerator: Total no. of PublicHealth Facilities that are equipped with Drugs (MMA Combi pack/ Mifepristone & Misoprostol), Equipment (MVA/EVA) and Trained Provider (MTP Trained MO/OBGYN)) Denominator: Total number of Public Health Facilities as per RoP targets	Percentage	 100% of CHCs and above level of public Health Facilities to be equipped 390 Facilities (MCs:5; DH including women & Children Hospital/MC H :32; SDHs:33; CHCs (FRUs) & Other Sub District Level Hospitals: 34; 24 x 7 PHCs, Non FRU CHCs:260; Other PHCs:26) 	 100% of CHCs and above level of public Health Facilities to be equipped 425 Facilities (MCs:5; DH including women & Children Hospital/MC H :32; SDHs:33; CHCs (FRUs) & Other Sub District Level Hospitals: 34; 24 x 7 PHCs, Non FRU CHCs:270; Other PHCs:51) 	CAC Annual & Quarterly Report
	Output	MO training	Medical Officers trained in CACagainst the RoP approval Numerator: Total no. of MedicalOfficers (MBBS) trained	Nukaber -	150 MBBS Doctors	150 MBBS Doctors	CAC Annual & Quarter

Sl No.	Indicator Type	Indicator Statement	Indicator	Unit	Target 2024-25	Target 2025-26	Source of data
			Family Planning (FP)				
			Percentage of PPIUCD acceptance among Institutionaldeliveries				
44	Output	PPIUCD acceptance	Numerator: Number of PPIUCDs inserted in public facilities	Percentage	26.0%	28.0%	HMIS
			Denominator: Number of institutional deliveries in publicfacilities				
			Percentage of Injectable MPAusers among Eligible Couples				HMIS/ RCH
45	Output	Injectable MPAusers	Numerator: Total number of Injectable MPA doses/4	Percentage	0.40%	0.50%	register
			Denominator: Number of Eligible Couples				register
			% of Facilities indenting andissuing the stock in FPLMIS out of total facilities (including Sub				
			Centres)				
			Numerator: Number of Facilities indenting and issuing the stock inFPLMIS (including Sub		07.00/	07.00/	
46	Output	Operationalization of FPLMIS	Centres)	Percentage	95.0%	95.0%	FPLMIS
			Denominator: Total Number of Facilities registered in FPLMIS (including Sub Centres)				
			Remark: This key deliverable has been revised to include Sub Centres				
		% Increase in MaleSterilization performance	Numerator: No. of male sterilizations in current year (-)				
47		from 2022-23	Denominator: No. of male sterilizations in 2022-23	Percentage	50%	100%	HMIS
			Remark: The baseline year forthis Key deliverable has been revised from 2019- 20 to 2022-23				
			Existing additional Key ROP deliverables for selected States/UT's				
			Doubling of Compensationunder FPIS as per the Honourable Supreme Court Directives.				
40		Doubling Family Planning Indemnity Scheme	Source: Annual FPIS report Remark:	N			Annual FPIS
48		Compensation (SC Directives)	This deliverable is applicable for only for few states which have not yet completed the doubling of	Yes/No	NA	NA	report
			compensation				
			Numerator:No. of NPKs distributed				
49		Number of Nayi Pahel Kits (NPK) distributed	Denominator: No. of ASHAs Source: MPV Quarterly ReportRemark:	Number	5	5	MPV
-		per ASHA	This deliverable is applicable only to 13 MPV States and few other states.		Kit/ASHA	Kit/ASHA	Quarterly Report
			No. of SBS Conducted				N 40) (
50		Number of Sass Bahu Sammelan	Source: MPV Quarterly Report Remark	Number	10800	10800	MPV Ouerterly Deport
		Conducted	This deliverable is applicable only to 13 MPV States and few other states.				Quarterly Report
			Adolescent Health/ RashtriyaKishorSwasthyaKaryakram (RKSK)				
			Average monthly Client load at AFHC/month in PE Districts at DH/SDH /CHC level to increase by				
			25% in 2024-25 and 50% in 2025-26				(HMIS/
51	Output	Client load at AFHC	from the baseline data of 2023-24 Numerator: Total Clients registered at AFHC.	Nos	100	120	Quarterly AFHC
			Denominator: Number of AFHCs divided by no. of months(per AFHC per				Report)
			month)				
52	Output		Percentage coverage of in- school beneficiaries under WIFSProgramme every month.	Dercentere	85%	90%	
52	Output	WIFS coverage	Numerator- Total no in School beneficiaries covered	Percentage	63%	90%	HMIS
			Denominator- Targetedbeneficiaries (In School) Percentage coverage of out-of-school (girls) under WIFS Programme every month.				
53	Output	WIFS coverage	Numerator- Total no out of School beneficiaries covered	Percentage	60%	65%	HMIS
	output		Denominator- Targeted beneficiaries (out of School)	rereentage			
			Percentage of Peer Educator selected against the target				
54	Output	Selection of Peer Educator	Numerator- Total no PEs selected	Percentage	100%	100%	State PE Reports
			Denominator- Total No. of PEsto be selected				
			Percentage of Peer Educator trained against the Peer Educator selected.	N			
55		Training of Peer Educator	Numerator- Total no PEs Trained	Percentage	100%	100%	State PE Reports
			Denominator- Total No. of PEs selected	PAPE			
			ð	i & loon	1.		
				181-	/		
				011		National Health Mis sector of the States, we	sion

SI No.	Indicator Type	Indicator Statement	Indicator	Unit	Target 2024-25	Target 2025-26	Source of data
56	Output	Menstrual Hygiene Scheme coverage	Percentage coverage of Adolescent Girls against the target under Menstrual Hygiene Scheme Numerator- Total no, of adolescent girls receiving sanitary napkins under MHS Denominator- Total No. of adolescent girls to be covered	Percentage	80%	85%	HMIS
57	Output	Ayushman Bharat School Health & Wellness Programme implementation	Percentage of the selected Districts implementing Ayushman Bharat School Health & Wellness Programme against the RoP approval. Numerator- Total no districts implementing ABSHWP Denominator- Total No. of Districts selected for ABSHWP	Percentage	100%	100%	SHWP Report
58	Output	Ayushman Bharat School Health & Wellness Programme implementation	Percentage of Health & Wellness Ambassadors trained to transact weekly activities in schools in the select districts Numerator- Total no of Health & Wellness Ambassadors (HWAs) trained Denominator- Total no of HWAs to be trained	Percentage	100%	100%	SHWP Report
			Pre-Conception & Pre-Natal Diagnostic Techniques (PCPNDT)				
59	Output	Total Number of meetings conducted by district advisory committees (DAC) in the state/ UT	As mandated by the PC&PNDT Act law the DAC has to meet minimum 6 times a year Numerator- Total No. of meetings actually conducted by all districts in the state Denominator- No of district *6	Percentage	100%	100%	State Report
			National Iodine Deficiency Disorders Control Programme (NIDDCP)				
60	Output	Monitoring of salt& urine in the State/UT	Percentage of salt samples tested using Salt Testing Kits (Qualitative testing) by ASHA in identified District. Numerator: Total Number of sample tested by ASHA. Denominator: Number of ASHA *50 samples*12 months.	Percentage	100%	100%	State Report
61			Percentage of salt samples tested (Quantitative) in Lab (Volumetric method) for estimation of iodine content. Numerator: Number of salt samples tested (Quantitative) in Lab (Volumetric method). Denominator: Number ofDistrict *25 samples*12 months.	Percentage	10%	20%	State Report
62		Monitoring of salt & urine in the State/UT	Percentage of urine samplestested for Urinary iodine estimation. Numerator: Number of urinesamples tested for Urinary iodine estimation. Denominator: Number of District *25 samples*12 months.	Percentage	10%	20%	State Report
			Reproductive and Child Health (RCH) Portal				
63	Output	Implementation of RCH application - Registration Coverage of "Pregnant Women and Child (0-1" Year)	Percentage of Registration Coverage of Pregnant Womenand Child on pro- rata basis "Numerator: Total No. of Registered PW and Child" onRCH Portal Denominator: Estimated PWand Child on pro-rata basis.	Percentage	100% Registration coverage of Pregnant Women and Children on pro- rata basis	100% Registration coverage of Pregnant Women and Children on pro-rata basis	RCH Portal
64	Output	Implementation of RCH application - Service Delivery Coverage of PW	Percentage of Service DeliveryCoverage of entitled Pregnant Women for ANC services. Numerator: Total No. of PW received All ANC services (ANC1 + ANC2 + ANC3 + ANC4 + TT1 / TT2 + 180 IFA tablet) Denominator: Total PW expected for Service based on reporting period	Percentage	100%	100%	RCH Portal
65	Output	Implementation ofRCH application Service Delivery Coverage of Child	Percentage of Service DeliveryCoverage of entitled Child [0-1Year] for Immunization services. Numerator: Total No. of Childreceived All Immunization services (as per National Immunization Schedule) Denominator: Total child expected for Service based on reporting period	Percentage			RCH Portal
05	Output	Delivery Coverage of Child		Balla and	· · ·	Matthornell H	Devel (ch. Milis Hauly Water, not.

SI No.	Indicator Type	Indicator Statement	Indicator	Unit	Target 2024-25	Target 2025-26	Source of data
66	Output	Implementation ofRCH application - Total Deliveries Reported	Percentage of total Delivery reported of Pregnant Women. Numerator: Total No. of Delivery reported Denominator: Total PW expected for Delivery basedon reporting period	Percentage	100% Delivery reporteded	100% Delivery reporteded	RCH Portal
67	Output	Implementation of ANMOL application	Health provider (ANM) using ANMOL application "for entering Data Numerator: Total No. of Users(ANM) doing data entry. Denominator: Total no. active" users (ANMs) registered in RCH Portal.	Percentage	90% Health Provider (ANM) are doing data entry on ANMOL	90% Health Provider (ANM) are doing data entry on ANMOL	RCH Portal
2. NDCP F	lexi Pool (Na	tional Disease Control Prgramme)					
			Integrated Disease Surveillance Programme (IDSP)				
68	Output	Weekly Reporting – S form	% of Reporting Units Reported in S form	Percentage	100	100	IDSP IHIP
69	Output	Weekly Reporting – P form	% of Reporting Units Reported in P form	Percentage	100	100	IDSP IHIP
70	Output	Weekly Reporting – L form	% of Reporting Units Reported in L form	Percentage	100	100	IDSP IHIP
71	Output	Weekly Reporting – Lab Accessof Outbreaks	Lab Access of Outbreaks reported under IDSP excluding Chickenpox, Food Poisoning, Mushroom Poisoning	Percentage	100	100	IDSP IHIP
			National Tuberculosis Elimination Programme (NTEP)				
72.	Output	Presumptive TB Examination	Presumptive TB examination / lakh population	Nos.	>3000	>3000	
73	Output	Expansion of rapid molecular diagnostics for TB	% Of TB patients tested for Rifampicin resistance	Nos.	70%	70%	State Report
74	Output	State TB Score	% Improvement in Annual TB Score Numerator: (State Annual TB Score in Current Yr- State Annual TB Score in last yr) Denominator: State Annual TB Score in last yr	Percentage	90	90	NIKSHAY Portal
75	Output	Nikshay Poshan Yojana	% of eligible patients receiving all benefit of DBT Numerator: No. of eligible patients receiving all benefit of DBTDenominator: No. of eligible patients	Percentage	100%	100%	NIKSHAY Portal
76	Output	Districts with TB free Status	No. of districts to achieve TB free Status # Bronze, # Silver, # Gold, #TB Free district/City	Nos.	8 district	10 district	State Report
77	Output	% Of Gram Panchayat/wards with TB free Status	% Of Gram Panchayat/ward to achieve TB free Status # Bronze, # Silver, # Gold, #TB Free	Percentage	20%	30%	
78	Output	% Of patients adopted by Ni-Kshay Mitra	% Of consented TB patients adopted by Ni-Kshay Mitra	Percentage	100%	100%	
79							
			National Rabies Control Program (NRCP)				
80	Output	Availability of Rabies Vaccine and Rabies Immunoglobulins	ARV available at the Health Facilities as per Essential Medical List Numerator- Total No. of Health Facility till PHC level having stocks of ARV Source- DVDMS Portal/State Monthly report Denominator- Total No. of Health Facilities till PHC level (Source- RuralHealth Statistic- MoHFW)	Percentage	Availability of Stock as per EML at 85% health Facilitie s till CHC Level	Availability of Stock as per EML at 90% health Facilitie s till CHC Level	DVDMS Portal/State Monthly report Rural Health Statistic- MoHFW)
81	Output		Rabies Immunoglobulins available at the Health Facilities as perEssential Medical List Numerator- Total No. of Health Facility till CHC level having stocks of ARS Denominator- Total No. of Health Facilities till CHC level (Source- RuralHealth Statistic- MoHFW)	Percentage	Availability of Stock as per EML at 75% health Facilities till CHC Level	Availability of Stock as per EML at 80% health Facilities till CHC Level	DVDMS Portal/State Monthly report Rural Health Statistic- MoHFW)


SI No.	Indicator Type	Indicator Statement	Indicator	Unit	Target 2024-25	Target 2025-26	Source of data
			National Viral Hepatitis Control Programme (NVHCP)				
82	Output	Management of Hepatitis C -under the program	Percentage of Hepatitis C Patients benefited i.e number who receivedtreatment against target.	Percentage	90%(256)	90%(256)	NVHCP MIS Portal
83	Output	Management of Hepatitis B -under the program	Percentage of Hepatitis B Patients benefited i.e number who receivedtreatment against target	Percentage	90%(458)	90%(476)	NVHCP MISPortal
84	Output	Pregnant women screened for hepatitis B	Percentage of pregnant women screened for hepatitis B (HBsAg) againstthe target (Institutional Deliveries)	Percentage	100%(665678)	100%(6656 78)	RCH Portal
85	Output	Administration of HBIG to newborns of HBsAg positive pregnant women	Percentage of new borns administered HBIG among new borns delivered to HBsAg positive pregnant women at health care facility	Percentage	100%(750)	100%(850)	RCH Portal
			National Leprosy Elimination programme (NLEP)				
86	Output	Percentage of Grade II Disability (G2D) among new cases	No of Districts with Grade II Disability (G2D) percentage less than 2%among new cases	Nos	20	21	State Report
87	Output	Certification of Districts as Leprosy Free	No of Districts certified as Leprosy Free	Number	3	4	State Report
88	Output	Clearance of backlog of Reconstructive Surgeries (RCS)	Number of Reconstructive Surgeries (RCS) conducted during the F.Y./ Number of Patients Eligible for RCS during the F.Y.*100	Numbers	75	75	State Report
89		No of districts with Zero incidence of leprosy case in F.Y.	No of districts with zero new cases of leprosy in the current F.Y.		0	0	
			National Vector Borne Disease Control programme (NVBDCP)				
90	Output		No. of districts with API <1	Numbers	To sustain in 25 Districts	To sustain in 25 Districts	MES report, NVBDCP
91.	Output		Annual blood Examination Rate (ABER)	Percentage	To sustain ABER>15%	To sustain ABER>15%	MES report, NVBDCP
92.	Output	Malaria Reduction in API at District level	%IRS population coverage in each round	I Round	>85%	>85%	IRS report, NVBDCP
93.	Output	Malaria Reduction in API at District level		II Round	>85%	>85%	IRS report, NVBDCP
94.	Output		No. of Districts Certified as MalariaFree	Number	3	3	State & District, NVBDCP Data Base
95.	Output		The proportion of districts/IUs with coverage>65%for DA	Percentage	55 IUs (100% of MDA-DA Implimentin g unit)	48 IUs (100% of MDA- DA Implimentin g unit)	13 Table MDA report and WHO Post MDA report
96.	Output	Lymphatic Filariasis	and 85%forIDA of the total population (admin coverage/independent assessment)		197 IUs (100% of MDA- DA Implimentin g unit)	101 IUs (100% of MDA- DA Implimentin g unit)	13 Table MDA reportand WHO Post MDA report
97.	Output		Morbidity management and disease prevention (MMDP) services for hydrocele and Lymphedema cases	Number	100% MMDP services and kit distribution: 67117	100% MMDP services and kit distribution: 67117	13 Table MDA report/Monthly MMDP report
98.	Output		Cumulative number of endemic districtswhich achieved mf rate<1% verified byTAS1	Number	11	11	As per TAS plan
99.	Output		Cumulative number of districts to achieveDisease Free Status- LF as per TAS 3 Clearance	Number	9	9	Post TAS report
100.	Output	Dengue& Chikung unya	Dengue Case Fatality Rate at State level	Percentage	CFR <1%	CFR <1%	
				183-			. within
				011		National Health Mis	ston

۲

National Health Mission

SI No.	Indicator Type	Indicator Statement	Indicator	Unit	Target 2024-25	Target 2025-26	Source of data
101.			Number of blocks achieved Kala azar elimination i.e.<1 case per 10000population at	Number	NA	NA	
101.	Output		block level	Number	NA	NA	
102.			Number of blocks sustained Kala-azar elimination	Number	NA	NA	
103.		Kala-azar	%IRS population coverage in eachround	Percentage	NA	NA	
104.			%Complete treatment of KA Cases and HIV/VL	Percentage	NA	NA	
105.			%Complete treatment of PKDL Cases	Percentage	NA	NA	
			National Tobacco Control Programme (NTCP)				
106	Output	Increase in availability of Tobacco Cessation Services available	No. of districts with Tobacco Cessation Centers	Number	30	30	MIS / NTCP portal
107	Outcome	Improved accessfor Tobacco Cessation Services	No. of People availed tobacco cessation services in2022-24	Number	65,000	70,000	MIS / NTCP portal
			National Mental Health Programme (NMHP)				
108	Output	Improved coverage of mental health services	Percentage of districts covered District Mental HealthUnits operationalized.	Percentage	100	100	State Report
109	Output	Improved coverage of mental health services	Percentage increase Number of persons cateredthrough District Mental Health Units	Number/ Percentage	30% increase of previous year 2023 24	35 % increase of 2023- 24	State Report
			National Programme for Health Care of Elderly (NPHCE)				
110	Output	Provision of primary and secondary Geriatric healthcare services at District Hospitaland below	Numerator: No. of DH with Geriatric Unit (at least10beds) Denominator : No. of total DH in the state	Number	32/32	32/32	NPHCE QPR
111	Output	Provision of primary and secondary Geriatric healthcare services at District Hospitaland below	Numerator: No. of DH with physiotherapy unit forelderly Denominator : No. of total DH in the state	Number	32/32	32/32	NPHCE QPR
112	Output	Provision of primary and Secondary Generic Health Care Services at DistrictHospital and Below	Numerator: No. of CHCs with physiotherapy unit Denominator : No. of total CHC in the state	Number	278 (67%)	414 (100%)	NPHCE report
			National Programme for Non-Communicable Diseases (NP-NCD)				
113	Input	population (30+) registered for NCD Services	% of population (30+) registered in the National NCD portal	Percentage	1,72,29,420	1,73,37,090	National NCD Port
114	Process	population screened for NCD	% of population screened for Hypertension	Percentage	1,72,29,420	1,73,37,090	National NCD Port
115	Process	population screened for NCD	% of population screened for Diabetes	Percentage	1,72,29,420	1,73,37,090	National NCD Port
116	Output	Patient put on treatment	% of people on standard of care for Hypertension against target population	Percentage	16,35,152	17,98,667	National NCD Port
117	Output	Patient put on treatment	% of people on standard of care for Diabetes against target population	Percentage	10,56,035	11,61,639	National NCD Port
			National Programme for Control of Blindness and Vision Impairment (NPCB&VI)				
	Output	Eye care servicesunder NPCB and VI provided	Percentage achievement of Cataract operationsagainst targets	Perceptage Number	465400	209400	District Reports

SI No.	Indicator Type	Indicator Statement	Indicator	Unit	Target 2024-25	Target 2025-26	Source of data
119	Output	Eye care servicesunder NPCB and VI provided	Descenters ashievement of Collection of denoted everfex corneal Transplantation against torgets	Percentage			District Reports
119	Output	at primary, secondary at District level	Percentage achievement of Collection of donated eyesfor corneal Transplantation against targets	Number	2000	2200	
120	Output	Eye care servicesunder NPCB and VI provided at District level andbelow District level	No. of Free Spectacles to school children suffering from Refractive errors	Number	56000	60000	District Reports
121	Outcome	Cataract backlog Free Certification	No. of Districts Certified as Cataract backlog Free	Number	_	_	State Report
			Pradhan Mantri National Dialysis Program (PMNDP)				
122	Output	Dialysis Facility inthe District	No. of districts with dialysis facility under PMNDP Calculated as total number of districts having dialysis centres divided by the total number of districts in the state.	Number	30	30	State Report
123	Output	Number of sessions held inthe month	Estimated number of dialysis sessions (monthly) Calculated as 10% increase over the previous year dialysis sessions	Number	0.2	0.21	State Report
124	Output	Peritoneal dialysis services under PMNDP	Estimated number of patients planned for peritonealdialysis services	Number	100	150	
			National Programme for Prevention and Control of Fluorosis (NPPCF)				
125	Outcome	Improvement in sample testing in fluoride affected districts	Percentage of water samples tested for Fluoride level against number of samples asper norms.	Percentage	40	100	NPPCD QPR
126	Outcome	Medical management of diagnosed fluorosis cases including supplementati on,surgery, and rehabilitation.	Percentage of patients provided medical managementto diagnosed fluorosis cases out of the total diagnosedcases.	Percentage	30	100	NPPCD QPR
			National Programme for Prevention & Control of Deafness (NPPCD)				
127	Output	Hearing Aid	Number of people with hearing problems rehabilitated.	Number	10% Increase	10% Increase	NPPCD QPR
128	Output	Audiometry Facilities	Number of people screened for deafness/hearing impairment.	Number	30	30	NPPCD QPR
			National Programme for Palliative Care (NPPC)				
129	Output	Palliative care services underNPPC programme	Total no. of District Hospitals providing palliative careservices	Number	32	32	MPR
			National Oral Health Programme (NOHP)				
130	Output	Strengthenin gOral Health Services	Percentage of PHFs providing dental care services uptoCHC level against total PHFs upto CHC level (DH/ SDH/CHC)	Number	100%	100%	HMIS (Dental OPD)/MPR
			National Programme for Climate Change and Human Health (NPCCHH)				
131	Output	Orientation/ Training/Capac ity Building of healthcare staff	% of Medical officers in district trained on diagnosis and management of HRI and ARI surveillance in context of air pollution	Percentage	80	100	State report
132	Output	Heat Related Illness	% of DHs and SDH with operational min 5 bedded HeatStroke Room (from 1st March – 31st July)	Percentage	25	50	State report
133	Output	Acute Respiratory Illness (ARI) in context of Air Pollution	% of Sentinel Surveillance Hospitals reporting daily ARI cases on IHIP portal	Percentage	75	100	State report
			Health System Strengthening (HSS)- Rural and Urban				






SI No.	Indicator Type	Indicator Statement	Indicator	Unit	Target 2024-25	Target 2025-26	Source of data
134	Output	Improving accessto healthcare in urban India	Number of operational urban health facilities(UPHCs and UCHCs) increased. (a) UCHC% = Numerator: No. Of UCHC operationalized Denominator: No. of UCHC approved	Percentage	a) UCHC – 7	a) UCHC – 7	MIS-QPR/ Approved State RoPs
			(b) UPHC % = Numerator: No. of UPHC operationalized Denominator: No. of UPHC approved		b) UPHC- 116	b) UPHC- 116	
135	Output	Improving accessto healthcare in urban India	No. of UPHCs converted to Ayushman Arogya Mandir Numerator: No. of UPHC converted to AAPs Denominator: Total No. of UPHCs approved	Percentage	116 Nos. (100%)	116 Nos. (100%)	AAP Portal/ Approved State RoPs
136	Output	Improving accessto healthcare in urban India	% of UCHC and UPHC-AAPs offering specialistservice Numerator: No. of UCHC and UPHC-AAM offering specialist services Denominator: No. of UCHC and UPHC-AAM approved	Percentage	123 Nos. (100%)	123 Nos. (100%)	AAP Portal/ Approved StateRoPs
137	Output	Improving accessto healthcare in urban India	Annual utilization of urban health facilities (UPHC-AAM) increased with at least 50% visits made by women to be sustained a)Urban Health Facilities Footfall: Numerator: No of UPHC- AAM reporting at least average footfall (60 footfalls per 1000 population) Denominator: No of operational UPHC-AAM b) % female footfall: Numerator: Female footfall in current year Denominator: Total footfall recorded in current year	Percentage	a-50 UPHCs b- 50%	a-55 UPHCs b- 50%	AAP Portal
138 A	Output	Improving accessto healthcare in urban India	 %No of Individuals screened for NCD at UPHC-AAM a) For Hypertension Numerator: Individuals screened for NCD- Hypertension Denominator: Total 30 years and above, Urbanpopulation as on 1st April (Beginning of FY) (b) For Diabetes: Numerator: No. of individual screened for Diabetes Denominator: Total 30 years and above urban population as on 1st April (Beginning of FY) 	Percentage	50% 50%	60% 60%	AAM Portal
138 b			% of individual screened for NCD at UPHC-AAM (a) For Oral Cancer: Numerator: No. of individual screened for Oral Cancer Denominator: Total 30 years and above urban population as on 1st April (Beginning of FY) (b) For Breast Cancer: Numerator: No. of individual screened for Breast Cancer Denominator: Total 30 years and above urban women population as on 1st April (Beginning of FY) (C)For Cervical Cancer: Numerator: No. of individual screened for Cervical Cancer Denominator: Total 30 years and above urban women population as on 1st April (Beginning of FY)	Percentage	a-30% b-30% c-30%	a-40% b-40% c-35%	AB-AAM Portal
139	Output	Providing quality healthcare	%Urban pregnant women accessing 4 or more antenatal care at UPHC- AAM and UCHC- AAM and UCHC Numerator: Total urban PW accessing 4 or more ANCs Denominator: Total urban PW registered	Percentage	86%	86%	HMIS
140	Output	Providing quality healthcare services inUrbanIndia	Percentage of Urban Health and Nutrition Day(UHND)held organized Numerator: Number of monthly UHND organized Denominator: Number of monthly UHND approved	Percentage	92%	95%	MIS / HMIS portal/Approved State RoPs

SI No.	Indicator Type	Indicator Statement	Indicator	Unit	Target 2024-25	Target 2025-26	Source of data
141	Output	Providing quality healthcare services inUrbanIndia	Number of patients treated for Diabetes and Hypertension at UPHC-AAM % of diagnosed patients put on treatment forDiabetes: Numerator: Number of patients put on treatment for Diabetes Denominator: Number of patients diagnosed for Diabetes % of diagnosed patients put on treatment for Hypertension: Numerator: Number of patients put on treatment for Hypertension Denominator: Number of patients diagnosed for Hypertension	Number	a-98% b-98%	a-98% b-98%	AAM Portal
142	Quitaut		DVDMS	Deverate es	100%	100%	Charles Dava and
142	Output	Implementation of DVDMS in AAM SHC	% of Health Facilities up to AAM SHC implementing the DVDMS Quality Assurance (QA)	Percentage	100%	100%	State Report
143	Output	NQAS certified public health facilities (National + State)	Cumulative Number of NQAS certified public health facilities	Number	(d) PHC: 644 (50%) (e) UPHC: 45 (50%)	(a) DH: 24 (75%) (b) SDH: 20 (60%) (c) CHC: 230 (60%) (d) PHC: 773(60%) (e) UPHC: 53(60%) (f) AAM SC: 1884 (60%)	NHSRC Quality Certification Unit
144	Output	Public health facilities with Kayakalp score greater than 70%	Number of public health facilities with Kayakalp score more than 70% (on external assessment)	Number	2653	2919	NHSRC Quality Certification Unit
145	Output	NQAS Certified public health facilities (National + State) in Aspirational Block	Percentage of NQAS Certified Facilities (%) in Aspirational Block	Percentage	45%	65%	State Report
			Free Diagnostic Service Initiative				
146	Output	Free Diagnostic s Services	Number of diagnostic test available at DH/SDH/CHC/PHC as per NEDL 2019 Calculated as average of total number of diagnostics tests available at each level of health facility divided by the minimum number of diagnostics tests specified in FDSI (14/63/97/111/134) guidelines Numerator: Number of Healthcare facility undertaking full menu of essential diagnostic tests prescribed in the FDSI guidelines Denominator: Total number of Primary Healthcare Facilities available in the State(Upto DH level)	Percentage	50%	60%	HMIS/ State Reports/ Dashboards/ Assessment report
			Blood Services & Disorders				
147	Output	Number of District Hospitals having Blood Banks	Percentage(%)of District Hospitals having functional Blood Bank	Percentage	100%	100%	E -Raktkosh, Blood Cell
148	Output	Voluntary blood donation	Voluntary blood donation against the blood collection units targeted for replacement/ donation	Percentage	100%	100%	E -Raktkosh, Blood Cell
149	Output	Blood component separator	Percentage of blood banks having blood component separator	Percentage	37% (21 nos)	56% (32 nos)	Blood Cell
150	Output	No of ICHH centres in the state at high prevalence districts	Number of integrated centres for hemoglobinopathies & haemophilia in the district against no. of identified districts with high prevalence of hemoglobinopathies & haemophilia	Number	30	30	Blood Cell
151	Output	Sickle Cell Disease	Percentage of population screened for sickle cell disease against annual target	Percentage	100% (22,63,737)	100% (22,38,594)	Sickle Cell Portal
152	Output	Sickle Cell Disease	Percentage of people registered on Sickle portal with ABHA ID	Percentage	20%	30%	Sickle Cell Portal
			Å	15/2/20-		National Realth Mia	sion 👘

SI No.	Indicator Type	Indicator Statement	Indicator	Unit	Target 2024-25	Target 2025-26	Source of data
153	Output	Sickle Cell Disease	Distribution of Sickle cell Status card	Number	100% (22,63,737)	100% (22,38,594)	Sickle Cell Portal
			Comprehensive Primary Healthcare (CPHC)				
154	Output	Number of functional Ayushman Arogya Mandir	Numerator: Total functional AAM in the state/ UT Denominator: Total primary healthcare facilities in State/UT as per the latest RHS	Percentage	100%	100%	AAM Portal
155	Output	AAM providing expanded service packages	Numerator: No. of AAM providing all 12 expanded range of services. Denominator: Total functional AAM in the state/ UT	Percentage	100%	100%	AAM Portal
156	Output	Footfall at AAM (Receiving services for Preventive, promotive, curative, rehabilitative and palliative care)	Numerator: No. of AAM reporting at least average footfall as per (norm of 60 footfalls per 1000 population): - Rural: SHC-AAM @ 300/month; PHC-AAM @ 1800/month - Urban: U-AAM @ 1200/month; UPHC-AAM @ 3000/month - Tribal: SHC-AAM @ 180/month; PHC-AAM @ 1200/month Denominator: Number of operational AAM in rural areas (SHC- AAM+PHC-AAM)	Percentage	95%	100%	AAM Portal
157	Output	Medicine at AAM	% of AAM where at least 80% of expanded range of medicines as per Essential list (Medicines: SHC- AAM- 105; PHC-AAM-171) against number of functional AAM.	Percentage	100%	100%	AAM Portal AS per UT essentia Drug List for AAM SC- 23 For AAM-PHC-71
158	Output	Diagnostic s at AAM	Percentage of AAM out of total functional AAM in State/UT with availability of diagnostics as per Essential list (Diagnostics: SHC-AAM-14; PHC-AAM-63) against number of functional AAM.	Percentage	100%	100%	AAM Portal
159	Output	Adoption of SASHAKT & Training of AAM primary health care teams on expanded service packages	Numerator: No of ABHA verified primary health care team members (ASHA, MPW, CHO, SN and MO) registered in SASHAKT portal Denominator: Total number of in position primary healthcare team members (ASHA, MPW, CHO, SN and MO) in State/UT	Percentage	50%	85%	SASHAKT portal
160	Output	NCD Screening	a) % of Individuals screened for NCD at AAM - Hypertension and Diabetes Numerator: Individuals screened for NCD- Hypertension and Diabetes Denominator: 30+ population of State/UT	Percentage	HTN- DM-	HTN- DM-	National NCD port
161	Output		b) % of Individuals screened for NCD at AAM - Oral cancer, Breast Cancer and Cervical Cancer Numerator: Individuals screened for NCD- cancers Denominator: 30+ population of State/UT	Percentage	OC- BC- CC-	OC- BC- CC-	National NCD porta
162	Output	Wellness sessions at AAM	Numerator: Number of wellness sessions conducting a minimum of 10 wellness sessions per month Denominator: Total functional AAM in the state)	Percentage	100	100	AAM Portal
163	Output	Tele- consultations started at AAM	Numerator: Number of AAM conducting a minimum of 25 teleconsultations per month Denominator: Total functional AAM in the state)	Percentage	65	70	eSanjeevani porta
164	Output	JAS functioning	Numerator: Number of JAS constituted at AAM conducted at least 10 meetings in a year Denominator: Total no of JAS constituted AAM	Percentage	80	90	AAM Portal
165	Output	Functional AAM awarded Kayakalp Awards	Numerator: Number of AAM scoring more than 70% in Kayakalp peer assessment Denominator: Total number of functional AAM	Percentage	50%	70%	Kayakalp report
166	Output	Functioning of VHSNC(in Rural areas)	Numerator: Number of VHSNCs that conducted at least 10 meetings in the year (against the norm of minimum one meeting every month) Denominator: Total VHSNCs formed	Percentage	99	99	AAM Portal

SI No.	Indicator Type	Indicator Statement	Indicator	Unit	Target 2024-25	Target 2025-26	Source of data
167	Output	AAM primary healthcare team's incentives	a) Numerator: Number of AAM whose primary healthcare teams have received timely incentives (Performance Linked Payment and Team Based Incentives) minimum 10 times a year Denominator: Total number of functional AAM	Output	100	100	AAM Portal
			AYUSH				
168	Output	Co- location of AYUSH facilities	Number of Public Health Facilities with Co-located AYUSH OPD Services	Number	1485	1485	State Report
			Human Resource for Health				



SI No.	Indicator Type	Indicator Statement	Indicator	Unit	Target 2024-25	Target 2025-26	Source of data
169	Output	NHM HR in place	% of HRH in Position out of total posts approved under NHM*	Percentage	90%	92%	NHSRC HRH Division
			% of HRH available as per IPHS (HR in Place/IPHS requirement x 100) for six key staff categories*				NHSRC HRH Division
			o MPW (Male+Female)		72%	78%	NHSRC HRH Division
			o Staff Nurses		40%	50%	NHSRC HRH Division
170	Output	HRH availability as per IPHS	 Lab technicians** (**Reduction in gap% applicable only for those levels of facilities where lab services including HR for lab have been outsourced) 	Percentage	45%	50%	NHSRC HRH Division
			O Pharmacists		88%	90%	NHSRC HRH Division
			• Medical Officer-MBBS		75%	92% 1 92% 1 78% 1 50% 1 50% 1 50% 1 90% 1 80% 1 77% under BEMP 1 10% under 1 907% 1 10% under 1 90% 1 100 k 1 100% 1 100% 1 100% 1 100% 1	NHSRC HRH Division
			• Clinical specialists		76%	80%	NHSRC HRH Division
			Biomedical equipment Management & Maintenance Program (BMMP)				
171	Output	Equipment CAMC/ AMC	% of Equipment Covered under Comprehensive Maintenance Contract/ Annual Maintenance Contract/ BMMP Calculated as total number of equipment covered under CMC/AMC divided by total number of equipment available at the facility (Average of all Facilities in percentage)	Percentage	77% under BEMP 10% under Warranty 1% under progress to include under BEMP 1% Not In BEMP scope 3% for Condemnation Total traget Asset:63866	10% under Warranty 1% under progress to include under BEMP 1% Not In BEMP scope 3% for Condemnation Total traget	BMMP Dashboard/ State Equipment Inventory Softward (e- upkaran)
172	Output	Equipment Upkeep time	% upkeep time of of equipment uptime Calculated as average of upkeep time of all equipment at each level of facility against the specified uptime in BMMP (DH- 95%/CHC-90%/PHC-80%)	Percentage	A.DHH-97% B.CHCs & SDHs- 95% C.PHCs-90%	B.CHCs & SDHs- 95%	BMMP Dashboard/ State Equipment Inventory Softwar (e- upkaran)
173	Output	AERB Compliance	% of Public Health Facility certified as per AERB compliance Calculated as average number of health facilities (having X- Ray related equipment) registered on eLORA portal for AERB license divided by the total number of health facilities having X-Ray related equipment.	Percentage	40%	100%	AERB Compliance certification dashb oard
			Health Management Information System (HMIS)				
174	Output	HMIS Reporting	Ensuring timely reporting of data by the State Data Manager/M&E/HMIS personnel by 20th of following month. Numerator: No. of health facilities reported data by 20th of following month. Denominator: Total no. of health facilities.	Percentage	99	99	HMIS IHIP Portal
			Public Health Infrastructure		~		
				12/2/2-	٢	National Health Mil	ssion . eoma

SI No.	Indicator Type	Indicator Statement	Indicator	Unit	Target 2024-25	Target 2025-26	Source of data
175	Output	Infrastructure (Rural and Urban health care facilities- a. DHH, b. SDH, c. CHCs, d. UCHCs, e. UPHCs, f. PHCs, g. Sub Health Centers, h. Others)	Number of new constructions completed and handed over against the projects sanctioned.	Number	(a) CHCs-20 (b) PHCs- 114 (C)Sub Health Centers- 430 (d) Others- 30 Total = 594	(a) CHCs-30 (b) PHCs- 170 (C) Sub Health Centers- 414 (d) Others-8 Total = 622	State Report
176	Output	IPHS compliance	% Of health care facilities achieved IPHS compliance.	Percentage	10	25	State Report
177	Output	GRS & Health Help Desk	Average calls received per day (output measurement by call efficiency): - numerator- Total calls received per day per call operator against the denominator - Average 130 call received per Call operator per day with avg. call handling time of 3 minutes.	Percentage	85	90	State Report
178	Output	GRS & Health Help Desk	 % Of calls resolved out of calls received service wise a. Health Information, b. Counselling, c. SUMAN, d. ECD. 	Percentage	100	100	State Report
179	Output	National Ambulance Services	% of Ambulances functional as per population norms (one BLS per 1 lakh Population and One ALS for every 5-lakh population)	Percentage	152	152	State Report
180	Output		Average response time per vehicle	Minutes	20min	20min	State Report
181	Output	мми	Avg. no. of trips per MMU per month	Numbers			State Report
182	Output		Average no. of lab Number investigations per MMU per day.	Numbers			State Report
			% of District hospitals- initiated any of the following courses:-				
			(a) DNB courses	Percentage	100	100	State Report
183	Process	DH Strengthening as knowledge Hub	(b) Nursing courses -				
105	1100033	bit Strengthening as knowledge hub	ANM	Percentage	21	21	State Report
			GNM	Percentage	8	15	State Report
			BSC NURSING	Percentage	10	15	State Report
			(C)Allied health care courses like CPS	Percentage	-	-	State Report

J. 2. July nom.



Conditionalities Framework 2024-26


Full Immunization Coverage (%) to be treated as the screening criteria. Conditionalities to be assessed only for those EAG, NE and hilly States which achieve at least 85% full Immunization Coverage. For rest of the States/UTs, the minimum full Immunization Coverage to be 90%.

SI. No	Conditionalities	Indicators of 2024-26	Source of verification	% Incentive/ Penalty
		sed on overall score of nditionality (out of 100 marks)		
1	AAM State/UT Score	 a. Score more than 75: +25 b. Score more than 50 or than or equal to 75: +15 c. Score more than 25 but than or equal to 50: -15 d. Score less than or equal to -25 	t less AAM portal	+25 to -25
		/DMS implementation up to		
2	Implementation of DVDMS or any other logistic management IT software with API linkages to DVDMS up to PHC level	 AM-SC a. In 100% AAM-SHC: +5 b. 80% or above but less 100%: +3 c. 50% or above but less 80%: 3 a. In less than 50%: -5 	system with API	
3	Registration of	Registration against estime eneficiaries (Pregnant womanild registration 0-1 yr) on Pro- isis a. 100% Registration: +5 b. 80% or above but less 100%: +3 c. 50% or above but less 80%: No Penalty a. d. less than 50%: -5	n & - rata RCH Portal or similar state portal	+5 to -5
4		Iman Resources for Health		
4 (A)	A. Availability of regular service delivery HBH as per	rcent of service delivery HRH in ace in the regular cadre against orms for the six key categories a st March 2025 and 31st March APW (Male + Female), Staff Nur b Technicians, Medical Officers IBBS) and Specialists a. At least 80%: +7.5 b. At least 70%,, but less c. than80%: +5 d. At least 60%, but less than	IPHS s on State 2026 notifications, advertisements and PIP, HRH Division of NHSRC	+7.5 to -7.5







SI. No	Conditionalities	Indicators of 2024-26	Source of verification	% Incentive/ Penalty
		70%: Nil		
		d. Less than 60%: -7.5		
4 (B)		Percentage of in-place contractual service delivery HRH of MPW (Male and Female), Staff Nurses, Lab technicians, Medical Officers (MBBS) and Specialists as on 31st March 2025 and 31st March 2026: a. More than 90%: +7.5 b. More than 70% but up to 90%: +5 c. More than 60% but up to 70%: +3 d. 60% and below: -7.5	State notifications, advertisements and PIP, HRH Division of NHSRC	+7.5 to -7.5
5	District wise RoP uploaded on NHM website	 a. 100% districts whose ROPs forFY2022-24 are uploaded on state NHM website: +5 b. Fewer than 100% districts whose ROPs for FY 2022-24 are uploaded on state NHM website: -5 	State NHM website and D.O.letter	+5 to -5
		Implementation of National Viral		
6		Hepatitis Control Programme (NVHCP)		
6 (A)	A. Percentage put on treatment for hepatitis B against the target	 a. More than 90%: incentive 3 points (+3) b. More than 60% upto 90%: incentive 1 points (+1) 	Report from NVHCP Division, MoHFW	+3 to -3
6 (B)	B. Percentage put on treatment for hepatitis C against the target	 a. More than 90%: incentive 3 points (+3) b. More than 60% to 90%: incentive 1 points (+1) 	Report from NVHCP Division, MoHFW	+3 to -3
6 (C)	C. Percentage of pregnant women screened for hepatitis B (HBsAg)	points (+2) b. More than 70% to 90%:	Report from NVHCP Division, MoHFW	+2 to -2



SI. No	Conditionalities	Indicators of 2024-26	Source of verification	% Incentive/ Penalty
	against the target (Institutional Deliveries)	 c. More than 50% to 70%: penalty 1 points (-1) d. 50% or Less: penalty 2 points(-2) 		
6 (D)	D. Percentage of newborns administered HBIG among newborns delivered to HBsAg positive pregnant women at health care facility	 a. More than 90%: incentive 2 points (+2) b. More than 70% to90%: incentive 1 points (+1) c. More than 50% to70%: penalty 1 points (-1) d. 50% or Less: penalty 2 points (-2) 	Report from NVHCP Division, MoHFW	+2 to -2
7		Implementation of National Mental Health Program (NMHP)		
7 (A)	A. Actions taken for fulfilment of provisions under Mental Healthcare Act, 2017 (MHCA 2017)	State has established State Mental Health Authority: a. If Yes: +2 b. If not: -2 State has established Mental Health Review Boards: a. If Yes: +2 b. If not: -2 State has created State Mental Health Authority Fund: a. If yes: +1 If not: -1	Report from Mental Health division, MoHFW	+5 to -5
8		National Tuberculosis Elimination Programme (NTEP)		
8 (A)	A. Percentage of Districts achieving 90% of TB Notification targets	 a. More than 80% of districts achieving 90% of target: +5 b. 60% to 80% of districts achieving 90% of target: +2.5 c. Less than 60% of districts achieving 90% of target: -2.5 d. Less than 40% of districts achieving 90% of TB Notification target: -5 	NTEP Nikshay Portal & AAM Portal	+5 to -5
8 (B)	B. Percentage of Districts achieving more than 85% of treatment success rate	90% of target: +2.5 c. Less than 60% of districts	NTEP Nikshay Reports	+5 to -5
8 (C)	C. Percentage of AAM providing drugs	 a. More than 80% of AAM providing drugs to TB patients: +5 	AAM report	+5 to -5



SI. No	Conditionalities	Indicators of 2024-26	Source of verification	% Incentive/ Penalty
	to TB patients	 b. 60% to 80% of AAM providing drugs to TB patients: +2.5 c. Less than 60% of AAM providing drugs to TB patients: -2.5 d. Less than 40% of AAM providing drugs to TB patients:-5 Implementation of National Quality 		
9		Assurance Programme and LaQshya		
9 (A)	A. NQAS certification (against the target)	 a. More than 80% of the targets achieved for the FY: Incentive 10 points (+10) b. Between 51-80% of the targets achieved for the FY: Incentive 5 points (+5) c. Between 25-50% of the targets achieved for the FY: Penalty 5 	Quality and Patient Safety Division, NHSRC	+10 to -10
9 (B)	B. LaQshya certification (Labour Room and Maternity Operation Theatre)	c Retween 15-50% of the fargets	Quality & Patient Safety Division, NHSRC and	+5 to -5
10	Compliance to IPHS for infrastructure	 FY 2024-25 a. more than 15%: incentive: 20 points b. More than 10% up to 15%: 12 points c. More than 5% to 10%: Incentive 6 points d. Up to 5%: 3 points e. No increase: no penalty and no incentive: 0 f. Any decline: penalty 20 points 	State Reports	+20 to -20



SI. No	Conditionalities	Indicators of 2024-26	Source of verification	% Incentive/ Penalty
		 FY 2025-26 a. more than 30%: incentive: 20 points b. More than 20% up to 30%: 12 points c. More than 10% to 20%: Incentive 6 points d. Up to 10%: 3 points e. No increase: no penalty and no incentive: 0 f. Any decline: penalty 20 points All facilities put together: SHC, PHC, CHC, SDH and DH, cumulative compliance would be taken 		
11	Increase in State Health Budget	 a. Increase in State heath budget by 10% or more over previous year's budget: incentive 10 points b. Less than 10% increase:0 For calculation of increase in budget, entire State budget for public health, medical education, and AYUSH would be considered 	State reports State Health Budget	10 to 0
12		National Programme for Prevention and Control of Non Communicable Diseases (NP-NCD)		
12 (A)	A. % of annual screening for Hypertension of target population (30+)	c. >50%: +3 d. >40%: +2 e >30%: +1	National NCD Portal	+5 to -5
12 (B)	B. % of annual screening for Diabetes of target population (30+)	d. >40%: +2	National NCD Portal	+5 to -5
12 (C)	C. % of people on standard of care for hypertension against the targeted population (target population: proportionate estimated	a. >60%: +5 b. >50%: +4 c. >40%: +3 d >30%: +2	National NCD Portal	+5 to -5

J. a. John .

SI. No	Conditionalities	Indicators of 2024-26	Source of verification	% Incentive/ Penalty
	population for target 75 million by 2025)			
12 (D)	D. % of people on standard of care for diabetes against the targeted population (targetpopulation: proportionate estimated population for target 75 million by 2025)	a. >60%: +5 b. >50%: +4 c. >40%: +3 d. >30%: +2 e. <30%: 0 f. <20%: -3 g. g. <10%: -5	National NCD Portal	+5 to -5

^[1]The Conditionalities apply to both urban as well as rural areas/facilities.

^[2] Numbers given in the table are indicative of weights assigned. Actual budget given as incentive /penalty would depend on the final calculations and available budget. The total incentives to be distributed among the eligible States would be 20% of the total NHM budget.





Ayushman Arogya Mandir Scoring for NHM Conditionality FY 2024-25 and 2025-26 Method for giving Score to the State for AAM (it has two Parts):

- 1. Indicator for achieving State Level AAM operationalization Targets:
 - a. State level 100% of AAM operationalization against latest RHS 15 marks
 - b. Creation of regular cadre of CHO 10 marks
- 2. AAM functionality 75 marks, consists of 9 indicators Average scoring of all the functional AAM will be taken to arrive at the same.

			FY 2024-25		FY 2025-26		
SI. No	Proposed Indicator	Unit	Max Score for SHC- AAM/ U- AAM	Max Score for PHC- AAM	Max Score for SHC- AAM/ U-AAM	Max Score for PHC- AAM	Source
1	HWC-01 : Functional AAM providing all 12 expanded range of services	%	10	5	10	5	AAM Portal
2	HWC-02: Functional AAM reporting at least average footfall as per (norm of 60 footfalls per 1000 population): - Rural: SHC-AAM @ 300/month; PHC-AAM @ 1800/month - Urban: U @ 1200/month; UPHC- AAM @ 3000/month - Tribal: SHC-AAM @ 180/month; PHC-AAM @ 1200/month	%	10	10	10	10	AAM Portal
3	HWC-03: AAM fulfilling expanded range of medicines and diagnostics as per Essential list of both (Medicines: SHC-AAM- 105; PHC-AAM- 171 & diagnostics: SHC- AAM- 14; PHC - AAM- 63)	%	10	5	10	5	AAM Portal
4	HWC-04: AAM providing a minimum of 10 Wellness sessions per month	%	10	10	10	10	AAM Portal
5	HWC-05: Functional AAM scoring more than 70% in Kayakalp peer assessment	%	10*		10*		Kayakalp report





		Unit	FY 2024-25		FY 2025-26		
SI. No	Proposed Indicator		Max Score for SHC- AAM/ U- AAM	Max Score for PHC- AAM	Max Score for SHC- AAM/ U-AAM	Max Score for PHC- AAM	Source
6	HWC-06: Utilization of National NCD App for screening and tracking of all NCD patients.	%	5	10	5	10	National NCD Portal
7	HWC-07:% of operational AAMprovidingactiveTeleconsultation services	%	5*		5	*	e- Sanjeevani application
8	HWC-08: Functional AAM with JAS constituted and conducted at least 10 meetings in a year.	%	10	10	10	10	AAM Portal
9	HWC-09:AAMwhoseprimaryhealthcareteamshavereceivedtimelyincentives(PerformanceLinkedPaymentandTeamBasedIncentives)at10 times a year	%	5	10	5	10	AAM Portal

* For Kayakalp and teleconsultation any AAM (SHC or PHC) fulfilling the criteria are scored.







NHM PIP 2024-26 Programme Implementation Plan

NCD-5 NPCDCS

NCD-5_NPCDCS

AHRCC, Cuttack

	Cuttack						Approval 20	24-26	
					F.Y. 20	024-25	F.Y. 20)25-26	
S.No.	Scheme/ Activity	Unit of Measure	Unit Cost (Rs)	Unit Cost (Rs. Lakhs)	Quantity/ Target	Budget (Rs. Lakhs)	Quantity/ Target	Budget (Rs. Lakhs)	State's Remarks
	Total NPCDCS					15.54		0.30	
107	NCD Clinics at DH					0.00		0.00	State's Mandate : Operationalise NCD Clinics at all DHHs, SDHs & Block CHCs
107.1	District NCD Clinic: Mobility, Miscellaneous & Contingencies			-		-		-	Status: Functional NCD clinic at DHH 32 27 contractual MO post sanctioned (8 in position) for District NCD clinic., in absence of contractual post dedicated medical officers from regular carder have been deployed to manage NCD clinic .
107.1.1	Recurring cost for NCD clinic at DHHs	Lumpsum	0	-	1	-	1	-	Ongoing activities: Proposed as approved last year 1. Recurring cost proposed @ Rs1.00 Lakh per DHH consists of >= 10 CHCs -16 DHH & Rs.0.60 lakhs for DHHs <= 10 CHCs- 16 DHH (Capital Hospital & RGH included) Financial implication: Rs 25.60 Lakh 16 DHH NCD Clinic @1 Lakh X 16 DHHs= Rs. 16.00 Lakh 16 DHH NCD Clinic @ Rs 0.60 Lakh X 16 DHHs= Rs9.60 Lakh
107.1.2	Non recurring cost for establishment of new NCD clinics at DHHs	Per unit	100000	1.00		-			NCD Clinics have been made functional at all DHHs, so no new proposal in the current year
107.1.3	Non-recurring: Equipment at District NCD clinic			0.00		0.00			Recommended equipment/ instruments are available at all DHHs NCD Clinics as per Gol guideline
107.1.4	Drugs & consumables for NCD management (includes Diabetes, Hypertension, Stroke, etc) for whole district	Per District	750000	7.50	0	0.00	0	-	Ongoing activities: Requirement for entire 30 districts Drugs and consumable for NCD management including diabetes, hypertension, & stroke care @ Rs. 7.50Lakhs per district (Gol norm @12.00 lakhs per districts) x 32 districts(30 Districts)= Rs. 225.00 Lakhs Status: Currently NCD drugs & consumables worth about Rs.1500.00 lakhs is being procured from State budget for all Public Health Facility across the State as per the indent from districts. Proposal to contribute about 846 (Rs.225 lakhs for DHH Level & Rs.621 lakhs for 414 CHC & SDH Level= Rs.846 lakhs) of total cost out of NHM fund.
107.1.5	Diagnostics Services for NCD management (includes Diabetes, Hypertension, etc) for whole district			0.00		0.00		-	Funds met out of State specific scheme called NIDAN- Free Diagnostic Services, Hence no additional cost proposed under this head
107.1.6	Referral cost for District NCD Clinic			0.00		0.00		-	108 emergency ambulance services is operation in the state. Hence, no additional fund proposed under this head
107.1.7	PPP at District NCD Cell / Clinic			-	7	-		-	Programme implemented through system mode



							Approval 20	24-26			
					F.Y. 20)24-25	F.Y. 20	025-26			
S.No.	Scheme/ Activity	Unit of Measure	Unit Cost (Rs)	Unit Cost (Rs. Lakhs)	Quantity/ Target	Budget (Rs. Lakhs)	Quantity/ Target	Budget (Rs. Lakhs)	State's Remarks		
108	NCD Clinics at CHC/SDH					0.00		0.00			
108.1	SDH/ CHC level NCD Clinic: Mobility, Miscellaneous & Contingencies										
108.1.1	Recurring Cost for CHC NCD Clinic: Mobility , Miscellaneous & Contingencies	Per institution	12000	0.12	0	0.00	0	-	Ongoing Activity The amount @ Rs.12000/ per year for 414 CHC, UCHCs & SDH is proposed towards management of IT Cost (Internet & Other Consumables) for managing MO portal at SDH/CHC/UCHC level, meeting cost, data validation, day to day NCD monitoring, Printing of NCd Programmes reports & referral slip etc. Gol Norms @1.00 lakh per clinic per annum per unit		
108.1.2	Non recurring cost for establishment of new NCD clinics at SDH/ CHCs	Per institution	100000	1.00		-		-	Proposal: IT, Renovation / Refurbishing Budgeted previous year and provided to all CHC/SDH No new proposal for this year Gol Norms @1.00 lakh per SDH/CHC clinic		
108.1.3	Non-recurring cost for SDH/ CHC NCD Clinic (Equipment/ Instrument at SDH/ CHCs	Lumpsum		0.00		0.00		-	Proposal: Lab equipment & instrument Budgeted Previous Year. No new proposal for this year Gol Norms @8.00 lakh per SDH/CHC clinic		
108.1.4	Drugs & consumables for NCD management (includes Diabetes, Hypertension, Stroke, etc) at SDH/ CHCs	Per unit	100000	1.00	0	0.00	0	-	Ongoing activities Gol norms @Rs.2.00 lakhs per unit Proposed: @1.00 lakhs per unit		
108.1.5	Diagnostics Services for NCD management (includes Diabetes, Hypertension, etc) at SDH/ CHCs			0.00		0.00		-	Funds met out of State specific scheme called NIDAN- Free Diagnostic Services, Hence no additional cost proposed under this head		
108.1.6	Referral cost for CHC NCD Clinic			0.00		0.00		-	108 emergency ambulance services is in operation in the State. Hence, no additional fund proposed under this head		
108.1.7	PPP at CHC NCD Clinic			-		-		-	Programme is being implemented through system mode		
109	Cardiac Care Unit (CCU/ICU) including STEMI					0.00		0.00	Details of Critical Care Health Blocks approved under PM-Abhim is placed at Detail proposal at NCD-5 NPCDCS Write-up annexure A. Total CCHB approved at DHH - 20 (Approval accorded from Gol for all CCHBs from 2021-26)		
109.1	Non-recurring: Equipping Cardiac Care Unit (CCU)/ICU	Lumpsum		0.00	1	0.00			Proposal for CCU/ ICU: Currently operational at 18 DHHs & expected to be made functional at all DHHs by March 2024. Established/ proposed through funding under NHM- 10 Funding Under State Budget- 8nos Funding Under ECRP-II/ PM-Abhim- 14nos Hence, there is no new proposal in the current year. Detail proposal at NCD-5 NPCDCS Write-up Annexure- A "CCHB (DHH)"		
Page 2 of	ge 2 of 64										





							Approval 20	24-26	
S.No.	Scheme/ Activity				F.Y. 20	024-25	F.Y. 20	025-26	
5.100.	Scheme/ Activity	Unit of Measure	Unit Cost (Rs)	Unit Cost (Rs. Lakhs)	Quantity/ Target	Budget (Rs. Lakhs)	Quantity/ Target	Budget (Rs. Lakhs)	State's Remarks
109.2	Drugs & Diagnostics for Cardiac care	Per District	500000	5.00	0	0.00	0		Ongoing Activity As per NPCDCS Operational Guidelines, Rs. 5.00 Lakh per CCU is proposed (Rs. 5.00 Lakhs x 10 CCUs, refer annexure1). Rest to be met out of CCHB budget. Gol norms Rs.5.24 lakhs per district
109.3	STEMI Programme								Ongoing Activity Detail proposal at NCD-5 NPCDCS Write-up Annexure B "STEMI" Estimated Budget for 2024-25: Rs.3557.13 lakhs, budgeted 70% as expansion of activities will take time. Estimated Budget 2025-26: Rs.3403.58 lakhs, budgeted 70%. Additional fund required shall be proposed in supplementary PIP
109.3.1	Stemi Kit	Per unit	100000	1.00	0	0.00		-	Unit Cost- Rs 1 Lakh per Kit Proposal 2024-25: 1 Kit per for 27 New DHH (5 DHHs have been already been provided with STEMI kit in previous year.) Proposal 2025-26: Not proposed
109.3.2	PCI/Thrombolysis - rTPA	Per unit	18000	0.18	0	0.00	0	0.00	2024-25: For all 32 DHH @50 per DHH Spoke 2025-26: for all 32 DHH @70 per DHH Spoke
109.3.3	PCI/Thrombolysis - rTPA	Per unit	18000	0.18	0	0.00	0	0.00	2024-25: Total cases - 446 cases SDH Spoke @ 2 per case - 32 SDHs x 2 = 64 cases CHC Spoke @ 1 per case - 382 CHCs x 1 = 382 cases 2025-26: Total cases - 446 cases SDH Spoke @ 2 per case - 32 SDHs x 2 = 64 cases CHC Spoke @ 1 per case - 382 CHCs x 1 = 382 cases
110	Other NPCDCS Components					15.54		0.30	
	Population Based Screening Programme (PBS)/ Universal health check-up and screening of NCDs			-		-		-	Detail proposal at NCD-5 NPCDCS Write-up Annexure-C "PBS"



							Approval 20	24-26	
S.No.	Scheme/ Activity				F.Y. 2	024-25	F.Y. 20	25-26	
3.110.	Scheme, Activity	Unit of Measure	Unit Cost (Rs)	Unit Cost (Rs. Lakhs)	Quantity/ Target	Budget (Rs. Lakhs)	Quantity/ Target	Budget (Rs. Lakhs)	State's Remarks
110.2	Non recurring: Equipment for Cancer Care					0.00			 Ongoing activities: Ongoing Programmes/ Proposals: 1. Day Care Chemo Therapy Cancers: Supported & maintained under State budget. 2. Strengthening Screening & Services for facility based Breast Cancer & Cervical Cancer program In Odisha 2.1. Status of Breast Cancer Programme at DHH level- Procurement of equipment/ instruments required for diagnosis by True Cut Biopsy, Ultrasound Probe for Breast Cancer, lump size determination in screening & Humanoid Model for Training on CBE/SBE is in process for 10 DHHs 2.2. Status of Cervical Cancer Programme at DHH level: Procurement of equipment/ instruments required i.e. Hand Held Colposcop, Biopsy Forceps & Thermo coagulator etc. for 10 DHHs is in process. Proposal: Same set of equipment/instruments proposed for rest 10 districts for Breast Cancer Programme & Cervical Cancer Programme . (Total DHH-32, Total Proposal Till 2022-24-20)
110.2.1	Non Recurring Expenses for Cervical Cancer	Per DHH	854800	8.55	0	0.00			 Ongoing Activity (proposal for 3rd phase 10 additional districts - Bolangir, Baleswar, Boudh, Cuttack, Deogarh, Ganjam, Keonjhar, Koraput, Mayurbhanj, Sambalpur) 1. Digital Video Colposcope @ Rs. 5.00 Lakhs per unit x 10 DHHs = Rs. 50.00 Lakhs 2. Biopsy Forceps @ Rs. 2400 per unit x 2 per DHH x 10 DHHs= Rs. 0.48 Lakhs 3. Thermo coagulator @ Rs.3.50 Lakhs per unit x 10 DHHs= Rs. 35.00Lakhs
110.2.2	Recurring Expenses for Cervical Cancer	Per case	40	0.00	0	0.00	0	-	Ongoing for 3rd phase districts (30DHHs) Disposable plastic Cusco's speculum for Screening by VIA Test @ Rs. 40/- per unit for 100000 cases per year.



							Approval 20	24-26	
					F.Y. 20	024-25	F.Y. 20)25-26	
S.No.	Scheme/ Activity	Unit of Measure	Unit Cost (Rs)	Unit Cost (Rs. Lakhs)	Quantity/ Target	Budget (Rs. Lakhs)	Quantity/ Target	Budget (Rs. Lakhs)	State's Remarks
110.2.3	Non Recurring Expenses for Breast Cancer								Revised as per NPCC Recommendation Proposal for 2024-25: Ongoing Activity (proposal for 3rd phase 10 additional districts - Bolangir, Baleswar, Boudh, Cuttack, Deogarh, Ganjam, Keonjhar, Koraput, Mayurbhanj, Sambalpur) 1. Biopsy Gun (30 Disposable Needles) @ Rs.2.05 Lakhs per unit x 10 units= Rs. 20.50 Lakhs 2. 7.5 mhz Linear probe/transducer (adjunct to existing USG machine) for Breast cancer detection @ Rs.2.50 Lakhs per unit x 10 units = Rs. 25.00 Lakhs 3. Vernier caliper @ Rs.260 per unit x 1500 units (150 per DHH)= Rs. 3.90 Lakhs Proposal for 2025-26: Ongoing Activity 1. Biopsy Gun 2. Vernier caliper @ Rs.260 per unit x 1500 units (50 per DHH)= Rs. 3.90 Lakhs
110.2.3.1	Biopsy Gun	Per Unit	205000	2.05	0	0.00		-	
110.2.3.2	7.5 mhz Linear probe/transducer	Per Unit	250000	2.50	0	0.00		-	
110.2.3.3	Vernier caliper	Per Unit	260	0.00	0	0.00	0	-	
	Recurring Expenses for Brest Cancer								Not proposed
	Any other equipment (Procurement of COPD & CKD Equipment)					0.00		0.00	
110.3.1	Non Recurring Equipment/ instrument for COPD & CKD	Per unit	500	0.01		0.00		-	Proposal 1 (COPD): Peak flow meter already procured for all health institution up to PHC level @one per each Health Institution as per COPD Gol Guidelines. No new proposal for this year. Proposal 2 (PMNDP): Proposed under PMNDP PIP.
	COPD Drugs and Consumables	Per District	1200000	12.00	0	0.00	0	-	Ongoing Activity Drugs and consumable for COPD @ Rs. 12.00 Lakhs per dist (Gol norm @25.00 lakhs per district). Drugs to be procured centrally at State level through OSMCL
110.3.3	Non-Alcoholic Fatty Liver Diseases (NAFLD)								
110.3.3.1	Non Recurring Equipment/ instrument for NAFLD	Per machine	8000000	80.00	0	0.00		0.00	Unit Cost & Unit No. Revised as per NPCC Recommendation Procurement of Equipment & Instrument for Diagnostic Services at District Head Quarters Hospital for Non- Alcoholic Fatty Liver Diseases (NAFLD) has been proposed. Detail proposal at NCD-5 NPCDCS Write-up Annexure-D "NAFLD"



							Approval 20	24-26	
S.No.	Scheme/ Activity				F.Y. 20	024-25	F.Y. 20)25-26	
3.110.	Schemer Activity	Unit of Measure	Unit Cost (Rs)	Unit Cost (Rs. Lakhs)	Quantity/ Target	Budget (Rs. Lakhs)	Quantity/ Target	Budget (Rs. Lakhs)	State's Remarks
110.3.3.2	Recurring cost for NAFLD								To be met out of State specific NIDAN Scheme
110.4	Training & Capacity Building					15.54		0.30	
110.4.1	Training for Screening of Breast Cancer								 Ongoing Activity: Background: Capacity building of all categories of health staff is important for successful implementation of Programme activities under NP-NCD. Under NP- NCD, the major diseases are Hypertension, Diabetes, Oral, Breast and Cervical Cancers, Cardiovascular Diseases and Stroke for which Screening of the 30+ aged population is carried out, and the diagnosed cases are put under treatment, and followed up. Current Status: Cancer trainings: Cancer care programme was initiated first in 10 districts and further 10 districts were included for which the following trainings have been held: 180 OG specialists have been trained on PAP smear - Cervical cancer screening. 10 OG specialists trained on Colposcopy & Thermo-coagulation for Cervical cancer, during 2022-24. 14 Pathologists/Surgery Specialists & LTs trained on Tru-cut biopsy for breast cancer in 2022-24. ToT of District Level Medical Officers on CBE/SBE, is completed in January 2023 – 16 trained. Now Cancer programme is to be implemented in all 30 districts of the State. Hence the same trainings are planned for Specialists, MOs and paramedical staff in the 10 remaining districts, namely Balangir, Balasore, Boudh, Cuttack, Deogarh, Ganjam, Keonjhar, Koraput, Mayurbhanj and Sambalpur.
110.4.1.1	Training on True Cut Biopsy and CBE on Humanoid Model	Per Person	8000	0.08	0	0.00	0	-	Ongoing Activity Training of Surgery Specialists from rest 10 DHH has been planr FY: 24- 25: 10person form DHH Level (@5/ Batch), Duration : 3 days Batch Size: 5 per batch Batch- 2 Batch Target: FY 2024-25-2 Batch & FY 2025-26- 2 batch



							Approval 20	24-26	
					F.Y. 20	024-25	F.Y. 20	025-26	
S.No.	Scheme/ Activity	Unit of Measure	Unit Cost (Rs)	Unit Cost (Rs. Lakhs)	Quantity/ Target	Budget (Rs. Lakhs)	Quantity/ Target	Budget (Rs. Lakhs)	State's Remarks
	Centralized District Level Trainings for Block level trainers on CBE/SBE	Per batch	70000	0.70		0.00		-	Ongoing Activity State Level Training (ToT) for Training on CBE/SBE. 15 districts covered during previous years. Proposed One Surgery specialist/lady Medical Officer from rest 15 Districts. Duration One day Batch Size: 15 per batch Batch-1 Batch Target: FY 2024-25-1 Batch & FY 2025-26- Not proposed
110.4.2	Training for Screening of Cervical Cancer								
110.4.2.1	Training On Colposcopy, Biopsy and thermo coagulation for doctors by hybrid training model	Per Person	8000	0.08	0	0.00	0	-	Ongoing Activity Training of OG Spl from remaining 10 DHH.(@5/Batch) Duration 3days Batch Size: 5 per batch Batch-2 Batch Target FY 2024-25-2 Batch FY 2025-26- 2 batch
110.4.2.2	Training for pathologists/surgery specialist/technicians from DHH	Per Batch	40000	0.40	0	0.00		-	Ongoing Activity Training for pathologists/surgery specialist/technicians from remaining 10 DHH (2 persons per districts) i.e. Total 20 participants Batch Size: 5 per batch Batch- 4 Batch Target FY 2024-25-4 Batch FY 2025-26- Not proposed
110.4.3	2 days State level Training of MOs of DHH Level NCD Clinic	30/ Batch	124000	1.24	0	0.00			Ongoing Activity Background:: Training is necessary for orientation of the DHH, SDH & CHC MOs on NCD programmes, and MO portal reporting. NCD clinics were established in all DHHs. Now, NCD Clinics have been established in all SDH and CHCs of the State with designated Medical Officers to manage them, as part of key deliverables. 74 MOs had been trained previously (Both contractual and Regular). Proposal: Training is necessary for orientation of the DHH & SDH MOs on NCD programmes, and MO portal reporting. Training of DHH & SDH NCD Clinic Mos One Batch-20/Batch, Duration 2days <u>Target</u> Batch Size: 20 per batch Batch- 3 Batch Target FY 2024-25-3 Batch FY 2025-26- Not proposed



							Approval 20	24-26	
					F.Y. 20	024-25	F.Y. 20	025-26	
S.No.	Scheme/ Activity	Unit of Measure	Unit Cost (Rs)	Unit Cost (Rs. Lakhs)	Quantity/ Target	Budget (Rs. Lakhs)	Quantity/ Target	Budget (Rs. Lakhs)	State's Remarks
110.4.4	Three months ICU case management training of Medical officer	Per Batch	3175000	31.75	0	0.00	0	-	Ongoing Activity:Back Ground :Critical care Case Management is essential for treatment of Critical cases, at the earliest. It is the mandate of the State government to establish ICUs/CCUs in all DHHs of the State, RGH Rourkela and Capital Hospital Bhubaneswar. They have already been established in 17 DHH and Capital Hospital, Bhubaneswar. Trained manpower is required for smooth functioning of the ICUs. Over the years, 155 numbers of Medical Officers and Paramedical staff have undergone ICU training. However, due to high levels of attrition and establishment of new ICUs, three months training on Critical care case management is an on-going process and 56 numbers of Medical Officers and Nursing staff have undergone training during 2022-24.Proposal: Further training is required to operationalize the newly established ICUs to deal with critical cases of cardiovascular diseases and Stroke. Total 4 batches of Medical Officers and Nursing Officers are planned at SCB MCH Cuttack / Govt. MCH in FY 2024-26.Three months ICU case management training of Medical officer & Nursing Officers Batch size: 20, 2 batches in 24-25 and 2 batches in 25-26 Target Batch Size: 20 per batch Batch- 4 Batch FY 2024-25-2 Batches FY 2025-26- 2 Batches
110.4.5	Two days State level Training of Nodal Officers / Programme Managers on NCD Programmes	30/ batch	140000	1.40	0	0.00	0	-	Ongoing Activity. Programme Officers (DPHO/ADPHO(DC) /ADPHO(lep))/ Epidemiologist/AM, NCD s need orientation on various NCD Programmes. State level two days training will be conducted for the Programme Officers Target State load: 150 person, Duration 2days-30/Batch, Batch Size: 5 batches Target for 2024-25: 2 batch (@30/batch) Target for 2025-26: 3 batch (@30/batch)
110.4.6	Two Days Orientation training of NCD and NTCP Counselor at state level	25/batch	116000	1.16	0	0.00	0	-	Ongoing Activity. State load: 67 Counselor Target for 2024-25: 1 Batch (@30/ Batch) Target for 2025-26: 2 batch (@30/batch)



							Approval 20	24-26	
					F.Y. 2	024-25	F.Y. 20	025-26	
S.No.	Scheme/ Activity	Unit of Measure	Unit Cost (Rs)	Unit Cost (Rs. Lakhs)	Quantity/ Target	Budget (Rs. Lakhs)	Quantity/ Target	Budget (Rs. Lakhs)	State's Remarks
110/1/	District level cascade training on COPD for Block level Medical Officers	30/batch	30000	0.30	0	-		-	Ongoing Activity. Two new programmes have been included under NP-NCD, namely COPD and NAFLD, as they contribute to a large number of NCD Cases. State level TOTs for both have been completed. Under COPD 60 nos of TB & Chest / Medicine Specialists & under NAFLD 30 nos of Medicine Specialists were trained. Proposal: It is now planned to have district level cascade trainings for Medical Officers /specialists of district and block level. One day State level training of SDH and CHC MOs on COPD. 7 batches, Batch size-30. Target for 2024-25: 7 batch (@30/batch) Target for 2025-26: Not proposed
110.4.8	State level ToT on NAFLD for District level Medical Officers	30/batch	140000	1.40	0	-	0	-	Ongoing Activity:_ New programme to be implemented ToT for Medicine Specialists/Medical Officer & DPHOs who will be the master trainers for block level Medical Officers of all SDHs & CHCs at MCH Level. Batch size-30. Duration of Training- 1 days. FY- 2024-25 - 7 Batches FY - 2025-26- 7 Batches
110.4.9	Training of MO on Cancer Chemotherapy	10 / batch	762000	7.62	2	15.24		-	New Activity Day Care Cancer Chemotherapy Centres are functioning in all DHH, RGH Rourkela and Capital Hospital Bhubaneswar where chemotherapy cycles are administered by trained Medical and Nursing officers. 36 MOs and 57 Nursing Officers have been trained previously. b) Due to transfers and attrition, there is a felt need for training of more Staff for the DCCCCs. So, it is proposed to train 10 Medical Officers and 10 Nursing Officers during 2024-26. Batch size: 10 ,Duration of Training: 4 weeks Venue of Training: Sarvodaya Hospital, Faridabad, Haryana Unit Cost: No of Batch training: 2 FY 2024-25; 2 Batch & FY 2025-26: Not proposed



							Approval 20	24-26	24-26		
					F.Y. 20)24-25	F.Y. 20)25-26			
S.No.	Scheme/ Activity	Unit of Measure	Unit Cost (Rs)	Unit Cost (Rs. Lakhs)	Quantity/ Target	Budget (Rs. Lakhs)	Quantity/ Target	Budget (Rs. Lakhs)	State's Remarks		
110.4.10	District Level Training on VIA for CHOs & ANMs.	30/Batch	45000	0.45	0	0.00	0	-	New Activity VIA Training is essential for Cervical Cancer screening at Sub-Centre Level. CHOS /ANMs need to be trained on VIA by O&G Spl/MO at District Level. Duration of training 2days. Batch size-30. Duration of Training- 2days. FY- 2024-25: 60 Bacthes & FY-2025-26: 60 Batches		
110.4.11	2 Days State level ToT on Stroke & STEMI for Medicine Specialist & DPHO	30 / batch	140000	1.40	0	0.00		-	New Activity: New programme to be implemented ToT for Medicine Specialists/Medical Officer & DPHOs who will be the master trainers for block level Medical Officers of all SDHs & CHCs. Batch size-30. Duration of Training- 2days. FY- 2024-25 - 2 Batches & FY -2025-26: Not proposed		
110.4.12	Any other CME/Symposium/Plenary Session on NCD programmers	Per MCH	30000	0.30	1	0.30	1	0.30	Ongoing Activity: CME/Symposium/Plenary Session on NCD programmers for updating of knowledge of NPCDCS Programmes and technical input for implementation of Program in State specific. Participant-faculty of the concern dept of MCH Level of implementation at MCH level		
110.4.13	State level one Day Training of FLCs	per batch	70000	0.70		0.00	0	-	Ongoing Activity: Not proposal in FY 2024-25 Proposal for 2025-26: State level training of of FLCs Batch Size:30, venue : State Level ,Cost per Batch: Rs 0.70 Lakh		
110.5	PHC level: Mobility, Miscellaneous & Contingencies	Per HWC	9000	0.09	0	-	0	-	Ongoing Activity Proposed for all functional PHC/ UPHC HWCs:to be taken up following activities 1.Review of NCD Activities in sector meeting 2.Meeting of ASHA/ANM/MO PHC meeting Revalidation by BDM in NCD Application, NCD TB/NTEP co morbidity. 3. Monitoring of Screening Camp by MO & AYUSH MO conducted by ANM(each month two visit/month 4. Quarterly Patient network meeting at PHC HWC on Health Promotion 5. outreached activity for uncovered population & any other related NCD Screening 6.All NCD Day observation- fund from HWC 7. Any other activities as special drive, campaign,& innovation, special time base need, reporting format, register , other need base requirement Gol norms @0.30 lakhs per annum per unit		





							Approval 20	24-26	
					F.Y. 20)24-25	F.Y. 20)25-26	
S.No.	Scheme/ Activity	Unit of Measure	Unit Cost (Rs)	Unit Cost (Rs. Lakhs)	Quantity/ Target	Budget (Rs. Lakhs)	Quantity/ Target	Budget (Rs. Lakhs)	State's Remarks
110.6	Sub-Centre level: Mobility , Miscellaneous & Contingencies	Per HWC	3000	0.03		-		-	Not Approved Ongoing activity CHOs have been engaged/ engaged at 5400 SC HWCs . Hence, to monitor the field activities under NCD component budget to the tune of Rs. 6000/- per month has been proposed. 1. Review of NCD Activities in sector meeting 2. Data Validation meeting at SC HWCs 3. Outreached activity for uncovered population & any other related NCD Screening 4. Any other activities as special drive, campaign,& innovation, special time base need, reporting format, register , other need base requirement
110.7	IEC/BCCat State level					0.00		0.00	Gol norms @0.60 lakhs per annum per unit
	Advertisement through DD & local channels or	De contra t	171000						Ongoing Activity
	scrolling	Per minute	171000	1.71	0	0.00	0		Timing: 1 minute per day for 12 days per year as per I&PR rates
110.7.2	Advertisement through AIR channels	Per minute	60000	0.60	0	0.00	0	-	Timing: 1 minute per day for 12 days in a year as per I&PR rates
110.7.3	Advertisement through FM Channels	Per 10 minutes	20000	0.20	0	0.00	0	-	Timing: 10 minutes per day for 30 days per year
110.7.4	Publicity through Print Media	Per day Per paper	100000	1.00	0	0.00	0	-	One time advertisement of Color Quarter page in 2 newspaper for 6 days
110.7.5	Day Celebration	Per Unit	110000	1.10	0	0.00	0	-	Day Celebration with Media briefing and district performance appraisal : Observance of World Diabetics Day (14 Nov) /World Hypertension Day (17 May)/ World Cancer Day (4 Feb)/Stroke Day (29 Oct)/World Heart Day (29 Sep), COPD Day at State Level @Rs.100000/- per day X 6 days= Rs.6.00 lakhs
110.8	IEC/BCC for District Level					0.00		0.00	Revised as per NPCC Recommendation Ongoing Activity
110.8.1	Dynamic hoarding	Per Flex	3000	0.03		0.00			Change of flex for hoarding on NCD in strategic locations @Rs.3000/- per flex X 449 (Targeted Institution:32 DHH,33 SDH, 377 CHC, 7 UCHCs)= Rs.13.47 lakhs
110.8.2	Day Celebration	Per District	120000	1.20	0	0.00	0	0.00	Observance of World Diabetics Day (14 Nov) /World Hypertension Day (17 May)/ World Cancer Day (4 Feb)/Stroke Day (29 Oct)/ World Heart Day (29 Sep) at District Level: @Rs.20 000/- Per Designated Day X 6 days X 30 districts = Rs.36.00 lakhs



							Approval 20	val 2024-26			
C N C					F.Y. 20)24-25	F.Y. 20	25-26			
S.No.	Scheme/ Activity	Unit of Measure	Unit Cost (Rs)	Unit Cost (Rs. Lakhs)	Quantity/ Target	Budget (Rs. Lakhs)	Quantity/ Target	Budget (Rs. Lakhs)	State's Remarks		
110.8.3	IEC/BCC activities for Universal Screening of NCDs	Lumpsum	3402000	34.02	0	0.00	0	0.00	Target: State has set target for reaching out 174 lakhs population in 2024-25 across the State Proposal: Proposed to organize Poster campaign in the villages to be taken as preparatory initiatives before initiation of NCD campaign and distribution of leaflets during Universal Screening to intended beneficiaries (One per family) 1. Poster: @Rs.5/- per poster X 6 posters per villages X 60000 villages = Rs.18.00 lakhs 2. Leaflets: @Rs.1/- per leaflet X 1000000 leaflets (4000000 / 4.3 is family size) = Rs.10.00 lakhs 3. Banner: @Rs.100/- per banner X 6020 HWC = Rs.6.02 lakhs		
	Involvement of Community Institutions/ Groups/ Individuals in Behavior Change Communication at SC HWC level	Per SC-HWC	1500	0.02	0	0.00	0	0.00	Detail proposal at NCD-5 NPCDCS Write-up Annexure-E "Community engagement at SC-HWC for NCD"		
	Printing activities under NPCDCS					0.00		0.00	Ongoing Activity		
110.9.1	Printing at PHC Level	Lumpsum	5	0.00	0	-	0	-	Proposal: Printing of Patient Treatment and Referral Cards PBS is now being conducted through out the State, The Screening Target for 2024-25 is 174.00 Lakh and screening target for 2025-26 is 175.00 Lakh .So it is expected that 10% of Screened population will be referred to higher facility for confirmation and treatment. Hence, printing proposed for 17.5 lakhs Treatment & referral cards (5 lakh at PHC level and 12.5 Lakhs at SC level)		
110.9.2	Printing at SC Level	Per unit	5	0.00	0	-	0	-	Proposal: Printing of Patient Treatment and Referral Cards PBS is now being conducted through out the State, The Screening Target for 2024-25 is 174.00 Lakh and screening target for 2025-26 is 175.00 Lakh .So it is expected that 10% of Screened population will be referred to higher facility for confirmation and treatment. Hence, printing proposed for 17.5 lakhs Treatment & referral cards (5 lakh at PHC level and 12.5 Lakhs at SC level)		



							Approval 20	24-26	
S.No.	Scheme/ Activity				F.Y. 20	024-25	F.Y. 20	025-26	
3.100.	Scheme/ Activity	Unit of Measure	Unit Cost (Rs)	Unit Cost (Rs. Lakhs)	Quantity/ Target	Budget (Rs. Lakhs)	Quantity/ Target	Budget (Rs. Lakhs)	State's Remarks
11093	Printing activities for Universal Screening of NCDs - printing of cards and modules	Per format	1	0.00	0	-	0	-	Proposal: Printing of CBAC form Proposed Screening in CBAC form : 174.00 Lakhs(2024-25) and 175.00 Lakhs (2025-26) Printing of CBAC format; 4.70 crore population (total States Population) Revised CBAC- The amount proposed for All Population 4 crores. CBAC forms were previously being filled up by ASHAs for the population above 30 years of age, to screen for common NCDs, as per Gol guidelines. Currently CBAC forms have been revised to include other diseases like TB, Leprosy visual defects and Mental Health. Many of these ailments effort persons of age groups below 30 years of age. Any suspected detected from the CBAC forms are referred to higher centres for early diagnosis and treatment. Keeping in view the above and Gol guidelines for enrolment of the total population of all age, the revised CBAC forms are now being filled for the total population of the State. From 2021-22, districts have already started using the revised CBAC forms. Hence during 2024-25, printing of 3.76 crore CBAC forms is proposed to cover the total population.(80% proposed excluding 20% migration & other reasons) The same number is proposed for printing in 2025-2026 Budgeted 80%
110.9.4	Printing of Operational Guidelines on NCDs	Per unit	250	0.00	0	-		-	1. Operational Guidelines for NP-NCD -250 copies @ 400 Per copies- Rs1.00 Lakh





							Approval 20)24-26	
					F.Y. 2	024-25	F.Y. 2	025-26	
S.No.	Scheme/ Activity	Unit of Measure	Unit Cost (Rs)	Unit Cost (Rs. Lakhs)	Quantity/ Target	Budget (Rs. Lakhs)	Quantity/ Target	Budget (Rs. Lakhs)	State's Remarks
110.9.5	Printing of Patient Tracking & Follow-up Register	Per Register	200	0.00	0	-	0	-	 Proposal: Registers will be printed for 6688 SCs, 1288 PHCs & 106 UPHCs Justification for Printing of NCD Registers: State has planned to screen 40 Lakhs population during the year 2022-23 and 70 lakhs population during the year 2023-24 as per the key deliverable. For capturing above data NCD screening register is highly required for following reasons 1. It is the mandate of Gol to maintain register. 2. For line listing & follow up of the patients up to down the line. 3. Periodic Distribution of medicine/drugs under free drugs distribution of Diabetes and HTN drugs. 4. Proper & Correct monthly reporting. 5. Proper Supervision & Monitoring of common NCDs.ASHA of respective village will monitor periodically at least twice a year. In this context state also providing incentive to ASHA in a package manner. 6. Validation of NCD reportings. The MO portal entry is in initial stage so it is essential to capture the data in black and white. 7. In the year 2016-17 NCD screening register have supplied partially but now Odisha is targeting 100% of PBS
110.10	Strengthening Screening & Services For Breast Cancer			-		-		-	Ongoing Activity (proposal for 3rd phase 10 additional districts - Bolangir, Baleswar, Boudh, Cuttack, Deogarh, Ganjam, Keonjhar, Koraput, Mayurbhanj, Sambalpur)
110.10.1	ASHA booklet on CBE/SBE	Per Booklet	20	0.00	0	-	0	-	On going activity: Printing of ASHA book let : 14 Sheets, Multicolour both the side offset printing with laminated
110.10.2	ANM Job Aids in odia	Per unit	30	0.00	0	-	0	-	On going activity: 1/2 demy with one fold , Multicolor both the side offset printing with laminated
110.11	Strengthening Screening & Services For Cervical Cancer			-		-		-	Ongoing Activity (proposal for 3rd phase 10 additional districts - Bolangir, Baleswar, Boudh, Cuttack, Deogarh, Ganjam, Keonjhar, Koraput, Mayurbhanj, Sambalpur)
110.11.1	ASHA Booklet on Screening for Cervical Cancer	Per Booklet	20	0.00	0	-	0	-	on going activities : Printing of ASHA book let : Multicolour both the side offset printing with laminated
110.11.2	ANM JOB AIDS – Flash cards for VIA	Per unit	250	0.00	0	-	0	-	On going activity: 300 GSM Art paper (Glossy finish) , Brightness-80 minimum ,



							Approval 20	24-26	
S.No.	Scheme/ Activity				F.Y. 20	024-25	F.Y. 20)25-26	
5.10.	Scheme/ Activity	Unit of Measure	Unit Cost (Rs)	Unit Cost (Rs. Lakhs)	Quantity/ Target	Budget (Rs. Lakhs)	Quantity/ Target	Budget (Rs. Lakhs)	State's Remarks
110.12	Planning and M&E					-		-	Budget Approved In Principle and Shifted to HSS-11_Planning and Programme Management _SI.No.194
110.12.1	Mobility, Miscellaneous, TA/DA & Contingencies for State NCD Cell	per State	1000000	10.00		-		-	On going activity Gol norms State NCD Cell :Rs 10.00 Lakh
110.12.2	Mobility, Miscellaneous, TA/DA & Contingencies for District NCD Cell	Lumpsum	10500000	105.00		-		-	Ongoing activities with revised Unit cost 1. Recurring cost proposed @ Rs4.00Lakh per DHH consists of >= 12 CHCs -15 DHH Rs 3.00 Lakh for DHHs <= 12 CHCs- 15 DHH Financial implication: Rs 105.00Lakh 15 District NCD Cell @4.00Lakh X 15 DHHs= Rs. 60.00 Lakh 15 District NCD Cell @ Rs 3.00Lakh X 15 DHHs= Rs45.00Lakh Gol norms District NCD Cell : Rs 6.00 Lakh
110.13	Renovation and furnishing, furniture, computers, office equipment (fax, phone, photocopier etc.)					-		-	New Activity
110.13.1	State NCD Cell	Lumpsum	140000	1.40	0	-		-	A) Previously one photo copier was procured for State NCD Cell during 2011, as the work load is increasing day by day and it is highly essential for a new photo copier.
110.13.2	District NCD Cell	Lumpsum	60000	0.60	0	-		-	In 1st phase 5 districts NCD programme was implemented i.e. Bolangir, Nuapada, Koraput, Malkanagiri , Nabarangpur in FY 2011-12. So one time additional cost @ Rs 60,000/- may be proposed for computer &accessories. Gol norms Rs 1.00 lakh per district
110.14	Excess Balance Amount Kept at State Level	Lumpsum	4397600	43.98				-	
111	State specific Initiatives and Innovations					0.00		0.00	
111.1	Kidney Care on Wheels in Priority District of Odisha	Lumpsum	0	0.00	1	0.00	1	-	Ongoing Activity Detail proposal at NCD-5 NPCDCS Write-upAnnexure-F"NP-NCD"
111.2	Vaccination for Human Papilloma Virus (HPV) for prevention of Cervical Cancer among girls student of residential schools	Lumpsum	100000000	1000.00		0.00	0	-	Ongoing Activity Re proposed in 2025-26 Detail proposal at NCD-5 NPCDCS Write-up Annexure-G"NP-NCD"



						24-26			
S.No.	Scheme/ Activity	Unit of	Unit Cost		F.Y. 2	024-25	F.Y. 2025-26		
5		Unit of Measure	Unit Cost (Rs)	st Unit Cost (Rs. Lakhs)	Quantity/ Target	Budget (Rs. Lakhs)	Quantity/ Target	Budget (Rs. Lakhs)	State's Remarks
111.3	ECG InterPretation & Tele reporting by Agency								Budget shifted from NCD-5_NPCDCS, SI.No.109 Ongoing Activity Programme: • Implementation of a Time Bound System of ECG, Interpretation & Tele- Reporting in an Outsourced Hub & Spoke Model for Diagnosis of Patients STEMI. • Rs.175/- (Rupees One hundred & Seventy Five only) per each ECG and it's Interpretation & Tele-reporting costs for providing the Equipment (ECG machine/ Equipment, Communication Devices etc), Analytic Software (Dashboard) / Application Software as mentioned in technical specification at each hub & spoke hospital, maintenance charges of the equipment, recurring internet cost, recurring consumables related to ECG (Thermal Paper rolls, Gel etc.) but excludes any manpower deployment and consumables required for treatment at the hub / spoke hospitals. Proposal: 2024-26: Approximately ECG Calculation: (Budgeted) • Per Hub: Average-30 ECG per day per MCH Hub i.e. (4*30*365=43800) • Per DHH: 20 ECG Per day per DHH Hub i.e. (32*20*365=233600) • Per SDH/ CHC: 3 ECG per day per spoke (SDH & CHCs) (32*5*365=58400) & (382*5*365=697150) • Per PHC & UPHC: 4 ECG per week per spoke i.e. FY-2024-25: (183*4*52=38064), FY-2025-26: (378*4*52=78,624) A. FY 2024-25= (43,800+2,33,600+58,400+697150+78,624)=1071014* Rs.175= Rs. 1874.27 Lakhs B. FY 2025-26: (43,800+2,33,600+58,400+697150+78,624)= 1111574* Rs.175= Rs. 1945.25 Lakhs
111.3.1	Medical College Hospital (MCH)	Per Case	175	0.00	0	0.00	0	0.00	
		Per Case	175		0	0.00	0	0.00	
		Per Case	175		0	0.00	0	0.00	
	•	Per Case	175		0	0.00	0	0.00	
						15.54		0.30	





NHM PIP 2024-26 Programme Implementation Plan

HSS-1 CPHC

AHRCC, Cuttack

							Approval 20)24-26	
					F.Y. 20	024-25	F.Y. 20	025-26	
S.No.	Scheme/ Activity	Unit of Measure	Unit Cost (Rs)	Unit Cost (Rs. Lakhs)	Quantity/ Target	Budget (Rs. Lakhs)	Quantity/ Target	Budget (Rs. Lakhs)	State's Remarks
	Total CPHC					23.76		23.76	
150	Development & Operation Health & Wellness Centers - Rural					-		-	Target 2024-25 - 7316 (1296 PHC, 6020 SHC) Target 2025-26 - 7984 (1296 PHC, 6688 SHC)
150.1	ICT for HWC- Internet connection			-		-		-	Funds proposed under old FMR head 17.2.1
150.2	Filling up of CBAC form and mobilizing for NCD screening			-		-		-	Proposed under NCD Component
150.3	Follow up of NCD patients for treatment initiation and compliance			-		-		-	Proposed under NCD Component
150.4	ASHA incentives for Ayushman Bharat Health & Wellness Centers (H&WC)	Per ASHA p.m	1000	0.01	0	-	0	-	Ongoing Activity Team Based Incentives to ASHAs Background: ASHAs are the backbone of the Primary Health Care Team - they are responsible for mobilising patients/clients to the HWCs. Based on the programmatic needs and Gol mandate - the ASHAs are incentivised under Team based incentives - (25 indicators). This activity was initiated from FY 2022-24. Approval: Rs.1000/per month will be paid to the ASHAs based on the HWC SHC team performance Justification: Incentives is being paid to ASHAs of rural areas for ensuring delivery of expanded range of services at SHC-HWC level on fulfilling set of deliverables mentioned under Team based incentives (based on modified state guidelines placed in the writeup folder). Budgeted for 70% of total estimated cost. If required budget will be asked in supplementary stage.
150.5	Equipment for Rollout of B.Sc. (Community Health)			0.00		0.00		-	Not Proposed this year
150.6	IT equipment for HWCs (PHC and SHCS)					0.00		0.00	
150.6.1	Recurring Cost for PHC HWCs	Per facility	5000	0.05	0	0.00	0	-	Ongoing Activity Background: For the FY 2024-26 - the target PHC HWCs is 1296 and HWC SHC is 6688; approval for IT equipments already given for 1288 PHCs and 5400 SHCs through last PIPs Detail Approval: For PHC HWCs: FY 24-25: Target 1296 (Current Sanctioned 1288)
150.6.2	Non Recurring: Procurement Desktop; software for PHC level H&WC (Rural)	Per facility	55000	0.55	0	0.00		-	I. Non Recurring: Procurement of IT equipments proposed for 8 PHC HWCs = 8×0.55=4.4 Lakhs II. Recurring cost @Rs 5000/ per annum for 1296 SHC-HWCs= 1296× 5000 = Rs. Rs.64.80 lakhs FY 25-26: Target 1296 (Expected to be fully operational by 24-25) I. Non Recurring: Not Applicable as 100% target achievement is expected by 24-25





							Approval 20	24-26	
					F.Y. 20	024-25	F.Y. 20)25-26	
S.No.	Scheme/ Activity	Unit of Measure	Unit Cost (Rs)	Unit Cost (Rs. Lakhs)	Quantity/ Target	Budget (Rs. Lakhs)	Quantity/ Target	Budget (Rs. Lakhs)	State's Remarks
150.6.3	Recurring Cost for SC HWCs	Per facility	5000	0.05	0	0.00	0	-	II. Recurring cost @Rs 5000/ per annum for 1296 PHC-HWCs= 1296× 5000 = Rs. Rs.64.80 lakhs For SHC HWCs: FY 24-25: Target 6020 (Current Sanctioned 5400) I. Non Recurring: Procurement of IT equipments proposed for 620 SHC HWCs = 620×0.40=248 Lakhs II. Recurring cost @Rs 5000/ per annum for 6020 SHC-HWCs= 6020 ×
150.6.4	Non Recurring: Procurement of Tablets; software for SC Level H&WC (Rural)	Per facility	40000	0.40	0	0.00	0	-	000 = Rs.301L. or 25-26: Target 6688 (Expected to be operational by 24-25: 6020) Non Recurring: Procurement of IT equipments proposed for 668 HC HWCs = 668×0.40=267.2 Lakhs . Recurring cost @Rs 5000/ per annum for 6688 SHC-HWCs= 6688 × 000 = Rs.334.4L.
150.7	Tablets; software for implementation of ANMOL			0.00		0.00		-	Tablet for Anmol device not proposed in current year. Only Device Allowance proposed at HSS-13
150.8	Drugs & Supplies for Health & Wellness Centres (H&WC)					0.00			Ongoing Activity Target till 2024-25: 7316 (1296 PHC, 6020 SHC) Target till FY 2024-25: 7984 (1296 PHC, 6688 SHC) Background: Non recurring cost under Lab strengthening of newly proposed SHC and PHC HWCs shall be met out of State budget & recurring cost for all SHC and PHC HWCs including newly proposed will be met out of XV FC Budget
150.8.1	Lab strengthening for SHC - HWC					0.00			Detail Proposal for SHC HWCs:
150.8.1.1	Non Recurring Cost for SC HWCs	Per HWC	50000	0.50		0.00		-	FY 24-25: Target 6020 (Current Sanctioned 5400) I. Non Recurring: lab strengthening for 620 SHC HWCs = 620×0.50=310 Lakhs
150.8.1.2	Recurring cost for SC HWCs	Per HWC	10000	0.10		0.00		-	For 25-26: Target 6688 (Expected to be operational by 24-25: 6020) I. Non Recurring: lab strengthening for 668 SHC HWCs = 668×0.50=334 Lakhs
150.8.2	Lab strengthening for PHC - HWC					0.00			Detail Proposal for PHC HWCs:
150.8.2.1	Non Recurring Cost for PHC HWCs	Per HWC	100000	1.00	0	0.00		-	FY 24-25: Target 1296 (Current Sanctioned 1288) I. Non Recurring: lab strengthening proposed for 8 new PHC HWCs = 8×1.0=8 Lakhs FY 25-26: Target 1296 (Expected to be fully operational by 2024-25)
150.8.2.2	Recurring cost for PHC HWCs	Per HWC	30000	0.30		0.00		-	I. Non Recurring: Not Applicable as 100% target achievement expected by 2024-25
150.9	Trainings for Ayushman Bharat Health & Wellness Centre (AB-H&WC)					0.00		0.00	



							Approval 20	24-26	
					F.Y. 20	024-25	F.Y. 20	025-26	
S.No.	Scheme/ Activity	Unit of Measure	Unit Cost (Rs)	Unit Cost (Rs. Lakhs)	Quantity/ Target	Budget (Rs. Lakhs)	Quantity/ Target	Budget (Rs. Lakhs)	State's Remarks
150.9.1	Training on CPCH for CHOs	Per student	80500	0.81	0	0.00		-	CPCH Course: Background: Out of 5400 sanctioned, 4810 CHOs are trained in CPCH and are in position. The remaining 590 (from already sanctioned) + 1288 (new target for FY 24-26) CHOs are expected to be recruited from the integrated nursing course. (Pass outs from 2019-20 academic session – BSc (N) & PBBSc (N)); how ever, as contingency plan arising out of non availability of integrated course pass out candidates – 180 (about 10%) is proposed for the CPCH course Target: FY 2024-26 for 180 candidates. No new proposal proposed in 2025-26.
150.9.2	Multiskilling of MPW and ASHAs at HWCs (SHC and PHC)	Per inst.	14000	0.14	0	0.00		-	 Multi skilling training for MPWs on newer programmatic needs as per the 12 package of services Background: MPWs from 6688 HWCs are trained on expanded package of services through a 10 days module through last PIPs. FY 2024-25 Approval: 4 days Refresher training for MPWs (M&F) on newer programmatic needs as per the 12 package of services will be given once in two years Budget: @ 8000(Rs.1000 per person/day×2 MPWs×4 Days) per HWCs for 6688 SHC HWCs: 6688 × 8000 = 535.04L Multi skilling trainings for ASHAs on newer programmatic needs as per the 12 package of services Background: ASHAs from 6688 HWCs are trained on expanded package of services through a 14 days module through last PIPs. FY 2024-25 Approval: 3 days Refresher training (non residential) for ASHAs on newer programmatic needs as per the 12 package of services will be given once in two years Budget: @ 6000(Rs.400 per person/day×5ASHAs×3 Days) per HWCs for 6688 SHC HWCs: 6688 × 6000 = 401.28L Total Budget: 535.04+401.28 = 936.32L (Budgeted 80% i.e. Rs.749.06 Lakhs as HR positions may not be 100% at all HWCs) NB: even though the budget is approved FY 2024-25, the activity will



							Approval 20	24-26	
					F.Y. 20)24-25	F.Y. 20	25-26	
S.No.	Scheme/ Activity	Unit of Measure	Unit Cost (Rs)	Unit Cost (Rs. Lakhs)	Quantity/ Target	Budget (Rs. Lakhs)	Quantity/ Target	Budget (Rs. Lakhs)	State's Remarks
150.9.3	Additional Training of CHOs - CHO Induction for newly inducted CHOs	Per Batch	262140	2.62	0	0.00	0	-	CHO Induction Training Background: as per Gol mandate, the CHO once inducted should go through a 15 days induction program; the state has customized the induction to 6 days induction and orientation to IT applications and portal and other 6 days as Basic Package of Services Approval (30 in a batch at state level) FY 2024-25: Target 6020 (Current Sanctioned 5400, as of now 4810 have been trained, Rest from the sanctioned will be trained by March 2024) CHO Induction for newly inducted CHOs - 620 SHC HWCs = 262140×21=55.05L For 2025-26: Target 6688 (Expected to be operational by 24-25: 6020) CHO Induction for newly inducted CHOs - 668 SHC HWCs = 262140×22=57.67L Allocation of the district for training: Districts with more number of CHOs will have the training within the district itself i.e. Cuttack, Balasore, Ganjam, Keonjhar, Puri, Mayurbhanj, Bhadrak & Jajpur. Districts with less number of CHOs will come together for the respective training: A. Koraput will host CHOs from Koraput & Malkangiri B. Dhenkanal will host CHOs from Bargarh, Sambalpur, Jharsuguda, Nuapada & Subarnapur. E. Sundargarh will host CHOs from Bargarh, Sambalpur, Jharsuguda, Nuapada & Subarnapur. E. Sundargarh will host CHOs from Jagatsinghpur & Kendrapara H. Kalahandi will host CHOs from Jagatsinghpur & Kendrapara H. Kalahandi will host CHOs from Kalahandi, Kandhamal & Nabrangpur I. Khurda will host CHOs from Kurda & Nayagarh
150.9.4	Additional Training of CHOs - Training on Basic Package Services	Per Batch	165810	1.66	0	0.00	0	-	Training on Basic Package Services Background: New CHOs will be trained on 6 days Basic Package of services training which includes service from 1st - 7th package Approval (30 in a batch - residential @ dist level) FY 2024-25: Target 6020 (Current Sanctioned 5400, as of now 4810 have been trained, Rest from the sanctioned will be trained by March 2024) Basic Package of services for newly inducted CHOs - 620 SHC HWCs = 165810×21=34.82L For 2025-26: Target 6688 (Expected to be operational by 24-25: 6020) Basic Package of services for newly inducted CHOs - 668 SHC HWCs = 262140×22=36.48L



							Approval 20	24-26	
					F.Y. 2	024-25	F.Y. 20	025-26	
S.No.	Scheme/ Activity	Unit of Measure	Unit Cost (Rs)	Unit Cost (Rs. Lakhs)	Quantity/ Target	Budget (Rs. Lakhs)	Quantity/ Target	Budget (Rs. Lakhs)	State's Remarks
150.9.5	Additional Training of CHOs - Training on Expanded Package Services	Per Batch	165810	1.66	0	0.00	0	-	Training on Expanded Package of Service Background: as per GoI mandate the CHOs are to be trained in expanded range of services (8th - 12th package of services) Approval (30 in a batch - residential @ dist. level) FY 2024-25: Target 6020 (Current Sanctioned 5400, as of now 4810 have been trained, Rest from the sanctioned will be trained by March 2024) Expanded Package of Service for newly inducted CHOs - 620 SHC HWCs = 165810×21=24.37L For 2025-26: Target 6688 (Expected to be operational by 24-25: 6020) Expanded Package of Service for newly inducted CHOs - 668 SHC HWCs = 262140×22=25.51. Allocation of the district for training: Districts with more number of CHOs will have the training within the district itself i.e. Cuttack, Balasore, Ganjam, Keonjhar, Puri, Mayurbhanj, Bhadrak & Jajpur. Districts with less number of CHOs will come together for the respective training: A. Koraput will host CHOs from Koraput & Malkangiri B. Dhenkanal will host CHOs from Bolangir & Boudh D. Sambalpur will host CHOs from Bolangir & Boudh D. Sambalpur will host CHOs from Bolangir & Boudh D. Sambalpur will host CHOs from Gajapati & Rayagada G. Kendrapara will host CHOs from Gajapati & Rayagada G. Kendrapara will host CHOs from Jagatsinghpur & Kendrapara H. Kalahandi will host CHOs from Kalahandi Kandhamal & Nahrangnur
150.9.6	Any other (please specify)			0.00		0.00		0.00	
150.9.6.1	Multiskilling activities for HWC (ongoing)			0.00		0.00		0.00	
150.9.6.1 .1	Multiskilling of Mos	Per HWC		0.00		0.00		-	Background: At present out of 1296 PHC HWCs, there are 696 Mos are in position which have already received training under CPHC. However they need refresher traing on recent updates and developments. In addition 600 MOs who are expected to join at PHC HWCs need to be trained on CPHC.
150.9.6.1 .2	Refresher Training for Existing Mos	40/ Per batch	264660	2.65	0	0.00	0	-	Approved: 4 days of residential refresher training proposed for existing 696 MOs at State level All existing MOS will be trained at state level @4 days/round . Each batch will consist of 40 participants.
150.9.6.2	Multi Skilling of Newly recruited Mos							-	
150.9.6.2 .1	Multiskilling of Mos on NCD & HWC	40 per Batch	214278	2.14	0	0.00		-	Approved: 3 days of NCD & HWC training for newly to be joined 600 MOs at State level @40 participants in a batch. As per the current training calendar 400 new Mos will be trained by end of FY 23-24. Hence 5 batch training is proposed for rest MOs.(200 MOs)



							Approval 20	24-26	
					F.Y. 20)24-25	F.Y. 20)25-26	
S.No.	Scheme/ Activity	Unit of Measure	Unit Cost (Rs)	Unit Cost (Rs. Lakhs)	Quantity/ Target	Budget (Rs. Lakhs)	Quantity/ Target	Budget (Rs. Lakhs)	State's Remarks
150.9.6.2 .2	Multiskilling of Mos on EPS	40 per Batch	264660	2.65	0	0.00	0	-	Approved: 8 days of EPS training for newly joined 600 MOs at State level Of the 600 MOs - 300 will be trained in the year 2024-25 & 300 in year 2025-26. The MOS will be trained in 2 rounds @4 days/round . Each batch will consist of 40 participants.
50.9.6.3	Multiskilling of PHC SNs (Theory + Skill Based)							-	
150.9.6.3 .1	Multiskilling of PHC SNs/ANMs(Theamatic)	30 Per Batch	103470	1.03	0	0.00	0	-	Background: SNs/ANMs of 1296 PHCs have received CPHC training. However they need to be given refresher training on recent updates under CPHC. Approved: Refresher Multiskilling training of SNs/ANMs working at PHCs on recent updates in various programs as per GoI and state govt. and as per different programmatic needs is proposed. Hence, 4 days of refresher training will be carried at district level for SNs/ANMs (43 batches @30 participants in a batch)23 batches in 2024-25 & 20 batches in 2025-26.
	Skill based training for PHC SNs/ANMs on Cancer screening	10 Per Batch	85230	0.85	0	0.00	0	-	Background: As per GoI mandate the the HWC PHC should conduct Cancer screening at the facility level - for this initiative the HWC PHCs are provided with an additional manpower of one SN at each of the HWC PHCs Current Status: The Cancer Screening training for SNs from HWC PHCs is completed for 778 HWC PHCs Approved: 518 SNs to be trained in Skill Based Training - the SNs will be trained in screening of patients for VIA, OVE & CBE (6 Days residential), total parcipant 518/10 per batch = 52 batches at DHH (26 batches in each year)
150.9.6.4	Multiskilling of CHOs (Theamatic areas)	30 Per Batch	25867	0.26	0	0.00	0	-	Background: HWCs are envisaged to deliver expanded range services that of beyond maternal and child health care services to include care for NCDs, Palliative and Rehabilitative care, Oral, Eye and ENT care, Mental health and first level care of emergencies and trauma, including free essential drugs and diagnostics services. At present 4810 CHOs are trained on EPS. These 4810 CHOs will be provided refresher traiuning in the FY 24-25 and the rest 1878 (Remaining from 6688) will be trained in FY 25-26. Approved : Refresher Multiskilling training of CHOs on different thematic areas as per the new programs introduced by the Gol and State govt. based on programmatic needs. It is approved that the thematic training will be carried out in two FYs at district level. 4810 will be trained in year 2024-25 i.e. 160 batches and other 1878 CHOs in 2025-26 i.e. 63 batches @ 30 in a batch
1									



							Approval 20	24-26	
					F.Y. 20	024-25	F.Y. 20	025-26	
S.No.	Scheme/ Activity	Unit of Measure	Unit Cost (Rs)	Unit Cost (Rs. Lakhs)	Quantity/ Target	Budget (Rs. Lakhs)	Quantity/ Target	Budget (Rs. Lakhs)	State's Remarks
150.9.6.5 .1	Skill based training on Cancer screening	Per Batch	85230	0.85	0	0.00	0	0.00	Approval: Skill based training on Cancer screening Background: As per GoI and state mandate - the Cancer screening is a mandate at the HWCs (VIA, CBE & OVE) and it is included in the diagnostic list of HWC SHCs. The GoI training for Ca. screening is for 12 days which the Govt of odisha is doing in two phases (6+ 6 days). The target for the State for NQAS certification of SC HWC is 963 by Fy 2024- 26. Amongst them, 215 nos of CHOs have already completed their first phase of Training (6days). Current status: Currently 215 CHOs are already completed 6 days of training. Approval: The State proposes to complete the phase-2 training (6 days) of 215 nos of CHOs and train the rest of the 748 CHOs from NQAS targeted facilities (963-215) on the Skill based cancer screening training. Phase -2 training of 215 nos of CHOs and Phase-1 training of 748 nos of CHOs, Total Target= 963 (96 Batches in 30 districts) Budget: @Rs.85230/- per batch X 48 batches = Rs.40.91 lakhs in each year.
150.9.6.5 .2	Skill based training on Computer literacy	Per CHO	500	0.01		0.00		0.00	Not Approved: Skill based training on Computer literacy This initiative proposes that all the CHOs will be trained for basic computer skills. Along with the basic computer skills, they will also be trained in the existing portals- CPHC-NCD, RCH, Nikshay, IHIP, FPLMIS, UWIN and others This training to be merged with refresher training of CHOs. Content on IT platforms & computer literacy to be included in training module. Budgeted in 2024-25: @Rs.500/- per CHO X 3040 CHOs = Rs.15.20 Iakhs Budgeted in 2025-26: @Rs.500/- per CHO X 334 CHOs = Rs.1.67 Iakhs Budget shifted from Sub Line Item No. 150.29
	One and half day training on Eat Right India Movement for the HWCs			0.00		0.00		0.00	Trainings completed for all primary health care staff in FY 2023-24. So not proposed ths year.
150.9.6.7	Establishment of study center for certificate course in community health	Per Unit		0.00		0.00		0.00	28 PSCs established across the state; no new proposal for FY 2024-25
150.10	Printing activities for Ayushman Bharat H&WC			-		-		-	Printing of modules on all 12 services for the newly inducted Medical officers and CHOs ; this also includes the operational guidelines for reference
150.10.1	HWC SHC	Per module	38.16	0.00	0	-		-	For CHOs: printing of induction modules and modules for the 12 services (Induction - 1, EPS-7, BPS - 8, OG - 7 = 23 modules) Approval: 600+1288 = 1888 units × 23 modules = 43424 modules @ avg. unit cost Rs. 38.16 as per the previous tender placed



							Approval 20	24-26	
					F.Y. 2	024-25	F.Y. 20	025-26	
S.No.	Scheme/ Activity	Unit of Measure	Unit Cost (Rs)	Unit Cost (Rs. Lakhs)	Quantity/ Target	Budget (Rs. Lakhs)	Quantity/ Target	Budget (Rs. Lakhs)	State's Remarks
150.10.2	НЖС РНС	Per HWC	216.85	0.00	0	-		-	For Medical Officers (EPS - 7 modules and NCD module -1) Approval: Printing of modules for MOs -600 MOs × 8 modules = 4800 modules @ avg. unit printing cost Rs.216.85 as per the previous tender placed
150.11	Printing of eat right tool kit & handbook								
150.11.1	Printing of Eat right tool kit	Per tool kit	990	0.01		-		-	Budget Sanctioned for all HWCs in previous PIPs. Printing in process.
150.11.2	Printing Handbook for ASHA	Per Copy	150	0.00		-		-	Budget Sanctioned for all HWCs in previous PIPs. Printing in process.
150.12	Strengthening of diagnostic services of Ayushman Bharat H&WC through PPP			-		-		-	Not proposed as it is being funded through XVFC.
150.13	Independent Monitoring Cost for performance assessment of Health & Wellness Centre (H&WC)			-		0.00		0.00	Ongoing activity
150.13.1	Concurrent monitoring of HWC	Lumpsum	3000000	30.00		0.00	0	0.00	Not Proposed in 2024-25. Approved in 2025-26: Concurrent monitoring of HWC activities is being done by various govt. agencies like NHSRC/NITI Ayog. In addition various development partners and academic institutions are also conducting independent studies in collaboration with State. Hence no separate budget is proposed.
150.13.2	Involving MCHs for mentoring	Per HWC/ Per Month	10000	0.10	0	0.00	0	0.00	Involving MCHs for mentoring of 10 selected functional HWCs of nearby districts Target: Seven MCHs of the State & AIIMS, Bhubaneswar will provide mentorship guidance to 10 HWCs each in the respective districts @10000/- per month TA/ DA & honorarium cost for field visits X 12 month x 8 = Rs.9.60 lakhs
150.14	Outsourcing of the services (Out Reach Activities) of selected Sub Center HWCs where the ANM position is vacant since long	Per SC	586000	5.86	0	0.00	0	0.00	Ongoing Activity, Approved only for existing 38 operational SCs covered under this initiatives. Detail modalities at Annexure B
150.15	House Rent for SC HWCs where Govt. building isn't available	Per SHC HWC p.m.	2500	0.03	0	0.00	0	0.00	Ongoing Activity Approval for 2024-25: Proposal 1: As per Portal 693 SHC HWC are operating in rented Buildings Proposal 2: Out of the proposed 1210 new SHC HWCs 968 are not having govt. buildings (Building Sanctioned construction going on) Total 1661(693+968) SHC HWC proposed for house rent @Rs.2500/- p,m, (including electricity) Approval for 2025-26: Out of 1661 SHC HWC,80% SCs shall have its own building and thus proposed house rent for 332 SC HWCs @Rs.2500/- p,m, (including electricity)



							Approval 20	24-26	
					F.Y. 20	024-25	F.Y. 20)25-26	
S.No.	Scheme/ Activity	Unit of Measure	Unit Cost (Rs)	Unit Cost (Rs. Lakhs)	Quantity/ Target	Budget (Rs. Lakhs)	Quantity/ Target	Budget (Rs. Lakhs)	State's Remarks
150.16	e-Decision Support System for Community Health Officers(DSS) at Sub Center Health and Wellness Centers- CHO Sathi App	Per CHO	500	0.01	0	0.00	0	0.00	Budget for FY 2024-25: Training of Newly recruited CHOs on e-DSS: Rs 500/-x 620=3.10 Lakhs Budget for FY 2025-26: Training of Newly recruited CHOs on e-DSS: Rs 500/-x668=3.34 Lakhs Refresher training for all CHOs: Rs 500/-x6688= 33.44 Lakhs Details at CPHC Write-up Justification at Annexure-C
150.17	Award to best performing HWC at the state level	Lumpsum	250000	2.5	0	0.00	0	0.00	State Level Award Ceremony for Best Performing SC-HWC on the UHC day. Detail modalities at CPHC Write-up Justification Annexure- D
150.18	Award to best performing HWC at the district level	annually	30000	0.3	0	0.00	0	0.00	District Level Award Ceremony for Best Performing SC-HWC on the UHC day
150.19	District bi-annual Convergence Meeting with NHM & NAM	Bi annual	10000	0.1		0.00	0	0.00	District level bi annual convergence meeting =10000×30×2=6L
150.20	Quarterly Convergence Meeting at the Block level with NHM & NAM	quarterly	5000	0.05		0.00	0	0.00	Quarterly Convergence Meeting at the Block level (the state has 314 block) =5000×314×4= 62.8L
150.21	Implementation of AB-HWC Mobile App in 100% Health and Wellness Centers	Per participant	500	0.01	0	0.00	0	0.00	On going Activity: Approval for 2023-24- 4896 (3634 nos of CHOs from SC-HWC, 1228 nos of ANM from PHC-HWC, 106 nos of Staff Nurse from UPHC-HWC). Approval: FY 24-25: 2464 (CHO-2386, ANM - 68, UPHC SN- 10) FY 25-26: 668 CHO Detail modalities at Annexure-E
150.22	Equipping the Sub-Centre/ PHCs -Health and Wellness Centers with essential equipment, Instruments and furniture (EIF) for the delivery of Comprehensive Primary Health Care Services. (Without Civil Cost)	Lumpsum		0.00		0.00		0.00	To be taken after due facility assessment.
150.23	Incentives under CPHC					0.00		0.00	
150.23.1	Performance incentive for Mid-level service providers							0.00	The CHOs' performance is tracked through 28 state customised indicators out of the 6020 SHCs - 4810 CHOs are already in position so they will be eligible to get their incentives for 12 months and the rest 1210 CHOs who are expected to join in FY 24-25 will be eligible for getting 8 months incentive
150.23.2	for Old CHOs	Per month	15000	0.15		0.00		0.00	As it is a performance linked incentive, budget has been proposed 70% of the total entitlement (i.e. 4810×15000×12=865.8L) Budgeted under HSS-9_HRH, SI.No.188
150.23.3	for New CHOs	Per month	15000	0.15	D R Lor	-		0.00	As it is a performance linked incentive, budget has been proposed 70% of the total entitlement (i.e. 1210×15000×8=145.2L) Budgeted under HSS-9_HRH, SI.No.188



National Health Mission Restant Class that Wile, nr. 1996 (14)

							Approval 20	24-26	
					F.Y. 2	024-25	F.Y. 20)25-26	
S.No.	Scheme/ Activity	Unit of Measure	Unit Cost (Rs)	Unit Cost (Rs. Lakhs)	Quantity/ Target	Budget (Rs. Lakhs)	Quantity/ Target	Budget (Rs. Lakhs)	State's Remarks
150.23.4	Team based incentives for Health & Wellness Centres (H&WC - Sub Centre)	Per HWC	36000	0.36		-		0.00	Proposal 2024-25: Team based incentive proposed for 6020 for ANM & MPW(M) under SC HWCs which is tracked through state customized 27 indicators Amount of Incentive @ 3,000/- per month per SC as team based incentives to ANM/MPW(M)= 6020 x 12 x 0.03 = Rs. 2407.68L Budgeted: As it is a performance linked incentive, budget has been proposed 70% of the total entitlement - Rs.1517.04 lakhs Budgeted under HSS-9_HRH, SI.No.188
150.23.5	Team based incentives for Health & Wellness Centres (PHC-H&WCs)	Per Inst. Per annum	96000	0.96		-		0.00	Proposal: Team based incentive proposed for 1296 PHC HWCs Proposed incentive: i. MBBS MO @ Rs. 3000/- Per Month x 12 months = Rs. 36000 ii. AYUSH MO @ Rs. 2000/- Per Month x 12 months = Rs. 24000 iii. Paramedics @Rs. 3000/- Per month x 12 months = Rs. 36000 = 36000 + 24000 + 36000 = Rs. 96000 = 96000 × 1296 = Rs. 1244.16 Lakhs Budgeted: As it is a performance linked incentive, budget has been proposed 70% of the total entitlement - Rs. 870.91 Lakhs Budgeted under HSS-9 HRH, SI.No.188
150.24	Strengthening primary EMO Eye Care by engagement of EMOs	Lumpsum	9618000	96.18		0.00		0.00	Dropped as per NPCC Recommendation Eye Mitra Optician (EMO) are rural entrepreneur, who are trained by OSELFunder Odisha Skill Development Scheme, on identification and correction of Refractive Errors. The proposal envisages strengthening primary eye care services involving EMOs at PHC/UPHC HWCs in 14 selected districts of Odisha. Details Proposal & budget is at CPHC Write-up Justification Annexure H
150.25	Fixed Day Case Confirmatory cum Refferal Camp at SHC HWC	Per HWC	1500	0.02		0.00		0.00	New Activity: Not Approved It is proposed to organize a 'fixed day' at SHC HWCs where fixed day camps (Mental, Dental & Eye Care) can be organized for confirmation of cases, providing basic primary care and referral to higher facilities (if required). Details proposal & budget budget is at CPHC Write-up Justification Annexure I
150.26	Popularizing CPHC Services through mass media campgain	Lumpsum	4300000	43.00	0	0.00			New Activity Recommended for One year only as per NPCC Recommendation Its proposed to have an aggressive Mass media campaign to wide spread the awareness about services provided at HWCs and thereby improving its utilization. Details proposal & budget budget is at CPHC Write-up Justification Annexure J



							Approval 20)24-26	
				Unit Cost (Rs. Lakhs)	F.Y. 20	024-25	F.Y. 20	025-26	
S.No.	Scheme/ Activity	Unit of Measure	Unit Cost (Rs)		Quantity/ Target	Budget (Rs. Lakhs)	Quantity/ Target	Budget (Rs. Lakhs)	State's Remarks
150.27	Strengthening supply chain management at SHC HWC	Lumpsum	3001000	30.01		0.00		0.00	Shifted to HSS-12_SI.No196 as per NPCC Recommendation New Activity Its proposed to strengthen supply chain management at SHC HWC across state by creating login credentials of SHC HWCs in DVDMS, training CHOs on forecasting & indenting through e-Niramaya & supporting in transportation of drugs & logistics. The transportation cost to the CHOs under this initiative is proposed under HSS-7 (SI-180: free drug initiatives). Only training cost is proposed under CPHC. Details proposal & budget budget is at CPHC Write-up Justification Annexure K
150.28	Jan-Sambad at SC HWCs	Per HWC	2000	0.02		0.00		0.00	New Activity: Not Approved Under this initiative, it is envisaged that the SC HWC along with JAS will conduct one public meeting involving with wider participation from the community under "Jan-Sambaad".
150.29	Computer literacy training of the CHOs	Per CHO	500	0.01		0.00		0.00	Budget Shifted to Sub Line item No. 150.9.6.5 as per NPCC Recommendation This initiative proposes that all the CHOs will be trained for basic computer skills. Along with the basic computer skills, they will also be trained in the existing portals- CPHC-NCD, RCH, Nikshay, IHIP, FPLMIS, UWIN and others This Training to be merged with refresher training of CHOs. Content on IT platforms & computer literacy to be included in training module. Details proposal & budget budget is at CPHC Write-up Justification Annexure M
151	Wellness Activities at HWCs-Rural					0.00		0.00	



							Approval 20	24-26	
	Scheme/ Activity				F.Y. 20	024-25		025-26	
S.No.		Unit of Measure	Unit Cost (Rs)	Unit Cost (Rs. Lakhs)	Quantity/ Target	Budget (Rs. Lakhs)	Quantity/ Target	Budget (Rs. Lakhs)	State's Remarks
151.1	Incentive/honorarium for Yoga instructor	Per HWC	60000	0.60		0.00		0.00	Budgeted under HSS-9_HRH, SI.No.188
	IEC activities for Ayushman Bharat Health & Wellness centre (H&WC)			0.00		0.00		0.00	Ongoing Activity
	IEC Recurring Cost			0.00		0.00		0.00	IEC Recurring Cost : For FY :2024-25 1296 PHC HWC @ Rs 50,000/- for organising minimum 24 events in a year 6020 SHC HWC @Rs. 25,000 for organising minimum 24 events in a year For FY :2025-26 1296 PHC HWC @ Rs 50,000/- for organising minimum 24 events in a year 6688 SHC HWC @Rs. 25,000 for organising minimum 24 events in a year
151.2.1.1	IEC Recurring Cost PHC HWCs	Per HWC	50000	0.50	0	0.00	0	0.00	- 1296 × 50000 = Rs.648 Lakhs
151.2.1.2	IEC Recurring Cost SC HWCs	Per HWC	25000	0.25	0	0.00	0	0.00	Observance of days and wellness activities at HWC - SHC - 6020 × 25000 = Rs.1505 Lakhs



		Approval 2024-26										
					F.Y. 20	024-25	F.Y. 20	25-26				
S.No.	Scheme/ Activity	Unit of Measure	Unit Cost (Rs)	Unit Cost (Rs. Lakhs)	Quantity/ Target	Budget (Rs. Lakhs)	Quantity/ Target	Budget (Rs. Lakhs)	State's Remarks			
151.2.2	Day celebration	Lumpsum	0	0.00	1	0.00	1	0.00	Proposal - Day celebration State Level - @Rs.2.00 lakhs for State level Observation 1. HWC day - Rs. 1.00 lakhs 2. UHC day - Rs. 1.00 lakhs District Level - 1. HWC day - Rs. 50000/dist. × 30 dist. = Rs.15.00 Lakhs 2. UHC day - Rs. 50000/dist × 30 dist. = Rs.15.00 Lakhs Total= Rs. 30.00 lakhs + Rs.2.00 Lakhs =Rs. 32.00 Lakhs			
	Incentive/honorarium for Yoga instructor	Per HWC	60000	0.60	0	0.00	0	0.00	Budget Shifted from HSS-9_HRH, SI.No.188 Background: This is an ongoing activity as per CPHC mandate. Budget is proposed based on increase in number of operational HWCs. Unit cost remains same. Considering the constraints of availability of trained Yoga teacher 50% of the total budget is proposed. As per Gol conditionality framework upto 10 Yoga sessions in a month will be conducted by a trained Yoga Teacher. Incentive/honorarium for Yoga instructor: @Rs.600 per yoga session For FY 2024-25 Total HWCs - 6020 SHC HWCs +1296 PHC HWCs = 7316 HWCs Budget FY 2024-25: 500 x 10 x 7316x 12 months = Rs.4389.6 lakhs Budget Proposed-50% of total cost- Rs.2194.80 lakhs For FY 2025-26 Total HWCs - 6688 SHC HWCs +1296 PHC HWCs = 7984 HWCs Budget FY 2025-26: 500 x 10 x 7984x 12 months = Rs.4790.4 lakhs Budget Proposed-50% of total cost- Rs.2395.20 lakhs NB:As per the state govt. Notification Yoga instructors are paid Rs.500 for facilitating one yoga session including travel cost, against the Gol norm of Rs. 250; this incentive includes travel expenses borne by the instructor as one instructor has to travel on an avg. 30 KMs to reach the facility. in addition getting yoga teachers in interior rural belts with low incentive is a real challenge.			
152	Tele-consultation facilities at HWC-Rural					23.76		23.76				



							Approval 20	24-26	
				Unit Cost (Rs. Lakhs)	F.Y. 20	024-25	F.Y. 20)25-26	
S.No.	Scheme/ Activity	Unit of Measure	Unit Cost (Rs)		Quantity/ Target	Budget (Rs. Lakhs)	Quantity/ Target	Budget (Rs. Lakhs)	State's Remarks
152.1	Telemedicine/ teleconsultation facility under Ayushman Bharat H&WC			0.00		23.76		23.76	Current status Background/Current Status:At present under e-sanjeevani eco system, state has 12 active Hubs,32 DHH Sub Hubs,19 SDH Sub Hubs,366 CHC Sub Hubs and 5742 spokes. These facilities are providing tele consultation services to the beneficiaries across state. Approval: New HUBs/Sub Hubs/Spokes are proposed in the following manner: FY 2024-25: A. Hubs:5 New (All New operational MCHs) I. Sri Jagannath Medical College and Hospital, Puri II. Fakir mohan MCH , Baleshwar III. Bhima Bhoi, Government Medical College & Hospital, Bolangir IV. Dharani Dhara Government Medical College, Keonjhar V. Government Medical College, Sundargarh B. Sub Hubs: 29 New (100 % saturation of SDH (32)& CHCs (382)) C. Spokes: 2242 New (All targeted PHC (1296)& SHC HWC (6020)) FY 2025-26: A. Hub: 3 (Saturation of all MCH expected to be operational) I. Govt. MCH Kalahandi II. Govt. MCH Talcher,Anugul III. Govt. MCH Jajpur B. Sub Hubs: 0 C. Spokes: 668 (All targeted SHC HWC 6688)
152.1.1	HUBs at Medical Colleges & Sub-hubs at DHHs					23.76		23.76	
152.1.1.1	Non Recurring Cost					-		-	
152.1.1.1 .1	Telemedicine diagnostic kit:								State has planned to take-up this activity by providing Digital diagnostics devices at Spokes level, through the funding from XVFC. Hence no budget proposed
152.1.1.1 .2	IT Equipment								



							Approval 20	24-26	
					F.Y. 20	024-25	F.Y. 2	025-26	
S.No.	Scheme/ Activity	Unit of Measure	Unit Cost (Rs)	Unit Cost (Rs. Lakhs)	Quantity/ Target	Budget (Rs. Lakhs)	Quantity/ Target	Budget (Rs. Lakhs)	State's Remarks
152.1.1.1 .3	Computer & other assessories including printer	Per MCH	70000	0.70	0	-	0		 IT Equipment: Supply of IT Equipment (Computer, Web Camera, Microphone) is proposed for Existing Hubs, New Hubs & new Sub Hubs. The State has planned to have 6 IT sets at Hubs (Existing 4 sets provided), 2 IT sets at DHH Sub-Hubs (Existing 1 set provided), one IT set at the other Sub-Hubs (at SDH/CHC level)and spokes. Additional IT set are proposed at Hubs and DHH Sub-Hubs to reduce the waiting time and call drop. Budget: To match the state norm IT equipments are proposed in the following manner: FY 2024-25: For Existing Hubs: 24 @Additional 2 per Hub for 12 Hubs For Existing DHH Sub Hubs: 32 @Additional 1 per DHH Sub Hubs for 32 DHH Sub Hubs For Newly Approved Hubs: 30 @ 6 per new Hub for 5 Hubs Newly Approved Sub Hubs (SDHs/CHCs): 29 @1 per new Sub Hub for 29 Sub Hubs Total Requirement for FY 2024-25: 115 Total Budget for FY 2024-25: Rs 70000x 115=80.50Lakhs FY 2025-26: For Newly Approved Hubs: 18 @ 6 per new Hub for 3 Hubs Total Requirement for FY 2025-26:18 Total Budget for FY 2025-26: Rs 70000x 18=12.60 Lakhs NB: The proposal for requirement of IT equipment for new spokes is proposed under ICT head of the PIP.
152.1.1.2	Recurring Cost					23.76		23.76	
152.1.1.2 .1	Human Resource								To be mobilised from system & to be hired from market on session basis
152.1.1.2 .2	Super Specialist session at Hub (Part Time) @ Rs 3,000 per session of 120 minutes	Per session	2500	0.03	312	7.80	312	7.80	6 sessions (duration - 120minutes per session) per week x 52 weeks p.a. x 17 Hubs = 5304 sessions
152.1.1.2 .3	Specialist sessions at Hub & sub-hubs (Part Time) @ Rs 3,000 per session of 120 minutes	Per session	2500	0.03	520	13.00	520	13.00	A.Hub 10 sessions (duration - 120minutes per session) per week x 52 weeks p.a. x 17 hubs = 8840 sessions B.Sub-Hub (All 32 DHHs are considered as sub-hubs) 10 sessions (duration - 120minutes per session) per week x 52 weeks p.a. x 32 hubs = 16640 sessions Type of Specialist consultation - 0&G, Peadriatic, Ophthalmology, SNCU follow up consultations, etc. Total consultations = 8840+16640=25480 Budget Approved for 2024-25: @Rs.2500/- X 25480 = Rs.637.00 lakhs Budget Approved for 2024-25: @Rs.2500/- X 27039 = Rs.675.98 lakhs



)24-26			
					F.Y. 20	024-25	F.Y. 20	025-26	
S.No.	Scheme/ Activity	Unit of Measure	Unit Cost (Rs)	Unit Cost (Rs. Lakhs)	Quantity/ Target	Budget (Rs. Lakhs)	Quantity/ Target	Budget (Rs. Lakhs)	State's Remarks
152.1.1.2 .4	General consultation Sessions at Sub hub @Rs.1000 per session of 120 minutes	Per session	1000	0.01	0	-	0	-	6 sessions (duration - 120 minutes per session) per week x 52 weeks p.a. x 414 sub hubs = 129168 sessions Budgeted-70% of total cost- Rs.904.18
152.1.1.2 .5	Tele-consultation Coordinator	Per person p.m.	19700	0.20	1	2.36	1	2.36	Engaged through outsource agency (Skilled labour rate @Rs.480/- per day for 26 days in a month = Rs.12480/- + ESI & EPF = Rs.19700/-)
152.1.1.2 .6		Per Month	2000	0.02	1	0.24	1	0.24	HUB(MCH) & SUB HUB (DHH) - Rs. 2000 / month = Rs. 11.76 L
152.1.1.2 .7	Internet Charges	Per Month	1000	0.01	0	-	0	-	SUB HUB(SDH & CHC) - Rs. 1000/month = Rs.49.68 L
152.1.1.2 .8		Per Month	500	0.01		-	0	-	For Spokes Proposed in Recurring expenses
152.1.1.2 .9	Miscellaneous Charges	Per Month	3000	0.03	1	0.36	1	0.36	Cost for printing of prescription, register etc
152.1.2	Spokes for Model PHC HWCs			0.00		-		-	
152.1.2.1	Non Recurring Cost			0.00		-			
152.1.2.1 .1	Telemedicine diagnostic kit:			0.00				-	Not proposed
152.1.2.1 .2	IT Equipment			0.00				-	Requirement saturated in previous years except printer
152.1.2.1 .3	Printer	Per HWC		0.00		-		-	Already Proposed in 2022-23
152.1.2.2	Recurring Cost			0.00		-		-	Recurring cost for 5400 SHCs from all 30 districts.
152.1.2.2 .1	Miscellaneous cost	Per HWC p.a.	5000	0.05	0	-	0	-	Total HWCs - 1296 +6020 = 7316 • PHC HWCs - 1296 • SHC HWC - 6020 Total - 7316 × 0.05 = Rs.365.8 Lakhs
152.1.2.2 .2	Internet connectivity charges	Per Month	500	0.01		-			Dropped as per NPCC Recommendation Total HWCs - 1296 +6020 = 7316 • PHC HWCs - 1296 • SHC HWC - 6020 Total - 7316×0.01 = Rs.438.96 Lakhs
152.2	Other IT Initiatives (please specify)					-		-	
153	CHO Mentoring					0.00		0.00	
153.1	State Mentorship for the CHOs	Per CHO p.m.	5400	0.054	0	-	0	-	Gol's mentorship initiative is initiated through CMC Vellore. At present state has 10 trained mentors. The state is expected to have 35 State mentors by end of FY 24-25. Each mentor will be tagged 36 CHOs each.
153.2	Review cum Sensitization Meeting for HWC SHC team at the district level	quarterly	1200	0.012	0	-	0	-	Quarterly District Level Review meeting Approved budget is Rs.300/CHO (Rs.200 for reimbursement of travel using public conveyance and Rs. 100/- for refreshment





							Approval 20	24-26	
			Unit Cost (Rs)	Unit Cost (Rs. Lakhs)	F.Y. 2024-25		F.Y. 2025-26		
S.No.	Scheme/ Activity	Unit of Measure			Quantity/ Target	Budget (Rs. Lakhs)	Quantity/ Target	Budget (Rs. Lakhs)	State's Remarks
153.3	Review cum Sensitization Meeting for HWC SHC team at the block level	8 times in a year	2400	0.024	0	-	0		BLock Level Review meeting (eight times in a year) Approved badget is Rs.300/HWC team (Rs.300 will be utilised towards refreshment cost for the team
153.4	Tickler Bag in SC-HWC for Effective Tracking and Follow up for NCD Patients	Lumpsum				-		-	Not proposed. All aspirational districts saturated through last year PIPs.
153.5	CHO Leadership Certification Program	Per CHO p.m.	150	0.00	0	-	0	-	Ongoing activity : With the support from JHPIEGO, by end of FY 2023- 24, 1 CHO in each block to be certified as CHO peer leader/CHO buddy. They are expected to play the role of a peer mentor for the remaining CHOs of their block to accomplish assigned task under CPHC. The detail write-up is attached at annexure G
153.6	Nurse Mentor for SC HWC	Lumpsum	10240000	102.40		-	0	-	New Activity: Budget Shifted to HSS-6_SI.No. 175 in 2024-25 Under this initiative, for the Aspirational Districts & Blocks covered under aspeirational block programme of Odisha, for every 20 SC HWC, one Nurse mentor will be empanelled and will be reimbursed based on their performance. There are 1667 nos of SC HWCs in the 10 Aspirational districts of Odisha and for them, 83 nos of Nurse Mentors will be engaged. These Nurse mentors will be basically GNM/BSc nurse who are available for freelance mentoring. These mentors once empanelled, will provide NQAS field mentoring to the CPHC team members on one to one basis. Budgeted: 50% as empanelment of nurse mentors may take time to rollout the programme.



NHM PIP **2024-26** Programme Implementation Plan

HSS-9 HRH

HSS-9_HRH

AHRCC, Cuttack

	Cuttack						Approval 2	024-26	State's Remarks			
					F.Y. 20)24-25	F.Y. 20)25-26				
S.No.	Scheme/ Activity	Unit of Measure	Unit Cost (Rs)	Unit Cost (Rs. Lakhs)	Quantity/ Target	Budget (Rs. Lakhs)	Quantity/ Target	Budget (Rs. Lakhs)	State's Remarks			
	Total HRH					8.10		8.49				
185	Remuneration for all NHM HR					8.10		8.49	Ongoing Activity Details calculation at HR writeup Annexure			
185.1	Remuneration of Service Delivery HR	Lumpsum		0.00		7.97		8.37				
185.2	EPF of Service Delivery HR	Lumpsum		0.00		0.13		0.12				
185.3	Remuneration of Programme Management HR	Lumpsum		0.00		0.00		0.00				
185.4	EPF of Programme Management HR	Lumpsum		0.00		0.00		0.00				
185.5	Balance Amount Kept at State Level	Lumpsum		0.00		-						
186	Incentives(Allowance, Incentives, staff welfare fund)					-		-				
186.1	Incentives and Allowances											
186.1.1	Performance based Incentive to LSAS & EmOC trained Doctors								Division: Maternal Health Total LSAS trained doctors in the system: 175 LSAS trained doctors posted at FRUs: 73 Total EMOC trained doctors in the system: 38 EMOC trained doctors posted at FRUs: 17 70% expected to guality as per porms (at least 2 CS per month) at			
186.1.2	Incentivisation of LSAS Doctors	Lumpsum	0	-	1	-	1	-	FMOC trained doctors posted at FRUs: 17 70% expected to quality as per norms (at least 2 CS per month) a eligible to get @3000 per month (70% of 73 doctors posted FRUs=51). Budget : 51 * @3000 * 12= Rs.18.36 lakhs 30% expected to quality for additional @2000 incentive per mont 30% of 51 = 15 persons eligible for Rs.2000. Budget : 15* Rs.2000 * 12 = 3.60 lakhs TOTAL : Rs.21.96 lakhs			
186.1.3	Incentivisation of EMoC Doctors	Lumpsum	0	-	1		1	-	 70% expected to quality as per norms (at least 2 CS per month) an eligible to get @3000 per month (70% of 17 doctors posted i FRUs=12). Budget : 12 * @3000 * 12= Rs.4.32 lakhs 30% expected to quality for additional @2000 incentive per month 30% of 12 = 4 persons eligible for Rs.2000. Budget : 4 * Rs.2000 * 12 = 0.96 lakhs TOTAL : Rs.5.28 lakhs 			
186.1.4	Pregnant women line listed & treated for severe anaemia			-		-			Budget dropped			
186.1.5	Pregnant women line listed & treated for high risk pregnancies			-		-			Budget dropped			



							Approval 2	024-26				
					F.Y. 20)24-25	F.Y. 20	025-26				
S.No.	Scheme/ Activity	Unit of Measure	Unit Cost (Rs)	Unit Cost (Rs. Lakhs)	Quantity/ Target	Budget (Rs. Lakhs)	Quantity/ Target	Budget (Rs. Lakhs)	State's Remarks			
186.1.6	Home deliveries attended by SBA trained ANM			-		-			Budget dropped			
186.1.7	Institutional deliveries at SCs designated as delivery points (DP) conducting >5* deliveries/ month			-		-			Budget dropped			
186.1.8	Institutional deliveries at APHCS/PHCs designated as delivery points (DP) conducting >15* deliveries/month			-		-			Budget dropped			
186.1.9	Institutional deliveries at CHCs(Non FRU) conducting 50* deliveries/month			-		-			Budget dropped			
186.1.10	C-sections per month at Sub district CHC/ FRUs.	Per case	3000	0.03	0	-	0	-	Ongoing Activity: Davison MH Provision is for FRU-SDH and CHC in 10 Aspirational districts Total number of FRU-SDH and CHC in 10 Ads - 14 Total Num of del. (Aprl -to March 23)- 16781 Exp del for 12 months- 24732 Exp C Section up to 12 months- 3676 Avg CS per month-306 Monthly max. Limit for incentivisation (C section up to 20% of Normal del)-352 Case load for incentivization for 12 months (Monthly maximum limit as per norm from 6th CS onwards)-3384 Budgeted 80% as per expenditure trend			
186.1.11	C-sections per month at District Hospital FRUs	Per case	3000	0.03	0	-	0	_	Ongoing Activity: Division MH Provision is for FRU-DHH in 10 Aspirational districts Total number of DHH-10 nos Total Num of del. (Aprl -to march 2023) - 46776 Exp del for 12 months- 46776 Exp C Section up to 12 months- 13990 Avg CS per month- 1167 Monthly max. Limit for incentivisation (C section up to 20% of Normal del)- 545 Case load for incentivization for 12 months (Monthly maximum limit as per norm from 11th CS onwards)- 5340 Budgeted 80% as per expenditure trend			
186.1.12	Special incentive to service providers of SNCU for quality service delivery	Per unit							Not Approved			
-	For 12 bedded SNCUs	Per Unit	30,000	0.30		0.00	0	0.00	5.00			
	For 24 bedded SNCUs	Per Unit	35,000	0.35	0	0.00	0	0.00				
	For 36 bedded SNCUs	Per Unit	40,000	0.40		0.00	0	0.00				
186.1.16	For 72 bedded SNCUs	Per Unit	55,000	0.55	0	0.00	0	0.00				



							Approval 2	024-26			
					F.Y. 2	024-25	F.Y. 20	025-26			
S.No.	Scheme/ Activity	Unit of Measure	Unit Cost (Rs)	Unit Cost (Rs. Lakhs)	Quantity/ Target	Budget (Rs. Lakhs)	Quantity/ Target	Budget (Rs. Lakhs)	State's Remarks		
186.1.17	Honorarium for Specialists	Per visit	10000	0.10	0	-	0	-	Ongoing Activity: Division RBSK Budget Proposed as per last year's approval Strengthening of universal Eye Screening under RBSK at District Hospitals: Background: For ensuring universal eye screening as per RBSK mandate (including RoP) experts will be hired form empanelled Pvt. Hospitals/ Individual specialists. Budget: Rs.10,000 per visit per expert inclusive of all cost X 100 visits= Rs.10.00 lakhs		
186.1.18	Award to the Service Provider for FP Services			-		-		-	lakhs Ongoing Activity: Division FP Award to the Service Provider 1. Top three best performing service providers for NSV, Female Sterilization Budget: @Rs.10000/- X 6 = Rs.0.60 lakhs 2. Top three ASHAs at district level for Male and Female Steriliza and PPIUCD Budget: @Rs. 1000/- X 9 X 30 =Rs.2.70 lakhs 3. Top three Male Health Workers at District Level for Male Sterilization Budget: @Rs. 1000/- X 3 X 30 =Rs.0.90 lakhs Total Budget: Rs.4.20 lakhs		
1	Best performing service providers for NSV, Female Sterilization	Per Award	10000	0.10	0	-	0	-			
	Best three ASHAs at district level for Male and Female Sterilization and PPIUCD	Per ASHA	1000	0.01	0	-	0	-			
	Best three Male Health Workers at District Level for Male Sterilization	Per HW	1000	0.01	0	-	0	-			
186.1.19	Incentive to service provider for PPIUCD services	Per Service Provider	150	0.00	0	-	0	-	Ongoing Activity: Division FP Achievement during 2022-23 - 75252 Proposal /Target 2024-25: 141000 (20% of expected delivery 705958) Budget proposed for 2024-25 & 2025-26: 98700 (70% of total target i.e 141000)		
	Incentive to service provider for PAIUCD Services	Per Service Provider	150	0.00	0	-	0	-	Ongoing Activity: Division FP Achievement during 2022-23: 4959 Target 2024-25: 10000 cases Proposal 2024-25 & 2025-26: 7000 (70% of 10000 cases)		
186 1 71	Others (please specify) including Welfare Fund for Staff	Lumpsum		-		-					
186.1.22	NHM Staff Welfare Fund	Lumpsum	10000000	100.00	0	0.00	0	-	Ongoing Activity Details at HSS Write-up justification Annexure		
187	Remuneration for CHOs					-		-			



							Approval 2	024-26	
					F.Y. 20	024-25	F.Y. 20)25-26	
S.No.	Scheme/ Activity	Unit of Measure	Unit Cost (Rs)	Unit Cost (Rs. Lakhs)	Quantity/ Target	Budget (Rs. Lakhs)	Quantity/ Target	Budget (Rs. Lakhs)	State's Remarks
187.1	Remuneration of CHOs	per month	10000	0.10	0	0.00	0	-	Ongoing Activity: Division CPHC Target 2024-25 : 6020 CHO positions As per the target, 6020 SCs are to be converted as HWCs by 2024-25. Accordingly, State Government has created 6020 post of Nursing Officers on contractual basis under regular Nursing cadre being deployed as CHOs after completion of CPCH training in phased manner. The remuneration of all CHOs is proposed as per State Govt. circular (Remuneration @Rs.10000/- p.m.) under NHM PIP. These Nursing Officers will be inducted into regular cadre after completion of 6 years. Budgeted 80% due to expected vacancies
188	Incentives under CPHC					-		-	
188.1	Performance incentive for Mid-level Service Providers								The CHOs' performance is tracked through 28 state customised indicators out of the 6020 SHCs - 4810 CHOs are already in position so they will be eligible to get their incentives for 12 months and the rest 1210 CHOs who are expected to join in FY 24-25 will be eligible for getting 8 months incentive
188.1.1	for Old CHOs	Per month	15000	0.15	0	-	0	-	As it is a performance linked incentive, budget has been approved for 70% for F.Y. 2024-25 & 80% for 2025-26. Total fund requirement: 4810×15000×12=Rs. 8658.00 Lakhs Fund Approved for 2024-25: Rs. 6060.60 Lakhs (70% of the total requirement) Fund Approved for 2024-25: Rs. 8668.80 Lakhs (80% of the total requirement) Incentive may be given to CHOs as per the actual inposition Status
188.1.2	for New CHOs	Per month	15000	0.15	0	-	0		As it is a performance linked incentive, budget has been approved for 70% for F.Y. 2024-25 & 6 months budget approved for 2025-26. Total fund requirement: 1210×15000×8=Rs. 1452.00 Lakhs Fund Approved for 2024-25: Rs. 1016.40 Lakhs (70% of the total requirement) Fund Approved for 2025-26: Rs. 601.20 Lakhs (6 months budget approved for the total requirement) Incentive may be given to CHOs as per the actual inposition Status



							Approval 20	024-26	
					F.Y. 20)24-25	F.Y. 20	25-26	
S.No.	Scheme/ Activity	Unit of Measure	Unit Cost (Rs)	Unit Cost (Rs. Lakhs)	Quantity/ Target	Budget (Rs. Lakhs)	Quantity/ Target	Budget (Rs. Lakhs)	State's Remarks
188.2	Team based incentives for Health & Wellness Centres (H&WC - Sub Centre)	Per HWC	36000	0.36	0	-	0	-	Approval 2024-25 & 2025-26: Team based incentive proposed for 6020 & 6688 for ANM & MPW(M) under SC HWCs which is tracked through state customized 27 indicators Amount of Incentive @ 3,000/- per month per SC as team based incentives to ANM/MPW(M)= 6020 x 12 x 0.03 = Rs. 2167.2 Lakhs (Budgeted 70% i.e. Rs.1517.04 lakhs) ANM/MPW(M)= 6688 x 12 x 0.03 = Rs. 2407.68 Lakhs (Budgeted 70%
188.3	Team based incentives for Health & Wellness Centres (PHC-H&WCs)	Per Inst. Per annum	96000	96000 0.96 0 - 0 - 0 - 0 - 0 - 0 - 0 - 0 - 0 - 0		 Approval: Team based incentive proposed for 1296 PHC HWCs Proposed incentive: MBBS MO @ Rs. 3000/- Per Month x 12 months = Rs. 36000 AYUSH MO @ Rs. 2000/- Per Month x 12 months = Rs. 24000 Paramedics @Rs. 3000/- Per month x 12 months = Rs. 36000 36000 + 24000 + 36000 = Rs. 96000 96000 × 1296 = Rs. 1244.16 Lakhs Budgeted: As it is a performance linked incentive, budget has been proposed 70% of the total entitlement - Rs. 870.91 Lakhs 			
188.4	Incentive/honorarium for Yoga instructor	Per HWC	60000	0.60	0	0.00	0	0.00	Revised as per NPCC Recommendation Budget Shifted to HSS-1_CPHC, SI.No. 151 Background: This is an ongoing activity as per CPHC mandate. Budget is proposed based on increase in number of operational HWCs. Unit cost remains same. Considering the constarints of availability of trained Yoga teacher 50% of the total budget is proposed. As per Gol conditionality framework upto 10 Yoga sessions in a month will be conducted by a trained Yoga Teacher. Incentive/honorarium for Yoga instructor: @Rs.600 per yoga session For FY 2024-25 Total HWCs - 6020 SHC HWCs +1296 PHC HWCs = 7316 HWCs Budget FY 2024-25: 500 x 10 x 7316x 12 months = Rs.4389.6 lakhs Budget Proposed-50% of total cost- Rs.2194.80 lakhs For FY 2025-26 Total HWCs - 6688 SHC HWCs +1296 PHC HWCs = 7984 HWCs Budget FY 2025-26: 500 x 10 x 7984x 12 months = Rs.4790.4 lakhs Budget Proposed-50% of total cost- Rs.2395.20 lakhs NB:As per the state govt. Notification Yoga instructors are paid Rs.500 for facilitating one yoga session including travel cost, against the Gol norm of Rs. 250; this incentive includes travel expenses borne by the instructor as one instructor has to travel on an avg. 30 KMs to reach the facility. in addition getting yoga teachers in interior rural belts with low incentive is a real challenge.



							Approval 2	024-26	
					F.Y. 2	024-25	F.Y. 20	025-26	
S.No.	Scheme/ Activity	Unit of Measure	Unit Cost (Rs)	Unit Cost (Rs. Lakhs)	Quantity/ Target	Budget (Rs. Lakhs)	Quantity/ Target	Budget (Rs. Lakhs)	State's Remarks
188.5	Incentive to Physiotherapists	Per Session	750	0.01	0	-	0	-	Ongoing Activity Proposal: Extended physiotherapy sessions for home bound gertric & other cases Approximately 30% of the home-bound patients may require the physiotherapy services once in a month. Targeted patients 3000 Incentive to empanelled Physiotherapists: @Rs.750/- per session x 900 patients x 12 sessions p.a.
189	Costs for HR Recruitment and Outsourcing					-		-	
1891	Ancillary Services at Major Public Health Facilities (i.e. FRUs)	Lumpsum				-			Budget shifted from HSS-7, SI.No. 183 Ongoing Activity: A State Specific Initiative namely NIRMAL is being implemented in the State. The Services under the scheme has been extended from DHH to PHC Level. It is managed by outsourced agencies. Areas of interventions include : • Housekeeping and cleanliness services- • Hospital linen and laundry services- • Security services- • Patient Attendant services- • Gardener Services • Lift Services • Patient Attendant Services • Patient Attendant Services Annual Cost Estimate of the project is more than Rs.50000.00 lakhs. The total cost of Ancillary Services at FRUs only is about Rs. 17213.46 Lakhs out of which Rs.2000.00 lakhs has been proposed under NHM and rest to be met out of State Budget. Detail proposal is placed at HSS-7_ Other Initiatives write-up Annexure-10 : "Ancillary Services"
190	Human Resource Information Systems (HRIS)					-		-	Not proposed, provisioned in previous years



Details of Service Delivery HR Approved in NHM PIP 2024-25

			Details of Sei	vice Delivery	IIII Appioveu	IN INFINI PIP 2024	-23					
Category	Pool	Position Name	Base salary Approved in 2023-24	New / Dropped Positions proposed in FY 24-25	Total Positions proposed in FY 24-25	Base salary Proposed in PIP 2024-25 (5% increment on base 23-24)	PI (25%)	KBK Incentive	Total salary p.m.	No of months salary proposed	Total b	udget
SD	RCH	ANM - Sub Centres	17404		0	18274	4569	0	22843	12	0.00	
SD	RCH	Staff Nurse - Day Care Center (Hemoglobinopathy)	20949		0	21996	5499	0	27495	12	0.00	
SD	RCH	Staff Nurse - All Facilities	20949		0	21996	5499	0	27495	12	0.00	
SD	RCH	Staff Nurse - MNCU	20949	0	0	21996	5499	0	27495	12	0.00	
SD	NPCDCS	Staff Nurse - NPCDCS	20949		0	21996	5499	0	27495	12	0.00	
SD	NPCDCS	GNMs	20949		0	21996	5499	0	27495	12	0.00	
SD	NPHCE	Nurses	20949		0	21996	5499	0	27495	12	0.00	
SD	RCH	Addl. HR pool (SN) for critical care units - KMC/PICU/Paediatric HDU/Others	20949		0	21996	5499	0	27495	12	0.00	
SD	NMHP	Psychiatric Nurse	24406		0	25626	6407	0	32033	12	0.00	
SD	NMHP	Community Nurse/ Supervisor redisgnated as Community Supervisor	24406		0	25626	6407	0	32033	12	0.00	
SD	RCH	Lab technicians - All Facilities for Integrated Lab LT shifted from LT under NTEP, IDSP, Day Care Center, NPPCF, NPCDCS, Sickle cell, PHC HWCs without LTs	17967		0	18865	4716	0	23581	12	0.00	
SD	IDSP	Lab technician LT shifted to LT at all facilities	17967		0	18865	4716	0	23581	12	0.00	
SD	NTEP	Lab technician (for MCHs) - LT shifted to LT at all facilities	17967		0	18865	4716	0	23581	12	0.00	
SD	NTEP	Lab Technicians-ATD&TC, Cuttack	17967		0	18865	4716	0	23581	12	0.00	
SD	NTEP	Lab Technicians- C&DST Lab	17967		0	18865	4716	0	23581	12	0.00	
SD	NTEP	CBNAAT Technician	17967		0	18865	4716	0	23581	12	0.00	
SD	MFP	CLMC Technician	16864		0	17707	4427	0	22134	12	0.00	10.02
SD	MFP	LT - Day Care Center (Hemoglobinopathy) LT shifted to LT at all facilities	17967		0	18865	4716	0	23581	12	0.00	10.62
SD	MFP	LT - At RTPCR lab	17967		0	18865	4716	0	23581	12	0.00	
SD	NPPCF	Lab technician LT shifted to LT at all facilities	17967		0	18865	4716	0	23581	12	0.00	
SD	NIDDCP	Lab technician	17967		0	18865	4716	0	23581	12	0.00	
SD	NPCDCS	Lab technician LT shifted to LT at all facilities	17967		0	18865	4716	0	23581	12	0.00	
SD	RCH	LT - Sickle cell in district unit LT shifted to LT at all facilities	17967		0	18865	4716	0	23581	12	0.00	
SD	RCH	LT - CoE VSS Burla	17967		0	18865	4716	0	23581	12	0.00	
SD	RCH	LT - PHC HWC LT shifted to LT at all facilities	17967		0	18865	4716	0	23581	12	0.00	
SD	NVBDCP	LT (For Central Lab)			0	18865	4716	0	23581	12	0.00	
SD	MFP	Technician for MGPS Manifold, PSA and LMO	16864		4	17707	4427	0	22134	12	10.62	
SD	NTEP	Sr LT C&DST Lab	33918		0		8904	0	44518	12	0.00	
SD	NTEP	Sr. Lab Technicians - IRL	33918		0		8904	0	44518	12	0.00	
SD	NPCDCS	Cath lab technician	17967		0	18865	4716	0	23581	12	0.00	
SD	HSS	Pharmacist-Sickle cell	17967		0	18865	4716	0	23581	12	0.00	
SD	NPCDCS	Pharmacist-NPCDCS	17967		0	10000	4716	0	23581	12	0.00	
SD	NTEP	Pharmacist - SDS	33918		0	35614	8904	0	44518	12	0.00	





Category	Pool	Position Name	Base salary Approved in 2023-24	New / Dropped Positions proposed in FY 24-25	Total Positions proposed in FY 24-25	Base salary Proposed in PIP 2024-25 (5% increment on base 23-24)	PI (25%)	KBK Incentive	Total salary p.m.	No of months salary proposed	Total I	oudget
SD	Intergated (NPCDCS/ NPCHE/ NLEP)	Physiotherapist	38927		0	40873	10218	0	51091	12	0.00	
SD	Intergated (NPCDCS/ NPCHE/ NLEP)	Physiotechnicians	27445		0	28817	7204	0	36021	12	0.00	
SD	NPHCE	Consultant Medicine (KBK)	96489		0	101313	25328	10000	136641	12	0.00	
SD	NPCB & VI	Ophthalmic Surgeon (KBK)	96489		0	101313	25328	10000	136641	12	0.00	0.00
SD	NTEP	Microbiologist, CDST (MD in Microbiology)	105000		0	110250	27563	0	137813	12	0.00	0.00
SD	NTEP	Microbiologist - IRL (MD in Microbiology)	105000		0	110250	27563	0	137813	12	0.00	
SD	NPCDCS	Cardiologist			0	0	0	0	160000	12	0.00	
SD	MFP	MO -Day Care Center (Hemoglobinopathy)	77190		0	81050	20263	10000	111313	12	0.00	
SD	MFP	MO -Day Care Center (Hemoglobinopathy)	77190		0	81050	20263	0	101313	12	0.00	
SD	RCH	Medical Officers - DH	0		0		0	0	0	12	0.00	
SD	RCH	Medical Officers - DH	0		0	0	0	0	0	12	0.00	
SD	RCH	Medical Officers - Other	0		0	-	0	0	0		0.00	
SD	NMHP	Programme Officer/Trained Medical officers	77190		0	81050	20263	10000	111313	12	0.00	
SD	NMHP	Programme Officer/Trained Medical officers	77190		0		20263	0	101313	12	0.00	_
SD	NPCDCS	Doctor	77190		0		20263	0	101313	12	0.00	
SD	NPCDCS	Doctor	77190		0		20263	10000	111313	12	0.00	
SD	Нер С	Medical Officer	77190		0		20263	10000	111313	12	0.00	
SD	NMHP	Psychiatrist	74296		0		19503		97514	12	0.00	
SD	RCH	Doctor (Asst. surgeon): Sickle Cell	74296		0		19503	0	97514	12	0.00	
SD	NTEP	Medical Officers DTC / Sr. MO-DRTB Centre	74296		0		19503	0	97514	12	0.00	
SD	NTEP	Medical Officers DTC / Sr. MO-DRTB Centre	74296		0		19503	3000	100514	12	0.00	
SD	MFP	Medical Officer, AYUSH (Co-locational facility)	33080		0	34734	8684	4000	47418	12	0.00	_
SD	MFP	Medical Officer, AYUSH (Co-locational facility)	33080		0		8684	0	43418		0.00	
SSF	MFP	Multipurpose worker (Masseur)	12216		0	-	3207	0	16034	12	0.00	-
SD	RCH	Medical Officer, AYUSH (RBSK)	33080		0	0.701	8684	4000	47418	12	0.00	
SD	RCH	Medical Officer, AYUSH (RBSK)	33080		0		8684	0	43418	12	0.00	-
SD	RCH	ANM (RBSK)	17404		0	_	4569	0	22843	12	0.00	
SD	RCH	Pharmacist (RBSK)	17967		0		4716	0	23581	12	0.00	
SD	RCH	Pediatricians	96489		0		25328	0	126641	12	0.00	
SD	RCH	Pediatricians	96489		0		25328	10000	136641	12	0.00	
SD	RCH	Medical Officers, MBBS	77190		0		20263	0	101313	12	0.00	
SD	RCH	Medical Officers, MBBS	77190		0		20263	10000	111313	12	0.00	
SD	RCH	Medical Officers, Dental	52008		0		13652	0	68260	12	0.00	
SD	RCH	Staff Nurse-DEIC	20949		0		5499	0	27495	12	0.00	
SD	RCH	Physiotherapist	38927		0		10218	0	51091	12	0.00	
SD	RCH	Physiotherapist	38927		0		10218	1000	52091	12	0.00	
SD	RCH	Occupational Therapist	38927		0		10218		51091	12	0.00	
SD	RCH	Occupational Therapist (KBK)	38927		0		10218	1000	52091	12	0.00	-
SD	RCH	Audiologist & speech therapist	38927		0		10218	0	51091	12	0.00	
SD	RCH	Audiologist & speech therapist	38927		0	40873	10218	1000	52091	12	0.00	



Category	Pool	Position Name	Base salary Approved in 2023-24	New / Dropped Positions proposed in FY 24-25	Total Positions proposed in FY 24-25	Base salary Proposed in PIP 2024-25 (5% increment on base 23-24)	PI (25%)	KBK Incentive	Total salary p.m.	No of months salary proposed	Total b	udget
SD	RCH	Psychologist	25572		0	26851	6713	0	33564	12	0.00	
SD	RCH	Psychologist	25572		0	26851	6713	1000	34564	12	0.00	
SD	RCH	Optometrist	20688		0	21722	5431	0	27153	12	0.00	
SD	RCH	Optometrist	20688		0	21722	5431	1000	28153	12	0.00	
SD	RCH	Early interventionist cum special educator	25572		0	26851	6713	0	33564	12	0.00	
SD	RCH	Early interventionist cum special educator	25572		0	26851	6713	1000	34564	12	0.00	
SD	RCH	Lab technician-DEIC	17967		0	18865	4716	0	23581	12	0.00	
SD	RCH	Dental technician-DEIC	17967		0	18865	4716	0	23581	12	0.00	
SSF	RCH	NRC Cook cum caretaker	12247		0	12859	3215	0	16074	12	0.00	-
SD	RCH	NRC Counselors (Medical Social worker)	24406		0	25626	6407	0	32033	12	0.00	
SD	RCH	NRC Counselors (Medical Social worker)	24406		0	25626	6407	1000	33033	12	0.00	-
SD	RCH	ANM - SNCU/ NBSU/ NRC (For NRC)	17404		0	18274	4569	0	22843	12	0.00	
SD	RCH	Medical Officers - SNCU- KBK	77190	0	0	81050	20263	10000	111313	12	0.00	
SD	RCH	Medical Officers - SNCU - Non KBK	77190	0	0	81050	20263	0	101313	12	0.00	-
SD	RCH	Staff Nurse - SNCU/ NBSU/ KMC/ MNCU	20949		0	21996	5499	0	27495	12	0.00	
SD	RCH	SN - CLMC	20949		0	21996	5499	0	27495	12	0.00	-
SD	RCH	ANM - LMU	17404		0	18274	4569	0	22843	12	0.00	-
SD	RCH	Staff Nurse - Obstetric HDU	20949		0	21996	5499	0	27495	12	0.00	
SD	RCH	Staff Nurse - Hybrid ICU	20949		0		5499	0		12	0.00	-
SD	MFP	Medical Officers (MBBS) - MMU	77190		0	81050	20263		101313	12	0.00	
SD	MFP	Medical Officers (MBBS) - MMU	77190		0		20263		101313	12	0.00	-
SD	MFP	Staff Nurse - MMU	20949		0	21996	5499	0	27495	12	0.00	-
SD	MFP	Pharmacist - MMU	17967		0	18865	4716	0	23581	12	0.00	-
SD	MFP	Lab technician - MMU	17967		0		4716	0	23581	12	0.00	
SD	MFP	X-ray technician - MMU	16864		0		4427	0	22134	12	0.00	-
SD	MFP	Driver - MMU	16885		0	17729	4432	0	22161	12	0.00	-
SD	MFP	Mid-level Service Provider - HWC	0		0		0	0	10000	12	0.00	-
SD	RCH	RMNCH/ FP Counselors redesignated as Counselor (KBK)	24406		0	25626	6407	1000	33033	12	0.00	
SD	RCH	RMNCH/ FP Counselors redesignated as Counselor	24406		0	25626	6407	0	32033	12	0.00	
SD	RCH	Counselor at CoE VSS Burla (1 new for Genetic Counseling Unit)			0	0	0	0	0	12	0.00	
SD	NMHP	Clinical Psychologist	38927		0	40873	10218	0	51091	12	0.00	
SD	NMHP	Clinical Psychologist - KBK	38927		0	10070	10218	1000	52091	12	0.00	
SD	NMHP	Psychiatric Social worker	38927		0	40873	10218	0	51091	12	0.00	
SD	NMHP	Psychiatric Social worker - KBK	38927		0	40873	10218	1000	52091	12	0.00	_
SD	IDSP	Microbiologist at district labs	59502		0	62477	15619	0	78096	12	0.00	-
SD	NTEP	Microbiologist at ATD&TC, Cuttack	59502		0	62477	15619	0	78096	12	0.00	
SD	NTEP	Microbiologist at RTPCR lab	59502		0	62477	15619	0	78096	12	0.00	
SD	NPHCE	Rehabilitation worker	24406		0	25626	6407	0	32033	12	0.00	
SD	RCH	Social worker	25571		0	26850	6713	0	33563	12	0.00	
SD	RCH	Social worker	25571		0	26850	6713	1000	34563	12	0.00	
SD	NTEP	TBHV- Govt. Medical college 10 positions TBHV shifted from urban areas	20688		0	21722	5431	800	27953	12	0.00	



(14)

Category	Pool	Position Name	Base salary Approved in 2023-24	New / Dropped Positions proposed in FY 24-25	Total Positions proposed in FY 24-25	Base salary Proposed in PIP 2024-25 (5% increment on base 23-24)	PI (25%)	KBK Incentive	Total salary p.m.	No of months salary proposed	Total b	udget
	NTEP	TBHV - 10 positions TBHV shifted to MCHs	20688		0	21722	5431	0		12	0.00	
SD	IDSP	Lab Assistant	14611		0	15342	3836	0	19178	12	0.00	
	IDSP	Lab attendant	11235		0	11797	2949	0	14746	12	0.00	
SD	NTEP	Lab attendant at ATD&TC, Cuttack	11235		0	11797	2949	0	14746	12	0.00	-
SD	NTEP	Lab attendant at CDST	11235		0	11797	2949	0	14746	12	0.00	
SD	NPCB & VI	Ophthalmic Assistant	20688		0	21722	5431	0	27153	12	0.00	_
SD	NPCB & VI	Ophthalmic Assistant - KBK	20688		0	21722	5431	800	27953	12	0.00	-
SD	MFP	Doctor, Mobile Blood Colletion Van	77190		0	81050	20263		101313	12	0.00	
SD	RCH	Lab technician, Blood Bank	17967		0	18865	4716	0	23581	12	0.00	
SD	RCH	Lab technician, Mobile Blood Colletion Van	17967		0	18865	4716	0	23581	12	0.00	-
SD	MFP	Counselor cum PRO redisgnated as Counselor, Mobile Blood Colletion Van	24406		0	25626	6407	0	32033	12	0.00	
SSF	MFP	Attendant, Mobile Blood ColletionVan	12216		0	12827	3207	0	16034	12	0.00	-
SD	NMHP	Case Registry Assistant	14611		0	15342	3836	0	19178	12	0.00	
SD	NMHP	Case Registry Assistant - KBK	14611		0	15342	3836	800	19978	12	0.00	
DEO	IDSP	Medical Records Asstt. (KBK) Outsourced staff shall be given remuneration as applicable & contractual staff as per OSHFW society norm.	Lumpsum		0					12	0.00	-
DEO	IDSP	Medical Records Asstt. (District wise detail breakup is at Annexure) Outsourced staff shall be given remuneration as applicable & contractual staff as per OSHFW society norm.	Lumpsum		0					12	0.00	
SSF	NPHCE	Hospital attendants	15625		0	16406	4102	0	20508	12	0.00	-
SSF	NPHCE	Sanitary attendants	0		0	0	0	0	0	12	0.00	-
SD	NVHCP	Medical Social Worker (Peer Educator) - position dropped	24406	0	0	25626	6407	0	32033	12	0.00	-
SD	RCH	Doctor (Comprehensive Skill lab)	96489		0	101313	25328	10000	136641	12	0.00	
	RCH	Nurse Trainer (Comprehensive Skill lab)	47786		0	50175	12544	0	62719	12	0.00	-
	RCH	DEO (Comprehensive Skill lab)	21365		0	22433	5608	0	28041	12	0.00	-
		Grand Total (Estimated Budget)		0	4				6260139		10.62	
		Budget Proposed is 75% of the total estimated cost (However, the estimated budget has been finalised based on the requirement including 3% of rationalisation fund to be deposited in the Treasury)									7.97	



Details of Service Delivery HR Approved in NHM PIP 2025-26

			Details	JI JCI VICE DEI	ivery in P	phoved		JZJ-20					
Category	Pool	Position Name	Positions proposed in FY 24-25	Base salary proposed in 2024-25	New / Dropped Positions proposed in FY 25-26	Total Positions proposed in FY 25- 26	Base salary Proposed in PIP 2025-26 (5% increment on base 24-25)	PI (25%)	KBK Incentive	Total salary p.m.	No of months salary proposed	Total	budget
SD	RCH	ANM - Sub Centres	0	18274		0	19188	4797	0	23985	12	0.00	
SD	RCH	Staff Nurse - Day Care Center (Hemoglobinopathy)	0	21996		0	23096	5774	0	28870	12	0.00	
SD	RCH	Staff Nurse - All Facilities	0	21996		0	23096	5774	0	28870	12	0.00	
SD	RCH	Staff Nurse - MNCU	0	21996		0	23096	5774	0	28870	12	0.00	
SD	NPCDCS	Staff Nurse - NPCDCS	0	21996		0		5774	0		12	0.00	
SD	NPCDCS	GNMs	0	21996		0	23096	5774	0	20070	12	0.00	
SD	NPHCE	Nurses	0	21996		0	23096	5774	0	28870	12	0.00	
SD	RCH	Addl. HR pool (SN) for critical care units - KMC/PICU/Paediatric HDU/Others	0	21996		0	23096	5774	0	28870	12	0.00	
SD	NMHP	Psychiatric Nurse	0	25626		0	26907	6727	0	33634	12	0.00	
SD	NMHP	Community Supervisor	0	25626		0	26907	6727	0	33634	12	0.00	
SD	RCH	Lab technicians - All Facilities for Integrated Lab LT shifted from LT under NTEP, IDSP, Day Care Center, NPPCF, NPCDCS, Sickle cell, PHC HWCs without LTs	o	18865	0	0	19808	4952	0	24760	12	0.00	
SD	IDSP	Lab technician LT shifted to LT at all facilities	0	18865		0	19808	4952	0	24760	12	0.00	
SD	NTEP	Lab technician (for MCHs) - LT shifted to LT at all facilities	0	18865	0	0	19808	4952	0	24760	12	0.00	
SD	NTEP	Lab Technicians-ATD&TC, Cuttack	0	18865		0	19808	4952	0	24760	12	0.00	
SD	NTEP	Lab Technicians- C&DST Lab	0	18865		0	19808	4952	0	24760	12	0.00	
SD	NTEP	CBNAAT Technician	0	18865		0	19808	4952	0	24760	12	0.00	
SD	MFP	CLMC Technician	0	17707		0	18592	4648	0	23240	12	0.00	
SD	MFP	LT - Day Care Center (Hemoglobinopathy) LT shifted to LT at all facilities	0	18865		0	19808	4952	0	24760	12	0.00	11.16
SD	MFP	LT - At RTPCR lab	0	18865		0	19808	4952	0	24760	12	0.00	
SD	NPPCF	Lab technician LT shifted to LT at all facilities	0	18865		0	19808	4952	0	24760	12	0.00	
SD	NIDDCP	Lab technician	0	18865		0	19808	4952	0	24760	12	0.00	
SD	NPCDCS	Lab technician LT shifted to LT at all facilities	0	18865		0	19808	4952	0	24760	12	0.00	
SD	RCH	LT - Sickle cell LT shifted to LT at all facilities	0	18865		0	19808	4952	0	24760	12	0.00	
SD	RCH	LT - CoE VSS Burla (LT for Genetic Sequncing Unit & Cord Blood/ PND unit)	0		0	0	19808	4952	0	24760	12	0.00	
SD	RCH	LT - PHC HWC LT shifted to LT at all facilities	0	18865		0	19808	4952	0	24760	12	0.00	
SD	NVBDCP	LT (For Central Lab)	0		0	0	19808	4952	0	24760	12	0.00	
SD	MFP	Technician for MGPS Manifold, PSA and LMO	4	17707		4	18592	4648	0	23240	12	11.16	
SD	NTEP	Sr LT C&DST Lab	0	35614	0	0		9349	0	46744	12	0.00	
SD	NTEP	Sr. Lab Technicians - IRL	0	35614	0			9349	0		12	0.00	
SD	NPCDCS	Cath lab technician	0	18865		0	19808	4952	0	24700	12	0.00	
SD	HSS	Pharmacist-Sickle cell	0	18865		0		4952	0	2.700	12	0.00	
SD	NPCDCS	Pharmacist-NPCDCS	0	18865		0	19808	4952	0	24760	12	0.00	
SD	NTEP	Pharmacist - SDS	0	35614		0	37395	9349	0	46744	12	0.00	





Page 44 of 64

Category	Pool	Position Name	Positions proposed in FY 24-25	Base salary proposed in 2024-25	New / Dropped Positions proposed in FY 25-26	Total Positions proposed in FY 25- 26	Base salary Proposed in PIP 2025-26 (5% increment on base 24-25)	PI (25%)	KBK Incentive	Total salary p.m.	No of months salary proposed	Total	budget
SD	Intergated (NPCDCS/ NPCHE/ NLEP)	Physiotherapist	0	40873	0	0	42917	10729	0	53646	12	0.00	
SD	Intergated (NPCDCS/ NPCHE/ NLEP)	Physiotechnicians	0	28817		0	30258	7565	0	37823	12	0.00	
SD	NPHCE	Consultant Medicine (KBK)	0	101313		0	106379	26595	10000	142974	12	0.00	
SD	NPCB & VI	Ophthalmic Surgeon (KBK)	0	101313		0	106379	26595	10000	142974	12	0.00	0.00
SD	NTEP	Microbiologist, CDST (MD in Microbiology)	0	110250		0	115763	28941	0	144704	12	0.00	0.00
SD	NTEP	Microbiologist - IRL (MD in Microbiology)	0	110250		0		28941	0	144704	12	0.00	
SD	NPCDCS	Cardiologist	0	0		0		0	0	160000	12	0.00	
SD	MFP	MO -Day Care Center (Hemoglobinopathy)	0	81050		0		21276	10000	116379	12	0.00	
SD	MFP	MO -Day Care Center (Hemoglobinopathy)	0	81050		0	85103	21276	0	106379	12	0.00	
SD	RCH	Medical Officers - DH	0	0		0	-	0	0	0	12	0.00	
SD	RCH	Medical Officers - DH	0	0		0	-	-	0	0	12	0.00	
SD	RCH	Medical Officers - Other	0	0		0	-	ő	0	-	12	0.00	
SD	NMHP	Programme Officer/Trained Medical officers	0	81050		0		21276	10000	116379	12	0.00	
SD	NMHP	Programme Officer/Trained Medical officers	0	81050		0	85103	21276	0	106379	12	0.00	_
SD	NPCDCS	Doctor	0	81050		0	85103	21276	0	106379	12	0.00	
SD	NPCDCS	Doctor	0	81050		0		21276	10000	116379	12	0.00	
SD	Нер С	Medical Officer	0	81050		0		21276	10000	116379	12	0.00	
SD	NMHP	Psychiatrist	0	78011		0		20478		102390	12	0.00	
SD	RCH	Doctor (Asst. surgeon): Sickle Cell	0	78011		0		20478	0	102390	12	0.00	
SD	NTEP	Medical Officers DTC / Sr. MO-DRTB Centre	0	78011		0		20478	0		12	0.00	
SD	NTEP	Medical Officers DTC / Sr. MO-DRTB Centre	0	78011		0		20478	3000	105390	12	0.00	
SD	MFP	Medical Officer, AYUSH (Co-locational facility)	0	34734		0	36471	9118	4000	49589	12	0.00	_
SD	MFP	Medical Officer, AYUSH (Co-locational facility)	0	34734		0		9118	0	45589	12	0.00	
SSF	MFP	Multipurpose worker (Masseur)	0	12827		0	13468	3367	0	16835	12	0.00	-
SD	RCH	Medical Officer, AYUSH (RBSK)	0	34734		0	36471	9118	4000	49589	12	0.00	
SD	RCH	Medical Officer, AYUSH (RBSK)	0	34734	0	-		9118	0	45589	12	0.00	-
SD	RCH	ANM (RBSK)	0	18274	0	0	19188	4797	0	23985	12	0.00	
SD	RCH	Pharmacist (RBSK)	0	18865	0	Ű		4952	0	24760	12	0.00	
SD	RCH	Pediatricians	0	101313		0	106379	26595	0	132974	12	0.00	
SD	RCH	Pediatricians	0	101313		0		26595	10000	142974	12	0.00	
SD	RCH	Medical Officers, MBBS	0	81050		0		21276	0	106379	12	0.00	
SD	RCH	Medical Officers, MBBS	0	81050		0		21276	10000	116379	12	0.00	
SD	RCH	Medical Officers, Dental	0	54608		0		14335	0	71673	12	0.00	
SD	RCH	Staff Nurse-DEIC	0	21996		0	23096	5774	0	28870	12	0.00	
SD	RCH	Physiotherapist	0	40873		0	-	10729	0	53646	12	0.00	
SD	RCH	Physiotherapist	0	40873		0	42917	10729	1000	54646	12	0.00	
SD	RCH	Occupational Therapist	0	40873		0		10729		53646	12	0.00	
SD	RCH	Occupational Therapist (KBK)	0	40873		0		10729	1000	54646	12	0.00	_
SD	RCH	Audiologist & speech therapist	0	40873		0		10729	0		12	0.00	
SD	RCH	Audiologist & speech therapist	0	40873		0	42917	10729	1000	54646	12	0.00	



Category	Pool	Position Name	Positions proposed in FY 24-25	Base salary proposed in 2024-25	New / Dropped Positions proposed in FY 25-26	Total Positions proposed in FY 25- 26	Base salary Proposed in PIP 2025-26 (5% increment on base 24-25)	PI (25%)	KBK Incentive	Total salary p.m.	No of months salary proposed	Total	oudget
SD	RCH	Psychologist	0	26851		0	28194	7049	0		12	0.00	
SD	RCH	Psychologist	0	26851		0	28194	7049	1000		12	0.00	
SD	RCH	Optometrist	0	21722		0	22808	5702	0	28510	12	0.00	
SD	RCH	Optometrist	0	21722		0	22808	5702	1000	29510	12	0.00	
SD	RCH	Early interventionist cum special educator	0	26851		0	28194	7049	0	35243	12	0.00	
SD	RCH	Early interventionist cum special educator	0	26851		0	28194	7049	1000	36243	12	0.00	
SD	RCH	Lab technician-DEIC	0	18865		0	19808	4952	0	24760	12	0.00	
SD	RCH	Dental technician-DEIC	0	18865		0	19808	4952	0	24760	12	0.00	
SSF	RCH	NRC Cook cum caretaker	0	12859	0	0	13502	3376	0	16878	12	0.00	-
SD	RCH	NRC Counselors (Medical Social worker)	0	25626		0	26907	6727	0	33634	12	0.00	
SD	RCH	NRC Counselors (Medical Social worker)	0	25626	0	0	26907	6727	1000	34634	12	0.00	-
SD	RCH	ANM - SNCU/ NBSU/ NRC (For NRC)	0	18274	0	0	19188	4797	0	23985	12	0.00	
SD	RCH	Medical Officers - SNCU- KBK	0	81050		0	85103	21276	10000	116379	12	0.00	
SD	RCH	Medical Officers - SNCU - Non KBK	0	81050		0	85103	21276	0	106379	12	0.00	-
SD	RCH	Staff Nurse - SNCU/ NBSU/ KMC/ MNCU	0	21996	0	0	23096	5774	0	28870	12	0.00	
SD	RCH	SN - CLMC	0	21996		0	23096	5774	0	28870	12	0.00	-
SD	RCH	ANM - LMU	0	18274	0	0	19188	4797	0	23985	12	0.00	-
SD	RCH	Staff Nurse - Obstetric HDU	0	21996		0	23096	5774	0	28870	12	0.00	
SD	RCH	Staff Nurse - Hybrid ICU	0	21996		0	23096	5774	0	28870	12	0.00	-
SD	MFP	Medical Officers (MBBS) - MMU	0	81050		0	85103	21276		106379	12	0.00	
SD	MFP	Medical Officers (MBBS) - MMU	0	81050		0	85103	21276		106379	12	0.00	-
SD	MFP	Staff Nurse - MMU	0	21996		0	23096	5774	0		12	0.00	-
SD	MFP	Pharmacist - MMU	0	18865		0	19808	4952	0	24760	12	0.00	-
SD	MFP	Lab technician - MMU	0	18865		0	19808	4952	0	24760	12	0.00	
SD	MFP	X-ray technician - MMU	0	17707		0	18592	4648	0		12	0.00	-
SD	MFP	Driver - MMU	0	17729		0	18615	4654	0		12	0.00	-
SD	MFP	Mid-level Service Provider - HWC	0	0		0	0	0	0		12	0.00	-
SD	RCH	RMNCH/ FP Counselors redesignated as Counselor (KBK)	0	25626	0	0	26907	6727	1000	34634	12	0.00	
SD	RCH	RMNCH/ FP Counselors redesignated as Counselor	0	25626	0	0	26907	6727	0	33634	12	0.00	
SD	RCH	Counselor at CoE VSS Burla (for Genetic Counseling Unit)	0			0	29249	7312	0	36561	12	0.00	
SD	NMHP	Clinical Psychologist	0	40873		0	42917	10729	0		12	0.00	
SD	NMHP	Clinical Psychologist - KBK	0	40873		0	42917	10729	1000		12	0.00	
SD	NMHP	Psychiatric Social worker	0	40873		0	42917	10729	0	556.6	12	0.00	
SD	NMHP	Psychiatric Social worker - KBK	0	40873		0	42917	10729	1000		12	0.00	-
SD	IDSP	Microbiologist at district labs	0	62477		0	65601	16400	0	82001	12	0.00	
SD	NTEP	Microbiologist at ATD&TC, Cuttack	0	62477		0	65601	16400	0	82001	12	0.00	
SD	NTEP	Microbiologist at RTPCR lab	0	62477		0	65601	16400	0	82001	12	0.00	
SD	NPHCE	Rehabilitation worker	0	25626		0	26907	6727	0	33634	12	0.00	
SD	RCH	Social worker	0	26850		0	28193	7048	0	35241	12	0.00	
SD	RCH	Social worker	0	26850		0	28193	7048	1000	36241	12	0.00	
SD	NTEP	TBHV- Govt. Medical college	0	21722		0	22808	5702	800	29310	12	0.00	
SD	NTEP	ТВНУ	0	21722		0	22808	5702	0	28510	12	0.00	



Category	Pool	Position Name	Positions proposed in FY 24-25	Base salary proposed in 2024-25	New / Dropped Positions proposed in FY 25-26	Total Positions proposed in FY 25- 26	Base salary Proposed in PIP 2025-26 (5% increment on base 24-25)	PI (25%)	KBK Incentive	Total salary p.m.	No of months salary proposed	Total	budget
SD	IDSP	Lab Assistant	0	15342		0	16109	4027	0	20136	12	0.00	
SSF	IDSP	Lab attendant	0	11797		0	12387	3097	0	15484	12	0.00	
SD	NTEP	Lab attendant at ATD&TC, Cuttack	0	11797		0	12387	3097	0	15484	12	0.00	-
SD	NTEP	Lab attendant at CDST	0	11797		0	12387	3097	0	15484	12	0.00	
SD	NPCB & VI	Ophthalmic Assistant	0	21722	0	0	22808	5702	0	28510	12	0.00	_
SD	NPCB & VI	Ophthalmic Assistant (KBK)	0	21722	0	0	22808	5702	800	29310	12	0.00	
SD	MFP	Doctor, Mobile Blood Colletion Van	0	81050	0	0	85103	21276		106379	12	0.00	
SD	RCH	Lab technician, Blood Bank	0	18865		0	19808	4952	0	24760	12	0.00	
SD	RCH	Lab technician, Mobile Blood Colletion Van	0	18865	0	0	19808	4952	0		12	0.00	
SD	MFP	Counselor, Mobile Blood Colletion Van	0	25626	0	0	26907	6727	0	33634	12	0.00	
SSF	MFP	Attendant, Mobile Blood ColletionVan	0	12827	0	0	13468	3367	0	16835	12	0.00	-
SD	NMHP	Case Registry Assistant	0	15342		0	16109	4027	0	20136	12	0.00	
SD	NMHP	Case Registry Assistant (KBK)	0	15342		0	16109	4027	800	20936	12	0.00	
DEO	IDSP	Medical Records Asstt. (KBK) Outsourced staff shall be given remuneration as applicable & contractual staff as per OSHFW society norm.	0	Lumpsum		0					12	0.00	-
DEO	IDSP	Medical Records Asstt. (District wise detail breakup is at Annexure) Outsourced staff shall be given remuneration as applicable & contractual staff as per OSHFW society norm.	0	Lumpsum		0					12	0.00	
SSF	NPHCE	Hospital attendants	0	16406		0	17226	4307	0	21533	12	0.00	-
SSF	NPHCE	Sanitary attendants	0	0		0	0	0	0	0	12	0.00	-
SD	NVHCP	Medical Social Worker (Peer Educator)	0	25626		0	26907	6727	0	33634	12	0.00	-
SD	RCH	Doctor (Comprehensive Skill lab)	0	101313		0	106379	26595	10000	142974	12	0.00	
SD	RCH	Nurse Trainer (Comprehensive Skill lab)	0	50175		0	52684	13171	0	65855	12	0.00	-
DEO	RCH	DEO (Comprehensive Skill lab)	0	22433		0	23555	5889	0	29444	12	0.00	-
		Grand Total (Estimated Budget)	4		0	4						11.16	
		Budget Proposed is 75% of the total estimated cost (However, the estimated budget has been finalised based on the requirement including 3% of rationalisation fund to be deposited in the Treasury)										8.37	



Details of Programme Management HR Approved in NHM PIP 2024-25

Category	Pool	Position Name	Positions proposed in	Base salary proposed in	New / Dropped Positions	Total Positions proposed in FY	Base salary Proposed in PIP 2024-25	PI (25% (SHSRC PI	КВК	Total salary	No of months salary	Total b	oudget
			FY 23-24	2023-24	proposed in FY 24-25	24-25	(5% increment on base 23-24)	10%))	Incentive	p.m.	proposed		
SD	RCH	Consultant - O&G (tech) - SIHFW	0	85776		0	90065	22516	0	112581	12	0.00	
SD	RCH	Consultant - Pediatrician (tech) -SIHFW	0	85776		0	90065	22516	0	112581	12	0.00	
PM	RCH	Programme Assistants -SIHFW	0	38927		0	40873	10218	0	51091	12	0.00	
PM	RCH	Training Coordinator -SIHFW	0	47786		0	50175	12544	0	62719	12	0.00	
PM	RCH	Bio-statistician -SIHFW	0	74296		0	78011	19503	0	97514	12	0.00	
PM	RCH	Asst Manager - Procurement & Logistics -SIHFW	0	45631		0	47913	11978	0	59891	12	0.00	
PM	RCH	Finance Manager -SIHFW	0	74296		0	78011	19503	0	97514	12	0.00	0.00
PM	RCH	Accountant cum DEO -SIHFW	0	38927		0	40873	10218	0	51091	12	0.00	0.00
PM	RCH	Consultant (cat-1) - Nursing Cell (Directorate of Nursing)	0	84932		0	89179	22295	0	111474	12	0.00	
PM	RCH	Consultant (cat-2) - Nursing Cell (Directorate of Nursing)	0	74296		0	78011	19503	0	97514	12	0.00	
PM	RCH	Training Consultants - SNC at College of Nursing	0	74296		0	78011	19503	0	97514	12	0.00	
PM	RCH	Program Assistant - SNC at College of Nursing	0			0		10218	0	51091	12	0.00	
SSO	RCH	Support Staff -SIHFW	0	16543		0	17370	4343	0	21713	12	0.00	0.00
SD	RCH	Tutor	0	51120		0	53676	13419	0	67095	12	0.00	
PM	RCH	Office Assistant SMTI (State Midwifery Training Inst.)	0	21365		0	22433	5608	0	28041	12	0.00	0.00
SD	RCH	Incentive to Tutor-Regular staff	0	15000		0	15000		0	15000	12	0.00	0.00
SD	RCH	Incentive to Programme Coordinator for Midwifery education (Regular staff)	0	5000		0	5000		0	5000	12	0.00	
PM	HSS	Accounts Manager - SDMU	0	74296		0	78011	19503	0	97514	12	0.00	
PM	HSS	Jr. Programme Coordinator (DMIS) - SDMU redisgnated as Jr. Programme Coordinator, SDMU	0	42551		0	44679	11170	0	55849	12	0.00	
PM	HSS	Jr. Programme Coordinator PROMIS - SDMU redisgnated as Jr. Programme Coordinator, SDMU	0	42551		0	44679	11170	0	55849	12	0.00	
SD	HSS	Pharmacist cum Logistic Asst. (RNTCP) - SDMU redisgnated as Pharmacist cum Logistic Asst., SDMU	0	17967		0	18865	4716	0	23581	12	0.00	
PM	HSS	System In-charge - KBK	0	21365		0	22433	5608	800	28841	12	0.00	0.00
PM	HSS	System In-charge - Non KBK	0	21365		0	22433	5608	0	28041	12	0.00	
SD	HSS	Pharmacist (Logistic Assistant)	0	16890		0	17735	4434	0	22169	12	0.00	
SD	HSS	Bio-Medical Engineer - SEMU	0	74296		0	78011	19503	0	97514	12	0.00	
РМ	HSS	MIS Coordinator - SEMU	0	42551		0	44679	11170	0	55849	12	0.00	
PM	RCH	Mission Director	0	217097		0	227952	56988	0	284940	12	0.00	
PM	RCH	Jt Director (Administration)	0			0		31660	0	158298	12	0.00	
PM	RCH	HRD Manager	0			0		31660	0	158298	12	0.00	
PM	RCH	Jt Director (Finance)	0			0		50656	0	253279		0.00	0.00



Category	Pool	Position Name	Positions proposed in FY 23-24	Base salary proposed in 2023-24	New / Dropped Positions proposed in FY 24-25	Total Positions proposed in FY 24-25	Base salary Proposed in PIP 2024-25 (5% increment on base 23-24)	PI (25% (SHSRC PI 10%))	KBK Incentive	Total salary p.m.	No of months salary proposed	Total I	pudget
PM	RCH	Jt Director (Technical)	0	152772		0	160411	40103	0	200514	12	0.00	
PM	RCH	Superintending Engineer	0	152772		0	160411	40103	0	200514	12	0.00	
PM	RCH	Executive Engineer	0	120608		0	126638	31660	0	158298	12	0.00	
SD	HSS	Team Leader	0	153150		0	160808	24121	0	184929	12	0.00	
SD	HSS	Sr. Consultant, Public Health Planning	0	132719		0	139355	20903	0	160258	12	0.00	
SD	HSS	Sr. Consultant, Community Process	0	132719		0	139355	20903	0	160258	12	0.00	
SD	HSS	Sr. Consultant, M&E	0	132719		0	139355	20903	0	160258	12	0.00	
SD	HSS	Sr. Consultant, Procurement & Inventory Management	0	132719		0	139355	20903	0	160258	12	0.00	0.00
SD	HSS	Sr. Consultant, Training Coordinator	0	132719		0	139355	20903	0	160258	12	0.00	
SD		Sr. Consultant, Quality Improvement/ Quality Assurance	0				0	0	0	0	12	0.00	
SD	HSS	Sr. Consultant, System Strengthening for HWC	0	91461		0	96034	14405	0	110439	12	0.00	
PM	RCH	State Programme Manager	0	121573		0		31913	0			0.00	
PM	RCH	Consultant Quality Improvement & Quality Assurance (Mgt)	0			0		22295	0	111474		0.00	
PM	RCH	Consultant RMNCHA (Mgt)	0	84932		0	89179	22295	0	111474	12	0.00	
PM	RCH	State Communication Manager	0	84932		0	89179	22295	0	111474	12	0.00	
РМ	RCH	Mgt Consultant (Cat I) Consultant: HR -1, Health Plan - 1, MH - 1, CH - 1, Training - 1, Consultant QA - 1, IEC/BCC-1, RBSK - 1, RSBY - 1, PPP/NGO - 1	0	84932		0	89179	22295	0	111474	12	0.00	
РМ	RCH	Mgt Consultant (Cat II) Consultant: HR-3, FP-1, Nutrition-1, RKSK-2, Training-1, RBSK-1, BMW-1, Blood-1, AYUSH-2, PPP/NGO - 1, Quality Assurance-1	0	74296		0	78011	19503	0	97514	12	0.00	0.00
PM	RCH	Equity & Advocacy Manager	0	74296		0	78011	19503	0	97514	12	0.00	
PM	RCH	Consultant PNDT & Gender Equity	0	74296		0	78011	19503	0	97514	12	0.00	
PM	RCH	Legal Advisor	0	74296		0	78011	19503	0	97514	12	0.00	
PM	RCH	Consultant PTC (Cat-2)	0	74296		0	78011	19503	0	97514	12	0.00	
PM	RCH	Consultant PTC (Jr)	0	63488		0	66662	16666	0	83328	12	0.00	
PM	RCH	Consultant FPLMIS	0	74296		0	78011	19503	0	97514	12	0.00	
PM	RCH	Consultant CPS & DNB	0	74296		0	78011	19503	0	97514	12	0.00	
PM	RCH	Logistic Manager redesignated as Manager, Logistics	0	74296		0	78011	19503	0	97514	12	0.00	
PM	HSS	Consultant Community Process	0	74296		0	78011	19503	0	97514	12	0.00	
PM	HSS	Consultant GKS	0	74296		0	78011	19503	0	97514	12	0.00	
PM	RCH	Sr. Maternal Health Manager (Tech) redesignated as Consultant Maternal Health (Tech)	0	85776		0	90065	22516	0	112581	12	0.00	
PM	RCH	Consultant Child Health (Tech)	0	85776		0	90065	22516	0	112581	12	0.00	
PM	RCH	State Child Health Manager redesignated as Consultant Immunisation (Mgt.) Cat I	0	84932		0	89179		0			0.00	
PM	RCH	Consultant, Patient Transport Service (Cat-1)	0	84932		0	89179	22295	0	111474	12	0.00	0.00
PM	RCH	Consultant Quality Improvement & Quality Assurance (Tech)	0	85776		0	90065	22516	0	112581	12	0.00	



Category	Pool	Position Name	Positions proposed in FY 23-24	Base salary proposed in 2023-24	New / Dropped Positions proposed in FY 24-25	Total Positions proposed in FY 24-25	Base salary Proposed in PIP 2024-25 (5% increment on base 23-24)	PI (25% (SHSRC PI 10%))	KBK Incentive	Total salary p.m.	No of months salary proposed	Total b	oudget
PM	RCH	Consultant RMNCHA (Tech)	0	85776		0	90065	22516	0	112581	12	0.00	
PM	RCH	Accounts Manager, NCD	0	74296		0	78011	19503	0	97514	12	0.00	
PM	NCD	Asst. Manager	0	47786		0	50175	12544	0	62719	12	0.00	
PM	HSS	Consultant Works	0	84932		0	89179	22295	0	111474	12	0.00	
PM	HSS	Assistant Engineer	0	74296		0	78011	19503	0	97514	12	0.00	0.00
PM	HSS	Junior Engineer	0	42551		0	44679	11170	0	55849	12	0.00	0.00
PM	HSS	Junior Engineer (Auto CAD)	0	42551		0	44679	11170	0	55849	12	0.00	
PM	HSS	State Programme Assistant	0	38927		0	40873	10218	0	51091	12	0.00	
PM	RCH	State Programme Assistant	0	38927		0	40873	10218	0	51091	12	0.00	0.00
PM	RCH	State Programme Assistant (GIS)	0	38927		0	40873	10218	0	51091	12	0.00	
PM	RCH	Asst. Manager (including 1 Asst. Manager Legal Affairs)	0	47786		0	50175	12544	0	62719	12	0.00	
PM	RCH	Asst. Manager, Documentation, Training & Research	0	47786		0	50175	12544	0	62719	12	0.00	
PM	RCH	Asst. Manager, Training - 1 Asst. Manager IEC/BCC - 1	0	47786		0	50175	12544	0	62719		0.00	0.00
PM	RCH	Asst. Manager, Desgin & Development	0	47786		0	50175	12544	0	62719	12	0.00	
PM	RCH	Asst Manager Procurement & Logistics	0	47786		0	50175	12544	0	62719	12	0.00	
PM	HSS	Asst. Manager, Community Process	0	47786		0	50175	12544	0	62719	12	0.00	
PM	HSS	Asst. Manager, Community Process Training	0	47786		0	50175	12544	0	62719	12	0.00	
PM	RCH	State Data Manager	0	74296		0	78011	19503	0	97514	12	0.00	
PM		Mgt. Consultant (Cat-I) Consultant: (M&E-1, IT-2)	0	84932		0	89179	22295	0	111474	12	0.00	0.00
PM		Consultant IT (Cat-2)	0	74296		0	78011	19503	0	97514	12	0.00	
PM	RCH	Consultant IT (Jr)	0	63488		0	66662	16666	0	83328	12	0.00	
PM	RCH	Financial Analyst	0	84932		0	89179	22295	0	111474	12	0.00	
PM	RCH	Audit Superintendent	0	84932		0	89179	22295	0	111474	12	0.00	
PM	RCH	Accounts Executive	0	74296		0	78011	19503	0	97514	12	0.00	
PM	RCH	Accounts Manager	0	74296		0	78011	19503	0	97514	12	0.00	
PM	RCH	Accounts Manager	0	74296		0	78011	19503	0	97514	12	0.00	
PM	RCH	Auditor	0	74296		0	78011	19503	0	97514	12	0.00	
PM	RCH	Accounts Manager (Audit)	0	63827		0	67018	16755	0	83773	12	0.00	0.00
PM	RCH	Accounts Manager (Jr)	0	63488		0	66662	16666	0	83328	12	0.00	0.00
PM	RCH	FMIO	0	47786		0	50175	12544	0	62719	12	0.00	
PM	RCH	Consultant PFMS (Cat-2)	0	74296		0	78011	19503	0	97514	12	0.00	
PM	RCH	Asst. Manager PFMS	0	47786		0	50175	12544	0	62719	12	0.00	
PM	RCH	State Accounts Manager	0	84932		0	89179	22295	0	111474	12	0.00	
PM	RCH	State Finance Manager	0	109755		0	115243	28811	0	144054	12	0.00	
PM	RCH	Accountants	0	38927		0	40873	10218	0	51091	12	0.00	
PM	RCH	Sr Steno	0	42551		0	44679	11170	0	55849	12	0.00	
PM	RCH	Administrative Associate (PA to MD)	0	46877		0	49221	12305	0	61526		0.00	
PM	RCH	Steno	0	27612		0	28993	7248	0	36241	12	0.00	
PM		Front Office Executive	0	21365		0	22433	5608	0	28041	12	0.00	0.00
PM	RCH	Diarist	0	21365		0	22433	5608	0	28041	12	0.00	
PM	HSS	Stenographer	0	27612		0		7248	0	36241		0.00	



Category	Pool	Position Name	Positions proposed in FY 23-24	Base salary proposed in 2023-24	New / Dropped Positions proposed in FY 24-25	Total Positions proposed in FY 24-25	Base salary Proposed in PIP 2024-25 (5% increment on base 23-24)	PI (25% (SHSRC PI 10%))	KBK Incentive	Total salary p.m.	No of months salary proposed	Total b	udget
PM	HSS	Sr Administrative Asst (Jr OA/PA)	0	24406		0	25626	6407	0	32033	12	0.00	
DEO	RCH	DEOs	0	21365		0	22433	5608	0	28041	12	0.00	0.00
SSO	RCH	Support Staff	0	16543		0	17370	4343	0	21713	12	0.00	0.00
SSO	RCH	Sweeper	0	16543		0		4343	0	21713	12	0.00	0.00
SSO	NTEP	Support Staff Outsourcing	0	16543		0	17370	4343	0	21713	12	0.00	0.00
SSO	HSS	Support Staff	0	16543		0	17370	4343	0	21713	12	0.00	0.00
PM		Mgt. Consultant (Cat-I) IT (e-VIN) redesignated as Consultant IT (Cat-I)	0	84932		0	89179	22295	0	111474	12	0.00	
PM	RCH	State Cold Chain Manager	0	74296		0	78011	19503	0	97514	12	0.00	
PM	RCH	Cold Chain Technician	0	24406		0	25626	6407	0	32033	12	0.00	
PM	RCH	State Vaccine Logistic Manager	0	74296		0	78011	19503	0	97514	12	0.00	0.00
PM	RCH	State Vaccine Store Keeper	0	38927		0	40873	10218	0	51091	12	0.00	0.00
PM	RCH	Store Assistant at FW Store	0	21365		0	22433	5608	0	28041	12	0.00	
PM	RCH	Foreman	0	33015		0	34666	8667	0	43333	12	0.00	
PM	NVHCP	Technical Officer (State lab)	0	81050		0	85103	21276	0	106379	12	0.00	
PM	RCH	Driver	0	17988		0	18887	4722	0	23609	12	0.00	0.00
PM	Immunizatio n	Computer operator (Immunisation Computer Assistant)	0	31833		0	33425	8356	0	41781	12	0.00	0.00
DEO	NVHCP	Data Entry Operator	0	21365		0	22433	5608	0	28041	12	0.00	0.00
PM	NVHCP	Consultant NVHCP & Climate Change	0	84932		0	89179	22295	0	111474	12	0.00	
SD	NVBDCP	Consultant (Entomologist) Tech	0	85776		0	90065	22516	0	112581	12	0.00	
PM	NVBDCP	Consultant (Training)	0	85776		0	90065	22516	0	112581	12	0.00	
PM	NVBDCP	Consultant (Procurement & Supply chain)	0	74296		0	78011	19503	0	97514	12	0.00	
PM	NVBDCP	Consultant (Financial Management)	0	74296		0	78011	19503	0	97514	12	0.00	0.00
PM	NVBDCP	Consultant (Social Mobilisation/ NGO/ PPP)	0	74296		0	78011	19503	0	97514	12	0.00	0.00
PM	HSS	Consultant Nutrition	0	74296		0	78011	19503	0	97514	12	0.00	
PM	NLEP	Surveillance Medical Officer (State Leprosy Consultant) redisgnated as Consultant NLEP (Mgt Cat-II)	0	70243		0	73755	18439	0	92194	12	0.00	
PM	NVBDCP	State Coordinator-cum-M&E	0	85776		0	90065	22516	0	112581	12	0.00	
PM	NTEP	State PPM Coordinator	0	74296		0	78011	19503	0	97514	12	0.00	0.00
PM	NTEP	DRTB Co-ordinator	0	74296		0	78011	19503	0	97514	12	0.00	0.00
PM	NTEP	TB/HIV Co-ordinator	0	74296		0	78011	19503	0	97514	12	0.00	
PM	IDSP	State Data Manager	0	50542		0	53069	13267	0	66336	12	0.00	0.00
PM	NVBDCP	Data Manager	0	47786		0	50175	12544	0	62719	12	0.00	0.00
PM	IDSP	Consultant - Finance/ Procurement	0	39938		0	41935	10484	0	52419	12	0.00	
PM	NVBDCP	Accountant	0	33015		0	34666	8667	0	43333	12	0.00	0.00
PM	NTEP	Accounts Manager	0	74296		0	78011	19503	0	97514	12	0.00	0.00
PM	NLEP	BFO cum Admn Officer	0	63219		0	66380	16595	0	82975	12	0.00	
PM	NVBDCP	Secretary Assistant/DEO/OA	0	27951		0	29349	7337	0	36686	12	0.00	
PM	NTEP	Secretarial assistant (Jr. Prog. Asst.)	0	27782		0	29171	7293	0	36464	12	0.00	0.00
PM	NLEP	Admn Asst	0	27782		0	29171	7293	0	36464	12	0.00	
DEO	NTEP	DEO (Jr. Prog. Asst. , State TB Cell)	0	27782		0	29171	7293	0	36464	12	0.00	0.00



Category	Pool	Position Name	Positions proposed in FY 23-24	Base salary proposed in 2023-24	New / Dropped Positions proposed in FY 24-25	Total Positions proposed in FY 24-25	Base salary Proposed in PIP 2024-25 (5% increment on base 23-24)	PI (25% (SHSRC PI 10%))	KBK Incentive	Total salary p.m.	No of months salary proposed	Total b	oudget
DEO	NTEP	DEO (IRL) (Jr. Prog. Asst.)	0	27782		0	29171	7293	0	36464	12	0.00	0.00
DEO	NLEP	DEO	0	21365		0	22433	5608	0	28041	12	0.00	0.00
DEO	IDSP	State Data Entry Operator	0	21365		0	22433	5608	0	28041	12	0.00	0.00
PM	NVBDCP	Insect Collector	0	27951		0	29349	7337	0	36686	12	0.00	
PM	NTEP	Consultant, NTEP (Tech)	0	85776		0	90065	22516	0	112581	12	0.00	
PM	NTEP	Store assistant (SDS)	0	20688		0	21722	5431	0	27153	12	0.00	
PM	NTEP	ACSM /IEC Officer	0	47955			50353	12588	0	62941	12	0.00	
SD	IDSP	State Epidemiologist	0	81050		0	85103	21276	0	106379	12	0.00	0.00
SD	IDSP	State Microbiologist	0	81050		0	85103	21276	0	106379	12	0.00	
SD	IDSP	Entomologists	0	74296		0	78011	19503	0	97514		0.00	
PM	NTEP	Medical Officer - STC	0	74296		0		19503	0			0.00	
PM	NTEP	Driver for Mobile IEC Van (Postions dropped as IEC vans supplied by GoI is out of order)	0		0	0		4722	0			0.00	0.00
PM	HSS	Accounts Manager (Jr), PTC	0	63488		0	66662	16666	0	83328	12	0.00	
PM	NMHP	Consultant (Mental Health) Cat-II	0	74296		0	78011	19503	0			0.00	
PM	NMHP	State Programme Assistant	0			0	0	0	0	0	12	0.00	
PM	NTCP	Consultant, NCD (Cat-II)	0	74296		0	78011	19503	0	97514	12	0.00	
PM	NTCP	Programme Assistant	0	38927		0	40873	10218	0		12	0.00	
PM	NPCDCS	Consultant, NCD (Tech)	0	85776		0	90065	22516	0		12	0.00	
PM	NVHCP	Asst. Manager	0	47786		0	50175	12544	0			0.00	
PM	NTCP	Legal Consultant Public Health residgnated as Asst. Manager, Legal Affairs	0			0	50175	12544	0			0.00	0.00
PM	NPCB & VI	Accounts Manager	0	74296		0	78011	19503	0	97514	12	0.00	
PM	NPCB & VI	Admin. Asst. (Jr. Prog. Asst.)	0	27579		0	28958	7240	0	36198	12	0.00	
PM	NPCDCS	Consultant, NCD (Cat-I) - Remuneration revised	0	84932		0	89179	22295	0	111474	12	0.00	
1 101	NFCDC5	(reduced) as per Mgt. Consultant	0	04552		0	05175	22255	0	1114/4	12	0.00	
PM	NPCDCS	State Data Manager	0			0	0	0	0	0	12	0.00	
DEO	NPCDCS	DEO	0	21365		0	22433	5608	0	28041	12	0.00	
DEO	NPCB & VI	Data Entry Operator	0	21365		0	22433	5608	0	28041	12	0.00	0.00
SSO	NPCB & VI	Support staff	0	16543		0	17370	4343	0	21713	12	0.00	0.00
PM	RCH	District Programme Manager - KBK	0	74296		0		19503	3000	100514	12	0.00	
PM	RCH	District Programme Manager - Non KBK	0	74296		0		19503	0		12	0.00	
PM	RCH	Consultant CoE (CH) at Sisu Bhawan	0	74296		0	78011	19503	0	97514		0.00	
PM	RCH	Consultant CoE (MH) at SCB MCH	0	74296		0	78011	19503	0	97514	12	0.00	
PM	RCH	Deputy Manager RCH - KBK	0	58423		0	61344	15336	2400	79080	12	0.00	
PM	RCH	Deputy Manager RCH - Non KBK	0	58423		0	61344	15336	0	76680	12	0.00	
PM	RCH	Asst. Manager (IEC/ BCC & Training) - KBK	0	47786		0	50175	12544	1800	64519	12	0.00	
PM	RCH	Asst. Manager (IEC/ BCC & Training) - Non KBK	0	47786		0	50175	12544	0	62719	12	0.00	
PM	RCH	Asst. Manager, Legal affairs & institutional strengthening - KBK	0	47786		0	50175	12544	1800	64519	12	0.00	



Category	Pool	Position Name	Positions proposed in FY 23-24	Base salary proposed in 2023-24	New / Dropped Positions proposed in FY 24-25	Total Positions proposed in FY 24-25	Base salary Proposed in PIP 2024-25 (5% increment on base 23-24)	PI (25% (SHSRC PI 10%))	KBK Incentive	Total salary p.m.	No of months salary proposed	Total I	oudget
PM	RCH	Asst. Manager, Legal affairs & institutional strengthening - non KBK	0	47786		0	50175	12544	0	62719	12	0.00	0.00
PM	RCH	Asst. Manager RBSK/RKSK - KBK	0	47786		0	50175	12544	1800	64519	12	0.00	
PM	RCH	Asst. Manager RBSK/RKSK - Non KBK (incl. 3 MCHs + Capital Hosp., BBSR+RGH, Rourkela)	0	47786		0	50175	12544	0	62719	12	0.00	
PM	RCH	Jr Hospital Manager at SDH - KBK	0	33015		0	34666	8667	1200	44533	12	0.00	
PM	RCH	Jr Hospital Manager at SDH - Non KBK	0	33015		0	34666	8667	0	43333	12	0.00	
PM	RCH	Hospital Manager at DHH - KBK	0	47786		0	50175	12544	1800	64519		0.00	
	RCH	Hospital Manager at DHH - Non KBK	0	47786		0		12544	0	62719		0.00	
PM	HSS	Asst. Manager Community Process - KBK	0	47786		0		12544	1800	64519		0.00	
PM	HSS	Asst. Manager Community Process - Non KBK	0	47786		0		12544	0	62719			
PM	HSS	Asst. Manager, Quality Assurance - KBK	0	47786		0		12544	1800	64519		0.00	
PM	HSS	Asst. Manager, Quality Assurance - Non KBK	0	47786		0	50175	12544	0	62719	12	0.00	
SD	IDSP	Dist Epidemiologists KBK- Norms for new entrants to be followed as mentioned in PIP 2022-23	0	86114		0	90420	22605	3000	116025	12	0.00	0.00
SD	IDSP	Dist Epidemiologists Non KBK- Norms for new entrants to be followed as mentioned in PIP 2022-23	0	81050		0	85103	21276	0	106379	12	0.00	0.00
SD	IDSP	Junior Epidemiologists	0	23244		0	24406	6102	0	30508	12	0.00	
SD	IDSP	Public Health Specialists	0	23244		0	24406	6102	0	30508	12	0.00	
PM	RCH	District Data Manager - KBK	0	58423		0	61344	15336	2400	79080	12	0.00	
PM	RCH	District Data Manager - Non KBK	0	58423		0	61344	15336	0	76680	12	0.00	0.00
PM	RCH	Block Data Manager (Urban) - KBK	0	21365		0	22433	5608	800	28841	12		0.00
PM	RCH	Block Data Manager (Urban) - Non KBK	0	21365		0	22433	5608	0	28041	12		
PM	RCH	District Accounts Manager - KBK	0	63827		0		16755	2400	86173	12		
	RCH	District Accounts Manager - Non KBK	0	63827		0		16755	0	83773		0.00	
	RCH	Accountant cum DEO at DPMU - KBK	0	24406		0			1000	33033	12		
	RCH	Accountant cum DEO at DPMU - Non KBK	0	24406		0			0	32033	12	0.00	
	NVBDCP	Finance & Logistics Asst(For KBK Districts)	0	27951		0			1200	37886		0.00	0.00
	NVBDCP	Finance & Logistics Asst(For Non KBK Districts)	0	27951		0	250.5		0	36686		0.00	
-	RCH	Accountant cum DEO at DHH - KBK	0	24406		0			1000	33033	12		
PM	RCH	Accountant cum DEO at DHH - Non KBK	0	24406		0		6407	0	32033	12	0.00	
PM PM	RCH RCH	Accountant cum DEO at SDH - KBK	0	24406 24406		0		6407 6407	1000	33033 32033	12 12	0.00	
		Accountant cum DEO at SDH - Non KBK	0			0		5608	800	28841	12		
	RCH RCH	Office Assistant at DPMU - KBK	0	21365 21365		0		5608	800	28841	12	0.00	0.00
-	RCH	Office Assistant at DPMU - Non KBK DEO at DPMU - KBK	0	21365		0		5608	800	28041	12		
	RCH	DEO at DPMU - KBK DEO at DPMU - Non KBK	0	21365		0		5608	800	28841	12		
DEO	KCH	Medical Record Assistant at Major Hospital (Hosp Strg.) - KBK_(District wise detail breakup is at Annexure) Outsourced staff shall be given remuneration as		Lumpsum		0	22433	3008	0	28041	12	0.00	
		applicable & contractual staff as per OSHFW society norm.											0.00



Category	Pool	Position Name	Positions proposed in FY 23-24	Base salary proposed in 2023-24	New / Dropped Positions proposed in FY 24-25	Total Positions proposed in FY 24-25	Base salary Proposed in PIP 2024-25 (5% increment on base 23-24)	PI (25% (SHSRC PI 10%))	KBK Incentive	Total salary p.m.	No of months salary proposed	Total b	pudget
DEO	RCH	Medical Record Assistant at Major Hospital (Hosp Strg.) - Non- KBK_(District wise detail breakup is at Annexure) Outsourced staff shall be given remuneration as applicable & contractual staff as per OSHFW society norm.	0	Lumpsum		0					12	0.00	
DEO	RCH	DEO at RTPCR Lab	0	21365		0	22433	5608	0	28041	12	0.00	
PM			0	47786		0		12544	1800	64519			
PM	RCH	Regional Vaccine & Cold Chain Manager - KBK Regional Vaccine & Cold Chain Manager - Non KBK	0	47786		0	50175	12544	0	62719		0.00	
PM	RCH	Logistic Manager (Logistic, PROMIS & Immunization) - KBK	0	38927		0	40873	10218	1600	52691	12	0.00	
PM	RCH	Logistic Manager (Logistic, PROMIS & Immunization) - Non KBK	0	38927		0	40873	10218	0	51091	12	0.00	
PM	RCH	Cold Chain Technician - KBK	0	24406		0	25626	6407	800	32833	12	0.00	
PM	RCH	Cold Chain Technician - Non KBK	0	24406		0	25626	6407	0	32033	12	0.00	
PM		Sr Health Manager (O&G Spl.) - Sickle Cell	0	85776		0	90065	22516	0	112581	12		
PM		Sr. Manager - Sickle Cell	0	63488		0	66662	16666	0	83328	12		0.00
PM		Scientific Officer - Sickle Cell	0	63488		0	66662	16666	0	83328	12	0.00	
PM	RCH	Asst. Manager, Accounts - Sickle Cell	0	47786		0	50175	12544	0	62719	12	0.00	
PM	RCH	Research Assistant - Sickle Cell	0	38927		0	40873	10218	0	51091	12	0.00	
PM	RCH	Programme Assistant - Sickle Cell	0	38927		0	40873	10218	0	51091	12	0.00	
PM	RCH	Programme Assistant - Sickle Cell Dist	0	38927		0	40873	10218	0	51091	12	0.00	
PM	HSS	Asst. Engineer - KBK	0	57241		0	60103	15026	2400	77529	12	0.00	
PM	HSS	Asst. Engineer - Non KBK	0	57241		0	60103	15026	0	75129	12	0.00	
PM	HSS	Work Consultant - KBK	0	42551		0	44679	11170	1600	57449	12	0.00	
PM	HSS	Work Consultant - Non KBK	0	42551		0	44679	11170	0	55849	12	0.00	
PM	RCH	Office Assistant - Sickle Cell	0	21365		0	22433	5608	0	28041	12	0.00	
PM	RCH	WIC Operator at RVS/ SVS - KBK	0	21365		0	22433	5608	800	28841	12	0.00	0.00
PM	RCH	WIC Operator at RVS/ SVS - Non KBK	0	21365		0	22433	5608	0	28041	12	0.00	0.00
DEO	RCH	Computer operator (DEO) - Sickle Cell	0	21365		0	22433	5608	0	28041	12	0.00	0.00
PM	Immunizatio n	Computer operator (Immunization Computer Assistant)- KBK	0	24406		0	25626	6407	800	32833	12	0.00	0.00
PM	Immunizatio n	Computer operator (Immunization Computer Assistant) - Non KBK	0	24406		0	25626	6407	0	32033	12	0.00	0.00
PM	HSS	Driver for Mobile Blood Collection Van	0	17988		0	18887	4722	0	23609	12	0.00	0.00
PM	NVBDCP	VBD Consultant(For KBK Districts)	0	58423		0	61344	15336	2600	79280	12	0.00	
PM	NVBDCP	VBD Consultant(For Non KBK Districts)	0	58423		0	61344	15336	0	76680	12	0.00	
SD	NVBDCP	Entomologists (5 new)	0	37824		0	39715	9929	0	49644	12	0.00	
PM	NLEP	District Leprosy Consultant	0	47413		0	49784	12446	0	62230			
PM	NTEP	Dist Prog Coordinator (Non-KBK)	0	38927		0	40873	10218	0	51091	12	0.00	
PM	NTEP	Dist Prog Coordinator (KBK)	0	38927		0		10218	1600	52691	12		
PM	NTEP	Programme Assistant(1 at IRL + 1 at C&DST)	0	38927		0	40873	10218		51091	12		
PM	NTEP	Dist PMDT TB HIV Coordinator (Non-KBK)	0	32846		0		8622	0	43110			
PM	NTEP	Dist PMDT TB HIV Coordinator (KBK)	0	32846		0	2	8622	1200	44310			
PM	NTEP	District PPM Coordinator (Non-KBK)	0	32846		0	34488	8622	0	43110	12	0.00	



Category	Pool	Position Name	Positions proposed in FY 23-24	Base salary proposed in 2023-24	New / Dropped Positions proposed in FY 24-25	Total Positions proposed in FY 24-25	Base salary Proposed in PIP 2024-25 (5% increment on base 23-24)	PI (25% (SHSRC PI 10%))	KBK Incentive	Total salary p.m.	No of months salary proposed	Total b	udget
PM	NTEP	District PPM Coordinator (KBK)	0	32846		0	34488	8622	1200	44310	12	0.00	0.00
PM	IDSP	District Data Manager	0	34875		0	36619	9155	0	45774	. 12	0.00	0.00
DEO	IDSP	DEO at SLNMCH, Koraput	0	18833		0	19775	4944	800	25519	12	0.00	
DEO	NTEP	DEO at ATD&TC, Cuttack	0	18833		0	19775	4944	0	24719	12	0.00	
PM	NVBDCP	VBD Technical supervisor(For KBK Districts)	0	24406		0	25626	6407	800	32833	12	0.00	
PM	NVBDCP	VBD Technical supervisor(For Non KBK Districts)	0	24406		0	25626	6407	0	32033	12	0.00	
РМ	NVBDCP	Sentinel Site Malaria Technician & Coordinator(For KBK Districts)	0	24406		0	25626	6407	800	32833	12	0.00	
PM	NVBDCP	Sentinel Site Malaria Technician & Coordinator(For Non KBK Districts)	0	24406		0	25626	6407	0	32033	12	0.00	
PM	NTEP	Techinal Officer/ Lab Supervisor	0	34197		0	35907	8977	0	44884	. 12	0.00	
PM	NTEP	SA DRTB Centre	0	32846		0	34488	8622	0	43110	12	0.00	
PM	NTEP	Driver	0	17988		0	18887	4722	0	23609	12	0.00	0.00
PM	NTCP	Asst. Manager NCD (For Non KBK Districts)	0	47786		0	50175	12544	0	62719	12	0.00	
PM	NTCP	Asst. Manager NCD (For KBK Districts)	0	47786		0	50175	12544	1800	64519	12	0.00	
PM	NPCDCS / HSS	Fin. Cum Logistic Consultant - 2 new	0	48969	0	0	51417	12854	0	64271	. 12	0.00	0.00
PM	NPCDCS / HSS	Fin. Cum Logistic Consultant (KBK) - 2 new	0	48969	0	0	51417	12854	1800	66071	. 12	0.00	0.00
PM	NPCDCS	District Program Coordinator	0	37913		0	39809	9952	1600	51361	. 12	0.00	
DEO	NPCDCS	DEO	0	21365		0	22433	5608	800	28841	. 12	0.00	
PM	RCH	Block Programme Manager - KBK	0	33015		0	34666	8667	1200	44533	12	0.00	
PM	RCH	Block Programme Manager - Non KBK	0	33015		0	34666	8667	0	43333	12	0.00	
PM	RCH	Block Data Manager - KBK	0	21365		0	22433	5608	800	28841	. 12	0.00	0.00
PM	RCH	Block Data Manager - Non KBK	0	21365		0	22433	5608	0	28041			0.00
PM	RCH	Block Accounts Manager - KBK	0	24406		0	25626	6407	1000	33033			
PM	RCH	Block Accounts Manager - Non KBK	0	24406		0	25626	6407	0	32033	12	0.00	
PM	NTEP	Senior Treatment Supervisor (STS) (Non-KBK)	0	27782		0	29171	7293	0	36464	12	0.00	
PM	NTEP	Senior Treatment Supervisor (STS) (KBK)	0	27782		0	29171			37464			
PM	NTEP	Senior TB Lab Supervisor (STLS) (Non-KBK)	0	27782		0	29171	7293	0	36464	. 12	0.00	0.00
PM	NTEP	Senior TB Lab Supervisor (STLS) (KBK)	0	27782		0	29171	7293	1000	37464	12	0.00	
PM	NVBDCP	Insect Collector	0	27782		0	29171	7293		36464	. 12	0.00	
		Grand Total (Estimated Budget)	0		0	0						0.00	
		Proposal for SHSRC, budgetd under HSS-11, SI-193										0.00	
		Balance estimated Budget										0.00	
		Proposed Budget 85% as per last year's expenditure i.e. 80% approx. expenditure reported in 2022-23 (proposed under HSS-9, SI-185.3)										0.00	



Details of Programme Management HR Approved in NHM PIP 2025-26

		• •		gramme w	New /		d in NHM PIP 2 Base salary	.025-20					
Category	Pool	Position Name	Positions proposed in FY 25-26	Base salary proposed in 2024-25	Dropped Positions proposed in FY 25-26	Total Positions proposed in FY 25-26	Proposed in PIP 2025-26 (5% increment on base 24-25)	PI (25% (SHSRC PI 15%))	KBK Incentive	Total salary p.m.	No of months salary proposed	Total I	oudget
SD	RCH	Consultant - O&G (tech) - SIHFW	0	90065		0	94568	23642	0	118210	12	0.00	
SD	RCH	Consultant - Pediatrician (tech) -SIHFW	0	90065		0	94568	23642	0	118210	12	0.00	
PM	RCH	Programme Assistants -SIHFW	0	40873		0	42917	10729	0	53646	12	0.00	
PM	RCH	Training Coordinator -SIHFW	0	50175		0	52684	13171	0	65855	12	0.00	
PM	RCH	Bio-statistician -SIHFW	0	78011		0	81912	20478	0	102390	12	0.00	
PM	RCH	Asst Manager - Procurement & Logistics -SIHFW	0	47913		0	50309	12577	0	62886	12	0.00	
PM	RCH	Finance Manager -SIHFW	0	78011		0	81912	20478	0	102390	12	0.00	0.00
PM	RCH	Accountant cum DEO -SIHFW	0	40873		0	42917	10729	0	53646	12	0.00	0.00
PM	RCH	Consultant (cat-1) - Nursing Cell (Directorate of Nursing)	0	89179		C	93638	23410	0	117048	12	0.00	
PM	RCH	Consultant (cat-2) - Nursing Cell (Directorate of Nursing)	0	78011		C	81912	20478	0	102390	12	0.00	
PM	RCH	Training Consultants - SNC at College of Nursing	0	78011		0	81912	20478	0	102390	12	0.00	
PM	RCH	Program Assistant - SNC at College of Nursing	0	40873		0	42917	10729	0	53646	12	0.00	
SSO	RCH	Support Staff -SIHFW	0	17370		0	18239	4560	0		12	0.00	0.00
SD	RCH	Tutor	0	53676		0	56360	14090	0	70450	12	0.00	
PM	RCH	Office Assistant SMTI (State Midwifery Training Inst.)	0	22433		C	23555	5889	0	29444	12	0.00	0.00
SD	RCH	Incentive to Tutor-Regular staff	0	15000		0	15000		0	15000	12	0.00	0.00
SD	RCH	Incentive to Programme Coordinator for Midwifery education (Regular staff)	0	5000		C	5000		0	5000	12	0.00	
PM	HSS	Accounts Manager - SDMU	0	78011		0	81912	20478	0	102390	12	0.00	
PM	HSS	Jr. Programme Coordinator (DMIS) - SDMU redisgnated as Jr. Programme Coordinator, SDMU	0	44679		C	46913	11728	0	58641	12	0.00	
PM	HSS	Jr. Programme Coordinator PROMIS - SDMU redisgnated as Jr. Programme Coordinator, SDMU	0	44679		C	46913	11728	0	58641	12	0.00	
SD	HSS	Pharmacist cum Logistic Asst. (RNTCP) - SDMU redisgnated as Pharmacist cum Logistic Asst., SDMU	0	18865		C	19808	4952	0	24760	12	0.00	
PM	HSS	System In-charge - KBK	0	22433		0	23555	5889	800	30244	12	0.00	0.00
PM	HSS	System In-charge - Non KBK	0	22433		0	23555	5889	0	29444	12	0.00	
SD	HSS	Pharmacist (Logistic Assistant)	0	17735		0	18622	4656	0	23278	12	0.00	
SD	HSS	Bio-Medical Engineer - SEMU	0	78011		C	81912	20478	0	102390	12	0.00	
РМ	HSS	MIS Coordinator - SEMU	0	44679		C	46913	11728	0	58641	12	0.00	
PM	RCH	Mission Director	0	227952		0	239350	59838	0	299188	12	0.00	
PM	RCH	Jt Director (Administration)	0	126638		0		33243	0		12	0.00	
PM	RCH	HRD Manager	0	126638		0		33243	0	166213	12	0.00	
PM	RCH	Jt Director (Finance)	0	202623		0	212754	53189	0	265943	12	0.00	0.00



Category	Pool	Position Name	Positions proposed in FY 25-26	Base salary proposed in 2024-25	New / Dropped Positions proposed in FY 25-26	Total Positions proposed in FY 25-26	Base salary Proposed in PIP 2025-26 (5% increment on base 24-25)	PI (25% (SHSRC PI 15%))	KBK Incentive	Total salary p.m.	No of months salary proposed	Total b	udget
PM	RCH	Jt Director (Technical)	0	160411		0	168432	42108	0		12	0.00	
PM	RCH	Superintending Engineer	0	160411		0	168432	42108	0		12	0.00	
PM	RCH	Executive Engineer	0	126638		0	132970	33243	0		12	0.00	
SD	HSS	Team Leader	0	160808		0	168848	25327	0		12	0.00	
SD	HSS	Sr. Consultant, Public Health Planning	0	139355		0		21948	0		12	0.00	
SD	HSS	Sr. Consultant, Community Process	0	139355		0		21948	0		12	0.00	
SD	HSS	Sr. Consultant, M&E	0	139355		0	146323	21948	0	168271	12	0.00	
SD	HSS	Sr. Consultant, Procurement & Inventory Management	0	139355		0	146323	21948	0	168271	12	0.00	0.00
SD	HSS	Sr. Consultant, Training Coordinator	0	139355		0	146323	21948	0	168271	12	0.00	
SD	HSS	Sr. Consultant, Quality Improvement/ Quality Assurance	0	0			0	0	0	0	12	0.00	
SD	HSS	Sr. Consultant, System Strengthening for HWC	0	96034		0	100836	15125	0	115961	12	0.00	
PM	RCH	State Programme Manager	0	127652		0	134035	33509	0	167544	12	0.00	
PM	RCH	Consultant Quality Improvement & Quality Assurance (Mgt)	0	89179		0	93638	23410	0	117048	12	0.00	
PM	RCH	Consultant RMNCHA (Mgt)	0	89179		0	93638	23410	0	117048	12	0.00	
PM	RCH	State Communication Manager	0	89179		0	93638	23410	0		12	0.00	
РМ	RCH	Mgt Consultant (Cat I) Consultant: HR -1, Health Plan - 1, MH - 1, CH - 1, Training - 1, Consultant QA - 1, IEC/BCC-1, RBSK - 1, RSBY - 1, PPP/NGO - 1, Legal Affairs-1	0	89179		0	93638	23410	0	117048	12	0.00	
РМ	RCH	Mgt Consultant (Cat II) Consultant: HR-3, FP-1, Nutrition-1, RKSK-2, Training-1, RBSK-1, BMW-1, Blood-1, AYUSH-2, PPP/NGO - 1, Quality Assurance-1	0	78011		0	81912	20478	0	102390	12	0.00	0.00
PM	RCH	Equity & Advocacy Manager	0	78011		0	81912	20478	0	102390	12	0.00	
PM	RCH	Consultant PNDT & Gender Equity	0	78011		0	81912	20478	0	102390	12	0.00	
PM	RCH	Legal Advisor	0	78011		0	81912	20478	0		12	0.00	
PM	RCH	Consultant PTC (Cat-2)	0	78011		0	81912	20478	0		12	0.00	
PM	RCH	Consultant PTC (Jr)	0	66662		0		17499	0		12	0.00	
PM	RCH	Consultant FPLMIS	0	78011		0		20478	0		12	0.00	
PM	RCH	Consultant CPS & DNB	0	78011		0		20478	0		12	0.00	
PM	RCH	Manager, Logistics	0	78011		0		20478	0		12	0.00	
PM	HSS	Consultant Community Process	0	78011		0		20478	0		12	0.00	
PM	HSS	Consultant GKS	0	78011		0		20478	0		12	0.00	
PM	RCH	Consultant Maternal Health (Tech)	0	90065		0	5.500	23642	0		12	0.00	
PM	RCH	Consultant Child Health (Tech)	0	90065		0		23642	0		12	0.00	
PM	RCH	Consultant Immunisation (Mgt.) Cat I	0	89179		0		23410	0		12	0.00	
PM PM	RCH RCH	Consultant, Patient Transport Service (Cat-1) Consultant Quality Improvement & Quality Assurance	0	89179 90065		0		23410 23642	0		12 12	0.00	0.00
		(Tech)											
PM	RCH	Consultant RMNCHA (Tech)	0	90065		0		23642	0		12	0.00	
PM	RCH	Accounts Manager, NCD	0	78011		0		20478	0		12	0.00	
PM	NCD	Asst. Manager	0	50175		0	52684	13171	0	65855	12	0.00	



Category	Pool	Position Name	Positions proposed in FY 25-26	Base salary proposed in 2024-25	New / Dropped Positions proposed in FY 25-26	Total Positions proposed in FY 25-26	Base salary Proposed in PIP 2025-26 (5% increment on base 24-25)	PI (25% (SHSRC PI 15%))	KBK Incentive	Total salary p.m.	No of months salary proposed	Total b	udget
PM	HSS	Consultant Works	0	89179		0	93638	23410	0	117048	12	0.00	
PM	HSS	Assistant Engineer	0	78011		0	81912	20478	0	102390	12	0.00	0.00
PM	HSS	Junior Engineer	0	44679		0	46913	11728	0	58641	12	0.00	0.00
PM	HSS	Junior Engineer (Auto CAD)	0	44679		0	46913	11728	0	58641	12	0.00	
PM	HSS	State Programme Assistant	0	40873		0	42917	10729	0	53646	12	0.00	
PM	RCH	State Programme Assistant	0	40873		0	42917	10729	0	53646	12	0.00	0.00
PM	RCH	State Programme Assistant (GIS)	0	40873		0	42917	10729	0	53646	12	0.00	
РМ	RCH	Asst. Manager (including 1 Asst. Manager Legal Affairs)	0	50175		0	52684	13171	0	65855	12	0.00	
РМ	RCH	Asst. Manager, Documentation, Training & Research	0	50175		0	52684	13171	0	65855	12	0.00	
РМ	RCH	Asst. Manager, Training - 1 Asst. Manager IEC/BCC - 1	0	50175		0	52684	13171	0	65855	12	0.00	0.00
PM	RCH	Asst. Manager, Desgin & Development	0	50175		0	52684	13171	0	65855	12	0.00	
PM	RCH	Asst Manager Procurement & Logistics	0	50175		0	52684	13171	0	65855	12	0.00	
PM	HSS	Asst. Manager, Community Process	0	50175		0	52684	13171	0	65855	12	0.00	
PM	HSS	Asst. Manager, Community Process Training	0	50175		0	52684	13171	0	65855	12	0.00	
PM	RCH	State Data Manager	0	78011		0	81912	20478	0	102390	12	0.00	
РМ		Mgt. Consultant (Cat-I) Consultant: (M&E-1, IT-2)	0	89179		0	93638	23410	0	117048	12	0.00	0.00
PM		Consultant IT (Cat-2)	0	78011		0	81912	20478	0	102390	12	0.00	
PM	RCH	Consultant IT (Jr)	0	66662		0	69995	17499	0	87494	12	0.00	
PM	RCH	Financial Analyst	0	89179		0	93638	23410	0	117048	12	0.00	
PM	RCH	Audit Superintendent	0	89179		0	93638	23410	0	117048	12	0.00	
PM	RCH	Accounts Executive	0	78011		0	81912	20478	0	102390	12	0.00	
PM	RCH	Accounts Manager	0	78011		0	81912	20478	0	102390	12	0.00	
PM	RCH	Accounts Manager	0	78011		0	81912	20478	0	102390	12	0.00	
PM	RCH	Auditor	0	78011		0	81912	20478	0	102390	12	0.00	
PM	RCH	Accounts Manager (Audit)	0	67018		0	70369	17592	0	87961	12	0.00	0.00
PM	RCH	Accounts Manager (Jr)	0	66662		0	69995	17499	0	87494	12	0.00	0.00
PM	RCH	FMIO	0	50175		0	52684	13171	0	65855	12	0.00	
PM	RCH	Consultant PFMS (Cat-2)	0	78011		0	81912	20478	0	102390	12	0.00	
PM	RCH	Asst. Manager PFMS	0	50175		0	52684	13171	0	65855	12	0.00	
PM	RCH	State Accounts Manager	0	89179		0	93638	23410	0	117048	12	0.00	
PM	RCH	State Finance Manager	0	115243		0	121005	30251	0	151256	12	0.00	
PM	RCH	Accountants	0	40873		0	42917	10729	0	53646	12	0.00	
PM	RCH	Sr Steno	0	44679		0	46913	11728	0	58641	12	0.00	
PM	RCH	Administrative Associate (PA to MD)	0	49221		0	51682	12921	0	64603	12	0.00	
PM	RCH	Steno	0	28993		0	30443	7611	0	38054	12	0.00	
PM	RCH	Front Office Executive	0	22433		0	23555	5889	0	29444	12	0.00	0.00
PM	RCH	Diarist	0	22433		0	23555	5889	0	29444	12	0.00	
PM	HSS	stenographer	0	28993		0	30443	7611	0	38054	12	0.00	
PM	HSS	Sr Administrative Asst (Jr OA/PA)	0	25626		0	26907	6727	0	33634	12	0.00	
DEO	RCH	DEOs	0	22433		0	23555	5889	0	29444	12	0.00	0.00
SSO	RCH	Support Staff	0	17370		0	18239	4560	0	22799	12	0.00	0.00



Category	Pool	Position Name	Positions proposed in FY 25-26	Base salary proposed in 2024-25	New / Dropped Positions proposed in FY 25-26	Total Positions proposed in FY 25-26	Base salary Proposed in PIP 2025-26 (5% increment on base 24-25)	PI (25% (SHSRC PI 15%))	KBK Incentive	Total salary p.m.	No of months salary proposed		oudget
SSO	RCH	Sweeper	0	17370		0		4560	0		12	0.00	0.00
SSO	NTEP	Support Staff Outsourcing	0	17370		0	18239	4560	0	22799	12	0.00	0.00
SSO	HSS	Support Staff	0	17370		0	18239	4560	0	22799	12	0.00	0.00
PM		Consultant IT (Cat-I)	0	89179		0	93638	23410	0	117048	12	0.00	
PM	RCH	State Cold Chain Manager	0	78011		0	81912	20478	0	102390	12	0.00	
PM	RCH	Cold Chain Technician	0	25626		0	26907	6727	0	33634	12	0.00	
PM	RCH	State Vaccine Logistic Manager	0	78011		0	81912	20478	0	102390	12	0.00	
PM	RCH	State Vaccine Store Keeper	0	40873		0	42917	10729	0	53646	12	0.00	0.00
PM	RCH	Store Assistant at FW Store	0	22433		0	23555	5889	0	29444	12	0.00	
PM	RCH	Foreman	0	34666		0	36399	9100	0	45499	12	0.00	
PM	NVHCP	Technical Officer (State lab)	0	85103		0	89358	22340	0	111698	12	0.00	
PM	RCH	Driver	0	18887		0	19831	4958	0	24789	12	0.00	0.00
PM	Immunizati on	Computer operator (Immunisation Computer Assistant)	0	33425		0	35096	8774	0	43870	12	0.00	
DEO	-	Data Entry Operator	0	22433		0	23555	5889	0	29444	12	0.00	0.00
PM	NVHCP	Consultant NVHCP & Climate Change	0	89179		0	93638	23410	0	117048	12	0.00	
SD	NVBDCP	Consultant (Entomologist) Tech	0	90065		0	94568	23642	0	118210	12	0.00	
PM	NVBDCP	Consultant (Training)	0	90065		0		23642	0	118210	12	0.00	
PM	NVBDCP	Consultant (Procurement & Supply chain)	0	78011		0		20478	0	102390	12	0.00	
PM	NVBDCP	Consultant (Financial Management)	0	78011		0		20478	0	102390	12	0.00	0.00
PM	NVBDCP	Consultant (Social Mobilisation/ NGO/ PPP)	0	78011		0		20478	0	102390	12	0.00	
PM	HSS	Consultant Nutrition	0	78011		0		20478	0	102390	12	0.00	
PM	NLEP	Consultant NLEP (Mgt Cat-II)	0	73755		0		19361	0	96804	12	0.00	
PM	NVBDCP	State Coordinator-cum-M&E	0	90065		0	94568	23642	0	118210	12	0.00	
PM	NTEP	State PPM Coordinator	0	78011		0		20478	0	102390	12	0.00	
PM		DRTB Co-ordinator	0	78011		0		20478	0	102390	12	0.00	0.00
PM	NTEP	TB/HIV Co-ordinator	0	78011		0		20478	0		12	0.00	
PM	IDSP	State Data Manager	0	53069		0		13931	0	69653	12	0.00	
PM		Data Manager	0	50175		0		13171	0	65855	12	0.00	0.00
PM	IDSP	Consultant - Finance/ Procurement	0	41935		0		11008	0	55040	12	0.00	
PM	-	Accountant	0	34666		0		9100	0		12	0.00	
PM	NTEP	Accounts Manager	0	78011		0		20478	0		12	0.00	0.00
PM		BFO cum Admn Officer	0	66380		0		17425	0		12	0.00	
PM		Secretary Assistant/DEO/OA	0	29349		0	30816	7704	0	38520	12	0.00	
PM	NTEP	Secretarial assistant (Jr. Prog. Asst.)	0	29349		0	30630	7658	0	38288	12	0.00	0.00
PM	NLEP	Admn Asst	0	29171		0	30630	7658	0	38288	12	0.00	0.00
DEO	NTEP		0	29171		0	30630	7658	0	38288	12	0.00	
DEO		DEO (Jr. Prog. Asst. , State TB Cell) DEO (IRL) (Jr. Prog. Asst.)	0	29171		0		7658	0	38288	12	0.00	0.00
DEO	NIEP		0	29171		0	23555	7658 5889	0	38288 29444	12	0.00	
		DEO State Data Entry Onerator	0			-		5889					0.00
DEO	IDSP	State Data Entry Operator	0	22433		0		5889 7704	0		12 12	0.00	
PM	NVBDCP	Insect Collector	-	29349					0	38520		0.00	
PM	NTEP	Consultant, NTEP (Tech)	0	90065		0		23642	0	118210	12	0.00	
PM	NTEP	Store assistant (SDS)	0	21722		0	22808	5702	0	28510	12	0.00	



Category	Pool	Position Name	Positions proposed in FY 25-26	Base salary proposed in 2024-25	New / Dropped Positions proposed in FY 25-26	Total Positions proposed in FY 25-26	Base salary Proposed in PIP 2025-26 (5% increment on base 24-25)	PI (25% (SHSRC PI 15%))	KBK Incentive	Total salary p.m.	No of months salary proposed	Total I	oudget
PM	NTEP	ACSM /IEC Officer	0	50353			52871	13218	0	66089	12	0.00	0.00
SD	IDSP	State Epidemiologist	0	85103		0	89358	22340	0	111698	12	0.00	0.00
SD	IDSP	State Microbiologist	0	85103		0	89358	22340	0	111698	12	0.00	
SD	IDSP	Entomologists	0	78011		0	81912	20478	0	102390	12	0.00	
PM	NTEP	Medical Officer - STC	0	78011		0	81912	20478	0	102390	12	0.00	
PM	NTEP	Driver for Mobile IEC Van	0	18887		0	19831	4958	0	24789	12	0.00	0.00
PM	HSS	Accounts Manager (Jr), PTC	0	66662		0	69995	17499	0	87494	12	0.00	
PM	NMHP	Consultant (Mental Health) Cat-II	0	78011		0	81912	20478	0	102390	12	0.00	
PM	NMHP	State Programme Assistant	0			0	46650	11663	0	58313	12	0.00	
PM	NTCP	Consultant, NCD (Cat-II)	0	78011		0	81912	20478	0	102390	12	0.00	
PM	NTCP	Programme Assistant	0	40873		0	42917	10729	0	53646	12	0.00	
PM	NPCDCS	Consultant, NCD (Tech)	0	90065		0	94568	23642	0	118210	12	0.00	
PM	NVHCP	Asst. Manager	0	50175		0	52684	13171	0	65855	12	0.00	0.00
PM	NTCP	Asst. Manager, Legal Affairs	0	50175		0	52684	13171	0	65855	12	0.00	0.00
PM	NPCB & VI	Accounts Manager	0	78011		0	81912	20478	0	102390	12	0.00	
PM	NPCB & VI	Admin. Asst. (Jr. Prog. Asst.)	0	28958		0	30406	7602	0	38008	12	0.00	
PM	NPCDCS	Consultant, NCD (Cat-I)	0	89179		0	93638	23410	0	117048	12	0.00	
PM	NPCDCS	State Data Manager (1 new)	0		0	0	60568	15142	0	75710	12	0.00	
DEO	NPCDCS	DEO	0	22433		0	23555	5889	0	29444	12	0.00	
DEO	NPCB & VI	Data Entry Operator	0	22433		0	23555	5889	0	29444	12	0.00	0.00
SSO	NPCB & VI	Support staff	0	17370		0	18239	4560	0	22799	12	0.00	0.00
PM	RCH	District Programme Manager - KBK	0	78011		0	81912	20478	3000	105390	12	0.00	
PM	RCH	District Programme Manager - Non KBK	0	78011		0	81912	20478	0	102390	12	0.00	
PM	RCH	Consultant CoE (CH) at Sisu Bhawan	0	78011		0	81912	20478	0	102390	12	0.00	
PM	RCH	Consultant CoE (MH) at SCB MCH	0	78011		0	81912	20478	0	102390	12	0.00	
PM	RCH	Deputy Manager RCH - KBK	0	61344		0	64411	16103	2400	82914	12	0.00	
PM	RCH	Deputy Manager RCH - Non KBK	0	61344		0	64411	16103	0	80514	12	0.00	
PM	RCH	Asst. Manager (IEC/ BCC & Training) - KBK	0	50175		0	52684	13171	1800	67655	12	0.00	
PM	RCH	Asst. Manager (IEC/ BCC & Training) - Non KBK	0	50175		0	52684	13171	0	65855	12	0.00	
PM	RCH	Asst. Manager, Legal affairs & institutional strengthening - KBK	0	50175		0	52684	13171	1800	67655	12	0.00	
PM	RCH	Asst. Manager, Legal affairs & institutional strengthening - non KBK	0	50175		0	52684	13171	0	65855	12	0.00	0.00
PM	RCH	Asst. Manager RBSK/RKSK - KBK	0	50175		0	52684	13171	1800	67655	12	0.00	
PM	RCH	Asst. Manager RBSK/RKSK - Non KBK (incl. 3 MCHs + Capital Hosp., BBSR+RGH, Rourkela)	0	50175		0	52684	13171	0	65855	12	0.00	
PM	RCH	Jr Hospital Manager at SDH - KBK	0	34666		0	36399	9100	1200	46699	12	0.00	
	RCH	Jr Hospital Manager at SDH - Non KBK	0	34666		0		9100	0	45499	12	0.00	
	RCH	Hospital Manager at DHH - KBK	0	50175		0	52684	13171	1800	67655	12	0.00	
	RCH	Hospital Manager at DHH - Non KBK	0	50175		0	52684	13171	0	65855	12	0.00	
	HSS	Asst. Manager Community Process - KBK	0	50175		0		13171	1800	67655	12	0.00	



Category	Pool	Position Name	Positions proposed in FY 25-26	Base salary proposed in 2024-25	New / Dropped Positions proposed in FY 25-26	Total Positions proposed in FY 25-26	Base salary Proposed in PIP 2025-26 (5% increment on base 24-25)	PI (25% (SHSRC PI 15%))	KBK Incentive	Total salary p.m.	No of months salary proposed	Total l	budget
PM	HSS	Asst. Manager Community Process - Non KBK	0	50175		0	52684	13171	0	65855	12	0.00	
PM	HSS	Asst. Manager, Quality Assurance - KBK	0	50175		0		13171	1800	67655	12	0.00	
PM	HSS	Asst. Manager, Quality Assurance - Non KBK	0	50175		0	52684	13171	0	65855	12	0.00	
SD	IDSP	Dist Epidemiologists KBK- Norms for new entrants to be followed as mentioned in PIP 2022-23	0	90420		0	94941	23735	3000	121676	12	0.00	0.00
SD	IDSP	Dist Epidemiologists Non KBK- Norms for new entrants to be followed as mentioned in PIP 2022-23	0	85103		0	89358	22340	0	111698	12	0.00	0.00
SD	IDSP	Junior Epidemiologists	0	24406		0	25626	6407	0	32033	12	0.00	
SD	IDSP	Public Health Specialists	0	24406		0	25626	6407	0	32033	12	0.00	
PM	RCH	District Data Manager - KBK	0	61344		0	-	16103	2400	82914	12	0.00	
PM	RCH	District Data Manager - Non KBK	0	61344		0	64411	16103	0	80514	12	0.00	0.00
PM	RCH	Block Data Manager (Urban) - KBK	0	22433		0	23555	5889	800	30244	12	0.00	0.00
PM	RCH	Block Data Manager (Urban) - Non KBK	0	22433		0	23555	5889	0	29444	12	0.00	
PM	RCH	District Accounts Manager - KBK	0	67018		0		17592	2400	90361	12	0.00	
PM	RCH	District Accounts Manager - Non KBK	0	67018		0		17592	0	87961	12	0.00	
PM	RCH	Accountant cum DEO at DPMU - KBK	0	25626		0		6727	1000	34634	12	0.00	
PM	RCH	Accountant cum DEO at DPMU - Non KBK	0	25626		0	26907	6727	0	33634	12	0.00	
PM	NVBDCP	Finance & Logistics Asst(For KBK Districts)	0	29349		0		7704	1200	39720	12	0.00	0.00
PM	NVBDCP	Finance & Logistics Asst(For Non KBK Districts)	0	29349		0	50010	7704	0	38520	12	0.00	
PM	RCH	Accountant cum DEO at DHH - KBK	0	25626		0		6727	1000	34634	12	0.00	
PM	RCH	Accountant cum DEO at DHH - Non KBK	0	25626		0		6727	0	33634	12	0.00	
PM	RCH	Accountant cum DEO at SDH - KBK	0	25626		0		6727	1000	34634	12	0.00	
PM	RCH	Accountant cum DEO at SDH - Non KBK	0	25626		0	2050;	6727	0		12	0.00	
PM	RCH	Office Assistant at DPMU - KBK	0	22433		0	25555	5889	800	30244	12	0.00	0.00
PM	RCH	Office Assistant at DPMU - Non KBK	0	22433		0	20000	5889	0	29444	12	0.00	
DEO	RCH	DEO at DPMU - KBK	0	22433		0		5889	800	30244	12	0.00	
DEO	RCH	DEO at DPMU - Non KBK	0	22433		0	23555	5889	0	29444	12	0.00	
DEO		Medical Record Assistant at Major Hospital (Hosp Strg.) - KBK_(District wise detail breakup is at Annexure) Outsourced staff shall be given remuneration as applicable & contractual staff as per OSHFW society	0	Lumpsum		0					12	0.00	
DEO	RCH	norm. Medical Record Assistant at Major Hospital (Hosp Strg.) - Non- KBK_(District wise detail breakup is at Annexure) Outsourced staff shall be given remuneration as applicable & contractual staff as per OSHFW society norm.	0	Lumpsum		0					12	0.00	0.00
DEO	RCH	DEO at RTPCR Lab	0	22433		0	23555	5889	0	29444	12	0.00	
PM	RCH	Regional Vaccine & Cold Chain Manager - KBK	0	50175		0	52684	13171	1800	67655	12	0.00	
PM	RCH	Regional Vaccine & Cold Chain Manager - Non KBK	0	50175		0	52684	13171	0	65855	12	0.00	
РМ	RCH	Logistic Manager (Logistic, PROMIS & Immunization) - KBK	0	40873		0	42917	10729	1600	55246	12	0.00	



Category	Pool	Position Name	Positions proposed in FY 25-26	Base salary proposed in 2024-25	New / Dropped Positions proposed in FY 25-26	Total Positions proposed in FY 25-26	Base salary Proposed in PIP 2025-26 (5% increment on base 24-25)	PI (25% (SHSRC PI 15%))	KBK Incentive	Total salary p.m.	No of months salary proposed	Total b	pudget
PM	RCH	Logistic Manager (Logistic, PROMIS & Immunization) - Non KBK	0	40873		0	42917	10729	0	53646	12	0.00	
PM	RCH	Cold Chain Technician - KBK	0	25626		0	26907	6727	800	34434	12	0.00	
PM	RCH	Cold Chain Technician - Non KBK	0	25626		0	26907	6727	0	33634	12	0.00	
PM	RCH	Sr Health Manager (O&G Spl.) - Sickle Cell	0	90065		0	94568	23642	0	118210	12	0.00	
PM	RCH	Sr. Manager - Sickle Cell	0	66662		0	69995	17499	0	87494	12	0.00	0.00
PM	RCH	Scientific Officer - Sickle Cell	0	66662		0	69995	17499	0	87494	12	0.00	
PM	RCH	Asst. Manager, Accounts - Sickle Cell	0	50175		0	52684	13171	0	65855	12	0.00	
PM	RCH	Research Assistant - Sickle Cell	0	40873		0	42917	10729	0	53646	12	0.00	
PM	RCH	Programme Assistant - Sickle Cell	0	40873		0	42917	10729	0	53646	12	0.00	
PM	RCH	Programme Assistant - Sickle Cell Dist	0	40873		0	42917	10729	0	53646	12	0.00	
PM	HSS	Asst. Engineer - KBK	0	60103		0	63108	15777	2400	81285	12	0.00	
PM	HSS	Asst. Engineer - Non KBK	0	60103		0	63108	15777	0	78885	12	0.00	
PM	HSS	Work Consultant - KBK	0	44679		0	46913	11728	1600	60241	12	0.00	
PM	HSS	Work Consultant - Non KBK	0	44679		0	46913	11728	0	58641	12	0.00	
PM	RCH	Office Assistant - Sickle Cell	0	22433		0		5889	0	29444	12	0.00	
PM	RCH	WIC Operator at RVS/ SVS - KBK	0	22433		0		5889	800	30244	12	0.00	0.00
PM	RCH	WIC Operator at RVS/ SVS - Non KBK	0	22433		0		5889	0		12	0.00	0.00
DEO	RCH	Computer operator (DEO) - Sickle Cell	0	22433		0	23555	5889	0	29444	12	0.00	0.00
PM	Immunizati on	Computer operator (Immunization Computer Assistant)- KBK	0	25626		0	26907	6727	800	34434	12	0.00	0.00
PM	Immunizati on	Computer operator (Immunization Computer Assistant) - Non KBK	0	25626		0	26907	6727	0	33634	12	0.00	0.00
PM	HSS	Driver for Mobile Blood Collection Van (7 new)	0	18887	0	0	19831	4958	0	24789	12	0.00	0.00
PM	NVBDCP	VBD Consultant(For KBK Districts)	0	61344		0	64411	16103	2600	83114	12	0.00	
PM	NVBDCP	VBD Consultant(For Non KBK Districts)	0	61344		0	64411	16103	0	80514	12	0.00	
SD	NVBDCP	Entomologists (5 new)	0	39715		0	41701	10425	0	52126	12	0.00	
PM	NLEP	District Leprosy Consultant	0	49784		0	52273	13068	0	65341	12	0.00	
PM	NTEP	Dist Prog Coordinator (Non-KBK)	0	40873		0	42917	10729	0	53646	12	0.00	
PM	NTEP	Dist Prog Coordinator (KBK)	0	40873		0	42917	10729	1600	55246	12	0.00	
PM	NTEP	Programme Assistant(1 at IRL + 1 at C&DST)	0	40873		0	42917	10729		53646	12	0.00	
PM	NTEP	Dist PMDT TB HIV Coordinator (Non-KBK)	0	34488		0	36212	9053	0	45265	12	0.00	
PM	NTEP	Dist PMDT TB HIV Coordinator (KBK)	0	34488		0	36212	9053	1200	46465	12	0.00	
PM	NTEP	District PPM Coordinator (Non-KBK)	0	34488		0	36212	9053	0	45265	12	0.00	
PM	NTEP	District PPM Coordinator (KBK)	0	34488		0	36212	9053	1200	46465	12	0.00	0.00
PM	IDSP	District Data Manager	0	36619		0	38450	9613	0	48063	12	0.00	0.00
DEO	IDSP	DEO at SLNMCH, Koraput	0	19775		0	20764	5191	800	26755	12	0.00	
DEO	NTEP	DEO at ATD&TC, Cuttack	0	19775		0	20764	5191	0	25955	12	0.00	
PM	NVBDCP	VBD Technical supervisor(For KBK Districts)	0	25626		0	26907	6727	800	34434	12	0.00	
PM	NVBDCP	VBD Technical supervisor(For Non KBK Districts)	0	25626		0	26907	6727	0	33634	12	0.00	
PM	NVBDCP	Sentinel Site Malaria Technician & Coordinator(For KBK Districts)	0	25626		0	26907	6727	800	34434	12	0.00	
PM	NVBDCP	Sentinel Site Malaria Technician & Coordinator(For Non KBK Districts)	0	25626		0	26907	6727	0	33634	12	0.00	
PM	NTEP	Techinal Officer/ Lab Supervisor	0	35907		0	37702	9426	0	47128	12	0.00	



Category	Pool	Position Name	Positions proposed in FY 25-26	Base salary proposed in 2024-25	New / Dropped Positions proposed in FY 25-26	Total Positions proposed in FY 25-26	Base salary Proposed in PIP 2025-26 (5% increment on base 24-25)	PI (25% (SHSRC PI 15%))	KBK Incentive	Total salary p.m.	No of months salary proposed	Total b	oudget
PM	NTEP	SA DRTB Centre	0	34488		0	36212	9053	0	45265	12	0.00	
PM	NTEP	Driver	0	18887		0	19831	4958	0	24789	12	0.00	0.00
PM	NTCP	Asst. Manager NCD (For Non KBK Districts)	0	50175		0	52684	13171	0	65855	12	0.00	
PM	NTCP	Asst. Manager NCD (For KBK Districts)	0	50175		0	52684	13171	1800	67655	12	0.00	
PM	NPCDCS / HSS	Fin. Cum Logistic Consultant - 1 new	0	51417	0	0	53988	13497	0	67485	12	0.00	0.00
PM	NPCDCS / HSS	Fin. Cum Logistic Consultant (KBK) - 1 new	0	51417	0	0	53988	13497	1800	69285	12	0.00	0.00
PM	NPCDCS	District Program Coordinator	0	39809		0	41799	10450	1600	53849	12	0.00	
DEO	NPCDCS	DEO	0	22433		0	23555	5889	800	30244	12	0.00	
PM	RCH	Block Programme Manager - KBK	0	34666		0	36399	9100	1200	46699	12	0.00	
PM	RCH	Block Programme Manager - Non KBK	0	34666		0	36399	9100	0	45499	12	0.00	
PM	RCH	Block Data Manager - KBK	0	22433		0	23555	5889	800	30244	12	0.00	0.00
PM	RCH	Block Data Manager - Non KBK	0	22433		0	23555	5889	0	29444	12	0.00	0.00
PM	RCH	Block Accounts Manager - KBK	0	25626		0	26907	6727	1000	34634	12	0.00	
PM	RCH	Block Accounts Manager - Non KBK	0	25626		0	26907	6727	0	33634	12	0.00	
PM	NTEP	Senior Treatment Supervisor (STS) (Non-KBK)	0	29171		0	30630	7658	0	38288	12	0.00	
PM	NTEP	Senior Treatment Supervisor (STS) (KBK)	0	29171		0	30630	7658	1000	39288	12	0.00	
PM	NTEP	Senior TB Lab Supervisor (STLS) (Non-KBK)	0	29171		0	30630	7658	0	38288	12	0.00	0.00
PM	NTEP	Senior TB Lab Supervisor (STLS) (KBK)	0	29171		0	30630	7658	1000	39288	12	0.00	
PM	NVBDCP	Insect Collector	0	29171		0	30630	7658		38288	12	0.00	
		Grand Total (Estimated Budget)	0		0	0						0.00	
		Proposal for SHSRC, budgetd under HSS-11, SI-193										0.00	
		Balance estimated Budget										0.00	
		Proposed Budget 85% as per last year's expenditure i.e. 80% approx. expenditure reported in 2022-23 (proposed under HSS-9, SI-185.3)										0.00	



			cal Record Assistant/ DEOs at fa	Head 16.4.2.1.9		-		
SI. No. Name of the Districts	FMR Head 8.1.15.7	Approved in 2020-21 for Facilities	Approved in 2021-22 for Facilities	Medical Record Assistant/ DEO for Other Establsihements (DPMU & IDSP Cell) under 16.4.2.1.9 approved in 2021-22	Total Approval for Facilities	Total Approval of Medical Record Assistants/ DEOs at facility level for IHIP Entry		
1 Angul	3	2	7	1	10	13		
2 Balasore	4	2	11	1	14	18		
3 Baragarh	4	2	10	1	13	17		
4 Bhadrak	2	2	3	1	6	8		
5 Bolangir	4	2	11	1	14	18		
6 Boudh	1	2	2	1	5	6		
7 Cuttack	4	2	16	1	19	23		
8 Deogarh	1	2	1	1	4	5		
9 Dhenkanal	3	2	7	1	10	13		
10 Gajapati	2	2	4	1	7	9		
11 Ganjam	7	2	18	1	21	28		
12 Jagatsinghpur	3	2	6	1	9	12		
13 Jajpur	3	2	7	1	10	13		
14 Jharsuguda	2	2	2	1	5	7		
15 Kalahandi	4	2	12	1	15	19		
16 Kandhamal	4	2	9	1	12	16		
17 Kendrapara	3	2	4	1	7	10		
18 Keonjhar	4	2	12	1	15	19		
19 Khurda	3	2	11	1	14	17		
20 Koraput	4	2	10	1	13	17		
21 Malkanagiri	2	2	4	1	7	9		
22 Mayurbhanj	7	2	16	1	19	26		
23 Nawarangpur	3	2	6	1	9	12		
24 Nayagarh	3	2	8	1	11	14		
25 Nuapada	2	2	2	1	5	7		
26 Puri	4	2	11	1	14	18		
27 Rayagada	4	2	6	1	9	13		
28 Sambalpur	3	2	8	1	11	14		
29 Sonepur	2	2	2	1	5	7		
30 Sundargarh	5	2	14	1	17	22		
31 Capital Hospital, BBSR		5	0		5	5		
32 RGH, Rourkella		4	0		4	4		
Sub Total	100	69	240	30	339	439		
33 SCB MCH, Cuttack		13	0		13	13		
34 MKCG, MCH Berhampur		13	0		13	13		
35 VIMSAR, MCH Burla		15	0		15	15		
36 SVPPGIP, Cuttack		3	0		3	3		
37 SLN MCH, Koraput			1		1	1		
38 State/ IDSP Cell				2	2	2		
Sub Total	0	44	1	2	47	47		
Total	100	113	241	32	386	486		

Medical Record Assistant/ DEO for IHIP Implementation





Mission Directorate National Health Mission SIH&FW (O) Annex Building Nayapalli, Bhubaneswar